West Virginia Offices of the Insurance Commissioner

2014 Annual Report

The information in this report reflects the current financial condition and economic importance of the insurance industry in West Virginia.





STATE OF WEST VIRGINIA

Offices of the Insurance Commissioner

EARL RAY TOMBLIN

Governor

MICHAEL D. RILEY

Insurance Commissioner

November 1, 2015

The Honorable Earl Ray Tomblin Governor of the State of West Virginia State Capitol Charleston, WV 25305

Dear Governor Tomblin:

The Annual Report of the Insurance Commissioner of the State of West Virginia for the calendar year 2014 is hereby submitted in accordance with Chapter 33, Article 2, Section 15, of the Code of West Virginia. An Executive Summary immediately follows this memorandum.

The information contained in this report reflects the economic importance and current financial condition of the insurance industry in our State. The included insurance entity statistics are compiled from the December 31, 2014 annual statements filed with this agency by the insurance companies licensed in this State.

Respectfully submitted,

Michael D. Riley Insurance Commissioner

Executive Summary

This report to the Governor of West Virginia provides detail about the structure and activities of the *West Virginia Offices of the Insurance Commissioner* for the preceding year. The report is divided into three major sections. Each section is detailed below.

<u>Section 1</u> of this report highlights the organization of our office and provides detail for its \$198.1M in total revenue collected from the previous year. It includes an interdepartmental organizational chart, historical list of insurance commissioners, and then proceeds to identify the individual revenue streams managed by this agency.

<u>Section 2</u> of this report further identifies the functional divisions of this office, and enumerates each division's individual activities during the past year. A summarization of those activities follows:

- *AccessWV*-(West Virginia Health Insurance Plan), the state high-risk health insurance pool, was initially scheduled to terminate all policy coverage on December 31, 2013 due to the availability of guaranteed coverage provided with the implementation of the Affordable Health Care Act. Due to early technical difficulties emerging in the Federal Marketplace and the Healthcare.gov website, AccessWV coverage was extended to March 31, 2014. The payment of claims run-off continued through the end of 2014 at which time AccessWV had a cash balance of \$ 4,798,146.
- The Agents Licensing and Education Division presides over processing and maintaining records on individual producers licensed to transact insurance business in WV, and issued 18,157 new and reinstated licenses in 2014, while handling over 182,000 company appointments and appointment cancellations.
- The **Board of Review** (Workers' Compensation) exercises exclusive jurisdiction over all appeals from decisions issued by the Workers' Compensation Office of Judges pursuant to West Virginia Code §23-5-11. During 2014, the Board held hearings monthly and issued written rulings on Petitions to Stay, motions, appeals, and Petitions for Award of Claimant's Attorney Fees and Costs.
- The Claims Services Division (Workers' Compensation) oversees management of the workers' compensation "Old Fund". As of December 31, 2014, there were 15,311 open claims.
- The **Office of Consumer Advocacy** assisted consumers with complaints during 2014, that yielded financial awards totaling \$86,282 directly to consumers. The Office of Consumer Advocacy also participated in the review of 57 Certificate of Need applications and 35 Hospital Rate Review Applications.
- The Consumer Service Division assists our insurance consumers with questions and complaints. The division received a total of 2,008 written complaints from insurance consumers in 2014. Over the course of the year, the Division responded to an average of 99 consumer inquiries per day.
- The **Employer Coverage Unit** (Workers' Compensation) reviews and grants requests for exemptions from statutory Workers' Compensation Coverage as well as serving as the contact point for employee claimants of uninsured employers. The Unit reviewed 2,443 applications for exemption during 2014, and granted 2,042 of the same.

- The **Financial Accounting Unit** is responsible for the preparation of audited financial statements, monthly financial reports, the budget, management and administration of federal grant funds, daily cash management and investment processing which includes accounts payable and all agency cash receipts processing through the state's accounting system. The unit also calculates workers' compensation maximum and medical reimbursement rates and evaluates workers' compensation managed health care plans. In 2014, the unit received its ninth consecutive "clean" opinion on the Audited Financial Statements.
- The **Financial Conditions Division** monitors insurance company financial stability and collects premium taxes and surcharges. They oversaw a total of 2,667 separate insurance entities transacting business in West Virginia during 2014.
- The **Self-Insurance Unit** (Workers' Compensation) is responsible for regulating the 83 employers that currently self-insure their workers' compensation coverage in West Virginia and the approximately 100 employers who no longer self-insure but continue to administer claims incurred during their period of self-insurance. No new companies were approved for self-insured status during calendar year 2014.
- The **Fraud Unit** (Office of the Inspector General) is responsible for facilitating a cooperative approach in the detection, investigation, and prosecution of insurance fraud. They received a total of 856 referrals in 2014 which lead to 28 arrests or indictments and resulted in 29 convictions or pleas.
- The **Health Policy Division** works toward the implementation of a Health Insurance Marketplace in West Virginia in conjunction with the Patient Protection and Affordable Care Act (PPACA). In February 2013, WV announced it would become a Partnership state, meaning that West Virginia consumers will experience 'The Marketplace' as an online portal at www.Healthcare.gov to compare information on available health plan options, enroll in health plans, and receive subsidies, if financially eligible.
- The **Legal Division** provides legal counsel to the Insurance Commissioner and staff, drafts and promulgates statutes, investigates code/rule violations, responds to litigation, hearings and coordinates receivership activities. During 2014, the Division was involved with 10 new statutes or regulations directly impacting insurance; 379 matters of litigation, Administrative, or Circuit Court Hearings; and 1,025 investigations by the regulatory compliance unit including 142 orders.
- The Market Conduct Unit undertakes examinations of insurance companies doing business in West Virginia in order to determine statutory compliance. In 2014, the unit conducted 58 level one and 27 level two analyses on licensed companies concerning compliance. Four Agreed Orders were entered by the Insurance Commissioner with penalties totaling \$52,000 being assessed as a result of violations discovered during examinations. One informal regulatory intervention was also overseen by the unit resulting in \$94,937.90 in restitution being returned West Virginia policyholders. The unit also participated in 8 multi-state collaborative actions which resulted in \$141,588.70 in penalties and other assessments. The Market Conduct Unit completed seventeen (17) comprehensive compliance audits on employers which are self-insured for workers' compensation resulting in penalties totaling Six Thousand Five Hundred Dollars (\$6,500.00).

- The **Revenue Recovery Unit** (Workers' Compensation) is responsible for the collection of all monies due to the Uninsured Employers' Fund and to the Old Fund, as well as the collection of fines imposed upon employers where workers' compensation coverage has been cancelled. During 2014, the unit collected over \$921k from businesses in default and placed 1,113 liens on businesses who had failed to work to cure default obligations.
- The **Office of Judges** (Workers' Compensation) provides the first level of judicial review in workers' compensation litigation by processing appeals from initial workers' compensation claim management decisions. During 2014, this unit ruled upon 9,344 written motions and rendered 2,855 decisions.
- The **Rates and Forms Division** reviews and approves or disapproves proposed insurance rates and forms for all regulated lines of insurance in West Virginia. During 2014, the division received a total of 6,548 filings, of which, 6,106 were ultimately approved.
- The **State Agency Workers' Compensation (SAWC) Program** is a combined insurance policy providing workers' compensation coverage for 108 state agencies and boards. The program includes over 900 locations throughout the state and provides coverage for approximately 24,000 state employees.

<u>Section 3</u> of this report provides enhanced detail from each regulated line of insurance. This section separates the state's insurance market into Property and Casualty insurance companies and Life and Health insurance companies and proceeds to specify the amount of earned premiums, the percent of the market that each company serves, and further identifies their admitted assets, liabilities, stock holdings, and capital and surplus calculations.

Table of Contents

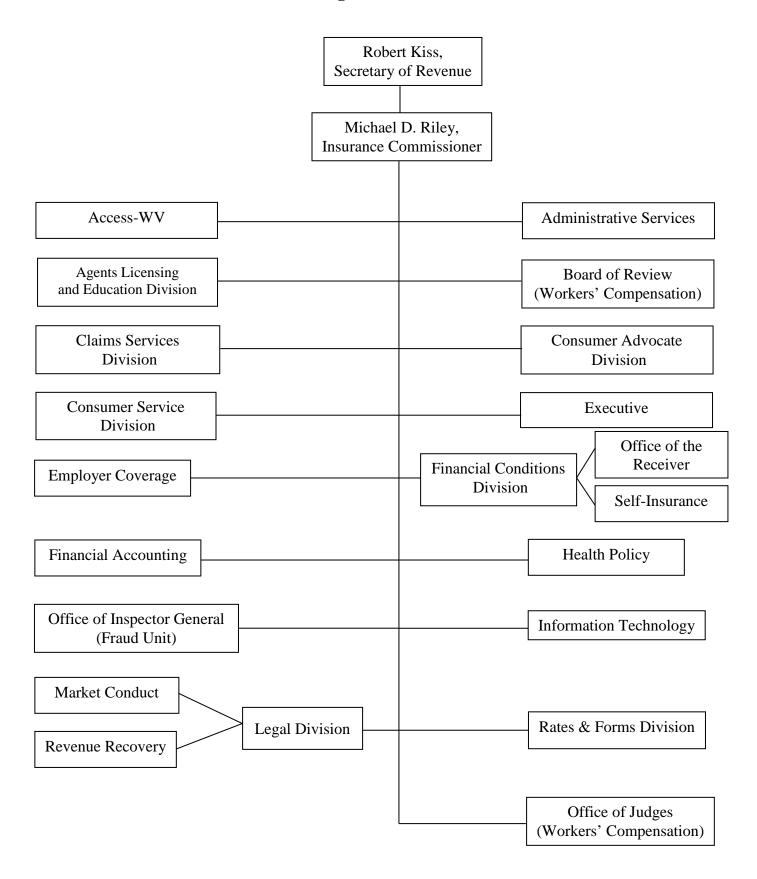
Executive Summary	3
Section 1	8
Organizational Chart	9
West Virginia Insurance Commissioners	10
Financial Statements.	11
Section 2	18
Division Reports	18
AccessWV	19
Agents Licensing and Education Division	19
Board of Review (Workers' Compensation)	21
Claims Services Division (Workers' Compensation—Old Fund)	22
Consumer Advocate	
Consumer Service Division	37
Employer Coverage Unit (Workers' Compensation)	40
Financial Accounting Unit	42
Financial Conditions Division	44
West Virginia Domestic Insurance Companies	46
Name Changes Completed	83
Mergers Completed	88
Liquidations, Revocations, Suspension and Withdrawals	90
Self-Insurance (Workers' Compensation)	95
Fraud Unit (Office of Inspector General)	96
Health Policy Division	98
Legal Division	103
Referrals Opened	111
Hearings	113
Investigations Opened	113
Investigations Closed	113
Postings	114
Dispositions of Cases	114
Disciplinary Actions	115
Appeals Opened	117

Market Conduct	118
Revenue Recovery Division	119
Office of Judges (West Virginia Workers' Compensation)	123
Rates and Forms Division	127
State Agency Workers' Compensation (SAWC) Program	131
Safety Visit Summary	131
Safety and Return to Work Initiatives	132
SAWC Experience Rating Factor (Emod)	133
Section 3	136
Insurance Business in West Virginia	136
2014 West Virginia Property & Casualty Market Share Report	137
2014 West Virginia Life, Accident & Health Market Share Report	228
Admitted Assets, Liabilities, Reserved or Surplus Funds for 2014	267

Section 1

General

Organizational Chart



West Virginia Insurance Commissioners

D. S. Butler	July 1, 1947 to April 30, 1948
Robert A. Crichton	May 1, 1949 to June 30, 1952
Hugh N. Mills	July 1, 1952 to June 30, 1953
Thomas J. Gillooly	July 1, 1953 to September 30, 1956
Louis Miller, Jr.	October 1, 1956 to June 30, 1957
Harold E. Neely	July 1, 1957 to February 5, 1958
C. Judson Pearson	February 7, 1958 to January 15, 1961
Hugh N. Mills	January 16, 1961 to May 16, 1961
Virginia Mae Brown	May 17, 1961 to September 3, 1962
Harlan Justice	September 4, 1962 to January 15, 1966
Frank Montgomery	January 16, 1966 to September 30, 1968
Robert J. Shipman	October 1, 1968 to January 30, 1969
Samuel H. Weese	January 31, 1969 to January 16, 1975
Donald W. Brown	January 16, 1975 to January 14, 1977
Richard G. Shaw	January 17, 1977 to January 11, 1985
Fred L. Wright	February 21, 1985 to June 30, 1988
Hanley C. Clark	July 1, 1988 to January 17, 1989*
Hanley C. Clark	January 18, 1989 to January 15, 2001
Jane L. Cline	January 15, 2001 to June 30, 2011
Michael D. Riley	July 1, 2011 to January 8, 2012*
Michael D. Riley	January 9, 2012 to Present

^{*}Acting Insurance Commissioner during interim period

Financial Statements

Fees And Taxes Collected During The Last 5 Fiscal Years

	FY 2010-2011	FY 2011-2012	FY 2012-2013	FY 2013-2014	FY 2014-2015
General Revenue					
Insurer Examination Assessment Fee	\$526,579	\$387,585	\$668,200	\$491,369	\$557,750
Penalty Fee	\$489,474	\$823,151	\$1,212,349	\$536,344	\$550,911
Total For General Revenue	\$1,016,053	\$1,210,736	\$1,880,549	\$1,027,713	\$1,108,661
Special Revenue					
Insurance Tax Fund*	\$108,034,197	\$110,380,332	\$112,684,800	\$115,168,647	\$115,661,847
Insurer Examination Assessment Fees	\$960,574	\$604,713	\$1,194,130	\$848,900	\$942,382
Fees & Charges	\$41,627,707	\$42,504,698	\$37,992,827	\$38,141,383	\$37,712,818
Fire Marshal	\$1,619,643	\$1,688,336	\$1,840,929	\$1,884,594	\$1,963,501
Mun. Pension & Protection Fund	\$25,893,977	\$25,701,648	\$25,892,051	\$26,475,290	\$27,470,860
Vol. Firemen & Teachers Retirement	\$12,076,654	\$12,560,582	\$12,508,591	\$12,452,996	\$13,273,930
Total For Special Revenue	\$190,212,752	\$193,440,309	\$192,113,328	\$194,971,810	\$197,025,339
Grand Total Collected	<u>\$191,228,805</u>	<u>\$194,651,045</u>	<u>\$193,993,877</u>	<u>\$195,999,523</u>	<u>\$198,134,001</u>

^{*} Revenue is net of Tobacco Settlement loan repayment, medical malpractice and Federal Flood transfer

Appropriated Expenditure Schedule Insurance Commission Fund 7152

Fiscal Year 2014 July 1, 2013 – June 30, 2014

APPROPRIATED

Personal Services	16,462,396
Increment	445,382
Employee Benefits	7,999,349
Other Expenses	11,092,873

\$ 36,000,000

ACTUAL

EXPENDITURES

Personal Services	12,120,300
Increment	260,168
Employee Benefits	4,605,665
Other Expenses	6,680,703

TOTAL EXPENDITURES 23,666,836

APPROPRIATION

BALANCE

Personal Services	4,342,096
Increment	185,214
Employee Benefits	3,393,684
Other Expenses	4,412,170

TOTAL FUNDS

REMAINING 12,333,164

\$ 36,000,000

ASSESSMENT FEES COLLECTED

JULY 1, 2013 THROUGH JUNE 30, 2014

\$ 38,141,383

Statement of Revenues, Expenses, And Changes in Fund Net Position (Deficit) Proprietary Funds

For the Year Ended June 30, 2014 (In Thousands)

	Workers' <u>Compensation</u>	AccessWV	State Entities Workers' Compensation	<u>Total</u>
Operating Revenues:				
Assessments	44,032	-	-	44,032
Premium Revenue, Net	1,066	3,809	15,702	20,577
Other Operating Revenue	69	128	0	197
Total Operating Revenue	45,167	<u>3,937</u>	<u>15,702</u>	<u>64,806</u>
Operating Expenses and Claims Provisions:				
Claims and Claim Adjustment Provisions	116,968	6,810	9,896	133,674
General and Administration	12,171	399	1,390	13,960
Total Operating Expenses and Claims Provisions	129,139	7,209	11,286	147,634
Operating Income (Loss)	(83,972)	(3,272)	<u>4,416</u>	(82,828)
Non-operating Revenues:				
Investment Earnings	124,978	58	-	125,036
Lottery Revenue	11,000	-	-	11,000
Personal Income Tax	95,400	-	-	95,400
Severance Tax	109,520	-	-	109,520
Total Non-operating Revenues	340,898	<u>58</u>	Ξ	<u>340,956</u>
Change in Not Position (Definit)	256.026	(2.214)	4.416	250 120
Change in Net Position (Deficit)	256,926	(3,214)	4,416	258,128
Total Net Position (Deficit) - Beginning of Year	(460,729)	<u>7,964</u>	<u>23,801</u>	(428,964)
Total Net Position (Deficit) - End of Year	\$ (203,803)	\$ 4,750	\$ 28,217	\$(170,836)

Schedule of Net Position (Deficit)

Workers' Compensation Information
June 30, 2014
(In Thousands)

	WC Old Fund Debt Reduction	Coal Workers' Pneumoconiosis	Uninsured Fund	Self-Insured Funds	Total
Assets:					
Current Assets-	1 100 11 7	2.00.00	11.010	22.044	1 500 500
Cash and Cash Equivalents	1,199,415	269,606	11,818	22,944	1,503,783
Receivables, Net: Statutory Allocations	11,746				11,746
Assessments	11,740	_	122	_	11,740
Employer Surcharge	9,340	_	122	_	9,340
Premiums	18	_	_	_	18
2.01.1.0.1.0					
Total Current Assets	1,220,519	269,606	11,940	22,944	1,525,009
Total Assets	1,220,519	269,606	11,940	22,944	1,525,009
Liabilities: Current Liabilities- Estimated Liability for Unpaid Claims and Claim Adjustment					
Expense Accrued Expenses and Other	186,900	17,400	400	1,100	205,800
Liabilities	1,328	78	1	5	1,412
Total Current Liabilities	188,228	17,478	401	1,105	207,212
Non-current Liabilities: Estimated Liability for Unpaid Claims and Claim Adjustment					
Expense	1,382,600	127,400	1,700	9,900	1,521,600
Total Non-current Liabilities	1,382,600	127,400	1,700	9,900	1,521,600
Total Liabilities	1,570,828	144,878	<u>2,101</u>	11,005	1,728,812
Net Position: Restricted for:					
Coal Workers' Pneumoconiosis	-	124,728	-	-	124,728
Uninsured Fund	-	-	9,839	-	9,839
Self-Insured Fund	-	-	-	11,939	11,939
Unrestricted (Deficit)	(350,309)	<u>-</u>	<u> </u>	<u>-</u>	(350,309)
Total Net Position (Deficit)	<u>\$(350,309)</u>	<u>\$124,728</u>	<u>\$9,839</u>	<u>\$1,939</u>	<u>\$(203,803)</u>

Statement of Net Position (Deficit) Proprietary Funds June 30, 2014

(In Thousands)

	Workers' Compensation	AccessWV	State Entities Workers' Compensation	<u>Total</u>
Assets:				
Current Assets:				
Cash and Cash Equivalents	\$1,503,783	\$ 4,905	\$ 22,375	\$1,531,063
Receivables, Net:				
Statutory Allocations	11,746	-	-	11,746
Assessments	122	-	-	122
Employer Surcharge	9,340	-	-	9,340
Premiums	18	-	-	18
Other	-	-	-	-
Prepaid Assets	-	-	2,031	2,031
Loss Reserve Fund	<u>-</u> _		16,511	16,511
Total Current Assets	1,525,009	4,905	40,917	1,570,831
Total Assets	1,525,009	4,905	40,917	1,570,831
Liabilities:				
Current Liabilities:				
Estimated Liability for Unpaid Claims and				
Claim Adjustment Expense	205,800	70	8,500	214,370
Accrued Expenses and Other Liabilities	1,412	51	-	1,463
OPEB Liability	-	<u>34</u>	_	<u>34</u>
Total Current Liabilities	207,212	155	8,500	215,867
Noncurrent Liabilities:				
Estimated Liability for Unpaid Claims and				
Claim Adjustment Expense	1,521,600	<u>=</u>	4,200	1,525,800
Total Non-current Liabilities	1,521,600	<u></u>	4,200	1,525,800
Total Liabilities	1,728,812	<u> 155</u>	12,700	1,741,667
Net Position:				
Restricted for:				
Coal Workers' Pneumoconiosis	124,728	_	_	124,728
Uninsured Fund	9,839	_	_	9,839
Self-Insured Funds	11,939	_	_	11,939
AccessWV	-	4,750	_	4,750
State Entities Workers' Compensation		,		,
Program Fund	_	_	28,217	28,217
Unrestricted (Deficit)	(350,309)			(350,309)
Total Net Position (Deficit)	<u>\$ (203,803)</u>	<u>\$ 4,750</u>	\$ 28,217	<u>\$ (170,836)</u>

Appropriated Expenditure Schedule Consumer Advocate Fund 7151

Fiscal Year 2014 July 1, 2013 – June 30, 2014

APPROPRIATED

Personal Services	383,295
Increment	7,080
Employee Benefits	158,369
Other Expenses	269,186

\$ 817,930

ACTUAL

EXPENDITURES

Personal Services	169,890
Increment	720
Employee Benefits	50,096
Other Expenses	5,748

TOTAL EXPENDITURES 226,454

APPROPRIATION

BALANCE

Personal Services	213,405
Increment	6,360
Employee Benefits	108,273
Other Expenses	263,438

TOTAL FUNDS REMAINING 591,476

\$ 817,930

Appropriated Expenditure Schedule Examination Fund 7150

Fiscal Year 2014 July 1, 2013 – June 30, 2014

APPROPRIATED

Personal Services	518,696
Increment	7,852
Employee Benefits	190,057
Other Expenses	1,465,802

\$ 2,182,407

ACTUAL EXPENDITURES

Personal Services	323,140
Increment	3,240
Employee Benefits	106,051
Other Expenses	553,134

TOTAL EXPENDITURES 985,565

APPROPRIATION BALANCE

Personal Services	195,556
Increment	4,612
Employee Benefits	84,006
Other Expenses	912,668

TOTAL FUNDS REMAINING 1,196,842

\$ 2,182,407

ASSESSMENT FEES COLLECTED

JULY 1, 2013 TO JUNE 30, 2014 \$ 848,900

Section 2

Division Reports

Access WV

West Virginia Health Insurance Plan

AccessWV, the state high-risk health insurance pool, was initially scheduled to terminate all policy coverage on December 31, 2013 due to the availability of guaranteed coverage provided with the implementation of the Affordable Health Care Act. Due to early technical difficulties emerging in the Federal Marketplace and the Healthcare.gov website, **AccessWV** coverage was extended to March 31, 2014. The payment of claims run-off continued through the end of 2014 at which time **AccessWV** had a cash balance of \$4,798,146.

Agents Licensing and Education Division

Agents Licensing & Education is responsible for processing and maintaining records on individual producers licensed to transact business in West Virginia. Licensees include residents who must complete educational and testing requirements to obtain a license. Residents of other states who have completed similar requirements in their states of domicile may apply for a West Virginia non-resident license by submitting the appropriate application and documentation for review. In addition to licensing of individual producers, the division oversees the licensing of Adjusters, Surplus Lines Licensees, Business Entities (Agencies), Viatical Settlement Brokers and Viatical Settlement Business Entities.

Producers must be appointed to represent each insurance company the producers are transacting business for in West Virginia. Insurance companies are responsible for submitting appointment information and fees to Agents Licensing & Education for processing.

Monies generated through licensing and appointment fees, letters of certification and letters of clearance are deposited into the Offices of the Insurance Commissioner's Special Revenue account.

Resident producers must periodically complete continuing education to maintain their licenses. The continuing education program is governed by a six-member board appointed by the Insurance Commissioner. The representatives (all of whom are WV resident insurance producers) of this Board represent various areas of the insurance industry as prescribed by law.

Administrative functions for the continuing education program are handled by Prometric. Prometric reviews provider and course applications under guidelines established by the Board of Insurance Agent Education. Additionally, Prometric banks the continuing education credits to the producers' records and, at compliance time, provides the Insurance Commissioner with data on compliant and noncompliant producers.

The following are current statistics on the various aspects of Agents Licensing and Education Division.

Licensing Activity

NEW LICENSES ISSUED	<u> 2013</u>	2014
Resident Agent	1,043	1,114
Non-Resident Agent	15,954	15,612
Surplus Lines	161	145
Adjuster	3,994	4,502
Viatical Settlement Broker	1	0
Business Entities (Agencies)	<u>738</u>	<u>584</u>
TOTAL	21,891	21,957
	<u>2013</u>	<u>2014</u>
Renewed Producer Licenses Issued	24,045	37,224
Companies' Appointments of Agent	123,612	103,843
Cancellation of Agents' Appointments	104,044	78,007
Reinstatements	1,449	1,431

Licensing Examination Summary

	<u>20</u>	<u>)13</u>	20	<u>014</u>
Type of Exam	# Tested	# Passed	# Tested	# Passed
Life	1,390	598	1,966	1,353
Accident & Sickness	813	559	1,213	964
Property-Casualty	583	307	1,544	1,002
Company Adjuster	670	533	1,107	583
Surplus Lines	2	2	3	2
Public Adjuster	5	3	6	2
Personal Lines	0	0	6	5

Board of Review (Workers' Compensation)

Pursuant to West Virginia Code §23-5-11(b), the primary responsibility of the Board of Review is to review appeals from final orders issued by the Office of Judges. Our goal is to resolve these appeals in a fair, efficient, and timely manner. The Board of Review is governed by procedural rules found in 102 CSR 1, Rules of Practice and Procedure. At the conclusion of the appeal process, the Board issues a written decision, which may be appealed to the Supreme Court of Appeals as set forth in West Virginia Code §23-5-15.

In the course of considering workers' compensation appeals, the Board of Review rules on motions for stay submitted pursuant to West Virginia Code §23-5-9 and 85 CSR 1 §18. Also, the Board reviews and issues rulings on other motions submitted by the parties. Before issuing a written decision on the appeal, the Board provides the parties with an opportunity to present oral argument to the Board in accordance with West Virginia Code §23-5-12(b).

When the claimant is successful in an appeal involving the denial of medical benefits, the claimant's attorney may file a Petition for Award of Claimant's Attorney Fees and Costs if the claimant meets the criteria in West Virginia Code §23-5-16(c). The Petition is submitted to the Board of Review if the final decision on the issue is entered by the Board. At the appropriate time, the Board issues a ruling on the Petition.

A statistical report is provided to the Workers' Compensation Industrial Council every month. This report includes information regarding incoming appeals, such as the issues being appealed and the parties filing the appeals. Additionally, the report provides data regarding the Board's decisions.

We participate in workshops, legal seminars and provide training as requested. One of the Board's employees serves as a member of the Workers' Compensation Committee of the West Virginia State Bar and provides the Committee with updates on recent initiatives at the Board and other information related to practicing before the Board.

The Board and staff are committed to adapting the appeal process to meet the goals of improving our work product and continuing to provide quality service to the litigants. The Board's monthly hearings are held at the Board's offices in Charleston; however, the Board holds hearings in another area of the state from time to time to accommodate attorneys and parties. The hearings have been held in Shepherdstown, Wheeling, Beckley, Berkeley Springs, and in the central part of the state at Stonewall Jackson Conference Center. If requested, hearings are conducted by telephone for the convenience of the parties.

Claims Services Division (Workers' Compensation—Old Fund)

The Claims Services Division is comprised of seventeen employees that provide oversight of the Old Fund Program; the legacy claims liability that existed upon the privatization of workers' compensation. In addition, this Division provides claims oversight of the Uninsured Employer Fund (UEF), the Federal Black Lung Program with dates of last exposure prior to January 1, 2006, and the State Agency Workers' Compensation (SAWC) Program. Primary objectives ensure the claims are properly reserved and administered to the Best Claims Practice standards, and are in compliance with statutory and regulatory provisions. The Claims Services Division is responsible for additional internal controls assuring proper management of these claims which include the Best Claims Practice Reviews conducted on-site, on-going quality assurance reviews, large loss review staffing with each TPA, indemnity payment approval threshold of \$25,000.00 or greater, and the settlement initiative. Regulatory duties of this Division include maintaining the Occupational Pneumoconiosis (OP) Board and the Permanent Total Disability Review Board (PTDRB) dockets, the Claims Index, and the Electronic Data Interchange (EDI) program. The Claims Services Division also coordinates with the West Virginia State Auditor's Office and the TPAs to establish Electronic Fund Transfers (EFTS) for injured workers or their dependents who receive benefits.

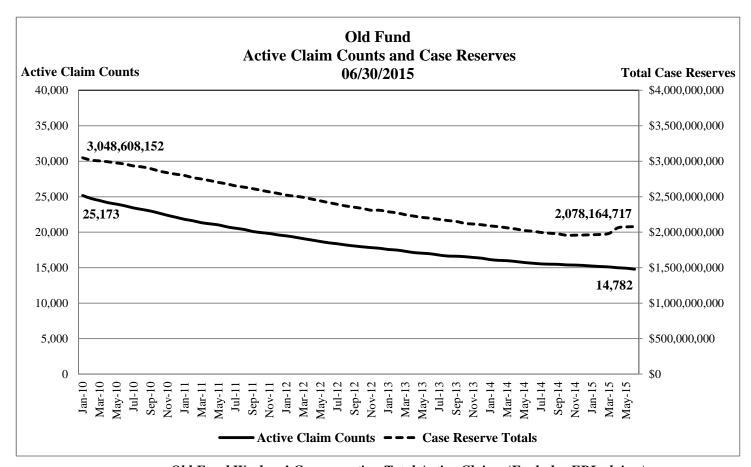
During FY2015, on behalf of the Offices of the Insurance Commissioner (OIC), the Claims Services Division continued monitoring the programs for its best claims practices ensuring injured workers receive medical and indemnity compensation for their compensable injury in a timely and efficient manner by the two TPAs. Historically, the Old Fund claims were administered by three independent Third Party Administrators (TPAs): Sedgwick Claims Management Services, Wells Fargo Disability Management, which became HealthSmart Casualty Claims Solutions on June 1, 2013, and American Mining Claims Services. When the contract expired on November 30, 2013, all three TPAs renewed; however, shortly thereafter, American Mining Claims Services initiated termination of their contract and approval was given by the OIC. All claims being administered by American Mining Claims Services were transitioned to HealthSmart for continued administration. The Claims Services Division facilitated a multitude of meetings with the TPAs, OIC Executives, and key departments within the OIC. A timeline was agreed upon and implemented by the OIC. The initial focus for HealthSmart was to ensure all indemnity benefits were set up accurately and all payments were paid timely. This focus was a huge endeavor and required reserves to be placed on all of the transitioned claims. An additional primary focus for HealthSmart was to ensure medications and treatment was not interrupted. HealthSmart was committed to ensuring the benefit recipients were appropriately provided for. Additional work hours were required, and HealthSmart was devoted to utilizing as many resources as necessary for a successful takeover of this book of business. It was imperative that this transition be transparent to the benefit recipients, and we achieved transparency and received a pleasing result from everyone's efforts. Both TPAs and the OIC were diligent in their communication and efforts to ensure this book of business was properly transitioned. Currently, HealthSmart and Sedgwick CMS continue to administer the old fund claims liability.

Claims Statistics

On December 1, 2007, the OIC officially began managing 47,961 active old fund claims. Since that time, through proper claims handling utilizing industry accepted standards and a focused settlement initiative, approximately 69.17% of the active caseload has been closed.

Active old fund claim counts for the TPAs as of June 30, 2014, are as follows:

Counts as of	Sedgwick	HealthSmart	American Mining	Totals	Closed
1/31/2008	39,227	4,750	3,984	47,961	
6/30/2008	25,484	3,455	3,792	32,731	31.75%
6/30/2009	22,425	2,894	3,237	28,556	40.46%
6/30/2010	19,837	2,373	2,814	25,024	47.82%
6/30/2011	17,346	2,188	2,381	21,915	54.31%
6/30/2012	15,451	1,871	1,179	18,501	61.42%
6/30/2013	14,075	1,775	1,101	16,951	64.66%
6/30/2014	13,114	2,512	-0-	15,626	67.42%
6/30/2015	12,376	2,406	-0-	14,782	69.17%



Old Fund Workers' Compensation Total Active Claims (Excludes FBL claims)

Occupational Disease Claims

Please note that there are new occupational disease claims, such as Occupational Pneumoconiosis (OP) and Hearing Loss (HL) that are submitted to Claims Services for entry and establishment of a new claim. The claim(s) is then assigned to a TPA for administration. These applications have a date of last exposure prior to July 1, 2005. The State OP claims are part of the Old Fund liability. We have two other separate and distinct funds in which we receive new claim filings. The Uninsured Employer Fund (UEF), as previously indicated, commenced as of January 1, 2006. We enter and establish these claims and assign to a TPA for administration. In addition, new claims are filed for Federal Black Lung (FBL), and the date of last exposure must be prior to January 1, 2006. The FBL claims are paid via the Coal Workers' Pneumoconiosis Fund (CWPF).

New Claim Filings	FY2010	FY2011	FY2012	FY2013	FY2014	FY2015
State OP	63	81	70	28	79	66
HL & OD	12	17	10	8	7	11
Uninsured Employer Fund	36	23	16	16	20	11
FBL	462	625	316	217	460	328

Regulatory Boards

As stated previously, regulatory duties of the Claims Services Division include maintaining the Occupational Pneumoconiosis (OP) Board and the Permanent Total Disability Review Board (PTDRB) dockets. We have one full-time designated occupational pneumoconiosis (OP) employee who is responsible for OP applications. This individual prepares the files and maintains the docket for the OP Board, and prepares the files for hearings before the Office of Judges. In FY2015, there were 383 examinations scheduled before the OP Board, and 33 fatal reviews. The PTDRB docket has been overseen in this Division since October 2008. In FY2015, the PTDRB had 38 reviews; including initial, remands, and final reviews. In addition, the OP Board reviewed 10 applications for employability standards as outlined in Senate Bill 2013. Applications are received for the old fund, new carriers and self-insured employees.

Regulatory Boards	FY2010	FY2011	FY2012	FY2013	FY2014	FY2015
OP Board Examinations	561	495	519	515	582	383
OP Board Fatal Reviews	180	113	128	143	94	33
PTDRB Reviews	138	212	76	183	209	38
PTDRB Vocational Reviews	39	39	14	3	18	10

Electronic Data Interchange (EDI) Program

The implementation of the Electronic Data Interchange (EDI) program resulted from the passage of §Title 85, Series 2, Workers' Compensation Claims Index. The purpose of EDI is to provide a consistent way of reporting claims to the OIC. Any workers' compensation claim that is filed in the state of WV is captured on our Claims Index System. Pursuant to our regulations, the First Report of Injury (FROI) and Second Report of Injury (SROI) must be submitted electronically within 10 days of notification that an injury has occurred, using the Release 3 EDI standards as adopted by the International Association of Industrial

Accident Boards and Commissions (IAIABC). The OIC's website contains information and links to our EDI Implementation Guide. In addition, we provide the procedural steps on how to apply for a trading partner profile and become eligible to file as a Carrier/TPA/Self-Insured Employer through the EDI. The program has continued to develop nicely over the past year.

Claims Index

The Claims Services Division also reviews applications for access to the Workers' Compensation Claims Index. The Claims Index is a legislative mandated uniform system of gathering workers' compensation claim information through EDI, and allows the information to be accessible to approved participants. The index contains basic demographic data to assist insurers in obtaining information from other insurers regarding previously filed workers' compensation claims by a particular claimant. Applications are approved or denied by a WC System Specialist III within this Division.

Nurse Program

The RN III monitors the monthly pharmacy reports that provide for a high expenditure in the Old Fund claims. In addition, the RN III closely reviews and monitors the Lung Transplant claims. The RN III also participates in the on-site large loss staffings, round table claim discussions, and provides assistance for complicated medical issues identified by the specialists during their ongoing quality assurance reviews on all programs. The RN III coordinates and participates in: Health Screenings, Flu Shots, AED Machine Maintenance, and the Wellness Programs. The RN III serves on the ICC-Early Intervention Birth to 3, as appointed by the Commissioner. The addition of this resource has allowed medical reviews of greater detail in the areas indicated above, which is a significant contribution to the programs.

Consumer Advocate

In 2014, the Office of Consumer Advocate served the interests of the West Virginia insurance consumer and fulfilled the expanded duties conferred upon the Office in the tort reform measures passed in 2005 in Senate Bill 418. A large portion of the Office of the Consumer Advocate's time and resources was devoted to first and third party administrative hearings.

During 2014, the efforts of the Office of the Consumer Advocate on behalf of West Virginia insurance consumers yielded financial awards totaling \$86,282 which go directly into the pocket of the consumer as well as a number of other important settlements and regulatory orders directly benefiting the West Virginia insurance consumer.

During the undersigned's entire tenure, the Office of the Consumer Advocate has been involved in obtaining financial settlements totaling \$2,201,947 on behalf of West Virginia insurance consumers. These awards go directly into the pocket of the consumer. The Office of the Consumer Advocate is very proud of this accomplishment.

In the health care arena in 2014, the Office of the Consumer Advocate reviewed 57 Certificate of Need Applications and 35 Rate Review Applications before the West Virginia Health Care Authority. Furthermore, the Office of the Consumer Advocate continues to investigate matters related to the cost of health insurance, including the practice of hospital discount rate contracts and other methods to foster competition among health insurance companies to facilitate a reduction in costs for consumers.

The Office of the Consumer Advocate attended many State conferences and State festivals as a means of interacting with and disseminating information to West Virginia insurance consumers. State festivals attended in 2014 include the West Virginia Strawberry Festival, The State Fair, the West Virginia Forest Festival, the WV Hunting Show, the West Virginia Pumpkin Festival and the Black Walnut Festival.

Further, the Office of the Consumer Advocate participated in several telephonic conferences with numerous state insurance consumer advocates from across the nation in an effort to network and gather information that can be used to provide better representation to West Virginia insurance consumers. In addition, the Office of the Consumer Advocate, along with other members of the West Virginia Offices of the Insurance Commissioner (WVOIC), participated in numerous telephonic conferences with other states and federal officials regarding the Affordable Health Care Act.

The Office of the Consumer Advocate kept abreast of any legislation that would affect West Virginia Consumers. Representatives from the Office of the Consumer Advocate reviewed legislation and attended legislative hearings in both the House of Representatives and the Senate.

The Office of the Consumer Advocate also kept abreast of any cases before the West Virginia Supreme Court of Appeals regarding insurance law issues. The Office of Consumer Advocate read any pertinent opinions and attended oral arguments at the Supreme Court chambers when insurance related cases were on the Court's docket.

Finally, the Office of the Consumer Advocate maintained progress toward the ongoing long term goal of consumer outreach and education. Said goal will be achieved by direct and media outreach to consumers and by setting up information booths across the state at fairs and festivals such as: The West Virginia State Fair, the Friends of Coal Auto Fair in Beckley, the Forest Festival, the Arts and Crafts Fair, the WV Strawberry Festival, The WV Hunting Show and the WV Pumpkin Festival.

Representing Consumers in First and Third Party Administrative Hearings

In 2014, the Office of the Consumer Advocate provided formal representation to insurance consumers in 63 consumer complaints before the West Virginia Insurance Commission. 38 of these complaints were third party complaints and the remaining 25 were first party complaints. First party complaints are complaints filed by a consumer against their own insurer, while third party complaints are complaints filed by a consumer against another person's insurer. In addition to formal representation, it should be noted that the Office of the Consumer Advocate also assisted and advised hundreds of West Virginia consumers throughout the year via email inquiries, telephonic inquiries, office visits, or other means. This assistance has directly benefited those consumers and in many cases has resolved the consumers' insurance issues or queries without requiring the filing of an actual consumer complaint with the WVOIC.

Whenever a case is received by the Office of the Consumer Advocate, it is evaluated carefully. A number of different things can occur at this time including, but not limited to; the consumer can opt to not request representation; a consumer can request representation, but after careful review of the case the Office of the Consumer Advocate can decline to represent; the consumer can request representation and the Office of the Consumer Advocate can accept; or the Office of the Consumer Advocate can assist the consumer in finding and obtaining private counsel because the damages in the matter merit a civil lawsuit.

Third Party Complaints

A total of \$42,429.24 was awarded directly to West Virginia consumers in the form of settlements in 14 of the 38 third party complaints that the Office of the Consumer Advocate worked on in 2014. ¹

In 2 consumer complaint cases, the Office of the Consumer Advocate either declined to represent after conducting a full investigation of the case and finding no Unfair Trade Practices Violations and/or the consumer withdrew their claim after the Office of the Consumer Advocate conducted a full investigation and could find no violations of the Unfair Trade Practices Act.

In 2 consumer complaint cases, the Legal Division in the WVOIC failed to find merit in the claim and declined to set a hearing.

In 2 consumer complaint cases, the matter went to a full evidentiary hearing and the hearing examiner denied the consumer complaint and dismissed the case after a full hearing.

In 1 consumer complaint case, the consumer did not prevail at the hearing on the merits and has appealed the matter to circuit court.

In 10 consumer complaint cases, the consumer opted to obtain private counsel for representation.

In 5 consumer complaint cases, the consumers failed, for whatever reason, to request representation after they were contacted by the Office of the Consumer Advocate.

In 2 consumer complaint cases, the matters are still pending and are either awaiting hearing or are awaiting final order or appealed to Circuit Court.

First Party Complaints

A total of \$213,853.20 was awarded directly to West Virginia consumers in the form of settlements in 9 of the 25 first party complaints that the Office of the Consumer Advocate worked on in 2014.²

In 3 consumer complaint cases, the Office of the Consumer Advocate either declined to represent after conducting a full investigation of the case and finding no Unfair Trade Practices Violations and/or the consumer withdrew their claim after the Office of the Consumer Advocate conducted a full investigation and could find no violations of the Unfair Trade Practices Act.

In 4 consumer complaint cases, the Legal Division in the WVOIC failed to find merit in the claim and declined to set a hearing.

In 1 consumer complaint case, the matter went to a full evidentiary hearing and the hearing examiner denied the consumer complaint and dismissed the case after a full hearing.

In 3 consumer complaint cases, the consumer opted to obtain private counsel for representation.

¹ Some settlements were made in conjunction with private counsel and were confidential. The grand total of all settlements is reflected. That being said, specific settlement amounts in some of the cases are not listed due to the confidentiality requirements.

² Some settlements were made in conjunction with private counsel and were confidential. The grand total of all settlements is reflected. That being said, specific settlement amounts in some of the cases are not listed due to the confidentiality requirements.

In 3 consumer complaint cases, the consumers failed, for whatever reason, to request representation after they were contacted by the Office of the Consumer Advocate.

In 2 consumer complaint cases, the matters are still pending and are either awaiting hearing or are awaiting final order or appealed to Circuit Court. One of those consumer complaint cases is currently under investigation by the OIC Legal Division.

THIRD PARTY COMPLAINTS
HANDLED BY THE OFFICE OF THE CONSUMER ADVOCATE IN 2014

RESPONDENT	THIRD PARTY COMPLAINTANT	RESOLUTION
GEICO General Insurance Company	Andrew Smith	Pending in Circuit Court
State Farm Mutual Automobile Insurance Company	Joseph McCutcheon	Legal declined to find merit and grant a hearing
Liberty Insurance Underwriters, Inc.	Andre Portee	Consumer withdrew complaint after full investigation
Encompass Insurance Company of America	David Miller	Declined to represent after full investigation
Allstate Property & Casualty Insurance Company	Brenda Smith	Settlement - \$2,476.68
United States Automobile Association	Joshua Sherman	Settlement - \$1,318.00
State Auto Property & Casualty Company	Jason Yuan	Case went to hearing and claim was denied by hearing examiner
USAA General Indemnity Company	Daniel Davis	Consumer failed to request representation
Grange Mutual Casualty Insurance Company	Darrell Pearson	Private Counsel
OneBeacon America Insurance Company	Derek & Kelly Blunden	Settlement - \$2,300.00
Erie Property & Casualty Insurance Company	Pearl Saunders	Private Counsel
State Automobile Mutual Insurance Company	Robert Williams	Settlement - \$178.19
Twin City Fire Insurance Company (The Hartford)	Andre Portee	Legal Division did not grant a hearing
Safeco Insurance Company of America	Lisa Baker	Consumer failed to request representation
Safeco Insurance Company of America	Charles Burford	Private Counsel
Philadelphia Indemnity Insurance Company	Rachel Johnson	Settlement - \$2,137.00
National Union Fire Insurance Company of	Alan & Lillian	Case went to hearing and claim was denied
Pittsburgh, PA	Sigmon	by hearing examiner
State Farm Mutual Automobile Insurance Company	Abby Corbin	Private Counsel
GEICO Indemnity Company	Joseph & Patricia Cruickshanks	Private Counsel
Liberty Mutual Fire Insurance Company	Craig Quickle	Settlement – (confidential)
Sentinel Insurance Company	Robert Setser	Settlement - \$4,000.00

RESPONDENT	THIRD PARTY COMPLAINTANT	RESOLUTION
Hartford Casualty Insurance Company	Bankruptcy Estate of Cazon, LLC	Private Counsel
USAA Casualty Insurance Company	Carl Ables	Settlement - \$1,850.00
Nationwide Mutual Insurance Company	Stacy Gallant	Consumer failed to request representation
GEICO General Insurance Company	Jacob Wayda	Still pending
Nationwide Mutual Fire Insurance Company	Steve Goodwin	Private Counsel
Liberty Mutual Insurance Company	Brandy Simpson	Consumer failed to request representation
Safeco Insurance Company of America	John Walker	Settlement - \$1,250.00
National Union Fire Insurance Company of Pittsburgh, PA	Rachel Brewer	Private Counsel
Hartford Casualty Insurance Company	Jayann S. Jones	Settlement - \$2,612.99
Motorists Mutual Insurance Company	John Wilkie	Private Counsel
Sentry Insurance A Mutual Company	Anthony Sellaro	Settlement - \$1,831.84
Zurich American Insurance Company	Helen Benson	Settlement – (confidential)
GEICO General Insurance Company	Thomas Harding	Consumer failed to request representation
American Guarantee and Liability Insurance Company	Latisha Stout	Settlement - \$1,617.60
Church Mutual Insurance Company	Bob Vance	Private Counsel
Assurance Company of America	Jackie Renick	Settlement - \$6,404.20
National Union Fire Insurance Company of Pittsburgh, PA	Leonor Puher	Still pending

FIRST PARTY COMPLAINTS HANDLED BY THE OFFICE OF THE CONSUMER ADVOCATE IN 2014

RESPONDENT	FIRST PARTY COMPLAINTANT	RESOLUTION
Farmers & Mechanics Mutual Insurance Company of WV	Freda Bradley	Private Counsel - Settlement – (confidential)
Westfield Insurance Company	Dean & Karen Starkey	OIC Legal failed to schedule a hearing
Farm Family Casualty Insurance Company	Mike Ross	OIC Legal did not find merit and did not set for hearing
Hartford	Dewey Keiper	OIC Legal did not find merit and did not set for hearing
Highmark West Virginia	Andrew Smith	OIC Legal did not find merit and did not set for hearing
State Farm Insurance Company	Amy Rhoe	Declined to represent after full investigation
State Farm Mutual Automobile Insurance Company	Lauren Keller	Settlement - \$300.00
Erie Insurance Property & Casualty Company	Chris Boyd	Insurance Company accepted liability after Consumer Advocate intervened Settlement - \$7,250.00
State Farm Mutual Automobile Insurance Company	Deborah A. Dooley	Case went to hearing and claim was denied by hearing examiner

RESPONDENT	FIRST PARTY COMPLAINTANT	RESOLUTION
Auto Club Property & Casualty Insurance Company	Melissa Price	Private Counsel – Settlement – (confidential)
Erie Property & Casualty Insurance Company	Constance A. Kadala	Consumer withdrew complaint
State Farm Fire & Casualty Insurance Company	Terry Burns	Private Counsel
Safeco Insurance Company of America	Donald Hensley	Settlement - \$549.00
Allstate Insurance Company	Linda Blankenship	Private Counsel
Jackson National Life Insurance Company	Allen Davis	Settlement in Circuit Court – (confidential)
Allstate Property & Casualty Insurance Company	Donald C. Gillenwater	Settlement - \$3,500.00
Municipal Mutual Insurance Company	Sharon Shand	Consumer failed to request representation
W.Va. Insurance Company	Kelly McGill	Settlement - \$850.00
Travelers Casualty Insurance Company of America	Tom Minturn	Still pending
W.Va. Insurance Company	Dannie & Thelma Barb	Still pending
Peoples Insurance Agency	Chad Clark	Consumer failed to request representation
Allstate Insurance Company	Joe Tennant	Consumer withdrew complaint after full investigation
State Auto Property & Casualty Company	Joyce Yirberg	Private Counsel
Nationwide Property & Casualty Insurance Company	Earl & Barbara Yost	Consumer failed to request representation
American Bankers Insurance Company of Florida	Jackie Renick	Settlement - \$6,404.20

Certificate of Need Review

The Office of the Consumer Advocate participated in the review of Certificate of Need (CON) applications before the Health Care Authority. All health care providers must obtain a CON from the West Virginia Health Care Authority to develop, add, or acquire new health care facilities and equipment. The Office of the Consumer Advocate reviews all CON applications and may intervene for the interests of West Virginia residents in the Health Care Authority's CON review process. The Office of the Consumer Advocate carefully reviewed and considered the following 57 CON applications: (total capital expenditure \$565,721,324.94).

CERTIFICATE OF NEED - January 2014

FACILITY	CON NO.	REQUEST	CAPITOL EXPENDITURE
St. Mary's Medical Center, Inc.	13-2-10075-P	Acquisition of Barboursville Physical Therapy Services	\$550,000.00
West Virginia Radiation Therapy Services, Inc.	13-3-10076-A	Acquisition of Charleston Radiation Therapy Consultants, PLLC's Radiation Therapy Services	\$31,320,000.00
Sistersville General Hospital	13-5-10015- X/P	Development of St. Mary's Urgent Care Facility	\$10,000.00
Diversicare Rose Terrace, LLC	13-2-10071-A	Acquisition of real property	\$7,800,000.00
United Hospital Center	13-7-10094-P	Upshur County Plastic Surgery Physician	\$50,000.00
Bio-Medical Applications of West Virginia, Inc. d/b/a FMC Milton	14-2-10107-R	Develop a new 13-station dialysis facility y in Milton	\$1,718,229.00
Bio-Medical Applications of West Virginia, Inc. d/b/a FMC Man	14-2-10108-R	Develop a new 13-station dialysis facility in Man	\$1,526,026.00
Weirton Medical Center	13-11-10093-A	Acquisition of Elite Physical Therapy in Chester, WV	\$98,000.00
Weirton Medical Center	14-11-10111-A	Acquisition of sleep center	\$160,000.00
Camden on Gauley Medical Center, Inc.	14-7-10118-P	Camden Family Health-Lewis Co High School-Based Health Center	\$460,053.00

CERTIFICATE OF NEED – February 2014

FACILITY	CON NO.	REQUEST	CAPITOL EXPENDITURE
Chesterfield Land Company, LLC	13-3-10057-A	Acquisition of the real property of Eastbrook Center LLC	\$2,530,000.00
Gentiva Health Services, Inc.	14-1/2/3/4- 10088-A	Development of Nursing Care – Home Health Agency, Inc.	\$3,826,000.00
Symphony Diagnostic Services No. 1 LLC d/b/a MobilexUSA	14-3-10116- X/A	Acquisition of OnSite Digital Radiology Services LLC	\$1,250,000.00
Appalachian Regional Healthcare, Inc. and ARH Tug Valley Health Services, Inc.	14-2-10123-A	Acquire Williamson Memorial Hospital	\$10,000,000.00
Jefferson Medical Center	14-9-10112-A	Acquisition of Harpers Ferry Family Medicine	\$500,000.00
MRT JV, LLC and Monongalia General Hospital	14-6-10127- A/E	Acquisition of Fairmont Regional Cancer Center/Development of radiation therapy services on Campus of Monongalia General Hospital	\$10,620,000.00

CERTIFICATE OF NEED – March 2014

FACILITY	CON NO.	REQUEST	CAPITOL EXPENDITURE
Cabell Huntington Hospital	13-2-10038-E	Construction of vault & replacement of linear accelerator in Cabell Co	\$5,568,240.00
Brookdale Senior Living, Inc.	14-6-10137-A	Merger of Brookdale Senior Living, Inc. and Emeritus Corporation	\$2,750,000.00
Lincoln Primary Care Center, Inc.	13-3-10087-Р	Site located at 1563 Sand Plant Road, South Charleston, WV	\$3,855,495.00
Berkeley Medical Center and University Healthcare Foundation, Inc.	14-9-10140-A	Medical office building financing	\$7,220,000.00
Ohio Valley Medical Center, Inc.	13-10-10072- X/P	Ambulatory Care Center in Triadelphia, Ohio County, WV	\$126,000.00

CERTIFICATE OF NEED – April 2014

FACILITY	CON NO.	REQUEST	CAPITOL EXPENDITURE
NECCO, Inc.	14-3/5-10134-BH	Behavioral Health Services Project for Kanawha, Jackson, Putnam and Roane Co.	\$0.00
Berkeley Medical Center	14-9-10154-A	Acquisition and relocation of Jefferson Physical Therapy	\$53,000.00
Cabell Health Care Center, LLC Clay Health Care Center, LLC Hillcrest Health Care Center, LLC Cedar Holdings, LLC and Southern Investments and Leasing Company, LLC	14-2/3-10156-A	Acquisition of Rose Terrace Health and Rehabilitation Center, Laurel Nursing and Rehabilitation and Boone Health Care Center	\$17,000,000.00
Genesis HealthCare Trust Genesis HealthCare CAN Holdings, Inc. Genesis HealthCare Trust Holdings, Inc.	13- 2/3/4/5/6/7/8/9/10/11- 10080-A	Restructure the indirect parent entities of Genesis to add three applicants	\$60,788,801.00
Charleston Radiation Therapy Consultants, PLLC	14-3-10159-E	Third linear accelerator	\$1,000,000.00
PWNR,LLC PNCN, LLC ARHC NCRWDWV01,LLC ARHC WNPBGWV01,LLC	14-4/5-10160-A	Acquisition of NCNRC and WNRC Nursing Home	\$33,105,000.00
Riparian Investments LLC Dry Hill Properties LLC	14-1-10163-A	Acquisition of Heartland of Beckley	\$13,350,000.00

CERTIFICATE OF NEED - May 2014

FACILITY	CON NO.	REQUEST	CAPITOL EXPENDITURE
United Hospital Center, Inc. d/b/a United Hospital Center	14-6-10178-P	UHC Orthopedics and Sports Medicine Grafton Office	\$10,000.00
Berkeley Medical Center	14-9-10158-P	Sleep Studies and Physical Therapy at Inwood	\$1,120,000.00
Alecto Healthcare Services Fairmont LLC	14-6-10184-A	Acquisition of Fairmont General Hospital	\$15,705,000.00
FMS Cabell Huntington Dialysis Centers, LLC d/b/a J. Robert Pritchard Home Therapies	14-2-10188-R	Develop new End State Renal Disease treatment facility for home dialysis in Cabell Co.	\$651,118.00

CERTIFICATE OF NEED – June 2014

FACILITY	CON NO.	REQUEST	CAPITOL EXPENDITURE
Princeton Community Hospital	14-1-10151-X/P	Ambulatory Care Center	\$144,964.24
Total Renal Care, Inc.	14-3-10199-A	Acquisition of outpatient renal dialysis facilities	\$13,600,000.00
Appalachian Regional Healthcare, Inc.	14-1-10145-P	Relocate existing sleep lab to 725 Ritter Drive, Beaver, WV	\$13,919.00
Ventas, Inc.	14-4/5-10204-A	Ventas – American Realty Capitol Healthcare Trust, Inc. merger	\$44,315,000.00
Weirton Medical Center	14-11-10097-X/P	Relocation of outpatient rehab therapy services	\$10,000.00
Monongalia General Hospital	14-6-10202-A	Ambulatory Care Center Douglas D. Wolfe, D.O. Marion County	\$100,000.00
Monongalia General Hospital	14-6-10201-Н	Main Operating Suite Renovation	\$11,400,000.00

CERTIFICATE OF NEED - July 2014

FACILITY	CON NO.	REQUEST	CAPITOL EXPENDITURE
Autism Management Group, LLC	14-3-10212-X	Exemption Application (Acquisition of Behavioral Health Solutions LLC)	\$1,000,000.00
Appalachian Regional Healthcare, Inc.	14-1-10206-P	Develop a Physician Office Complex at Cranberry Creek Center, Beckley, WV	\$3,600,000.00
Marietta Memorial Hospital	14-5-10220-P	Ambulatory Care Center Leah G. Hopkins, MD-Wood Co.	\$163,004.00
Charleston Area Medical Center Charleston Area Radiation Therapy Centers, PLLC Alliance Oncology, LLC	14-3-10229-A	Acquisition of Charleston Radiation Therapy Consultants, PLLC's Radiation Therapy Services and Replacement of Select Equipment	\$46,725,000.00
Chesterfield Company LLC	13-3-9959-A	Acquisition of licensed operations of Heartland of Charleston	\$13,000,000.00

CERTIFICATE OF NEED - August 2014

FACILITY	CON NO.	REQUEST	CAPITOL EXPENDITURE
Wirt County Health Services Association, Inc.	13-9990-NH	Nursing Home	\$5,288,190.70
Wheeling Hospital	14-10-10230-P	Acquisition of Physician Practice in Marshall County	\$35,000.00
United Physicians Care, Inc.	14-6-10243-A	Acquisition of Salem Family Medicine	\$100,000.00

CERTIFICATE OF NEED - September 2014

FACILITY	CON NO.	REQUEST	CAPITOL EXPENDITURE
Symphony Diagnostic Services No.1 LLC American Diagnostics Services, Inc.	14-2-10244-X	Acquisition of Quality Mobile Imaging, LLC	\$1,850,000.00

CERTIFICATE OF NEED - October 2014

CERTIFICATE OF NEED OCCORD 2014			
FACILITY	CON NO.	REQUEST	CAPITOL EXPENDITURE
The Gatehouse, Inc.	13-7-10031-BH	Long-term residential treatment center	\$457,461.00
Raleigh General Hospital	14-1-10261-P	Development of wound care center	\$841,250
Kindred Healthcare Operating, Inc. Kindred Healthcare, Inc.	14-WV-100294-A	Merger of Gentiva Health Services, Inc.	\$28,910,898.00
Skilled Healthcare Group, Inc. Sun Healthcare Group, Inc. Genesis Holdings, LLC	14- 1/2/3/4/5/6/7/8/9/11- 10300-A	Indirect interest transfers	\$63,691,000.00

CERTIFICATE OF NEED - November 2014

FACILITY	CON NO.	REQUEST	CAPITOL EXPENDITURE
Monongalia General Hospital Company d/b/a Monongalia General Hospital	14-6-10241	Updating HVAC systems	\$4,079,676.00
Wheeling Hospital	14-10-10259-P	Specialty physician services at Reynolds	\$25,000.00
Acadia Healthcare Company, Inc.	14-1/2/3/5/6/10- 10323-A	Acquisition of CRC Health Group, Inc.	\$89,000,000.00
Princeton Center LLC Glenwood Park Properties LLC	14-1-10330-A	Acquisition of Glen Wood Park	\$7,150,000.00
Monongalia County General Hospital Company d/b/a Monongalia General Hospital	14-6-10327-P	Ambulatory Surgery Center	\$8,500,000.00

CERTIFICATE OF NEED - December 2014

FACILITY	CON NO.	REQUEST	CAPITOL EXPENDITURE
Peter J. Callahan, PLLC d/b/a Callahan Counseling Services	13-9-10027-ВН	Outpatients services to residents of Berkeley, Jefferson and Morgan Counties	\$0

Hospital Rate Review

The Office of the Consumer Advocate reviewed thirty-five (35) hospital rate increase applications. The West Virginia Health Care Authority approves or disapproves hospital rates and budget adjustment applications. The Office of the Consumer Advocate reviews all rate filings and may intervene for the interests of West Virginia residents in the Health Care Authority's rate filing review.

The Office of the Consumer Advocate reviewed the following rate increase applications:

RATE INCREASE REQUESTS – JANUARY 2014

HOSPITAL	RATE REQUEST
Summersville Regional Medical Center	\$9,321.71 inpatient \$778.79 outpatient

RATE INCREASE REQUESTS – FEBRUARY 2014

HOSPITAL	RATE REQUEST
Raleigh General Hospital	Discount contract approved

RATE INCREASE REOUESTS – MARCH 2014

	202010 111110112011
HOSPITAL	RATE REQUEST
Greenbrier Valley Medical Center	Discount contract approved

RATE INCREASE REQUESTS – APRIL 2014

HOSPITAL	RATE REQUEST
Weirton Medical Center	9.5%
Wetzel County Hospital	5.0%

RATE INCREASE REQUESTS – MAY 2014

HOSPITAL	RATE REQUEST
Monongalia General Hospital	4.0%
Princeton Community Hospital	5.50%
Beckley Appalachian Regional Hospital	7.25%

RATE INCREASE REQUESTS – JULY 2014

HOSPITAL	RATE REQUEST
Saint Francis Hospital	4.25%
Thomas Memorial Hospital	7.0%
Cabell Huntington Hospital	5.75%

RATE INCREASE REQUESTS - AUGUST 2014

HOSPITAL	RATE REQUEST
Pleasant Valley Hospital	3.50%

RATE INCREASE REQUESTS - SEPTEMBER 2014

HOSPITAL	RATE REQUEST
Beckley Appalachian Regional Hospital	Discount contact approved
Wheeling Hospital, Inc.	7.5%

RATE INCREASE REQUESTS – OCTOBER 2014

HOSPITAL	RATE REQUEST
Ohio Valley Medical Center	Approved
Beckley Appalachian Regional Hospital	Approved
Raleigh General Hospital	5.0%
Fairmont Regional Medical Center	10.0%
Logan Regional Medical Center	5.0%
Camden Clark Medical Center	4.50%
United Hospital Center, Inc.	4.0%
Williamson Memorial Hospital	4.0%
Summersville Regional Medical Center	5.25%
Bluefield Regional Medical Center	8.0%
Charleston Area Medical Center, Inc.	4.50%

RATE INCREASE REQUESTS – NOVEMBER 2014

HOSPITAL	RATE REQUEST
Greenbrier Valley Medical Center	7.25%
The Eye and Ear Clinic of Charleston	3.75%
City Hospital	3.75%
Davis Medical Center	5.0%
West Virginia University Hospitals, Inc.	6.50%
Ohio Valley Medical Center	9%

RATE INCREASE REQUESTS - DECEMBER 2014

HOSPITAL	RATE REQUEST
Reynolds Memorial Hospital	Discount contract approved

Consumer Service Division

The Consumer Service Division is responsible for the review of facts surrounding complaints received against insurance companies, adjusters and agents. It is the division's aim to evaluate the facts of each complaint received to ensure compliance with the West Virginia Insurance Laws and contract in question. We try to facilitate a fair resolution to each complaint and a better understanding among the parties of their rights and responsibilities.

The division also educates the public regarding insurance topics through presentations at schools and civic organizations. The division staff identifies problem areas and trends by collecting information gathered from complaints. It performs research and surveys about areas that need special attention. The division is thus uniquely able to inform the Insurance Commissioner, lawmakers and other public policymakers about the impact decisions may have on insurance consumers.

Organization and Activities

The Consumer Service Division is comprised of nine Insurance Complaint Specialists, three Insurance Complaint Specialist Supervisors who serve as liaison personnel between the insurance industry and insured citizens, three Clerical Staff, and the Director.

We receive consumer inquiries by postal mail, webmail, email, telephone, an online complaint form, and walk-in visits from the public. A complaint file is set up for each written inquiry. A total of 2,008 written inquiries were received by the division in 2014. In addition, we received 132 walk-in clients and 21,695 telephone calls of which the clerical staff handled 7,771. On average, the division handles 99 consumer inquiries per day. In 2014, complaint files were concluded in an average of 37 days.

The Consumer Service Division handled 366 third party liability complaints during 2014, 142 were not resolved during the cure period resulting in those files being referred to our Legal Division for a determination of merit.

Our division participated in the Insurance Commissioner's Public Outreach Initiative by attending fairs, festivals, presentations and other events reaching more than 300,000 consumers.

CONSUMER SERVICE DIVISION COMPLAINTS CALENDAR YEAR 2014

Files o	pened2,008	3
	Life, Accident and Sickness	
	Property and Casualty720	
	Workers' Compensation569	
Teleph	one Activity21,69	5
	Life, Accident and Sickness	1
	Property and Casualty	1
	Workers' Compensation	9
	Clerical	1
Office	e Visits132	
	Life, Accident and Sickness60	
	Property and Casualty48	
	Workers' Compensation24	

CONSUMER SERVICE COMPLAINTS CALENDAR YEAR 2014

Property and Casualty Companies with Ten or More Complaints

COMPANY NAME	# COMPLAINTS
State Farm Mutual Automobile Insurance Company	54
Erie Insurance Property and Casualty Company	46
State Farm Fire and Casualty Company	38
Safeco Insurance Company of America	27
Farmers and Mechanics Mutual Insurance Company of WV	21
Allstate Insurance Company	18
Nationwide Mutual Insurance Company	17
National Union Fire Insurance Company of Pittsburgh, PA	15
Trumbull Insurance Company	15
GEICO General Insurance Company	13
Nationwide Insurance Company of America	13
State Auto Property & Casualty Insurance Company	13
GEICO Indemnity Company	12
Property and Casualty Insurance Company of Hartford	12
United Services Automobile Association	12

<u>Life, Accident, and Sickness Companies, and Health Maintenance Organizations</u> <u>With Ten or More Complaints</u>

COMPANY NAME	# COMPLAINTS
Highmark West Virginia, Inc.	117
Transamerica Premier Life Insurance Company	41
Humana Insurance Company	20
American General Life Insurance Company	16
Aetna Life Insurance Company	13
Bankers Life & Casualty Company	12
Metropolitan Life Insurance Company	12
Washington National Insurance Company	12

Workers' Compensation Companies and Third Party Administrators With Ten or More Complaints

COMPANY NAME	# COMPLAINTS
Sedgwick Claims Management Services, Inc.	72
BrickStreet Mutual Insurance Company	70
HealthSmart Benefit Solutions, Inc.	20
York Risk Services Group, Inc.	20
New Hampshire Insurance Company	16

Employer Coverage Unit (Workers' Compensation)

The Employer Coverage Unit consists of a team of six. This unit works with WV employers to ensure that they are compliant with current workers' compensation laws as they relate to requirements for coverage.

The unit has three primary functions. The first function focuses on compliance. The unit verifies coverage for other agencies and governmental bodies. They also try to ensure that all employers required to carry workers' compensation comply with the law. This is done by extracting expired policy data provided by the National Council on Compensation Insurance, Inc. (NCCI) and comparing to other agency information to determine if coverage is needed. If an employer is found to be non-compliant, the unit sets up an unisured employer account to assess the employer a fine. In 2014, the unit was responsible for setting up 1,010 of these accounts. These fines are related to WV Code 23-2C-8(d)(3) Workers' Compensation Uninsured Employers Fund.

The unit also has the task of ensuring carrier compliance within the Proof of Coverage (POC) reporting system. Carriers that fail to report timely as required by the POC guidelines are maintained and reported to Regulatory Compliance for further review.

The second primary function relates directly to the Uninsured Employers' Fund. The unit serves as the entry point of contact for the processing of workers' compensation claims filed by employees of WV employers who are uninsured. These claims are governed by Title 85 Series 8 - The Workers' Compensation Uninsured Employers' Fund. This fund was established in order to provide a safety net for workers who are injured while working for an illegally operating employer. Once a claim is accepted into the Fund, the employer is responsible for reimbursement to the fund for all monies paid on their behalf.

The third function is to review requests for exemptions from coverage from employers and make appropriate determination of exemption.

State law does not require that exempt employers file an exemption but many do because of local governments, individuals or contractors requiring proof that an employer has coverage, or meets the criteria for being exempt before they begin a job. In these cases, the Employer Coverage unit issues letters of opinion to employers to verify they are not required to carry workers' compensation insurance under current law. This function relates directly to Title 85, Series 8 - Workers' Compensation Policies, Coverage Issues and Related Topics.

In 2014, the Unit processed 2,443 exemption applications of which there were 2,042 exemptions granted. These exemptions were entered into the West Virginia Offices of the Insurance Commissioner's Proof of Coverage (POC) system in order to include these employers for automated compliance purposes. In addition to being the public's contact for coverage verification, the Unit is responsible for maintaining the POC system which is widely used for statutory coverage verification.

The unit works hand in hand with the Revenue Recovery Unit and Regulatory Compliance to recognize and fine employers that are not carrying the mandatory coverage.

OIC Employer Coverage Unit Employer Exemption Statistics

CY2014	New Exemptions Issued	Renewals Granted	Total Exemptions Issued
Jan-14	40	98	138
Feb-14	41	79	120
Mar-14	62	122	184
Apr-14	57	125	182
May-14	47	137	184
Jun-14	52	175	227
Jul-14	62	125	187
Aug-14	59	124	183
Sep-14	55	116	171
Oct-14	54	110	164
Nov-14	33	85	118
Dec-14	70	114	184
Total	632	1,410	2,042

Employer Coverage		
CY2014 Exemption Summary		
Total Exemptions Issued	2,042	
Total Denials	401	
Number of Applications Received	2,443	

Employer Coverage	,
Statistics for Calendar Year 2014	
Activity	Total
Compliance requests completed	2,717
Phone Calls	3,825
Walk-Ins	348
Uninsured Claims Received	13
DOL Reports Investigated	2,071
Uninsured Account Set- ups	1,010

Financial Accounting Unit

The Financial Accounting (FA) Unit is responsible for the preparation of the annual audited financial statements for the OIC which includes preparation of the trial balance, footnotes, required supplementary information, and other disclosures as required by Generally Accepted Accounting Principles (GAAP.) The FA Unit works closely with consulting actuaries to assist with the annual reserve study of the OIC's claims liabilities. Work performed includes the preparation and coordination of data and the preliminary review and analysis of actuarial indications. The FA Unit coordinates the information for the independent auditors and provides all supporting documentation for the financial statement.

The FA Unit performs all daily cash management and investing activities of the Offices of the Insurance Commissioner (OIC), and serves as the liaison with the Treasurer's Office, the Auditor's Office, the WV Investment Management Board, and the Board of Treasury Investments. The FA Unit monitors investment performance and performs monthly investment analysis for all invested assets held by the OIC.

Daily operations of the FA Unit include accounts payable processing through the state's accounting system. The FA Unit coordinates with the OIC's contracted Third Party Administrators and claims services to disburse the claims payments to beneficiaries of the insurance programs administered by the OIC, including the Workers' Compensation related funds and AccessWV, which is a high risk health insurance plan. AccessWV ceased to provide insurance coverage on March 31, 2014. The FA Unit is also responsible for handling and processing all agency cash receipts processing for all units of the OIC through the state accounting system and for depositing all non-lockbox checks with the Treasurer's Office.

The FA Unit prepares and submits the OIC annual budget and budget narrative, as well as the appropriation and expenditure schedules as required by the State of WV for all OIC funds. The FA Unit prepares and monitors budgets for fourteen separate OIC funds. An analysis of budget to actual expenditures is also prepared and analyzed.

The FA unit prepares and distributes monthly financial reports to Executive Management. The OIC funds reported on a monthly basis consist of the Old fund, the State Entities Workers' Compensation fund, the Coal Workers' Pneumoconiosis fund, the Self-Insured Guaranty fund, the Self-Insured Security fund, the Uninsured fund, the Operating fund, the AccessWV fund, the Consolidated Federal funds, and the Closed Estate fund. These reports are used for internal analysis and for use at the legislative interim meetings.

The FA unit is responsible for the management and administration of federal funds for the agency including preparation of required reports and the drawing down of funds on the federal payment management system.

The FA unit calculates the claims liabilities of all self-insured employers of the State of WV in order to provide the OIC's Self-Insurance unit with a reasonable estimate of the magnitude of workers' compensation risk exposure.

The FA unit calculates workers' compensation maximum medical reimbursement rates and evaluates workers' compensation managed health care plans. In accordance with WV code, the workers' compensation maximum allowable medical reimbursements are set by the OIC. These reimbursement rates determine the maximum a carrier/payor can pay a provider for covered goods and/or services on behalf of an injured worker outside of a managed health care plan. The FA unit also reviews and approves bi-annually all workers' compensation managed health care plans operating in WV.

Accomplishments for 2014

- Received a ninth consecutive "clean" opinion on the OIC's financial statements.
- Performed year end work on an interim basis when possible to do so and greatly reduced the amount of time necessary for the completion of the annual financial statement preparation.
- Prepared and distributed monthly financial reports for all OIC funds on a timely basis.
- Prepared the annual budget and all related documents on a timely basis.
- Recommended to the Commissioner two (2) managed health care plans for renewal.
- Currently fifteen (15) workers' compensation managed health care plans are approved to operate in WV.
- Achieved all formal staff training goals and objectives.
- Implementation of the budget utilizing WVOASIS, the new state accounting system which replaces WVFIMS. The full implementation of WVOASIS occurs in fiscal year 2015.

Financial Conditions Division

The primary responsibility of the Financial Conditions Division ("Division") is to monitor the financial stability and solvency of insurance companies admitted to do business in West Virginia. This includes but not limited to traditional Life & Health and Property & Casualty companies as well as health care corporations such as Blue Cross/Blue Shield Plans and Health Maintenance Organizations. The Division is also responsible for registering, licensing and/or monitoring Risk Retention Groups, Risk Purchasing Groups, Managing General Agents, Third Party Administrators, Reinsurance Intermediaries, Viatical Settlement Providers, Discount Medical Plans, Professional Employer Organizations, Charitable Gift Annuities and Surplus Lines insurers planning to do business in the State of West Virginia. The Division has the responsibility to financially monitor employers who chose to self-insure their workers compensation risks in West Virginia.

Prior to being admitted, companies must file an application with the West Virginia Offices of the Insurance Commissioner. These applications, either foreign or domestic, are reviewed by the Division to ensure that the appropriate statutes have been satisfied in regard to the companies' general corporate organization and financial strength. Recommendations are then made to the Commissioner as to the admissibility of these applicant companies.

Companies admitted by the West Virginia Insurance Offices of the Commissioner are then monitored by the Division to ensure that they maintain their financial stability and solvency requirements necessary for the protection of West Virginia policyholders. Monitoring of the insurance industry is effectuated through complex analysis and/or financial examinations performed by financial analysts and certified financial examiners.

This Division is responsible for ensuring that insurance companies and brokers operating in this State report and pay the appropriate taxes levied by West Virginia statutes. This process involves the reconciliation of companies' quarterly reports and payments to their year-end tax returns. This function also includes the tracking and collection of taxes generated by the excess lines market. Excess lines or surplus lines refer to business placed with companies that are not admitted in West Virginia. This occurs when certain lines of insurance are not readily available with companies licensed in West Virginia. Coverage is written with these surplus lines insurers by a licensed insurance broker that has obtained an excess lines broker's license from the Agents Licensing and Education Division. The surplus lines licensee must provide reports to the tax audit section of the Division on individual policies written and remit the appropriate tax payment as detailed by the West Virginia Code.

The tabular information contained in this Report is a condensed statement of the annual reports filed by insurers doing business in West Virginia and an indication of their financial condition as compiled by the Financial Conditions Division.

West Virginia Offices of the Insurance Commissioner Companies By Type January 1, 2014 to December 31, 2014

All Companies	2,601
Accredited Reinsurer	27
Charitable Gift Annuity	202
Discount Medical Plan Organizations	25
Discount Prescription Drug Plan Organizations	7
Farmers Mutual Fire	11
Fraternal	29
HMDI	3
НМО	9
Joint Underwriter	3
Life	439
Managing General Agent	22
Professional Employer Organization	123
Property and Casualty	793
Provider Sponsored Network	1
Purchasing Group	262
Rating Organization	10
Reciprocal	14
Reinsurance Intermediary	9
Reinsurer Life	1
Reinsurer Property and Casualty	7
Risk Pool	2
Risk Retention	75
Surplus Lines	160
Third Party Administrator (Home State)	53
Third Party Administrator (Non-Resident)	243
Third Party Administrator (Registered)	34
Title	16
Trusteed Reinsurer	14
Viatical Settlement Providers	7

West Virginia Domestic Insurance Companies

CAPTIVE

Mountaineer Freedom, RRG, Inc. James B. Murdy, President/Treasurer

One Medical Park Wheeling, WV 26003 Phone: (843) 614-3132

Inactive as of December 31, 2014

FARMERS MUTUAL FIRE		
Farmers & Mechanics Mutual Insurance Company of Farmers Home Fire Insurance Company		
WV	J. Wilber Larew, President	
Foster L. Sirbaugh, Jr., President	122 South Jefferson Street	
P.O. Box 1917	Lewisburg, WV 24901	
Martinsburg, WV 25402-1917	Phone: (304) 645-1975	
Phone: (304) 263-0809		
Farmers' Mutual Insurance Company	Municipal Mutual Insurance Company	
David Corsini, II, President	Brian Michael Taylor, President/CEO	
40 Moran Circle	950 Main Street	
White Hall, WV 26554	Wellsburg, WV 26070	
Phone: (304) 366-1850	Phone: (304) 737-3371	
Mutual Protective Association of WV	Panhandle Farmers Mutual Insurance	
Clyde M. See, Jr., President	Company of WV	
P.O. Box 5	Art Meadows, President/CEO	
Baker, WV 26801	3727 Waynesburg Pike Road	
Phone: (304) 897-6566	Moundsville, WV 26041	
	Phone: (304) 845-2649	
Patrons Mutual Fire Insurance Company	Peoples Mutual Fire Insurance Company of West	
James Perdue, President	Virginia, Inc.	
P.O. Box 284	James R. Michael, President	
Pt. Pleasant, WV 25550	P.O. Box 618	
Phone: (304) 675-3100	Berkeley Springs, WV 25411	
	Phone: (304) 258-1466	
Safe Insurance Company	W. Va. Insurance Company	
L. Frank Norton, Jr., President	Edward Cokeley, President	
P.O. Box 2085	Route 16 North	
Huntington, WV 25721	Harrisville, WV 26362	
Phone: (304) 529-2771	Phone: (304) 643-2772	
West Virginia Farmers Mutual Insurance Association		
William West Montgomery, President		
332 Wilson Street		
Clarksburg, WV 26301		
Phone: (304) 586-5181		

HMDI	
Delta Dental of West Virginia	Highmark Senior Solutions Company
Gary D. Radine, President/CEO	J. Frederick Earley, II, President
One Delta Drive	614 Market Street
Mechanicsburg, PA 17055	Parkersburg, WV 26102
Phone: (717) 766-8500	Phone: (304) 424-7700
Highmark West Virginia, Inc.	
J. Frederick Earley, II, President	
614 Market Street	
Parkersburg, WV 26102	
Phone: (304) 424-7700	

	HMO
Coventry Health Care of West Virginia, Inc.	The Health Plan of the Upper Ohio Valley, Inc.
Laurie Ann Brubaker, President & CEO	James M. Pennington, President
9881 Mayland Drive	52160 National Road, East
Richmond, VA 23233	St. Clairsville, OH 43950
Phone: (804) 747-3700	Phone: (740) 695-3585
UNICARE Health Plan of West Virginia, Inc.	
C. Brian Shipp, Executive Director	
One Wellpoint Way	
Thousand Oaks, CA 91362	
Phone: (877) 864-2273	

JOINT UNDERWRITER
West Virginia Essential Property Insurance Association
– Fair Plan
530 Walnut Street, Suite 1650
Philadelphia, PA 19106-3605
Phone: (800) 462-4972

LIFE THP Insurance Company James M. Pennington, President 52160 National Road, East St. Clairsville, OH 43950 Phone: (740) 695-3585

PROPERTY AND CASUALTY			
Farmers & Mechanics Mutual Fire & Casualty			
Insurance Company			
Foster L. Sirbaugh, Jr., President			
P.O. Box 1917			
Martinsburg, WV 25402-1917			
Phone: (304) 263-0809			
Inland Mutual Insurance Company			
J. Carter Norton, President			
P.O. Box 2085			
Huntington, WV 25721			
Phone: (304) 529-2771			
SummitPoint Insurance Company			
Gregory A. Burton, CEO			
400 Quarrier Street			
Charleston, WV 25301			
Phone: (304) 941-1000			

PROPERTY AND CASUALTY			
West Virginia Mutual Insurance Company	West Virginia National Auto Insurance Company		
Richard A. Wallace, President	James Walter Buchanan Jr., President		
500 Virginia Street E., Suite 1200	330 Scott Avenue, Suite 2		
Charleston, WV 25301	Morgantown, WV 26508		
Phone: (304) 343-3000	Phone: (304) 296-0507		

PROVIDER SPONSERED NETWORK
West Virginia Family Health Plan, Inc.
J. Frederick Earley, II, President
614 Market Street
Parkersburg, WV 26101
Phone: (304) 424-9858

PURCHASING GROUP		
Independent Insurance Agents of WV	Medical Staff Insurance Group, Inc.	
P.O. Box 1226	340 MacCorkle Avenue S.E., Suite 208	
Charleston, WV 25324-1226	Charleston, WV 25314	
Phone: (304) 342-2440	Phone: (304) 340-3800	

THIRD PARTY ADMINISTRATORS			
American Benefit Corporation	Benefit Assistance Corporation		
Kenneth L. Joos, President	David M. Hannah, Controller		
3150 US Route 60	P.O. Box 950		
Ona, WV 25545	Hurricane, WV 25526		
Phone: (304) 525-0331	Phone: (304) 562-1913		
BrickStreet Mutual Insurance Company	The Health Plan of the Upper Ohio Valley, Inc.		
Thomas J. Obrokta, Jr., President & Corporate Secretary	James M. Pennington, President		
P.O. Box 3922	52160 National Road, East		
Charleston, WV 25339	St. Clairsville, OH 43950		
Phone: (304) 941-1000	Phone: (740) 695-3585		
Parker Benefits, Inc.	Vested Health, LLC		
John F. Earley, II, President	Lou Griffith		
614 Market Street	P.O. Box 953		
Parkersburg, WV 26101	Charleston, WV 25353-0953		
Phone: (304) 424-7700	Phone: (304) 347-3640		
	Inactive as of December 31, 2014		
Wesbanco Insurance Services, Inc.	West Virginia Employee Benefit Services d/b/a The		
Bruce R. Martin, President/CEO	Employee Benefit Service Center		
1350 Earl Core Road	Stephen Hodgson, President		
Morgantown, WV 26505	P.O. Box 8571		
Phone: (304) 284-2424	South Charleston, WV 25309		
	Phone: (304) 744-7723		

WEST VIRGINIA ESSENTIAL PROPERTY INSURANCE ASSOCIATION THE FAIR PLAN

430 WALNUT STREET PHILADELPHIA, PA 19106-3698 800-462-4972 215-629-8800

			Total Premiums Written 2014		itten 2014	
	Admitted Assets	Liabilities	Members Equity	Fire	Allied Lines	Total
	884,462.51	449,502.26	434,960.25	309,854.00	49,784.00	359,638.00

SURPLUS LINES REPORT (Unaudited) CALENDAR YEAR 2014

Chapter 33, Article 12C of the West Virginia Code permits surplus lines licensees to procure insurance from an unlicensed company when it cannot, after diligent effort, be procured from any licensed company.

Following is a comparison of the 2011 through 2014 surplus lines statistics:

Calendar Years	2011	2012	2013	2014
Number of Licensed Brokers	1,005	1,190	1,091	1,139
Written Premiums – Net	\$109,729,646.11	\$92,631,381.47	\$95,599,642.5	\$85,954,100.37
Total Tax Paid	\$4,389,185.84	\$3,705,255.26	\$3,823,985.70	\$3,438,164.01

DOMESTIC INSURANCE COMPANY EXAMINATIONS FILED JANUARY 1, 2014 TO DECEMBER 31, 2014

Company Name	Period Covered By Examination	Date Examination Report Adopted
BrickStreet Mutual Ins. Company	01/01/2009 to 12/31/2012	04/22/2014
Coventry Health Care of West Virginia	01/01/2008 to 12/31/2012	06/30/2014
Health Plan of the Upper Ohio Valley	01/01/2009 to 12/31/2013	06/10/2014
Patrons Mutual Fire Ins. Company	01/01/2008 to 12/31/2012	04/08/2014
THP Insurance Company	01/01/2009 to 12/31/2013	05/28/2014
West Virginia Mutual Ins. Company	01/01/2009 to 12/31/2013	08/24/2014

Summary of West Virginia Operations of Licensed Insurers by Lines of Business

Life, Annuity, Accident and Health and Fraternal Insurance

<u>LIFE</u>	Premiums Written	Benefits Paid	
Ordinary Life	\$439,657,332	\$1,084,712,414	
Credit Life	\$5,591,471	\$3,365,769	
Group Life	\$164,501,089	\$656,755,085	
Industrial Life	\$72,603	\$4,231,763	
Fraternal Life Insurance	\$20,400,628	\$17,800,753	
Total Life Insurance:	\$630,223,123	\$1,766,865,784	
ANNUITIES	Considerations	Benefits Paid	
Life Annuities	\$1,207,933,645	\$375,345,297	
Fraternal Annuities	\$25,752,482	\$7,049,666	
TOTAL ANNUITIES:	\$1,233,686,127	\$382,394,963	
ACCIDENT & HEALTH INSURANCE			Loss Ratio
Life	Premiums Earned	Benefits Incurred	Exc. LAE
Individual A & H Type Policies	\$167,935,625	\$112,214,166	67%
Group A & H	\$354,932,186	\$283,452,737	80%
Federal Employees Health Benefits	\$2,991,851	\$2,402,120	80%
Credit A & H, (Group and Ind.)	\$4,892,137	\$2,855,716	58%
Collectively Renewable A & H	\$146,836	\$119,608	81%
Total Life A & H Insurance	\$530,898,635	\$401,044,347	76%
Fraternal			
Individual A & H Type Policies	\$4,678,644	\$2,832,756	61%
Collectively Renewable A & H	\$0	\$0	0%
Total Fraternal A & H Insurance	\$4,678,644	\$2,832,756	61%
Property			
Individual A & H Type Policies	\$7,887,773	\$6,898,583	87%
Group A & H	\$21,861,097	\$16,954,727	78%
Federal Employees Health Benefits	\$0	\$0	0%
Credit A & H, (Group and Ind.)	\$304,833	\$69,216	23%
Collectively Renewable A & H	\$465	\$0	0%
Total Property A & H Insurance	\$30,054,168	\$23,922,526	80%
Hospital, Medical, and Dental Corp. (HMDI)	\$1,016,077,290	\$912,994,595	90%
Health Maintenance Org. (HMO)	\$812,717,329	\$646,553,770	80%
Limited Health Service Org.	\$0	\$0	0%
Life Org. Reporting on Health Blank	\$1,212,191,950	\$1,048,218,041	86%
Property Org. Reporting on Health Blank	\$5,166,109	\$3,432,578	66%
Total Accident & Health:	\$3,611,784,125	\$3,038,998,613	84%
Total Life, Annuity, Accident & Health,			
and Fraternal Insurance	\$5,475,693,375	\$5,188,259,360	95%

2014 Summary of West Virginia Operations of Licensed Insurers by Lines of Business

Property Insurance

			Loss Ratio
	Premiums Earned	Benefits Incurred	Exc. LAE
Fire	\$55,360,963	\$13,617,779	25%
Allied Lines	\$32,821,622	\$13,020,476	40%
Ocean Marine	\$3,402,358	\$716,834	21%
Inland Marine	\$69,987,825	\$29,160,323	42%
Total Fire & Allied Lines:	\$161,572,768	\$56,515,412	35%
Multiple Peril Crop	\$2,290,968	\$1,419,716	62%
Farmowners Multiple Peril	\$12,955,739	\$7,471,044	58%
Homeowners Multiple Peril	\$403,997,858	\$230,759,273	57%
Commercial Multiple Peril (Non-Liability)	\$117,986,263	\$60,526,356	51%
Commercial Multiple Peril (Liability)	\$65,951,758	\$24,709,635	37%
Mortgage Guaranty	\$12,409,617	\$11,787,551	95%
Total Multiple Peril:	\$615,592,203	\$336,673,575	55%
Private Passenger Auto No Fault	\$2,096	\$1,376,982	65696%
Private Passenger Auto Other Liability	\$673,143,902	\$350,441,244	52%
Commercial Auto No fault	\$387	\$1,661	429%
Commercial Auto Other Liability	\$115,238,362	\$59,930,626	52%
Private Passenger Physical Damage	\$491,809,951	\$281,316,555	57%
Commercial Auto Physical Damage	\$39,367,678	\$24,344,151	62%
Total Automobile:	\$1,319,562,376	\$717,411,219	54%
Financial Guaranty	\$1,878,773	(\$401)	0%
Medical Malpractice	\$40,698,359	\$33,951,317	83%
Earthquake	\$1,164,384	(\$8,002)	-1%
Workers' Compensation	\$324,239,126	\$67,609,137	21%
Other Liability	\$150,156,954	\$63,150,287	42%
Products Liability	\$7,739,151	(\$7,696,584)	-99%
Aircraft (All Perils)	\$3,413,000	\$793,904	23%
Fidelity	\$4,187,745	\$4,486,930	107%
Surety	\$34,443,949	\$3,962,705	12%
Federal Flood	\$13,474,316	\$453,525	3%
Private Crop	\$1,007	(\$945)	-94%
Burglary and Theft	\$556,541	\$176,982	32%
Boiler and Machinery	\$6,074,760	(\$3,274,980)	-54%
Credit	\$6,068,717	\$2,843,449	47%
Aggregate Write-ins	\$3,539,645	\$1,539,403	43%
Title	\$18,289,610	\$21,293,629	116%
Total Other Lines:	\$615,926,037	\$189,734,826	31%
Total Property & Title	\$2,712,653,384	\$1,300,335,032	44%
Report Total All Lines	\$8,188,346,759	\$6,488,594,392	79%

Companies Newly Licensed/Registered JANUARY 1, 2014 TO DECEMBER 31, 2014

Accredited Reinsurers

Houston Specialty Insurance Company 800 Gessner, Suite 600 Houston, TX 77024

Phone: 713-935-4857

Registered as of: 12/17/2014

Charitable Gift Annuities

Church of God Foundation, Inc. 2490 Keith Street, N.W. Cleveland, TN 37311 Phone: 423-478-7179

Registered as of: 12/22/2014

Dechomai Foundation, Inc. 3713 Pine Street

Jacksonville, FL 32205 Phone: 404-375-5496 Registered as of 7/30/2013

Girl Scouts of the United States of America

420 Fifth Avenue

New York, NY 10018-2798 Phone: 212-852-8000 Registered as of: 12/1/2014

Moody Bible Institute of Chicago 820 N. LaSalle Boulevard Chicago, IL 60610

Phone: 800-356-6639 Registered as of 12/17/2014

National Audubon Society, Inc. 222 Varick Street, 7th Floor New York, NY 10014-4304

Phone: 212-979-3033 Registered as of: 4/28/2014

University of Dayton 300 College Park

Dayton, OH 45469-0001 Phone: 937-229-1230 Registered as of: 7/31/2014 Clay Center for the Arts and Sciences of West Virginia,

Inc.

One Clay Square

Charleston, WV 25301 Phone: 304-561-3523 Registered as of: 8/27/2014 Deseret Trust Company

P.O. Box 11558

Salt Lake City, UT 84147 Phone: 800-746-8250 Registered as of: 5/30/2014

Human Rights Watch, Inc. 350 Fifth Avenue, 34th Floor New York, NY 10118-3299

Phone: 212-290-4700 Registered as of: 2/24/2014

Mosaic Foundation (The) 4980 S. 118th Street Omaha, NE 68137 Phone: 402-896-3884 Registered as of 8/20/2013

Sterling College 125 W. Cooper Sterling, KS 67579 Phone: 620-278-4219

Registered as of: 4/3/2014

Discount Medical Plan Organization

Dentemax, LLC 25925 Telegraph Road, Suite 400 Southfield, MI 48033-2553 Phone: 248-327-5276

Humana Insurance Company P.O. Box 740036 Louisville, KY 40201-7436 Phone: 502-580-1000 Licensed as of: 8/4/2014

Discount Prescription Drug Plan

WAGDCO, LLC 104 Wilmot Road, MS-1446 Deerfield, IL 60015 Phone: 847-315-5405

Registered as of: 4/28/2014

Licensed as of: 11/4/2013

Fraternal

Everence Association, Inc. P.O. Box 483 Goshen, IN 46527 Phone: 574-533-9515 Licensed as of: 3/7/2014

HMDI

Highmark Senior Solutions Company 614 Market Street Parkersburg, WV 26101 Phone: 304-424-7700 Licensed as of: 3/18/2014

HMO

Aetna Health, Inc. 980 Jolly Road Blue Bell, PA 19422 Phone: 800-872-3862 Licensed as of: 6/16/2014

Kentucky Health Cooperative, Inc. d/b/a West Virginia Health Cooperative 9700 Ormsby Station Road, Suite 100 Louisville, KY 40223

Phone: 502-287-1285

Life

American Family Life Insurance Company 6000 American Parkway Madison, WI 53773 Phone: 608-242-4100 Licensed as of: 9/8/2014

Bankers Fidelity Assurance Company 4370 Peachtree Road N.E. Atlanta, GA 30319 Phone: 404-266-5600

Licensed as of: 12/15/2014

Life continued

New Era Life Insurance Company of the Midwest 11720 Katy Freeway Suite 1700 Houston, TX 77079

Phone: 281-368-7200 Licensed as of: 2/18/2014

Managing General Agents

Franchise Risk Solutions, Inc. 5200 Maryland Way, Suite 204

Brentwood, TN 37027 Licensed as of: 1/22/2014

Ullico Casualty Group, Inc. 1625 Eye Street, N.W. Washington, DC 20006 Phone: 202-682-0900 Licensed as of: 8/26/2014

McNeil & Company, Inc. 20 Church Street Cortland, NY 13045 Phone: 207-428-2145 Licensed as of: 9/24/2014

Professional Employer Organizations

APEO, LLC

281 Sanders Creek Parkway East Syracuse, NY 13057 Phone: 315-671-6000 Licensed as of: 12/22/2014 C2 Essentials, Incorporated

21000 Atlantic Boulevard, Suite 400

Dulles, VA 20166-9013 Phone: 703-436-0437 Licensed as of: 1/30/2014 Cornerstone Innovations, Inc.

3745 Medina Road Medina, NY 44256-9510 Phone: 330-764-3193 Licensed as of: 4/28/2014

Discovery Outsourcing, LLC

135 W. Central Boulevard, Suite 600

Orlando, FL 32801 Licensed as of: 5/12/2014

G&A Outsourcing, Incorporated 4801 Woodway Drive, Suite 210W

Houston, TX 77056 Phone: 713-235-8203 Licensed as of: 1/17/2014 Axcet HR Solutions, Incorporated 8325 Lenexa Drive, Suite 410

Lenexa, KS 66214 Phone: 913-754-5367 Licensed as of: 3/5/2014 CoAdvantage Resources 50, Inc. 135 W. Central Boulevard, Suite 600

Orlando, FL 32801 Phone: 407-447-8448 Licensed as of: 5/12/2014

DecisionHR I, Inc.

11101 Roosevelt Boulevard, N. St. Petersburg, FL 33716 Phone: 727-456-5007 Licensed as of: 9/8/2014

EIN Solutions, LLC 113 Goff Mountain Road Cross Lanes, WV 25313 Licensed as of: 7/11/2014

Human Capital Concepts, LLC 1075 Broad Ripple Avenue, Suite 225

Indianapolis, IN 46220 Phone: 317-489-0455 Licensed as of: 7/11/2014

Professional Employer Organizations *continued*

Human Capital Business Resource Group,

Incorporated

200 West Monroe Street, Suite 620

Chicago, IL 60606 Phone: 312-489-5590 Licensed as of: 2/21/2014

Intercoastal Payroll Solutions, LLC

3802 Crossroads Parkway Ft. Pierce, FL 34945 Phone: 772-466-0440 Licensed as of: 7/2/2014

Maryland Employer Services & Support, LLC

2100 Old Farm Drive, Suite A

Frederick, MD 21702 Phone: 301-631-5234 Licensed as of: 8/27/201

Payroll Management, Inc. of Delaware 348 Miracle Strip Parkway, Suite 39

Fort Walton Beach, FL 32548

Phone: 850-243-5604 Licensed as of: 7/22/2014

Strategic Employer Services, LLC

4800 Sugar Grove Boulevard, Suite 300 Stafford, TX 77477

Phone: 281-277-3006 Licensed as of: 5/12/2014 Ideal Business Solutions, LLC

31 Boland Court Greenville, SC 29615 Phone: 864-286-9009 Licensed as of: 11/21/2014

Lever 1, LLC

510 W. 5th Street

Kansas City, MO 64105 Phone: 816-994-1300 Licensed as of: 1/24/2014

Nextep Business Solutions, Inc.

1800 Interstate Drive Norman, OK 73072 Phone: 405-292-1428 Licensed as of: 11/21/2014

QTI Human Resources, Inc. 4476 Robertson Road Madison, WI 53719 Licensed as of: 8/8/2014

Xen 2, Inc.

7401 S.W. Washo Court, Suite 200

Tualatin, OR 97062 Phone: 503-612-1555 Licensed as of: 4/22/2014

Property and Casualty

American Compensation Insurance Company 8500 Normandale Lake Blvd., Suite 1400

Bloomington, MN 55437 Phone: 800-789-2241 Licensed as of: 1/30/2014

Bloomington Compensation Insurance Company

8500 Normandale Lake Blvd., Suite 1400

Bloomington, MN 55437 Phone: 800-789-2242 Licensed as of: 1/30/2014 American Modern Property & Casualty

Insurance Company P.O. Box 5323

Cincinnati, OH 45201-5323 Phone: 800-759-9008 Licensed as of: 6/25/2014

Century-National Insurance Company

P.O. Box 3999

North Hollywood, CA 91609

Phone: 818-760-0880 Licensed as of: 12/8/2014

Property and Casualty *continued*

Financial American Property & Casualty Insurance

Company

P.O. Box 77-0250 Miami, FL 33177-0250 Phone: 305-234-1771 Licensed as of: 2/18/2014

Producers Agriculture Insurance Company

P.O. Box 229

Amarillo, TX 79105 Phone: 800-366-2767 Licensed as of: 1/23/2014

Redwood Fire and Casualty Insurance Company

1314 Douglas Street, Suite 300

Omaha, NE 68102 Phone: 402-393-7255 Licensed as of: 3/14/2014

SU Insurance Company

9667 South 20th Street Oak Creek, WI 53154 Phone: 414-281-1100 Licensed as of: 9/19/2014 Landcar Casualty Company 9350 S. 150 East, Suite 990

Sandy, UT 84070 Phone: 801-563-4153 Licensed as of: 1/13/2014

ProSelect Insurance Company

One Financial Center P.O. Box 55178

Boston, MA 02205-5178 Phone: 617-330-1755 Licensed as of: 3/7/2014

Rural Trust Insurance Company

630 Ivy Lane, Suite 506 Greenbelt, MD 20770 Licensed as of: 12/8/2014

Purchasing Groups

ACSI Educators Liability Risk Purchasing Group

731 Chapel Hills Drive Colorado Springs, CO 80920

Phone: 800-367-5391 Registered as of: 4/8/2014 Arthur J. Gallagher Real Estate Risk Purchasing Group, LLC c/o Captive Insurance Services, Inc.

209 Hawksbury Place

Dardenne Prairie, MO 63368

Phone: 636-329-8551 Registered as of: 12/23/2014

Educators Liability Insurance Purchasing Group

of Missouri 3130 Broadway

Kansas City, MO 64111-2406

Phone: 816-756-1060 Registered as of: 4/25/2014

National Retail Safety Association 135 Crossways Park Drive, Suite 300

Woodbury, NY 11797 Phone: 567-773-8618 Registered as of: 1/15/2014 Employment Practices Risk Management Association

221 N. Lasalle, Suite 1400 Chicago, IL 60601 Phone: 856-216-0220 Registered as of: 2/26/2014

Paramount Construction Group, Inc.

c/o Paramount Programs

4 Research Drive, Suite 402 - #121

Shelton, CT 06484 Phone: 888-223-3996 Registered as of: 8/25/2014

Purchasing Groups continued

Paramount Manufacturing Group, Inc.

c/o Paramount Programs

4 Research Drive, Suite 402 - #121

Shelton, CT 06484 Phone: 888-223-3996 Registered as of: 8/25/2014

Paramount Service Group, Inc.

c/o Paramount Programs

4 Research Drive, Suite 402 - #121

Shelton, CT 06484 Phone: 888-223-3996 Registered as of: 8/25/2014

SIG Sports, Leisure and Entertainment

Risk Purchasing Group LLC

111 Congressional Boulevard, Suite 220

Carmel, IN 46032 Phone: 317-853-7043

Registered as of: 12/17/2014

Wildlife RPG, Inc.

26 N. 9th Street

Lemoyne, PA 17043 Phone: 717-761-4712

Registered as of: 9/17/2014

AON Risk Services Central, Inc.

4801 Main Street, Suite 350 Kansas City, MO 64112

Phone: 816-698-4600

Registered as of: 12/1/2014

Paramount Retail Group, Inc. c/o Paramount Programs

4 Research Drive, Suite 402 - #121

Shelton, CT 06484 Phone: 888-223-3996

Registered as of: 8/25/2014

Safety Merchants and Retail Tenants Umbrella, Inc.

135 Crossways Park Drive, Suite 300

P.O. Box 9017

Woodbury, NY 11797 Phone: 800-767-7837

Registered as of: 6/27/2014

Veterinary and Animal Services Purchasing Group

One North Franklin, Suite 3600

Chicago, IL 60606 Phone: 312-251-1000

Registered as of: 4/16/2014

Rating Organization

Reinsurance Intermediary

Advocate Reinsurance Partners, LLC JLT Re North America, Inc.

2501 N. Harwood Street, Suite 1250 1500 Market Street, Centre Square E.

Dallas, TX 75201 Phone: 214-753-4200 Licensed as of: 3/10/2014

Phone: 215-246-6734 Licensed as of: 12/13/2013

Philadelphia, PA 19102

Risk Retention Groups

Academic Medical Professionals Insurance Risk

Retention Group, LLC

76 Saint Paul Street, Suite 500 Burlington, VT 05401

Phone: 802-862-4400 Registered as of: 1/8/2014

Bay Insurance Risk Retention Group, Inc.

One Poston Road, Suite 155 Charleston, SC 29404 Phone: 843-614-3135

Registered as of: 10/23/2014

Eastern Dentists Insurance (A Dental Society RRG) 126 College Street, Suite 400 Burlington, VT 5401

Phone: 802-383-0419 Registered as of: 1/8/2014 Ameriguard Risk Retention Group, Inc.

2386 Airport Road Barre, VT 05641 Phone: 802-371-2214

Registered as of: 1/17/2014

Doctors Company Risk Retention Group,

A Reciprocal Exchange (The)

185 Greenwood Road Napa, CA 94558 Phone: 800-421-2368 Registered as of: 6/25/2014

Surplus Lines

American National Lloyds Insurance Company

(ANLIC)

American National Corporate Center

1949 East Sunshine

Springfield, MT 65899-0001

Phone: 417-887-4990 Registered as of: 7/15/2014 Guideone National Insurance Company

1111 Ashworth Road

West Des Moines, IA 50265

Phone: 515-267-5597

Registered as of: 10/31/2014

Hamilton Specialty Insurance Company

600 College Road E., Suite 3500

Princeton, NJ 08540 Phone: 603-656-2233 Registered as of: 12/3/2014 Knight Specialty Insurance Company 4751 Wilshire Boulevard, Suite 111 Los Angeles, CA 90010

Phone: 888-333-8198

Registered as of: 01/15/2014

Rockingham Casualty Company

633 East Market Street Harrisonburg, VA 22801

Phone: 540-564-8851

Registered as of: 5/20/2014

Third Party Administrator (Home State)

Hometown HHP Services Corporation d/b/a Hometown Health Network 52160 National Road E. St. Clairsville, OH 43950

Phone: 740-695-7648 Licensed as of: 5/6/2014

Payflex Systems USA, Inc. 10802 Farnam Drive, Suite 100

Omaha, NE 68154 Phone: 800-284-4885 Licensed as of: 8/4/2014 Kroger Prescription Plan, Inc. 1014 Vine Street, 3rd Floor Cincinnati, OH 45202 Phone: 513-762-4860 Licensed as of: 7/11/2014

Reed Group, Ltd. 10355 Westmoor Drive Westminster, CO 80021 Phone: 303-247-1860 Licensed as of: 9/5/2014

Third Party Administrator (Non-Resident)

Advantica Administrative Services, Inc. 12399 Gravois Road, 2nd Floor St. Louis, MO 63127

Phone: 314-656-3000 Licensed as of: 3/7/2014

CGI Technologies and Solutions Inc.

11325 Random Hills Road Fairfax, VA 22030 Phone: 703-267-8000 Licensed as of: 8/7/2014

CRL Plus, Inc. 8433 Quivira Road Lenexa, KS 66215 Phone: 913-492-3652 Licensed as of: 12/15/2014

F.B.P. Insurance Services, LLC 3605 Glenwood Avenue Raleigh, NC 27612 Phone: 919-716-9754 Licensed as of: 8/7/2014

BB&T Insurance Services, Inc. 3605 Glenwood Avenue Raleigh, NC 27612 Phone: 919-716-9754 Licensed as of: 8/7/2014

Claimlinx

10260 Alliance Road, Suite 130

Cincinnati, OH 45242 Phone: 513-677-6262 Licensed as of: 12/15/2014

Discovery Benefits, Inc. 4321 20th Avenue, S.W. Fargo, ND 58103 Phone: 866-451-3399 Licensed as of: 5/23/2014

GBG Administrative Services, Inc. 27422 Portola Parkway, Suite 110 Foothill Ranch, CA 92610

Phone: 949-916-7941 Licensed as of: 8/7/2014

Third Party Administrator (Non-Resident) (continued)

Liazon Corporation 199 Scott Street, 8th Floor Buffalo, NY 14204 Phone: 716-803-6190

Licensed as of: 3/26/2014

Procare Pharmacy Benefit Manager Inc.

1267 Professional Parkway Gainesville, GA 30507 Licensed as of: 10/2/2014

Trizetto Corporation 9655 Maroon Circle Englewood, CO 80112 Phone: 303-323-6949 Licensed as of: 8/11/2014 Medova Healthcare Financial Group, LLC 345 N. Riverview, Suite 600 Wichita, KS 67203 Phone: 316-616-6160

Licensed as of: 6/23/2014

Renaissance Life & Health Insurance Company of America

P.O. Box 30381 Lansing, MI 48909 Phone: 800-745-7509 Licensed as of: 2/3/2014

Third Party Administrator (Registered)

America's TPA, Inc. 7201 W. 78th Street, Suite 100 Bloomington, MN 55439 Registered as of: 7/10/2014

2181 E. Aurora Road Twinsburg, OH 44087 Phone: 954-767-2911 Registered as of: 5/9/2014

Envision Pharmaceutical Services, LLC

Partners Rx Management, LLC 15950 N. 76th Street, Suite 200 Scottsdale, AZ 21046 Phone: 480-624-9400 Registered as of 11/01/2014

Trusted Reinsurer

Tokio Millennium Re AG (US Branch) One Landmark Square, 15th Floor Stamford, CT 06901

Registered as of: 9/10/2014

Third Party Administrators

Licensed/Registered As of December 31, 2014

(Licensed) Third Party Administrators – Home State

Alliant Services Houston, Inc.

P.O. Box 120670

San Diego, CA 92112-0670

Phone: 619-238-1828

Amwins Group Benefits, Inc.

50 Whitecap Drive

North Kingstown, RI 02852

Phone: 401-739-3330

Associated Compensation Resources, Inc.

9237 Mentor Avenue Mentor, OH 44060

Phone: 216-731-8215

Benefit Transact Solutions, LLC

9055 Katy Freeway, Suite 302

Houston, TX 77024-1630 Phone: 281-414-0342

Brickstreet Mutual Insurance Company

P.O. Box 3922

Charleston, WV 25339

Phone: 304-941-1000

CHCS Services, Inc.

411 North Baylen Street

Pensacola, FL 32502

Phone: 850-432-1700

Core V Solutions, Inc.

7400 Gaylord Parkway

Frisco, TX 75034

Phone: 800-441-0380

Davis Vision, Inc.

159 Express Street

Plainview, NY 11803

Phone: 516-932-9500

American Benefit Corporation

3150 U.S. Route 60

Ona, WV 25545

Phone: 304-525-0331

Assist-Card Marketing (USA), Inc.

c/o Starr Insurance Holdings, Inc.

399 Park Avenue, 8th Floor

New York, NY 10022

Phone: 646-227-6379

Benefit Assistance Corporation

P.O. Box 950

Hurricane, WV 25526

Phone: 304-562-1913

Bollinger, Inc.

101 JFK Parkway

Short Hills, NJ 07078

Phone: 973-467-0444

CFA, LLC

1501 S. Clinton Street, 7th Floor

Baltimore, MD 21224-5730

Phone: 410-528-2222

Cognizant Technology Solutions Services, LLC

211 Quality Circle

College Station, TX 77845

Phone: 855-789-4268

Coverdell & Company, Inc.

1718 Peachtree Street, Suite 276

Atlanta, GA 30309-2409

Phone: 925-556-8211

DeCare Dental Health International, LLC

3560 Delta Dental Drive

Eagan, MN 55122-3166

Phone: 651-406-5900

(Licensed) Third Party Administrators – Home State continued

Direct Response Ins. Administrative Services, Inc. 7930 Century Boulevard

Chanhassen, MN 55317-8001

Phone: 952-556-8275

EBSO, Inc.

7020 North Port Washington Road

Glendale, WI 53217 Phone: 414-365-4600

ExlService.Com (India) Private Limited

280 Park Avenue, 38th Floor New York, NY 10017

Phone: 119-112-0249

Group Dental Service, Inc. 15400 Calhoun Drive, Suite 300

Rockville, MD 20855 Phone: 240-283-3500

Harvey W. Watt & Co., Inc.

P.O. Box 20787 Atlanta, GA 30320 Phone: 404-761-8326

Healthplan Services, Inc.

P.O. Box 30098

Tampa, FL 33630-3098 Phone: 813-289-1000

Hooper Holmes, Inc. 560 N. Rogers Road

Olathe, KS 66062

Phone: 908-766-5000

Infosys McCamish Systems, LLC 6425 Powers Ferry Road, 3rd Floor

Atlanta, GA 30339

Phone: 770-690-1500

Disability Management Services, Inc.

One Park Place, Suite 250 300 South State Street Syracuse, NY 13202

Phone: 413-747-0990

Employer Plan Services, Inc. 11910 Anderson Mill Road

Austin, TX 78726 Phone: 713-932-8917

Fascore, LLC

8515 East Orchard Road Greenwood Village, CO 80111

Phone: 303-737-3838

Harrington Health Services, Inc.

3501 Frontage Road Tampa, FL 33607

Health Plan of the Upper Ohio Valley, Inc. (The)

52160 National Road East St. Clairsville, OH 43950 Phone: 740-695-7657

Hometown HHP Services Corporation

d/b/a Hometown Health Network

52160 National Road E. St. Clairsville, OH 43950 Phone: 740-695-7648

HRMP, LLC

300 Rosewood Drive, Suite 250

Danvers, MA 01923 Phone: 978-762-9780

International Benefits Administrators, LLC

100 Garden City Plaza, Suite 102

Garden City, NY 11530 Phone: 516-739-1060

(Licensed) Third Party Administrators – Home State continued

Intersections Insurance Services, Inc.

P.O. Box 890

Arlington Heights, IL 60004

Phone: 847-797-8500

Kroger Prescription Plan, Inc. 1014 Vine Street, 3rd Floor Cincinnati, OH 45202

Phone: 513-762-4860

Medical Group Insurance Services, Inc.

1849 W. North Temple Salt Lake City, UT 84116 Phone: 801-990-2400

On Call International, LLC One Delaware Drive Salem, NH 03079 Phone: 603-328-1794

Payflex Systems USA, Inc. 10802 Farnam Drive, Suite 100

Omaha, NE 68154 Phone: 800-284-4885

Revolv, Inc. 4818 Starkey Road Roanoke, VA 24018 Phone: 540-562-8020

Towers Administrators, Inc.

6 Dublin Drive

Greenwood Lake, NY 10925-2732

Phone: 800-223-1481

ValueOptions, Inc. 240 Corporate Boulevard Norfolk, VA 23502 Phone: 757-459-5200 Kelly & Associates Insurance Group, Inc.

301 International Circle Hunt Valley, MD 21030 Phone: 410-785-6877

MagnaCare Administrative Services, LLC

1600 Stewart Avenue, Suite 700

Westbury, NY 11590 Phone: 516-282-8923

Olympic Health Management Systems, Inc.

P.O. Box 5348

Bellingham, WA 98227 Phone: 360-647-9080

Parker Benefits, Inc. P.O. Box 1948

Parkersburg, WV 26102 Phone: 304-424-7700

Reed Group, Ltd. 10355 Westmoor Drive Westminster, CO 80021 Phone: 303-247-1860

Selman & Company, LLC 6110 Parkland Boulevard Cleveland, OH 44124 Phone: 440-646-9336

United Concordia Companies, Inc. 4401 Deer Path Road, DPLR4

Harrisburg, PA 17110 Phone: 800-929-0538

WebTPA Employer Services, LLC 8500 Freeport Parkway South, Suite 400

Irving, TX 75063 Phone: 860-541-7764

(Licensed) Third Party Administrators – Home State continued

Wesbanco Insurance Services, Inc.

1350 Earl Core Road Morgantown, WV 26505 Phone: 304-905-7349

Worldwide Insurance Services, LLC One Radnor Corporate Center, Suite 100

Radnor, PA 19087 Phone: 610-254-8729

Zenith American Solutions, Inc.

P.O. Box 30098

Tampa, FL 33630-3098 Phone: 813-289-1000 West Virginia Employee Benefit Services

4430 Kanawha Turnpike South Charleston, WV 25309

Phone: 304-744-7723

Wyssta Services, Inc.

P.O. Box 85

A.G.I.A., Inc.

1155 Eugenia Place

Carpinteria, CA 93013

Phone: 805-566-9191

Stevens Point, WI 54481 Phone: 800-883-3920

(Registered) Third Party Administrator (Non-Resident)

A-G Administrators, Inc.

P.O. Box 979

Valley Forge, PA 19482 Phone: 610-933-0800

AAFP Insurance Services, Inc.

P.O. Box 7470

Shawnee Mission, KS 66207-0470

Phone: 913-906-6000

Accenture Insurance Services, LLC

161 N. Clark Street Chicago, IL 60601-3200 Phone: 501-664-8044

ACS Health Administration, Inc.

2828 N. Haskell Avenue Building 1, 10th Floor Dallas, TX 75204 Phone: 214-841-6346 Actuarial Management Resources, Inc. 4964 University Parkway, Suite 203

Winston-Salem, NC 27106 Phone: 336-759-0008

Administrative Concepts, Inc.

994 Old Eagle School Road, Suite 1005

Wayne, PA 19087-1802 Phone: 888-293-9229 ADP Benefit Services KY, Inc. 9200 Shelbyville Road, Suite 700

Louisville, KY 40222 Phone: 502-420-5526

Advantica Administrative Services, Inc. 12399 Gravois Road, 2nd Floor

St. Louis, MO 63127 Phone: 314-656-3000

Aetna Life Insurance Company 151 Farmington Avenue Hartford, CT 06156

Phone: 508-240-1721

Affinion Benefits Group, LLC 400 Duke Drive

Franklin, TN 37067-2700 Phone: 800-251-2148

AGA Service Company 9950 Mayland Drive Richmond, VA 23233 Phone: 804-673-7149

Alan Gray, Inc. 88 Broad Street Boston, MA 02110 Phone: 617-426-6255

Alliance-One Services, Inc. 3423 Crocus Avenue Bismarck, ND 58501 Phone: 701-258-2718

Allied Benefit Systems, Inc. 200 W. Adams Street, Suite 500 Chicago, IL 60606

Phone: 312-906-8080

Alternative Service Concepts, LLC P.O. Box 305148

Nashville, TN 37230-5148 Phone: 615-360-5699 Aetna Health Management, LLC 151 Farmington Avenue, (RW61)

Hartford, CT 06156 Phone: 860-273-6695

Aetna Medicaid Administrators LLC

6325 W. Simpson Road Edmond, OK 73025

Affinity Insurance Services, Inc.

Attn: Maria Cormona, Licensing Department

4 Overlook Point Lincolnshire, IL 60069 Phone: 847-442-6803

AIG Claims, Inc.

180 Maiden Lane, 29th Floor New York, NY 10038 Phone: 212-458-9383

Alicare, Inc.

333 Westchester Avenue White Plains, NY 10604 Phone: 914-367-5581

Allied Administrators, Inc.

P.O. Box 150759 San Rafael, CA 94915 Phone: 415-398-2655

Allied National, Inc. 4551 West 107th Street Overland Park, KS 66207 Phone: 913-945-4100

AlwaysCare Benefits, Inc.

P.O. Box 98100

Baton Rouge, LA 70898-9100

Phone: 888-729-5433

(Registered)

Third Party Administrator (Non-Resident) continued

AMA Insurance Agency, Inc. 330 N. Wabash Avenue, Suite 39300

Chicago, IL 60611-5885 Phone: 312-464-5458 American Insurance Administrators, LLC d/b/a AIA Insurance Agency, LLC 3070 Riverside Drive P.O. Box 21090

Columbus, OH 43221-0090 Phone: 614-340-6131

American Insurance Administrators, LLC 2536 Countryside Boulevard, Suite 501

Clearwater, FL 33763 Phone: 727-216-0859 American Specialty Health Group, Inc.

P.O. Box 509001

San Diego, CA 92150-9001 Phone: 800-848-3555

American Specialty Insurance & Risk Services, Inc. 7609 W. Jefferson Boulevard, Suite 100

Fort Wayne, IN 46804 Phone: 260-969-5203 AmeriHealth Administrators, Inc.

720 Blair Mill Road Horsham, PA 19044 Phone: 215-657-8900

AmeriHealth Caritas Health Plan

200 Stevens Drive Philadelphia, PA 19113 Phone: 215-937-8000 Ameritas Life Insurance Corp.

P.O. Box 81889

Lincoln, NE 68501-1889 Phone: 800-745-1112

Andesa Services, Inc.

6575 Snowdrift Road, Suite 108

Allentown, PA 18106 Phone: 610-821-8980 Argonaut Claims Services, Ltd.

P.O. Box 469011

San Antonio, TX 78246 Phone: 800-470-7958

Argus Health Systems, Inc. 1300 Washington Street Kansas City, MO 64105

Phone: 816-435-2469

Armadacorp

230 Schilling Circle, Suite 140 Hunt Valley, MD 21031 Phone: 410-308-0085

ASRM, LLC

505 S. Lenola Road, Suite 231 Moorestown, NJ 8057

Phone: 856-231-9100

Assured NL Insurance Services, Inc.

2211 River Road Louisville, KY 40206 Phone: 502-326-5900

(Registered)

Third Party Administrator (Non-Resident) continued

Avesis Third Party Administrators, Inc.

10324 South Dolfield Road Owings Mills, MD 21117

Phone: 888-322-97

AXA Assistance USA, Inc.

122 S. Michigan Avenue, Suite 1100

Chicago, IL 60603 Phone: 312-935-3509

American Therapy Administrators, LLC

N92 W14612 Anthony Avenue Menomonee Falls, WI 53225

Phone: 262-241-7460

Bay Bridge Administrators, LLC

P.O. Box 161690 Austin, TX 78716 Phone: 512-329-5069

BB&T Insurance Services, Inc.

3605 Glenwood Avenue Raleigh, NC 27612

Beacon Health Strategies, LLC 200 State Street, Suite 302

Boston, MA 02109 Phone: 919-716-9754

BeneCard Services, Inc.

3131 Princeton Pike, Suite 103, Building 2B

Lawrenceville, NJ 08648 Phone: 609-434-5102

Benefit Allocation Systems, Inc.

P.O. Box 62407

King of Prussia, PA 19406 Phone: 610-992-2525

Benicomp, Inc.

8310 Clinton Park Drive Fort Wayne, IN 46825 Phone: 260-482-7400

Benistar Admin Services, Inc.

25 Seir Hill Road Norwalk, CT 06850 Phone: 800-969-6000

Berkley Risk Administrators Company, LLC

222 South Ninth Street, Suite 1300 Minneapolis, MN 55402-3332

Phone: 612-766-3000

Bloom Health Services, LLC 15 S. 5th Street, Suite 300 Minneapolis, MN 55402 Phone: 612-367-8100

Boon Administrative Services, Inc.

6300 Bridgepoint Parkway, Building 3, Suite 500

Austin, TX 78730 Phone: 512-339-4441 Brentwood Services Administrators, Inc.

P.O. Box 1125

Brentwood, TN 37024 Phone: 615-263-1300

Broadspire Services, Inc. 1601 S.W. 80th Terrace Plantation, FL 33324

Phone: 954-693-1500

Bioscrip PBM Services, LLC

100 Clearbrook Road Elmsford, NY 10523 Phone: 914-460-1600

C. M. G. Agency, Inc. 10843 Old Mill Road Omaha, NE 68154-2643

Phone: 402-551-8765

Cambridge Administrators, LLC 1822 N. 169 Plaza

Omaha, NE 68118 Phone: 855-868-7554

Caremark, LLC

Cannon Cochran Management Services, Inc. 4621 West Napoleon Avenue, Suite 310

Metairie, LA 70001 Phone: 504-883-8471 9501 E. Shea Boulevard Scottsdale, AZ 85260 Phone: 480-314-8319

Catamaran PBM of Maryland, Inc. 800 King Farm Boulevard, 4th Floor

Rockville, MD 20850 Phone: 301-548-2982

Catamaran PBM Services, LLC 11900 W. Lake Park Drive Milwaukee, WI 53224 Phone: 414-760-4600

CBIZ Benefits & Insurance Services, Inc.

700 W. 47th Street, Suite 1100 Kansas City, MO 64112 Phone: 816-945-5500

CCI Investments, LLC P.O. Box 8101

Dublin, OH 43016-2101 Phone: 641-764-7600

CGI Technologies and Solutions, Inc.

11325 Random Hills Road Fairfax, VA 22030 Phone: 703-267-8000

Chesterfield Services, Inc.

P.O. Box 610 Green, OH 44232 Phone: 330-896-4311

Christie Student Health Plans, LLC

80 Hayden Avenue Lexington, MA 02421 Phone: 781-457-7700

Cigna Behavioral Health, Inc. 11095 Viking Drive, Suite 350 Eden Prairie, MN 55344 Phone: 952-996-2000

Claimlinx

10260 Alliance Road, Suite 130 Cincinnati, OH 45242

Phone: 513-677-6262

Claims Management, Inc.

P.O. Box 5020 Rogers, AR 72757 Phone: 479-621-2662

Co-Ordinated Benefit Plans, LLC

18167 U.S. Highway 19 North, Suite 450

Clearwater, FL 33764 Phone: 727-799-9188

Computer Sciences Corporation India Private Limited

3423 Crocus Avenue Bismarck, ND 58501 Phone: 701-258-2718

Concentrix Daksh Services India Private Limited

c/o Polsinelli Shughart

6201 College Boulevard, Suite 500

Overland Park, KS 66211 Phone: 913-451-8788 Concentrix Daksh Services Philippines Corporation

c/o Westmont Associates, Inc. 1763 Marlton Pike E., Suite 200

Cherry Hill, NJ 8003 Phone: 856-216-0220

Concentrix Insurance Administration

Solutions Corporation 2000 Wade Hampton Boulevard

Greenville, SC 29615 Phone: 864-248-9202 Consolidated Health Plans, Inc.

2077 Roosevelt Avenue Springfield, MA 01104 Phone: 413-781-2083

Constitution State Services, LLC

One Tower Square Hartford, CT 06183 Phone: 860-277-8500 Continental Benefits, LLC 422 South Kings Avenue Brandon, FL 33511

Phone: 855-389-7330

Coresource, Inc. 400 Field Drive

Lake Forest, IL 60045 Phone: 847-615-1500 Corvel Enterprise Comp, Inc. 2010 Main Street, Suite 600

Irvine, CA 92614 Phone: 949-851-1473

Cottingham & Butler Claims Services, Inc. (CBCS)

P.O. Box 28

Dubuque, IA 52004-0028 Phone: 877-241-6121 Crawford & Company 1001 Summit Boulevard Atlanta, GA 30319 Phone: 404-300-1025

Creative Risk Solutions, LLC

P.O. Box 9207

Des Moines, IA 50306-9207 Phone: 515-223-6800 CRL Plus, Inc. 8433 Quivira Road Lenexa, KS 66215 Phone: 913-492-3652

CTI Administrators, Inc.

100 Court Avenue, Suite 306 Des Moines, IA 50309-2295

Phone: 515-244-7322

Cuenca & Associates Insurance Agency, Inc.

P.O. Box 492517 Redding, CA 96049 Phone: 530-223-7700

Dan Services, Inc.

6 West Colony Place, Suite 200

Durham, NC 27705 Phone: 919-684-2948 Delta Dental Plan of Michigan, Inc.

P.O. Box 30416

Lansing, MI 48909-7916 Phone: 517-347-5247

Dental Benefit Providers, Inc. 6220 Old Dobbin Lane, Liberty 6, Suite 200

Columbia, MD 21045 Phone: 443-896-0427

Dental Network of America, LLC 701 E. 22nd Street, Suite 300

Lombard, IL 60148 Phone: 630-691-1133

DirectWeb Administrative Services, LLC

7310 N. 16th Street, Suite 228

Phoenix, AZ 85020 Phone: 602-216-0006 Disability Insurance Specialists, LLC

P.O. Box 25

Bloomfield, CT 06002 Phone: 860-769-6976

Disability Reinsurance Management Services, Inc.

One Riverfront Plaza Westbrook, ME 04101 Phone: 207-591-3000

Discovery Benefits Inc. 4321 20th Avenue S.W. Fargo, ND 58103 Phone: 866-451-3399

DST Insurance Solutions, LLC 401 Wilshire Boulevard, Suite 300

Santa Monica, CA 90401 Phone: 310-230-9339

East Coast Risk Management, LLC

40 Lincoln Way, Suite 201 North Huntingdon, PA 15642

Phone: 724-864-8745

Elite Sales Processing, Inc. 11205 Wright Circle, Suite 120

Omaha, NE 68144 Phone: 402-933-1758 **Employee Benefits Corporation**

P.O. Box 44347

Madison, WI 53744-4347 Phone: 608-831-8445

Employer's Alliance, Inc.

25 Race Avenue Lancaster, PA 17603 Phone: 855-533-3444 ESIS. Inc.

436 Walnut Street - WA10N Philadelphia, PA 19106 Phone: 800-352-4462

Europ Assistance USA, Inc.

4330 East West Highway, Suite 1000

Bethesda, MD 20814 Phone: 240-330-1016 Excess Risk Underwriters, Inc. 4000 Ponce De Leon, Suite 470 Coral Gables, FL 33146

Phone: 305-461-5844

ExlService Technology Solutions, LLC

280 Park Avenue, 38th Floor New York, NY 10017

Phone: 317-844-7750

Express Scripts Administrators, L.L.C. c/o Accredo Health Group, Inc.

1640 Century Center Parkway, Suite 101

Memphis, TN 38134 Phone: 201-269-3400

F. A. Richard & Associates, Inc. 1625 West Causeway Approach

Mandeville, LA 70471 Phone: 985-624-8383

Farmington Administrative Services, Inc.

P.O. Box 1112

Farmington, CT 06034-1112 Phone: 866-251-9530

FCE Benefit Administrators, Inc.

887 Mitten Road

Burlingame, CA 94010 Phone: 650-341-0306

Forrest T. Jones and Company, Inc.

P.O. Box 418131

Kansas City, KS 64111-9131 Phone: 816-756-1060

Gallagher Bassett Services Two Pierce Place, 8th Floor

Itasca, IL 60143 Phone: 847-273-0435

GBS Administrators, Inc. 545 Metro Place S., Suite 435

Dublin, OH 43017 Phone: 614-356-2471

Gettysburg Benefits Administrators, Inc.

P.O. Box 1060

Gettysburg, PA 17325 Phone: 800-497-4474

Glatfelter Claims Management, Inc.

183 Leader Heights Road

York, PA 17402 Phone: 717-741-0911 F.B.P. Insurance Services, LLC

3605 Glenwood Avenue Raleigh, NC 27612 Phone: 919-716-9754

FBMC Benefits Management, Inc.

P.O. Box 1878

Tallahassee, FL 32302-1878 Phone: 850-425-6200

First American Administrators, Inc.

P.O. Box 8513

Mason, OH 45040-5422 Phone: 866-631-3145

Fuzion Analytics, Inc.

550 Congressional Boulevard, Suite 200

Carmel, IN 46032 Phone: 888-386-5824

GBG Administrative Services, Inc. 27422 Portola Parkway, Suite 110

Foothill Ranch, CA 92610 Phone: 949-916-7941

Genpact Insurance Administrative Services, Inc.

42 Old Ridgebury Road Danbury, CT 06810 Phone: 203-730-5100

Gilsbar, LLC P.O. Box 998

Covington, LA 70434 Phone: 985-898-1511

Government Employees Health Association, Inc.

17306 East 24 Highway Independence, MO 64056 Phone: 816-257-5500

Group Benefit Services, Inc. Six North Park Drive, Suite 310 Hunt Valley, MD 21030 Phone: 410-832-1300

Group Benefits, Inc. 7212 Poplar Street Annandale, VA 22003 Phone: 800-221-3083

Hammerman & Gainer, Inc. c/o CT Corporation 120 S. Central Avenue, Suite 400

Clayton, MO 63105 Phone: 877-858-3855

12 Christopher Way, Suite 104 Eatontown, NJ 07724 Phone: 732-676-2637

HealthScope Benefits, Inc.

175 Berkeley Street

Boston, MA 02116

Phone: 617-654-4950

Helmsman Management Services, LLC

Health Network America, Inc.

Health Special Risk, Inc. 4100 Medical Parkway Carrollton, TX 75007 Phone: 651-455-8889

27 Corporate Hill Drive Little Rock, AR 75502 Phone: 501-225-1551

HealthSmart Benefit Solutions, Inc. 222 West Las Colinas Boulevard, Suite 600N Irving, TX 75039

Phone: 614-854-0831

Hewlett-Packard Administrative Services, LLC Homeland Healthcare, Inc. 2401 N.W. 23rd Street, Suite 2C 825 Market Street, Suite 300 Oklahoma City, Ok 73107 Allen, TX 75013 Phone: 405-416-1763 Phone: 214-871-2118

Humana Health Plan, Inc. 500 West Main Street, RVS-02 Louisville, KY 40202

Phone: 502-580-1000

Institution Solutions I, LLC 111 W. Spring Valley Road, Suite 200 Richardson, TX 75081 Phone: 972-231-9828

InsuranceTPA.com, Inc. 462 Midland Road, Suite 100 Janesville, WI 53546-2332 Phone: 608-314-3902

IHC Health Solutions, Inc. 6612 E. 75th Street, Suite 200 Indianapolis, IN 46250 Phone: 317-578-7128

Insurance Administrative Solutions, LLC 17757 U.S. Highway, 19N, Suite 660 Clearwater, FL 33764-6598 Phone: 727-584-8128

International Medical Administrators, Inc. 2960 North Meridian Street Indianapolis, IN 46208 Phone: 402-467-1122

International Solutions, LLC

2003 E. Lamar Boulevard, Suite 100

Arlington, TX 76006 Phone: 817-652-262 Johnson Rooney Welch, Inc.

4 Overlook Point Lincolnshire, IL 60069 Phone: 847-442-6803

Johnston & Associates, Inc.

830 Crescent Centre Drive, Suite 220

Franklin, TN 37067 Phone: 615-373-0500 Kelsey National Corporation 3030 South Bundy Drive Los Angeles, CA 90066 Phone: 310-390-1000

Key Benefit Administrators, Inc.

P.O. Box 55210

Indianapolis, IN 46205-0210 Phone: 317-284-7100 Liazon Corporation 199 Scott Street, 8th Floor Buffalo, NY 14204 Phone: 716-803-6190

Lifecare Assurance Company

P.O. Box 4243

Woodland Hills, CA 91367-4243

Phone: 818-867-2323

Lifetime Benefit Solutions, Inc.

115 Continuum Drive Liverpool, NY 13088 Phone: 315-448-9000

Linkia, LLC

1375 Piccard Drive, Suite 300

Rockville, MD 20850 Phone: 301-354-3600 Long Term Care Group, Inc.

11000 Prairie Lakes Drive, Suite 600

Eden Prairie, MN 55344 Phone: 952-516-6922

LotSolutions, Inc. P.O. Box 867

Monsey, NY 10952 Phone: 845-356-8390 Mac Risk Management, Inc.

1385 Hancock Street Quincy, MA 02169 Phone: 800-288-8415

Magellan Behavioral Health Systems, LLC

6950 Columbia Gateway Drive

Columbia, MD 21046 Phone: 410-953-4719 Management Research Services, Inc. 19035 W. Capitol Drive, Suite 200

Brookfield, WI 53045 Phone: 800-726-3643

Markel Service, Incorporated 4521 Highwoods Parkway

Glen Allen, VA 23060 Phone: 804-527-7502 Massmark Administrative Services, Inc.

P.O. Box 1763

Concord, NC 28026-1763 Phone: 704-782-3220

Matrix Absence Management, Inc. 2421 W. Peoria Avenue, Suite 200

Phoenix, AZ 85029 Phone: 602-866-2333 MCA Administrators, Inc. Manor Oak Two, Suite 605 1910 Cochran Road

Pittsburgh, PA 15220-1203 Phone: 412-922-2803

Medex Insurance Services, Inc.

9700 Health Care Lane

Mail Stop MN017-E300 Minnetonka, MN 55343 Phone: 952-979-5702 MedGenerations, LLC

10181 Scripps Gateway Court

San Diego, CA 92131 Phone: 858-566-2727

Medical Benefits Administrators, Inc.

P.O. Box 1099

Newark, OH 43058-1099 Phone: 740-522-7339 Medical Mutual Services, LLC

17800 Royalton Road Strongsville, OH 44136 Phone: 440-878-4867

MedImpact Healthcare Systems, Inc.

10680 Treena Street San Diego, CA 92131 Phone: 858-790-6508 Medova Healthcare Financial Group, LLC

345 N. Riverview, Suite 600

Wichita, KS 67203 Phone: 316-616-6160

MedSolutions, Inc.

730 Cool Springs Boulevard, Suite 800

Franklin, TN 37067 Phone: 615-468-4000 Mercer Health & Benefits Administration, LLC

12421 Meredith Drive Urbandale, IA 50398 Phone: 515-365-3469

Merchants Benefit Administration, Inc. 13840 N. Northsight Boulevard, Suite 101

Scottsdale, AZ 85260 Phone: 602-224-8000 Meritain Health, Inc. 300 Corporate Parkway Amherst, NY 14226 Phone: 716-319-5257

Mid-America Associates, Inc.

30775 Barrington Street Madison Heights, MI 48071 Phone: 248-585-7900 Mitsui Sumitomo Marine Management (U.S.A.), Inc.

15 Independence Boulevard

P.O. Box 4602 Warren, NJ 07059 Phone: 800-388-1802

Morgan-White Administrators, Inc.

P.O. Box 14067

Jackson, MS 39236-4067

Phone: 601-956-2028

Murphy and Beane, Inc. 1150 First Avenue, Suite 940

P.O. Box 61283

King of Prussia, PA 19406

Phone: 610-265-3910

NAHGA, Inc. P.O. Box 189

Bridgton, ME 04009 Phone: 800-952-4320 National Vision Administrators, L.L.C.

1200 Route 46 West, 2nd Floor

Clifton, NJ 07013 Phone: 609-219-0400

NBFSA, LLC

Three Kay Drive Randolph, MA 02368

Phone: 336-578-0866

North American Risk Services, Inc.

P.O. Box 166002

Altamonte Springs, FL 32716-6002

Phone: 800-315-6090

Novasys Health, Inc.

233 South Wacker Drive, Suite 700

Chicago, IL 60606-6393 Phone: 501-219-4444 NTALife Business Services Group, Inc.

4949 Keller Springs Road Addison, TX 75001-5910 Phone: 972-532-2100

Opticare Vision Company, Inc.

112 Zebulon Court P.O. Box 7548

Rocky Mount, NC 27804 Phone: 252-937-6650 OptumHealth Care Solutions, Inc.

13625 Technology Drive, MN051-A140

Eden Prairie, MN 55344 Phone: 952-979-5702

OptumRx, Inc.

2300 Main Street Mail Stop CS57-501 Irvine, CA 92614

Phone: 949-221-9977

Parker Services, L.L.C 1800 North Point Drive Stevens Point, WI 54481

Phone: 715-346-6000

Patriot Risk Services, Inc.

401 E. Las Olas Boulevard, Suite 1650

Fort Lauderdale, FL 33301 Phone: 954-670-2900

Payerfusion Holdings, L.L.C.

5200 Blue Lagoon Drive, Suite 100

Miami, FL 33126 Phone: 305-760-8739

Paylogix, LLC

1025 Old Country Road, Suite 310

Westbury, NY 11590 Phone: 516-408-7100 Pearl Insurance Group, LLC 1200 East Glen Avenue Peoria Heights, IL 61616

Phone: 309-688-9000

PerformRx, LLC 200 Stevens Drive Philadelphia, PA 19113

Phone: 215-937-5061

Philadelphia Financial Administration

Services Company, LLC One Liberty Place

1650 Market Street, 54th Floor

Philadelphia, PA 19103 Phone: 484-530-4800

Planned Administrators, Inc.

P.O. Box 6839

Columbia, SC 29260 Phone: 803-462-0151

Preferred Care, Inc.

P.O. Box 21446

Eagan, MN 55121

Phone: 215-639-2672

Princeton Corporation (The)

600 Princeton Parkway Kentland, IN 47951

Phone: 219-474-5100

Professional Disability Associates, LLC

One Monument Square, Suite 201

Portland, ME 04101 Phone: 207-747-4300

Provident Agency, Inc.

P.O. Box 11588

Pittsburgh, PA 15238

Phone: 412-963-1200

RCM&D Self-Insured Services Company

555 Fairmount Avenue

Baltimore, MD 21286-5497

Phone: 410-339-7263

Pharmaceutical Technologies, Inc.

P.O. Box 407

Boys Town, NE 68010-0407

Phone: 402-964-9030

Plan Benefit Services, Inc.

11910 Volente Road

Austin, TX 78726

Phone: 800-662-6177

PMA Management Corp.

380 Sentry Parkway

Blue Bell, PA 19422

Phone: 610-397-5441

Premier Administrative Solutions, Inc.

1000 118th Avenue North

St. Petersburg, FL 33716-2332

Phone: 727-565-0626

ProCare Pharmacy Benefit Manager, Inc.

1267 Professional Parkway

Gainesville, GA 30507

Progressive Medical, LLC

250 Progressive Way

Westerville, OH 43082

Phone: 614-794-3300

Filolie. 014-794-3300

Radiant Services, LLC

120 Monument Circle

Indianapolis, IN 46204

Phone: 805-557-6832

Regional Insurance Service Company, Inc.

2400 North Woodlawn, Suite 110

Wichita, KS 67220

Phone: 316-686-6553

Renaissance Life & Health Insurance Company

of America P.O. Box 30381 Lansing, MI 48909 Phone: 800-745-7509 RTW, Inc.

8500 Normandale Lake Boulevard, Suite 1400

Sedgwick Claims Management Services, Inc.

Bloomington, MN 55437 Phone: 952-893-0403

SavvySherpa Administrative Services, LLC 6200 Shingle Creek Parkway, Suite 400

Minneapolis, MN 55430 Phone: 763-549-3540

SE2, LLC

One Security Benefit Place Topeka, KS 66636-0001 Phone: 785-438-3000 Scion Dental, Inc.

N92 W14612 Anthony Avenue Menomonee Falls, WI 53051

Phone: 262-834-6170

1100 Ridgeway Loop Road, Suite 200 Memphis, TN 38120 Phone: 901-415-7400

Select Benefits Group, Inc. 5373 S. Green Street, Suite 400 Salt Lake City, UT 84123 Phone: 801-495-3000 Self Insured Services Company

P.O. Box 389 Dubuque, IA 52004

Phone: 563-587-5204

Seven Corners, Inc.

303 Congressional Boulevard

Carmel, IN 46032 Phone: 800-335-0611 Southwest Benefit Administrators, LLC

5656 West Talavi Boulevard Glendale, AZ 85306

Phone: 602-588-3972

Southwest Reinsure, Inc.

2400 Louisiana Boulevard, N.E., Building 4

Albuquerque, NM 87110 Phone: 877-881-2244 Special Insurance Services, Inc. 2740 Dallas Parkway, Suite 100

Plano, TX 75093 Phone: 972-788-0699

Specialty Benefits, Inc. 4 Overlook Point

Lincolnshire, IL 60069 Phone: 847-442-6803 Spectera, Inc.

6220 Old Dobbin Lane, Liberty 6, Suite 200

Columbia, MD 21045 Phone: 443-896-0427

Student Assurance Services, Inc.

333 North Main Street Stillwater, MN 55082 Phone: 651-439-7098 Summit America Insurance Services, Inc.

2345 Grand Boulevard, Suite 610

Kansas City, MO 64108

Superior Vision Services, Inc. 11101 White Rock Road, Suite 150 Rancho Cordova, CA 95670

Phone: 800-923-6766

Terra Administrators, Inc.

1111 Brickell Avenue, Suite 2600

Miami, FL 33131 Phone: 954-421-4076

The Loomis Company 850 N. Park Road P.O. Box 7011

Wyomissing, PA 19610-6011

Phone: 610-374-4040

TMG Health, Inc.

455 South Gulph Road, Suite 307 King of Prussia, PA 19406 Phone: 610-964-8440

Trip Mate, Inc.

9225 Ward Parkway, Suite 200 Kansas City, MO 64114 Phone: 816-523-0280

Tristar Risk Enterprise Management, Inc.

2540 Route 130, Suite 109 Cranbury, NJ 08512 Phone: 609-495-0001

U.S.A. Medical Services Corporation 17901 Old Cutler Road, Suite 400

Miami, FL 33157 Phone: 305-274-1400

Underwriters Safety & Claims, Inc.

P.O. Box 23790 Louisville, KY 40223 Phone: 502-244-1343 TCS E-Serve International Limited 4270 Ivy Pointe Boulevard, Suite 400

Cincinnati, OH 45245 Phone: 513-553-8596

The Lewer Agency, Inc. 4534 Wornall Road Kansas City, MO 64111 Phone: 816-753-4390

Thomas H. Cooper & Company, Inc.

P.O. Box 22557 Charleston, SC 29413 Phone: 843-722-2115

Transaction Applications Group, Inc.

P.O. Box 81556 Lincoln, NE 68501 Phone: 402-474-7612

Triplus Services, Inc.

161 Worcester Road, Suite 300 Framingham, MA 01701 Phone: 978-261-3070

Trizetto Corporation 9655 Maroon Circle Englewood, CO 80112 Phone: 303-323-6949

UMR. Inc.

9700 Health Care Lane Mail Stop MN017-E300 Minnetonka, MN 55343 Phone: 952-979-5702

United Behavioral Health

13625 Technology Drive, MN051-A140

Eden Prairie, MN 55344 Phone: 952-992-5120

United Group Programs, Inc. 2500 N. Military Trail, Suite 450

Boca Raton, FL 33431 Phone: 561-997-9892

United Service Association for Health Care

1901 N. Highway 360 Grand Prairie, TX 75050 Phone: 817-704-7900

Universal Fidelity Life Insurance Company

P.O. Box 1428

Duncan, OK 73534-1428 Phone: 580-470-2266

United Healthcare Specialty Benefits, LLC 2717 N. 118th Street, Suite 300 - NE010-3700

Omaha, NE 68164 Phone: 402-445-5659

Valic Retirement Services Company

2929 Allen Parkway Houston, TX 77019 Phone: 713-831-3150

Vestica Healthcare, LLC

10201 N. Port Washington Road

Mequon, WI 53092 Phone: 262-241-2830

Wageworks, Inc. 650 Page Mill Road Palo Alto, CA 94304 Phone: 248-822-7232

Willis Giaconia Life, LLC 350 Mt. Kemble Avenue Morristown, NJ 7960

Phone: 212-915-7725

United Healthcare Services, Inc.

2717 N. 118th Street, Suite 300 - NE010-3700

Omaha, NE 68164 Phone: 402-445-5659

Universal Benefits, LLC 520 Park Avenue

Baltimore, MD 21201-4500 Phone: 410-209-5495

USI Insurance Services, LLC Enterprise Licensing Center 601 Union Street, Suite 1000

Seattle, WA 98101 Phone: 206-676-7466

Valescent Health LLC

6050 Sprint Parkway, Suite 500 Overland Park, KS 66211-1118

Phone: 603-324-0129

Vanguard Group, Inc. (The)

P.O. Box 2600

Valley Forge, PA 19482-2600

Phone: 610-503-3098

Vision Financial Corporation of Delaware

17 Church Street P.O. Box 506

Keene, NH 03431-0506 Phone: 603-357-1450

Welldynerx, Inc. P.O. Box 90369 Lakeland, FL 33804 Phone: 888-479-2000

WiPro Insurance Solutions, LLC

Two Tower Center Boulevard, Suite 2200

East Brunswick, NJ 08816 Phone: 305-251-6648

(Registered)

Third Party Administrator (Non-Resident) continued

Wolfpack Insurance Services, Inc.

P.O. Box 156

Belmont, CA 94002 Phone: 650-631-2460

Xcalibre Risk Services 4370 Peachtree Road N.E. Atlanta, GA 30319

Phone: 404-266-5782

Zon Re-USA, LLC

Two Corporate Drive, Suite 636

Shelton, CT 6484 Phone: 203-446-8050 Wright & Company

706 Philadelphia Pike, Suite 1 Wilimington, DE 19809 Phone: 703-373-7003

York Risk Services Group, Inc. 99 Cherry Hill Road, Suite 102

Parsippany, NJ 07054 Phone: 973-404-1221

Zurich Services Corporation

1400 American Lane Schaumburg, IL 60196 Phone: 847-605-6000

Third Party Administrator (Registered)

ACS Benefit Services, Inc. 8025 North Point Boulevard Winston-Salem, NC 27106

Phone: 336-714-1418

America's TPA, Inc.

7201 W. 78th Street, Suite 100 Bloomington, MN 55439

Aon Hewitt Absence Management, LLC

4 Overlook Point Lincolnshire, IL 60069 Phone: 847-442-6803

Aultra Administrative Group

2600 Sixth Street S.W. Canton, OH 44710 Phone: 330-363-6430

Benefit Plan Administrators, Inc.

P.O. Box 11746

Roanoke, VA 24022-1746 Phone: 540-345-2721 Allegiance Cobra Services, Inc. 2806 South Garfield Street Missoula, MT 59801

Phone: 406-721-2222

American General Life Insurance Company

1690 New Britain Avenue Farmington, CT 06032

Aultcare Corporation 2600 Sixth Street S.W. Canton, OH 44710

Phone: 330-363-6360

Benefit Concepts, Inc. of Rhode Island

1100 Park Place, 4th Floor San Mateo, CA 94403 Phone: 650-577-5200

Boynton

205 West Fourth Street, Suite 225

Cincinnati, OH 45202 Phone: 513-381-6886

Third Party Administrator (Registered) continued

Brokerage Concepts, Inc. 801 Lakeview Drive, Suite 301

Blue Bell, PA 19422 Phone: 610-491-5033

CaremarkPCS Health, L.L.C. 9501 E. Shea Boulevard - MC024

Scottsdale, AZ 85260 Phone: 480-314-8319

Conifer Value-Based Care, LLC

3560 Dallas Parkway Frisco, TX 75034 Phone: 214-387-6455

Entrust, Inc.

22322 Grand Corner Drive, Suite 200

Katy, TX 77494 Phone: 281-368-7878

Equitable Plan Services, Inc.

P.O. Box 720460

Oklahoma City, OK 73172-0460

Phone: 405-755-2929

Group Management Services, Inc.

77 Milford Drive, Suite 281 Hudson, OH 44235

Phone: 440-884-8585

Health Design Plus 1755 Georgetown Road Hudson, OH 44236

Phone: 330-656-1072

Integra Employer Health, LLC 2425 Crown Point Executive Drive

Charlotte, NC 28173 Phone: 800-228-1803 Businessplans, Inc. 432 East Pearl Street Miamisburg, OH 45342

Phone: 937-865-6501

Chesterfield Resources, Inc.

P.O. Box 1884 Akron, OH 44309 Phone: 330-896-2232

Employer Direct Healthcare, Inc. 7320 N. Mopac Expressway, Suite 203

Austin, TX 78731

Envision Pharmaceutical Services, LLC

2181 E. Aurora Road Twinsburg, OH 44087 Phone: 954-767-2911

Group & Pension Administrators, Inc.

12770 Merit Drive, 2nd Floor, Suite 200

Dallas, TX 75251 Phone: 972-744-2530

Hartford-Comprehensive Employee Benefit

Service Company

One Hartford Plaza, HO-1-09

Hartford, CT 06155 Phone: 860-843-8293

Innovative Resource Group, LLC

1001 Heathrow Park Lane, Suite 5001

Lake Mary, FL 32746 Phone: 407-444-4634

J.P. Farley Corporation (The)

P.O. Box 458022 Westlake, OH 44145 Phone: 440-250-4300

Third Party Administrator (Registered) continued

Massachusetts Benefit Administrators, LLC Landmark Center, 401 Park Drive

Boston, MA 2215 Phone: 877-707-2583

Partners Rx Management, LLC 6950 Columbia Gateway Drive

Columbia, MD 21046 Phone: 410-953-1000

PreferredOne Administrative Services, Inc.

6105 Golden Hills Drive Golden Valley, MN 55416 Phone: 763-847-3671

Shasta Administrative Services 2751 S.W. Airport Way

Redmond, OR 97756 Phone: 808-791-7626

Total Administrative Services Corporation

2302 International Lane Madison, WI 53704-3140 Phone: 608-241-1900

U.S. Imaging Network, LLC 733 Third Avenue, 11th Floor

New York, NY 10017 Phone: 212-532-3651 Medcost Benefit Services, LLC 165 Kimel Park Drive Winston-Salem, NC 27103

Phone: 336-774-4169

Prairie States Enterprises, Inc.

401 North Michigan Avenue, Suite 2902

Chicago, IL 60611-5516 Phone: 312-464-1888

Sentara Health Plans, Inc. 4417 Corporation Lane Virginia Beach, VA 23462 Phone: 757-552-7363

Significa Benefit Services, Inc.

P.O. Box 7777

Lancaster, PA 17604-7777 Phone: 717-581-1300

Total Broker Benefits, LLC

225 Smith Road St. Charles, IL 60174 Phone: 630-513-6600

Usable Corporation P.O. Box 2181

Little Rock, AR 72203-2181

Phone: 501-378-5628

Name Changes Completed JANUARY 1, 2014 TO DECEMBER 31, 2014

Previous Name	New Name	Effective
Ability Resources, Inc.	Triplus Services, Inc.	07/11/2014
ACA Insurance Company	CSAA Fire & Casualty Insurance Company	01/08/2014
ADP Totalsource Fl XIX, Inc.	ADP Totalsource, Inc. d/b/a ADP Totalsource Fl XIX, Inc.	12/11/2014
Allianz Global Corporate & Specialty AG	Allianz Global Corporate & Specialty SE	12/17/2013
Aviva Life and Annuity Company	Athene Annuity and Life Company	03/03/2014
Bancinsure, Inc.	Red Rock Insurance Company	11/21/2013
Benefit Management Services, Inc.	Integra Employer Health, LLC	12/09/2014
Berkley Risk Administrators Company, LLC	Added d/b/a Berkley Assigned Risk Services	10/20/2014
Billy Graham Evangelistic Association	BGEA, MN	06/06/2014
Bituminous Casualty Corporation	Bitco General Insurance Corporation	09/01/2014
Bituminous Fire & Marine Insurance Company	Bitco National Insurance Company	09/01/2014
Catamaran PBM of Colorado, LLC	Catamaran Discount Card Services, LLC	10/31/2014
CMG Mortgage Assurance Company	Arch Mortgage Assurance Company	01/30/2014
CMG Mortgage Insurance Company	Arch Mortgage Insurance Company	01/30/2014
Darwin Select Insurance Company	Allied World Surplus Lines Company	06/03/2014
EBS-RMSCO, Inc.	Lifetime Benefit Solutions, Inc.	02/19/2014

Previous Name	New Name	Effective
Envision Medical Solutions, Inc.	Envision Medical Solutions, LLC	11/04/2013
Generali USA Life Reassurance Company	SCOR Global Life USA Reinsurance Company	10/01/2013
Glencoe Insurance Ltd	RenaissanceRe Specialty Risks Ltd.	04/11/2013
Health Reinsurance Management Partnership	HRMP, LLC	12/01/2013
Highmark Senior Resources Inc.	Highmark Select Resources, Inc.	12/16/2013
HHP Services, Inc. d/b/a Hometown Health Network	Hometown HHP Services Corporation d/b/a Hometown Health Network	05/06/2014
Household Life Insurance Company	Pavonia Insurance Company of Michigan	08/20/2013
HSBC Insurance Company of Delaware	Pavonia Insurance Company of Delaware	04/01/2013
IBM Business Transformation Outsourcing Insurance Services Corporation	Concentrix Insurance Administration Solutions Corporation	02/14/2014
IBM Daksh Business Process Services Philippines Incorporated	Concentrix Daksh Services Philippines Corporation	06/11/2014
IBM Daksh Business Process Services Private Limited	Concentrix Daksh Services India Private Limited	07/28/2014
ING Life Insurance and Annuity Company	Voya Retirement Insurance and Annuity Company	09/01/2014

Previous Name	New Name	Effective
ING USA Annuity and Life Insurance Company	Voya Insurance and Annuity Company	09/01/2014
Integrated Medical Solutions, Inc.	Integrated Medical Solutions, LLC	01/27/2014
International Insurance Company of Hannover, PLC	International Insurance Company of Hannover SE	07/15/2014
Investors Consolidated Insurance Company	Western United Life Assurance Company	02/25/2014
JMIC Life Insurance Company	ShelterPoint Insurance Company	01/24/2014
Keystone Insurance Company	CSAA Affinity Insurance Company	01/01/2014
Long Term Care Group, Inc. d/b/a Univita	Long Term Care Group, Inc. d/b/a LTCG	06/06/2014
Maiden Reinsurance Company	Maiden Reinsurance North America, Inc.	05/07/2014
Maple Life Financial, Inc.	Maple Life Financial, L.L.C.	12/31/2013
Marsh Financial Services Professional Risk Purchasing Group	Mercer Financial Services Professional Risk Purchasing Group	01/23/2014
MetLife Insurance Company of Connecticut	MetLife Insurance Company USA	11/14/2014
Monumental Life Insurance Company	Transamerica Premier Life Insurance Company	07/31/2014
Northbridge Indemnity Insurance Corporation	Northbridge General Insurance Corporation	01/01/2014
Northbrook Indemnity Company	Allstate Northbrook Indemnity Company	06/06/2014
Odyssey One Source, Incorporated	CoAdvantage Resources 51, Inc.	04/30/2014
OneBeacon Insurance Company	Bedivere Insurance Company	12/13/2014
Pathfinder Insurance Company	Blueshore Insurance Company	09/08/2014
Paychex Business Solutions, Inc.	Paychex Business Solutions, LLC	08/31/2014
Paychex PEO I, Incorporated	Paychex PEO I, LLC	08/31/2014

Previous Name	New Name	Effective
Paychex PEO II, Incorporated	Paychex PEO II, LLC	08/31/2014
Paychex PEO III, Incorporated	Paychex PEO III, LLC	08/31/2014
Paychex PEO IV, Inc.	Paychex PEO IV, LLC	08/31/2014
Paychex PEO V, Inc.	Paychex PEO V, LLC	08/31/2014
PBS of America, Inc.	PBS of America, LLC	08/31/2014
PBS of Central Florida, Inc.	PBS of Central Florida, LLC	08/31/2014
Perico Life Insurance Company	Mapfre Life Insurance Company	06/02/2014
PMI Mortgage Assurance Co.	Arch Mortgage Guaranty Company	02/19/2014
Restat, LLC	Catamaran PBM Services, LLC	10/17/2014
SCOR Global Life Re Insurance Company of Texas	SCOR Global Life Reinsurance Company of Delaware	12/31/2013
Significa Insurance Group, Inc.	DSM USA Insurance Company, Inc.	09/12/2013
Stonebridge Casualty Insurance Company	Transamerica Casualty Insurance Company	07/31/2014
Stonewall Insurance Company	Berkshire Hathaway Specialty Insurance Company	02/07/2014
Stonewood National Insurance Company	Falls Lake National Insurance Company	08/01/2014
Sun Life Assurance Company of Canada (US)	Delaware Life Insurance Company	07/21/2014
Tokio Marine Europe Insurance Limited	Tokio Marine Kiln Insurance Limited	12/01/2014
United General Title Insurance Company	First American Title Guaranty Company	07/01/2014
United National Casualty Insurance Company	CGB Insurance Company	08/05/2014

Previous Name	New Name	Effective
Valiant Insurance Company	Hamilton Insurance Company	12/22/2014
Valiant Specialty Insurance Company	Hamilton Specialty Insurance Company	12/22/2014
Variable Protection Administration, Inc.	Group Management Services, Inc.	01/17/2014
WCPP Purchasing Group	Added d/b/a Skinner Select	05/12/2014
Wellcare Health Insurance of Illinois, Inc.	Wellcare Health Insurance Company of Kentucky, Inc.	08/12/2013
West Virginia Personnel, Inc. d/b/a West Virginia Personnel also d/b/a Southern Surveillance Services	West Virginia Personnel, Inc.	11/26/2013
Western United Insurance Company	CSAA General Insurance Company	01/03/2014
World Corp Insurance Company	Medico Corp Life Insurance Company	10/30/2013

Mergers CompletedJANUARY 1, 2014 TO DECEMBER 31, 2014

Non-Survivor	Survivor	Effective
Acacia Life Insurance Company	Ameritas Life Insurance Corporation	07/01/2014
Allianz Global Corporate & Specialty (France)	Allianz Global Corporate & Specialty SE f/k/a Allianz Global Corporate & Specialty, AG	11/11/2013
Alpha Merger Company (not licensed in WV)	Preferred Professional Insurance Company	08/01/2014
Assured Guaranty Mortgage Insurance Company (not licensed in WV)	Assured Guaranty Municipal Corp.	08/20/2014
Athene Annuity & Life Assurance Company	Investors Insurance Corporation	12/31/2013
CHC Casualty Risk Retention Group	Aetna Risk Indemnity Company, Ltd (not licensed in WV)	01/01/2014
CNL/Insurance America, Inc.	Securian Casualty Company	12/31/2013
Employers Security Insurance Company (not licensed in WV)	Eastern Alliance Insurance Company	09/18/2013
Exeter Reassurance Company (not licensed in WV)	MetLife Insurance Company USA f/k/a MetLife Insurance Company of Connecticut	11/14/2014
Genworth Home Equity Insurance Corporation	Genworth Residential Mortgage Corporation of North Carolina	07/01/2014
Genworth Residential Mortgage Assurance Corporation	Genworth Mortgage Insurance Corporation	10/01/2014
Independent Nevada Doctors Insurance Company (not licensed in WV)	ProAssurance Casualty Company	09/27/2013
Investors Insurance Corporation	Athene Annuity & Life Assurance Company	12/31/2013
Kansas Bankers Surety Company	Berkshire Hathaway Homestate Insurance Company	12/19/2013
Meridan Citizens Mutual Insurance Company	State Automobile Mutual Insurance Company	07/02/2014

Non-Survivor	Survivor	Effective
MetLife Investors Insurance Company	MetLife Insurance Company USA f/k/a MetLife Insurance Company of Connecticut	11/14/2014
MetLife Investors USA Insurance Company	MetLife Insurance Company USA f/k/a MetLife Insurance Company of Connecticut	11/14/2014
Nipponkoa Insurance Company, Limited (U.S. Branch)	Sompo Japan Insurance Company of America	08/01/2014
Pavonia Insurance Company of Delaware	Seabright Insurance Company	12/31/2013
Scottish Re Life Corporation	Scottish Re (U.S.), Inc.	07/30/2013
Slovak Gymnastic Union Sokol of the USA (not licensed in WV)	GBU Financial Life	01/01/2014
Tokio Marine and Nichido Fire Insurance Company, Ltd.	Tokio Marine America Insurance Company	12/31/2013
Union Bankers Insurance Company	Constitution Life Insurance Company	12/31/2013
Union Central Life Insurance Company	Ameritas Life Insurance Corporation	07/01/2014
USAA Direct Life Insurance Company	USAA Life Insurance Company	12/31/2013
Western Reserve Life Assurance Company of Ohio	Transamerica Premier Life Insurance Company	10/01/2014
Western United Life Assurance Company (not licensed in WV)	Western United Life Assurance Company f/k/a Investors Consolidated Insurance Company	02/21/2014

Liquidations, Revocations, Suspension and Withdrawals

JANUARY 1, 2014 TO DECEMBER 31, 2014

COMPANY NAME	STATUS REASON	EFFECTIVE
Aegis Service Contract Liability Purchasing Group, Inc.	Voluntary Withdrawal	07/07/2014
American Dental Professional Services, LLC	Voluntary Withdrawal	12/31/2014
American Mining Claims Service, Inc.	Voluntary Withdrawal	08/21/2014
American Network Insurance Company	Voluntary Withdrawal	06/01/2014
American Sterling Insurance Services, Inc.	Voluntary Withdrawal	10/31/2013
American Trust Administrators, Inc.	Voluntary Withdrawal	02/25/2014
AMS Staff Leasing, Inc.	Voluntary Withdrawal	06/10/2014
AmWins Hospitality RPG, Inc.	Voluntary Withdrawal	10/29/2014
APS Healthcare Bethesda, Inc.	Voluntary Withdrawal	11/20/2014
Association Member Benefits Advisors, Ltd.	Voluntary Withdrawal	10/31/2014
AXA Business Services Private Limited	Voluntary Withdrawal	03/27/2014
Benefit Coordinators Corporation	Voluntary Withdrawal	10/31/2014
BMS Group Limited	Voluntary Withdrawal	06/30/2014
British Aviation Insurance Company Limited	Voluntary Withdrawal	01/31/2014
CGH Claims Service, Inc.	Voluntary Withdrawal	07/10/2014
Chemical Professionals Purchasing Group	Voluntary Withdrawal	11/10/2014
Chiropractic Benefit Services, Inc.	Voluntary Withdrawal	10/22/2014

COMPANY NAME	STATUS REASON	EFFECTIVE
ConExis Benefit Administrators, LP	Voluntary Withdrawal	09/09/2014
Construction Services Risk Purchasing Group, Inc.	Voluntary Withdrawal	11/13/2014
Coventry Management Services, Inc.	Voluntary Withdrawal	01/01/2014
Distinguished Fleet RPG, Inc.	Voluntary Withdrawal	11/10/2014
Diving Instructors RPG, Inc.	Voluntary Withdrawal	05/06/2013
eEmployers Solutions, Incorporated	Voluntary Withdrawal	06/10/2014
Fiduciaries Risk Retention Group, Inc.	Voluntary Withdrawal	01/08/2014
First Financial Employee Leasing IV, Inc.	Revocation	07/01/2013
Frank Gates Service Company (The)	Voluntary Withdrawal	12/10/2013
Freestone Insurance Company	Revocation	12/02/2014
Genworth Mortgage Reinsurance Corporation	Voluntary Withdrawal	06/30/2014
Global International Insurance Company, Inc., A RRG	Voluntary Withdrawal	01/14/2014
GM-Southwest, Inc.	Voluntary Withdrawal	01/16/2014
Gramercy Insurance Company	Revocation	09/23/2014
Guardian Professional Liability Risk Purchasing Group	Voluntary Withdrawal	11/10/2014
Healthy Choice Plan Administrators Corporation	Voluntary Withdrawal	10/14/2014
Herbert V. Friedman, Inc.	Voluntary Withdrawal	10/31/2014
HLI Services, Inc.	Voluntary Withdrawal	12/31/2014

COMPANY NAME	STATUS REASON	EFFECTIVE
HR Solutions of America, LLC	Revocation	07/01/2013
ICM Insurance Company	Revocation	02/26/2014
Infrassure Ltd.	Voluntary Withdrawal	08/06/2014
International Orthopedic Insurance Purchasing Group, Inc.	Voluntary Withdrawal	12/31/2014
Internet TruckStop Risk Purchasing Group, LLC	Voluntary Withdrawal	11/17/2014
Interstate Specialty Marketing, Inc.	Voluntary Withdrawal	06/30/2013
Kanawha Healthcare Solutions, Inc.	Voluntary Withdrawal	12/31/2014
KIS PG, Inc.	Voluntary Withdrawal	03/27/2014
KIS PG of Florida, Inc.	Voluntary Withdrawal	03/27/2014
Lantana Insurance Ltd.	Liquidation	11/11/2013
Lenders Protection Assurance Company, Risk Retention Group	Voluntary Withdrawal	01/07/2014
Livestock Market Enhancement Risk Retention Group	Voluntary Withdrawal	01/08/2014
MAI Services Corporation	Voluntary Withdrawal	11/20/2014
Mapfre Global Risks, Compania Internacional De Seguros Y Reaseguros, S.A.	Voluntary Withdrawal	12/11/2014
Marquee Hospitality Group	Voluntary Withdrawal	08/18/2014
Med3000 RPG	Voluntary Withdrawal	02/28/2014
MedSave USA, Inc.	Voluntary Withdrawal	10/31/2014
Meridian Health Plan of Michigan, Inc.	Voluntary Withdrawal	02/25/2014

COMPANY NAME	STATUS REASON	EFFECTIVE
Midwest Insurance Coalition Purchasing Group	Voluntary Withdrawal	11/17/2014
Mountaineer Freedom RRG, Inc.	Voluntary Withdrawal	12/31/2014
National Care Providers Insurance, Inc.	Voluntary Withdrawal	11/13/2014
New England Sports, Recreation & Entertainment RPG, Inc.	Voluntary Withdrawal	08/18/2014
North American Retail RPG, Inc.	Voluntary Withdrawal	05/13/2014
Northbridge General Insurance Corporation	Voluntary Withdrawal	12/11/2014
PartnerRe Ireland Insurance Limited	Voluntary Withdrawal	12/11/2014
Patriot Claim Services, Inc.	Voluntary Withdrawal	06/30/2014
Payday, Inc. III	Voluntary Withdrawal	06/11/2014
Pizza Delivery Industry Association	Voluntary Withdrawal	10/01/2010
Preferred Dental Association of America Purchasing Group, Inc.	Voluntary Withdrawal	11/17/2014
ProAir Risk Retention Group, Inc.	Voluntary Withdrawal	01/08/2014
Professional Payroll Solutions d/b/a Employee Professionals	Revocation	07/01/2013
Property Management, Incorporated	Voluntary Withdrawal	06/03/2014
Property Managers Risk Purchasing Group, Inc.	Voluntary Withdrawal	11/10/2014
Protector Purchasing Group, Inc.	Voluntary Withdrawal	05/02/2014
Psychiatrists' Purchasing Group, Inc.	Voluntary Withdrawal	06/03/2014
RBC U.S. Insurance Services, Inc.	Voluntary Withdrawal	06/30/2014

COMPANY NAME	STATUS REASON	EFFECTIVE
Regis Insurance Company	Voluntary Withdrawal	09/11/2014
Risk Protection Group, Inc.	Voluntary Withdrawal	11/10/2014
Schneider Group, Inc. d/b/a Protek Risk Purchasing Grp.	Voluntary Withdrawal	01/28/2014
Seabury & Smith, Inc.	Voluntary Withdrawal	06/27/2014
Select Hotel Insurance Group	Voluntary Withdrawal	08/18/2014
Southern Title Insurance Corporation	Revocation	11/20/2014
State Capitol Insurance Risk Retention Group, Inc.	Voluntary Withdrawal	01/14/2014
Strategic Resource Company	Voluntary Withdrawal	12/16/2013
Swiss Re Specialty Insurance (UK) Ltd.	Voluntary Withdrawal	12/11/2014
Terrace Insurance Group	Voluntary Withdrawal	08/18/2014
Tokio Marine Kiln Insurance Limited	Revocation	12/11/2014
Towers Watson Pennsylvania Inc.	Voluntary Withdrawal	12/13/2013
TruHearing, Inc.	Voluntary Withdrawal	10/31/2013
TSACG Administrative Services, Inc.	Voluntary Withdrawal	11/20/2014
TT Club Mutual Insurance Limited	Voluntary Withdrawal	12/11/2014
UnionAmerica Insurance Company Limited	Voluntary Withdrawal	01/02/2014
United States Contractors Association, Inc.	Voluntary Withdrawal	11/10/2014
WastePac Risk Purchasing Group	Voluntary Withdrawal	04/04/2014

COMPANY NAME	STATUS REASON	EFFECTIVE
Vested Health, LLC	Voluntary Withdrawal	12/31/2014
Xen 2, Inc.	Voluntary Withdrawal	07/01/2013

Self-Insurance (Workers' Compensation)

The Workers' Compensation Self-Insurance Unit is responsible for regulating the 83 employers that currently self-insure their workers' compensation coverage in West Virginia and the approximately 100 employers who no longer self-insure but continue to administer claims incurred during their period of self-insurance. No companies were approved for self-insured status in calendar year 2014.

Self-insured employers in West Virginia self-administer their claims. Ordinarily, the employer hires a third party administrator (TPA) to manage and process claims although a small number of employers truly self-administer through an internal claim management department or a subsidiary company. Self-administration provides the self-insured employer with a greater degree of control over the claim management process than participation in guaranty cost or deductible programs.

Regulation of the self-insured employers focuses primarily on two areas: maintenance of the risk pools and annual financial condition reviews.

West Virginia Code St. R. §85-19-1 et seq. establishes two risk pools in which the self-insured employers participate: the Security Risk Pool that covers claims with dates of injury, last exposure or death prior to July 1, 2004 (the date self-administration began) and the Guaranty Risk Pool that covers claims with dates of injury, last exposure or death on or after July 1, 2004. Active and inactive self-insured employers participate in the pools dependent upon each employer's exposure base since self-insured employers are joint and severely liable for defaults of other self-insured employers. The purpose of the risk pools is to provide the means to pay claims for defaulted self-insured employers without placing the burden on the taxpayers of West Virginia.

Annual financial condition reviews require the employer to submit three years of audited financial statements which are then analyzed to determine if the employer's financial condition has declined over the past year. West Virginia Code St. R. §85-18-1 et seq. identifies the benchmarks against which the financial statements are measured and defines deteriorating financial condition. Employers who do not pass the annual review and are deemed to be in a deteriorating financial condition are required to provide additional security to cover the claims that would be paid out of the Guaranty Risk Pool in the case of a default.

Fraud Unit (Office of Inspector General)

The Fraud Unit was created under legislation passed by the WV Legislature during its 2004 regular session. The Fraud Unit is responsible for facilitating a cooperative approach in the detection, investigation, and prosecution of insurance fraud, as well as making the public aware of insurance fraud and providing a way to report instances of suspected insurance fraud. Further, the Fraud Unit is tasked with investigating persons suspected of engaging in insurance fraud and referring cases with merit to the appropriate authorities for criminal prosecution.

The Fraud Unit currently consists of twenty-five (25) allocated investigative positions and seventeen (17) allocated support and administrative positions. Field Investigators now occupy field offices in the following cities:

- Beckley
- Charleston
- Fairmont
- Huntington
- Logan
- Martinsburg
- Parkersburg
- Wheeling

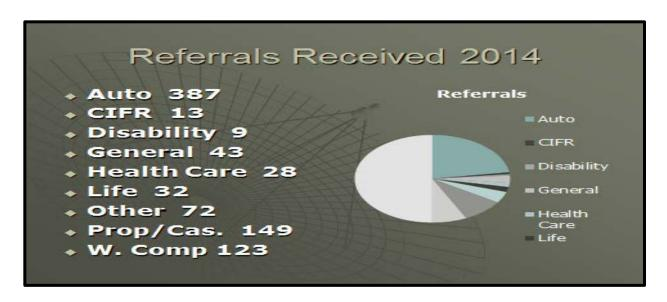
The geographic locations of these field offices allow investigators to respond quickly to reports of alleged insurance fraud. It also allows investigators to foster relationships with local law enforcement and prosecutors that the Fraud Unit relies on and works with to bring about successful prosecutions. Three (3) WV State Troopers are currently assigned to work full time with the Fraud Unit.

There are three ways in which the public and the insurance industry can report suspected insurance fraud to the Fraud Unit; by calling toll free @ 1-800-779-6853; online reporting through www.wvinsurance.gov; and by correspondence at P.O. Box 2901, Charleston, WV, 25301-2901. The Fraud Unit's case management and reporting application has been recognized as one of the premier systems in the nation for its ability to manage cases, detect trends in fraud, and create investigative reports suitable for immediate presentation to prosecutors for review. It has also been designed to receive referrals directly from the online reporting function and is integrated with the National Association of Insurance Commissioners (NAIC) online reporting tool.

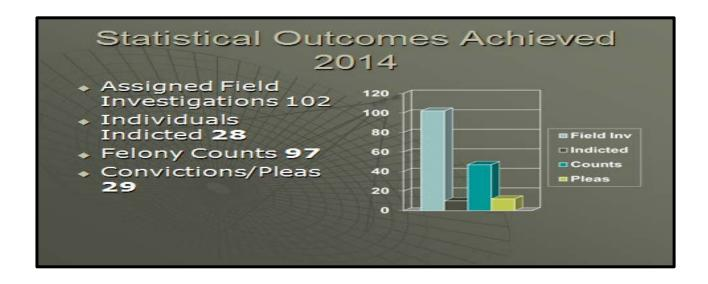
The Fraud Unit has been proactive in its approach to educate the public on what constitutes insurance fraud as well as the costs associated with insurance fraud. A brochure explaining the types of fraud, what the penalties are and what happens when someone reports suspected fraud was developed and is given out at fairs and festivals across the state as well as distributed to each WV State Police Detachment. Additionally, representatives from the Unit appeared at various functions, events, and meetings statewide taking the message to the general public that insurance fraud is not a victimless crime, but one that victimizes everyone in the form of higher costs for goods and services.

Several presentations have been given by unit personnel to a wide range of groups and organizations on what is being done to combat insurance fraud in the state and what they can do to assist in those efforts. Statistics for activities conducted by the Fraud Unit during calendar year 2014 are depicted in the following chart:

OIC Fraud Unit Referral Totals



In addition to the 856 referrals, investigators identified an additional 146 criminal violations during the investigation of the initial referrals. Successful investigations resulting in prosecutions were conducted in numerous counties throughout the state. Prosecutions involved such activity as workers compensation fraud; conventional insurance claimant fraud; staged motor vehicle crashes; fraudulent "slip, trip, and fall" claims against businesses; insurance fraud by means of arson; and embezzlement of policy holder premium funds by insurance industry personnel. Such successful prosecutions were the result of working in cooperation with local and state law enforcement agencies and locally elected prosecutors as well as the two (2) U.S. Attorney Offices. As a result of thorough investigations and well prepared reports, along with efficient case management of referrals, successful prosecutions were realized. The following chart depicts statistical data relevant to investigations, prosecutions and convictions in calendar year 2014:



Health Policy Division

Formation of the Health Policy Division of the West Virginia Offices of the Insurance Commissioner is West Virginia's effort to support aspects of the Health Insurance (Exchange) Marketplace in response to the Patient Protection and Affordable Care Act (PPACA) which was signed to law March 23, 2010.

Beginning with a September 2009 submission of a State Health Access Program (SHAP) grant application for a Health Insurance Marketplace plan in West Virginia, this grant was to be a major component of the state's health reform plans. Awarded by Health Resources and Services Administration (HRSA), the SHAP grant gave the state its initial ability to utilize otherwise unavailable resources for research and concept development.

With the HRSA/SHAP grant as leverage, the state pursued additional funds through the State Planning and Establishment grant (PEG) awarded by the Department of Health and Human Services (HHS) Office of Consumer Information and Insurance Oversight (OCIIO), referred to now as CCIIO². Offering additional support to states, Notices of Funding Availability (NOFA's) were then issued through HHS for funding to perform essential planning and development activities. On behalf of the state, the OIC was awarded Establishment Grant Level 1, these funds are available through 12/31/2015; and, Establishment Grant Level 1 –# 2 these funds were available through 7/8/2015.

Public participation through monthly meetings and conference calls with Stakeholder Groups at the Smith Street Office continues to add public transparency to the private insurance market. Currently, insurance carriers, health care providers, consumer advocates and insurance agents continue to participate in these key informational meetings. Their dedicated efforts remain focused on informing the community about what is developing in the Marketplace. This is achieved by educating groups about what OIC has accomplished through planning and consumer outreach; ongoing review of critical developmental areas where stakeholder input is needed; receiving stakeholder input and gathering public ideas on the marketplace; and, from the knowledge gathered in these meetings, develop, as needed, smaller 'community of interest' groups to further enhance Marketplace plans as guidance from HHS becomes actionable.

FFE Partnership Exchange

In February 2013, WV announced it would become a Partnership state, meaning that the State has chosen to take on the functionalities of Consumer Assistance (through education and outreach) and Plan Management related to the Marketplace.

As a Partnership State, West Virginia consumers will experience 'The Marketplace' as an online portal at www.Healthcare.gov to compare information on available health plan options, enroll in health plans, and receive subsidies, if financially eligible.

Office of Consumer Information and Insurance Oversight (OCIIO) now resides as Center for Consumer Information and

Insurance Oversight (CCIIO) and merged into the overall Centers for Medicare and Medicaid Services (CMS).

U.S. Department of Health and Human Services (HHS) changes the reference from Exchanges to Marketplace, to enrich consumer understanding and appeal of purchasing Health Insurance. Marketplace is used interchangeably with Exchange as a descriptor since January 2013.

Consumer Assistance

The Consumer Assistance function required the state to develop an In-Person Assistance (IPA) program to help individuals with the enrollment process. The IPA/Entity/Navigator is an impartial and free service to consumers. Primarily functioning as community based outreach and education, the substantial focus on consumer assistance is to ensure a smooth and seamless Marketplace experience.

Though the State Purchasing Process a vendor was selected to develop, manage and maintain these service requirements throughout the state through the close of the first open enrollment March 31, 2014. A regional model was utilized to effectively manage and monitor IPA staff in 7 supervisory areas. Each region had 6-9

IPA's managed by 1 supervisor all of which were vetted, hired and trained by the vendor with OIC support in training. The vendor utilized leased office space in 53 of the 55 county WV Department of Health and Human Resource buildings.

The vendor's contract also included the management of entities. Entities were selected through an extensive review process and organizations that met the necessary criteria submitted an application for consideration. Five organizations were selected to receive grant funds to perform in-person assister functions, plus education and outreach activities at schools, libraries, social service agencies, health clinics/hospitals and community centers: WV Bureau of Senior Services State Health Insurance Assistance Program (SHIP), Community Care of WV, Partners in Health Network, WV Primary Care Association and Valley Health.

At the end of the first year enrollment experience, October 7, 2013 through March 31, 2014, the vendor and entity network accommodated over 16,000 personal interactions, which included: Marketplace account creation, eligibility and enrollment processing, inRoads application, managing complaints, initiating education and referral to additional services.

Additional support provided directly to West Virginia through CMS/HHS included Navigators. Through a review and application process at the federal level, various organizations competed for consideration as a State based Navigator. Those selected for the 2014 enrollment process were: TSG Consultants, WVU HAPI Program and Advanced Patient Advocates.

After open enrollment the IPA's were busy helping consumers understand their new coverage, helping consumers enroll because of life events that allowed for Special Enrollment Periods (SEP) and setting up accounts for the next open enrollment.

Through the Stakeholder meetings, a very successful IPA/Entity/Navigator 'communities of interest group' was formed to create a consistent Marketplace message, share information and coordinate scheduling of activities to maximize time and resources to help meet the consumers' needs.

Licensed health insurance agents and brokers may enroll individuals, small employers and employees in coverage through the Marketplace. Federal and state training and certification requirements apply to agents and brokers who enroll or assist consumers in the Marketplace. Agents and brokers are the only assister group that is compensated by an issuer. Agent and broker training will continue to be a priority as IPA/Entity programs closeout after the second open enrollment in 2015.

West Virginia Individual Plan Enrollment 2014

Enrollment 10/1/2013 - 4/15/2014 from CMS

19,856

Standalone Dental Enrollment	3,700
Marketplace Breakdown	
By Gender	$\overline{\mathbf{W}}$
Females	57%
Males	43%
By Age	
<18	5%
18-25	6%
26-34	13%
35-44	15%
45-54	23%
55-64	38%

By Metal Level

Marketplace Enrollment

Bronze	14%
Silver	68%
Gold	17%
Platinum	NA
Catastrophic	<1%

Financial Assistance

Yes	86%
No	14%

Plan Management

When the federal Affordable Care Act was passed in 2010, the National Association of Insurance Commissioners (NAIC) membership and the health industry further collaborated to ensure that the System for Electronic Rate and Form Filing (SERFF) would continue to be the primary filing mechanism for health product filings, including new rate review and Qualified Health Plan (QHP) submissions.

As stated in the Affordable Care Act (ACA) Section 1321(c) (1) (B), beginning January 1, 2014, states must provide consumers who do not have employer-provided insurance the ability to purchase insurance through a marketplace. Significant changes were made to SERFF to facilitate an efficient filing and review process for a health insurance marketplace binder filing(s). The system was effectively used for rate review of Qualified Health Plan submissions for the initial plan year.

West Virginia is a rate review state. The OIC uses the tools available under state law to enforce the provisions of the ACA and the Marketplace.

West Virginia Code §§33-6-8, 33-15-1b & 33-16B-1, is the primary authority for WV to review and recommend Qualified Health Plans (QHPs) for certification is included in the requirement that all insurance policy forms and rates for individual and small group health plans be filed with and approved by the WV Insurance Commissioner prior to such plans being marketed to WV consumers.

WV Code 33-6-9(e) requires the Insurance Commissioner to disapprove a form "if the coverages provided therein are not sufficiently broad to be in the public interest."

The OIC has established a certification "checklist" or set of standards against which the QHP application will be evaluated, and the review of the QHP application will be performed by the Rates and Forms Division, who will reach out to other Divisions within the OIC, e.g. Market Conduct, Consumer Services, and Financial Conditions, as necessary. SERFF will be the primary IT system used to manage all steps in these business processes, including communications (via the "Correspondence" tools) between the OIC and issuers during initial evaluation of and revisions to the plan.

Once the plans are reviewed and approved at the OIC level the plan information is sent to CMS/HHS via transmission from the SERFF binder through the Health Insurance Oversight System (HIOS). CMS/HHS then certifies that the plan meets the criteria as a QHP finalizing in the Marketplace structure of www.healthcare.gov.

For the first and second Marketplace enrollment, WV had only one issuer – Highmark West Virginia – with 11 individual health benefit plans plus four Small Business Health Options Plan (Individual and SHOP actuarial value of Bronze, Silver, and Gold) available in the Marketplace. Individual Marketplace Stand Alone Dental Plans - SADP (actuarial value of High, Low) had 2 carriers, Delta and Dentegra plus an additional SHOP only carrier, Guardian.

Maintaining the Integrity of the Marketplace

The Rates and Forms Division will serve as the central coordinator for review and certification of QHPs and will be responsible for verifying that plans meet all of the certification requirements using a "QHP Certification Checklist". Consistent with existing practices, the Division will review and approve or disapprove QHP rate filings to determine the consistency with statutory requirements that they not be excessive, unjust, or unfairly discriminatory. They will also review and approve or disapprove the QHP policies and related forms consistent with State and Federal statute and regulations and will assure QHP issuers comply with other Exchange-specific requirements. Third-Party Actuarial Services will be used to assist in the analysis of rates and rate change requests.

The Financial Conditions Division is responsible for the licensing, financial monitoring, and financial examination of insurance companies admitted to do business in West Virginia. The Financial Conditions Division is also responsible for the administration of state insurance tax laws. Related to QHP certification, they will assure issuers are licensed, solvent, and in good standing and perform reviews of network adequacy.

The Consumer Services Division (CSD) provides assistance to West Virginia citizens who have questions or problems involving insurance; it is the consumer assistance and investigative arm of the OIC. The CSD will provide information on complaints to Rates and Forms as part of QHP review and certification.

Market Conduct proactively protects West Virginia consumers by identifying non-compliant business practices of regulated entities through examinations and data analysis. The Division will perform analyses of issuers submitting QHP applications to review and identify compliance, complaint, or other regulatory issues.

The Legal Division will provide legal support to other OIC Divisions on an as needed basis.

The Fraud Unit is statutorily empowered to "initiate inquiries and conduct investigations" into any suspected criminal violations of the code related to the business of insurance and to cooperate with other law enforcement and regulatory agencies in the investigation and prosecution of suspected fraud and other criminal violations related to the business of insurance.

The Health Policy Division (HP) is a resource to assist other OIC Divisions in communications with the Federal government, interpretation of Federal statute and regulations, QHP review and certification decisions throughout the process. HP has set up links on the OIC website in response to the ACA (P. L. 111-148) and the Health Care and Education Reconciliation Act (P.L. 111-152), the U.S. Dept. of HHS released Interim Final Regulations, 45C.F.R. 147.136, defining the requirements for internal claims, internal appeals and external review process of health plan issuers. Issuers must be prepared to implement the requirement of Series 95, Series 96 and Series 97 with the respect to health plans issued on or after January 1, 2015. West Virginia addressed this aspect of the regulation with the enactment of WV Code 33-16H-1 et seq. and the subsequent promulgation of WV Code 114-97 (Series 97) which mirrors the "Uniform Health Carrier External Review Model Act" adopted by NAIC. In a letter sent by U.S. Center for Consumer Information and Insurance Oversight (CCIIO), WV meets the Series 97 parallel process standards of NAIC for the external review process that insurers doing business in WV must follow. Further information be found can at http://www.wvinsurance.gov/HealthcareClaimAppealInformation.aspx.

Legal Division

The Legal Division of the West Virginia Offices of the Insurance Commissioner (OIC) performs many functions including providing legal counsel to the Insurance Commissioner and all associated divisions thereof, as well as carrying out many day to day legal responsibilities entrusted to the Insurance Commissioner by the West Virginia Legislature. Responsibilities of the LEGAL DIVISION include:

LEGAL SUPPORT FOR ASSOCIATED DIVISIONS - The Legal Division provides general legal support for all other divisions of the Insurance Commissioner, including all insurance and workers' compensation related regulatory functions. This involves attending meetings with the directors and staff of other divisions, consulting on legal issues relating to activities of other divisions, and assisting with legal interpretations of statutes, case law, etc. as appropriate.

<u>LEGISLATION AND RULES</u> - The Legal Division consults, researches and drafts proposed legislation and legislative rules that are submitted for Legislative approval. Some bills and rules are based on models promulgated by the National Association of Insurance Commissioners ("NAIC") and others are custom drafted. Further, the Legal Division drafts exempt legislative workers' compensation rules that are submitted to the Industrial Council for review and approval.

During the legislative session, Legal Division attorneys attend committee meetings to respond to questions relating to the proposed bills and legislative rules. During the rule-making process, a Legal Division attorneys receive and respond to public comments and staff ensures that all steps in the process are correctly performed.

<u>INFORMATIONAL LETTERS</u> - When the Insurance Commissioner needs to provide information to the public and to regulated entities, an informational letter is drafted by the Legal Division.

Informational letters are issued for many reasons, among them the provision of guidance for compliance with laws or rules, or the introduction of clarity to an area that may be subject to differing legal interpretations.

Other means of dissemination of policy and legal guidance from the Insurance Commissioner may also be drafted in the Legal Division.

<u>ADMINISTRATIVE HEARINGS</u> - The Legal Division is responsible for reviewing and ascertaining need for administrative hearings in First and Third Party Unfair Trade Practice issues or other issues as required by the West Virginia Code. The process is described respectively in WV Code of State R. §114-13-1, *et seq.* (First & Third Party) & §114-76-1, *et seq.* (Third Party supplemental rule).

The Legal Division schedules hearings, engages court reporters and hearing examiners, and provides the venue for hearings relating to consumer complaints that were not resolved in the Insurance Commissioner's Consumer Service Division. The Legal Division also investigates complaints relating to alleged violations of unfair claims settlement practices provisions of the Unfair Trade Practices Act or other alleged violations of the West Virginia Code, and determines whether merit exists to proceed with hearing on the complaint. In addition, the Legal Division attorneys provide general legal support to the Consumer Service Division.

<u>INVESTIGATIONS</u> - The Legal Division investigates complaints dealing with all aspects of insurance compliance contained in Chapters 33 and 23 of the West Virginia Code.

The Legal Division receives referrals from various sources including the public, the insurance industry, and other divisions within the Insurance Commission, relating to possible misconduct by insurance industry representatives, insurance producers, and unauthorized insurers. These allegations are investigated to determine if West Virginia insurance laws or rules have been violated, and if so, the investigation will result in administrative action against the target of the investigation.

<u>ADMINISTRATIVE ACTIONS</u> - At the conclusion of an investigation in which it has been determined that there has been a violation of insurance laws, or when the Insurance Commissioner is informed that an insurer is in hazardous financial condition, the Legal Division files an administrative complaint against insurance companies seeking penalties and/or suspension or revocation of the Certificate of Authority, as appropriate. Administrative complaints may also be filed before the Insurance Commissioner to penalize an unauthorized insurer, or injunctive relief may be sought in Circuit Court to end the illegal operations of these entities.

Administrative action may also be taken against an insurance producer when violations of statutes or rules have been committed.

<u>LICENSURE ACTIONS</u> - The Legal Division assists in license suspensions, revocations and/or fines regarding insurance producers and other licensees including but not limited to insurers that are found to be financially insolvent or found to be in such hazardous financial condition as to render the further transaction of insurance business hazardous to their policyholders or the people of West Virginia.

<u>APPEALS AND LITIGATION</u> - On some occasions, an order entered by the Insurance Commissioner in either a consumer complaint proceeding or other administrative proceeding is appealed.

When this occurs, the Legal Division sends the record of the administrative proceeding to the Kanawha County Circuit Court. If the administrative proceeding was being pursued by the Insurance Commissioner, a Legal Division attorney may appear to defend the actions taken before the Insurance Commissioner. Otherwise, support will be given to outside counsel.

<u>MARKET CONDUCT</u> - The Legal Division houses the Market Conduct Unit that performs market wide research and analysis as well as examines insurance entities regulated by the West Virginia Offices of the Insurance Commissioner.

The market conduct examiners are charged with auditing insurers on a regular basis as well as reacting to developments in the market place with targeted examinations relating to one or more distinct issues. These examinations ensure that insurers are complying with all applicable laws and rules relating to rates, forms, agent appointments and other agent issues, claims handling, policy cancellations and nonrenewals, discrimination, and many others.

MARKET ANALYSIS - The Legal Division's market conduct examiners and other Insurance Commission staff also engage in Market Analysis. This consists generally of gathering large volumes of data from insurers that reveals how the insurer is behaving in our market place, and from that data determining which companies may need further analysis or review. West Virginia cooperates with other states in this process so that any compliance issues are addressed on a country-wide basis.

FRAUD PROSECUTION - The Legal Division has attorneys who directly represent the OIC in regards to prosecution of fraudulent insurance activity or who provide support in an advisory role with other state and federal prosecutors on similar criminal issues.

When called upon to assist as special assistant prosecutors, these attorneys will perform various functions depending upon the level of assistance requested by the local county prosecuting attorney.

REVENUE RECOVERY - The Legal Division houses Revenue Recovery which endeavors to seek compliance with employers who have been in default with the West Virginia Code by either failing to obtain workers' compensation coverage or allowing their coverage to terminate. Revenue Recovery in conjunction with in-house collection and enforcement attorneys may obtain fines, collect monies owed and enjoin companies in non-compliance.

<u>WORKERS' COMPENSATION PRIVATIZATION</u> - The Legal Division has attorneys who support the "Old Fund" as created by privatization legislation in 2005 as well as open market issues. Assistance includes working with claimants and their counsel, defense counsel, third party administrators in all tribunals and courts including West Virginia Circuit Courts, the Office of Judges, the Board of Review and the West Virginia Supreme Court of Appeals. Further, OIC Legal directly consults with the actions of the Attorney General Defense Unit concerning Old Fund claims.

CONSUMER, INDUSTRY and OTHER STAKEHOLDER INQUIRIES - While the Legal Division can generally not give personal legal advice concerning any matter to outside parties, it does endeavor to point inquiries into the appropriate direction where possible or provide analysis for the market as a whole or opines on issues of broad importance.

FREEDOM OF INFORMATION ACT (FOIA) REQUESTS - All FOIA requests are directed to and processed by the Legal Division. Legal Division staff gathers all public records that are responsive to the request and provides it to the person making the request, pursuant to and in compliance with the Act.

Some of the major activities of the Legal Division are discussed in more depth below.

Legislation

The following is a brief synopsis of the significant legislation enacted during the 2014 regular session of the West Virginia Legislature. This information is not to be construed as inclusive of all legislation which may affect the insurance industry or insurance consumer, nor should it be construed as a comprehensive explanation of the bills addressed. Rather, the information provided is intended to highlight the bills significantly affecting the insurance community at large.

Bills

Senate Bill 88 - Relating to Farmers' Mutual Insurance Companies (Effective June 6, 2014) This bill made the statutory lien requirement on insurance proceeds for total loss to real property in favor of a municipality for the cleanup of the property applicable to farmers' mutual fire insurance companies. However, the legislation limits the lien amount imposed against proceeds payable under policies issued by farmers' mutual fire insurance companies to ten percent of the policy limits for loss to the real property, including any coverage for debris removal.

Senate Bill 167 - Authorizing Department of Revenue Promulgate Legislative Rules (Effective June 6, 2014)

This bill authorizes the Insurance Commissioner to promulgate three new legislative rules. W. Va. Code of St. R. §114-95-1, *et seq.*, Utilization Review and Benefit Determination; W. Va. Code of St. R. §114-96-1, *et seq.*, Health Plan Issuer Internal Grievance Procedure; and W. Va. Code of St. R. §114-97-1, *et seq.*, External Review of Issuers' Adverse Health Insurance Determinations.

Senate Bill 427 - Relating to Automobile Insurance Verification (Effective June 6, 2014) This bill updates insurance verification procedures and penalties to reflect the electronic insurance verification program authorized previously by the Legislature. The bill removes the requirement that insurance companies must notify the Division of Motor Vehicles when a policyholder's vehicle insurance has been canceled.

Senate Bill 621 - Relating to Flood Insurance (Effective June 5, 2014)

As set forth in the legislative findings of this bill, the federal Biggert-Waters Flood Insurance Reform Act of 2012 revised the National Flood Insurance Program. The 2012 act resulted in a substantial increase of flood insurance premiums for certain flood insurance policyholders. The bill seeks to provide alternatives to coverage from the National Flood Insurance Program by promoting the availability of flood insurance from private market insurers at potentially lower premium rates. The bill establishes minimum coverage requirements while providing permissible coverage limitations. An insurer must file a plan of operation with the Insurance Commissioner prior to writing flood insurance. The bill also provides the Insurance Commissioner with rate-making and rule-making authority. It should also be noted that on March 21, 2014, President Obama signed the Homeowner Flood Insurance Affordability Act of 2014 into law. This law repealed and modified certain provisions of the Biggert-Waters Flood Insurance Reform Act.

House Bill 4204 - Relating to Property Insurance Cancellation (Effective June 6, 2014)

This bill prohibits the nonrenewal or cancellation of a property insurance coverage policy as a result of certain claims arising from natural causes under certain circumstances. More specifically, the bill mandates that no property insurance policy in force for at least four years may be denied renewal or canceled solely as a result of:

- (1) A single first party property damage claim within the previous thirty-six months and that arose from wind, hail, lightning, wildfire, snow or ice, unless the insurer has evidence that the insured unreasonably failed to maintain the property and that failure to maintain the property contributed to the loss; or
- (2) Two first party property damage claims within the previous twelve months, both of which arose from claims solely due to an event for which a state of emergency is declared for the county in which the insured property is located, unless the insurer has evidence that the insured unreasonably failed to maintain the property and that failure to maintain the property contributed to the loss.

House Bill 4359 - Relating to Managing General Agents of Insurers (Effective May 25, 2014)

This bill provides for the renewal of lapsed managing general agent licenses and sets specific application and renewal fees. The bill directs that a managing general agent license expires on June 30 following issuance, except that a license initially issued in May or June expires on June 30 of the following year.

House Bill 4432 - Adopting Principle Based Reserving for Life Insurance (Effective June 6, 2014)

This bill adopts Principle Based Reserving as the method by which life insurance company reserves are calculated. The National Association of Insurance Commissioners (NAIC) adopted a revised Standard Valuation Law in 2009 which introduced a new method for calculating life insurance policy reserves to more easily adapt requirements for the complexity of life insurance products. This new method is referred to as Principle Based Reserving or PBR. The amendments contained in this bill are based on two NAIC Model Laws. The bill provides for a phase-in of the new reserve calculation method upon adoption of PBR by a supermajority of states (42), representing seventy-five percent of applicable national premiums.

Legislative Rules

Title 114 Legislative Rules

The following Title 114 insurance related legislative rules (authorized for promulgation by Senate Bill 167) became effective in 2014:

114 CSR 95 - Utilization Review and Benefit Determination (Effective July 6, 2014)

This rule establishes standards for the operation of utilization review processes used by health insurers to make benefit coverage determinations. It also applies to any designee of the health carrier that performs utilization review functions on the carrier's behalf. The rule is based upon the National Association of Insurance Commissioners' "Utilization Review Model Act" (Model 73), as amended in 2012. (The Insurance Commissioner issued Informational Letter No. 190 concerning implementation of this rule.)

114 CSR 96 - Health Plan Issuer Internal Grievance Procedure (Effective July 6, 2014)

This rule provides standards for the establishment and maintenance of procedures by health carriers to assure that covered persons have the opportunity for the appropriate resolution of grievances. Except as otherwise specified, this rule applies to all health carriers offering a health benefit plan. The rule is based upon the National Association of Insurance Commissioners' "Health Carrier Grievance Procedure Act" (Model 72), as amended in 2012. (The Insurance Commissioner issued Informational Letter No. 190 concerning implementation of this rule.)

114 CSR 97 - External Review of Issuers' Adverse Health Insurance Determinations (Effective July 6, 2014)

This rule establishes a process for the review of health insurance issuers' adverse coverage decisions by independent review organizations (IROs) approved and assigned by the Insurance Commissioner. It sets forth how covered persons are to be notified of such determinations, how they may institute the external review process, how IROs conduct reviews and announce their decisions, and the effect and reviewability of IRO decisions. (The Insurance Commissioner issued Informational Letter No. 190 concerning implementation of this rule.)

Informational Letters

Four (4) Informational Letters were issued in 2014:

Informational Letter No. 188 - Summary of 2014 Legislation

Informational Letter No. 189 - Unfair Claims Settlement Practices Act, Notice of Necessary Delay Letter(s) and W. Va. Code of State Rules §114-14-1, et seq.

Informational Letter No.190 - W. Va. Code of St. R. 114-95 - Utilization Review & Benefit Determination; W. Va. Code of St. R. 114-96 - Health Plan Issuer Internal Grievance Procedure; W. Va. Code of St. R. 114-97 - External Review of Issuers' Adverse Health Insurance Determination

Informational Letter No. 191 - Hospital Indemnity or Other Fixed Indemnity Policies

Freedom of Information Requests and Responses

One hundred seventy-four (174) requests for information were received and responded to by the Legal Division in accordance with the Freedom of Information Act in 2014.

Emergency Orders

Two (2) emergency orders were issued by the Insurance Commissioner in 2014.

14-EO-01 - Emergency Order - An insurance emergency was declared by the Insurance Commissioner following storms beginning on May 14, 2014 containing high winds, rain and hail throughout the counties of Brooke, Hancock, Marshall and Ohio in the State of West Virginia which caused a significant amount of property damage.

14-EO-02 - Emergency Adjuster Order - An Insurance adjuster emergency was declared by the Insurance Commissioner following storms beginning on May 14, 2014 containing high winds, rain and hail throughout the counties of Brooke, Hancock, Marshall and Ohio in the State of West Virginia which caused a significant amount of property damage.

Litigation

The Insurance Commissioner was a party to or involved in the following civil actions in the year 2014:

<u>State of WV ex rel. Offices of WV Insurance Commissioner v. Pro Industrial Welding Inc.</u> Civil Action No. 14-C-94

<u>State of WV ex rel. Offices of WV Insurance Commissioner v. Admirals Anchor Inc. No. 2.</u> Civil Action No. 14-C-520

<u>State of WV ex rel. Offices of WV Insurance Commissioner v. University Prime Properties LLC.</u> Civil Action No. 14-C-642

<u>State of WV ex rel. Offices of WV Insurance Commissioner v. Sutton Superette LLC.</u> Civil Action No. 14-C-696

<u>State of WV ex rel. Offices of WV Insurance Commissioner v. Superior Stream Cleaning & Sandblasting.</u> Civil Action No. 14-C-706

State of WV ex rel. Offices of WV Insurance Commissioner v. Marlene Larson dba Johns Just a Cut Better Tree Service. Civil Action No. 14-C-735

<u>State of WV ex rel. Offices of WV Insurance Commissioner v. Glendal Castle dba Don's Garage.</u> Civil Action No. 14-C-1001

<u>State of WV ex rel. Offices of WV Insurance Commissioner v. CIS Mechanical Solutions LLC.</u> Civil Action No. 14-C-1005

<u>State of WV ex rel. Offices of WV Insurance Commissioner v. Source Sales LTD.</u> Civil Action No. 14-C-1075

<u>State of WV ex rel. Offices of WV Insurance Commissioner v. Morgan Auto Parts II Inc.</u> Civil Action No. 14-C-1390

<u>State of WV ex rel. Offices of WV Insurance Commissioner v. Johnathan P. Rice CPA.</u> Civil Action No. 14-C-1699

State of WV ex rel. Offices of WV Insurance Commissioner v. Assessments Inc. Civil Action No. 14-C-1663

<u>State of WV ex rel. Offices of WV Insurance Commissioner v. Charleston Renovate.</u> Civil Action No. 14-C-1671

<u>State of WV ex rel. Offices of WV Insurance Commissioner v. Furrs Auto Sales Inc.</u> Civil Action No. 14-C-1687

<u>State of WV ex rel. Offices of WV Insurance Commissioner v. The Little Kanawha Publishing Co. Inc.</u> Civil Action No. 14-C-1975

<u>State of WV ex rel. Offices of WV Insurance Commissioner v. Rapid Delivery Service Inc.</u> Civil Action No. 14-C-2009

<u>State of WV ex rel. Offices of WV Insurance Commissioner v. David Newell dba Planet X Laser Tag.</u> Civil Action No. 14-C-2125

<u>Vincent J. King v. Michael D. Riley, West Virginia Insurance Commissioner; CitiFinancial and Triton Insurance Company.</u> Civil Action No. 13-AA-95

Michael Kostenko, D.O. v. Governor Joseph Anthony Manchin, III, et al. Civil Action No. 08-C-3359

Michael Kostenko, D.O. v. West Virginia Offices of the Insurance Commissioner. Civil Action No. 10-AA-14

Michael Kostenko, D.O. v. West Virginia Offices of the Insurance Commissioner. Civil Action No. 10-MISC-89

Freda Bradley v. West Virginia Insurance Commissioner and Farmers and Mechanics Mutual Insurance Company. Civil Action No. 10-AA-35

<u>Travelers Indemnity Company; Value City Furniture Stores v. West Virginia Offices of the Insurance Commissioner</u>. Civil Action No. 12-AA-33

Robert Slack v. State Farm Insurance Companies; State Farm Fire & Casualty Co.; State of West Virginia; Office of the Insurance Commission; Michael Riley; and Service Master Industries. Civil Action No. 12-C-362

Lloyd Carr v. West Virginia Offices of the Insurance Commissioner. Civil Action No. 13-AA-22

SWVA Inc. v. West Virginia Offices of the Insurance Commissioner. Civil Action No. 13-AA-129

West Virginia Office of Insurance Commissioner in its Capacity as Administrator of the Workers' Compensation Uninsured Employer Fund v. Linda M. Treadway, Individually & as Administratrix of the Estate of Michael D. Cadle, Deceased, et al. Civil Action No. 14-C-778

Referrals Opened

A total of one thousand twenty-five (1,025) referrals were opened by the Regulatory Compliance Unit of the Legal Division in 2014. A referral is an issue referred to the Regulatory Compliance Unit of the Legal Division from various departments and units within the Offices of the Insurance Commissioner (Financial Conditions (FINCON), Rates & Forms, Consumer Services, Office of Inspector General (OIG), Revenue Recovery, Employer Coverage), public as well as outside agencies, including the Division of Labor and State Auditor's Office and other State collaborative actions, which require review and analysis by the Regulatory Compliance Unit prior to determining if it's appropriate to take regulatory action in accordance with the West Virginia Code and/or West Virginia Code of State Rules. Below is a breakdown of the different type referrals with the number received for 2014.

NUMBER OF REFERRALS

TYPE OF REFERRAL

TYPE OF REFERRAL	NUMBER OF REFERRALS
Company	4
Company - Rates & Forms	0
Company - Surplus Lines	1
Company - Unauthorized Agency	0
Company - Fincon - PEO	0
Company - Fincon	18
First Party	73
First Party - Rate & Form	0
General Inquiries	2
Market Conduct - Analysis	17
Market Conduct - Class Action	16
Market Conduct - Continuum	1
Market Conduct - External Review Application	1
Market Conduct - Multi State Collaborative - National	2
Market Conduct - Multi State Collaborative - National - Life Settlement	4
Market Conduct - Multi State Collaborative - National Advisory	4
Market Conduct - Self Insured	21
Market Conduct - Specialized	5
Market Conduct - Statutory	2
Market Conduct - Targeted	0
Market Conduct - Third Party	0
Other Litigation - Complaint	1
Other Litigation - Other Litigation	1
Other Litigation - Subpoenas	0
Other Litigation - Third Party	1
Other Litigation - Workers' Compensation	0
Producer Licensing - Administrative Action	121
Producer Licensing - Application	95
Producer Licensing - Clearance	69
Producer Licensing - Unauthorized Agent	0
Third Party	150
WCC Compliance - 85 CSR 8 6.6(b) - Private Carrier	0
Audit Appeal	
WCC Compliance - Collection	35
WCC Compliance - Contempt	4
WCC Compliance - General Referral	14
WCC Compliance - Failure to Timely Act	58
WCC Compliance - Fine Reductions	21
WCC Compliance - Investigation	0
WCC Compliance - Injunctions	63
WCC Compliance - Postings	221
WCC Compliance - Self Insured	0
WCC Compliance - UEF Issues	0
WCC Compliance - Writs & Suggestions	0
Total	1,025

Administrative Proceeding Cases Opened

A total of three hundred four (304) administrative proceeding cases were opened by the Regulatory Compliance Unit of the Legal Division in 2014. An administrative proceeding is a case in which an action is being taken. Below is a breakdown of the different type of administrative proceedings with the number opened for 2014.

TYPE OF REFERRAL	# CASES OPENED
Administrative Proceeding - Producer Licensing	30
Administrative Proceeding - First Party	29
Administrative Proceeding - Fincon	12
Administrative Proceeding - Failure to Timely Act	58
Administrative Proceeding - General Referral	1
Administrative Proceeding - Market Conduct	3
Administrative Proceeding - Market Conduct - Self Insured	21
Administrative Proceeding - Company	0
Administrative Proceeding - Company - Rates & Forms	0
Administrative Proceeding - Third Party	150
Total	304

Administrative Proceeding Cases Closed

A total of three hundred eleven (311) administrative proceeding cases were closed by the Regulatory Compliance Unit of the Legal Division in 2014. Below is a breakdown of the different type of administrative proceedings with the number closed for 2014.

TYPE OF REFERRAL	# CASES CLOSED
Administrative Proceeding - Producer Licensing	38
Administrative Proceeding - First Party	40
Administrative Proceeding - Company	1
Administrative Proceeding - Fincon	16
Administrative Proceeding - Failure to Timely Act	39
Administrative Proceeding - Market Conduct	4
Administrative Proceeding - Market Conduct - Self Insured	14
Administrative Proceeding - Third Party	159
Total	311

Hearings

A total of forty-eight (48) hearings were held in 2014. Below is a breakdown of the different types of hearings held in 2014. The WC Contempt and WC Injunction hearings were held in Circuit Court.

TYPE OF HEARINGS	# HEARINGS SCHEDULED	# HEARINGS HELD
Appeal - Third Party	0	0
Company	0	0
Fincon	8	2
First Party	68	12
Producer Licensing	18	13
Third Party	48	13
Third Party - Initial	142	0
Third Party - Out of County	30	0
WC Contempt	7	3
WC Injunction	18	5
Total	339	48

Investigations Opened

A total of six hundred and seventy-two (672) investigations on all matters were opened by the Regulatory Compliance Unit of the Legal Division in 2014. Below is a breakdown of the different types of investigations opened during 2014.

TYPE OF INVESTIGATIONS	# CASES OPENED
Producer Licensing	280
Company	11
First Party	1
General Referral	1
Special Investigations	0
Third Party	149
WC Contempt	4
WC General Referral	14
WC Posting	212
Total	672

Investigations Closed

A total of five hundred eighty-two (582) investigations on all matters were closed by the Regulatory Compliance Unit of the Legal Division in 2014. Below is a breakdown of the different types of investigations closed during 2014.

TYPE OF INVESTIGATIONS	# CASES CLOSED
Producer Licensing	209
Company	9
First Party	2
General Referral	3
Third Party	158
WC Contempt	5
WC General Referral	6
WC Posting	190
Total	582

Postings

Two hundred twenty-one (221) posting requests with regard to employers that failed to maintain mandatory workers' compensation coverage were referred to the Regulatory Compliance Unit of the Legal Division in 2014. One hundred thirty-eight (138) non-compliant employers were posted and/or handled by the Regulatory Compliance Unit. Fifty-eight (58) postings were attempted but could not be completed due to various reasons, e.g. employer was no longer in business, employer was no longer at the address on file, etc. The remainder were employers that were brought into compliance or whose accounts were otherwise resolved.

Orders and Collaborative Actions

A total of one hundred forty-two (142) orders were prepared by the Regulatory Compliance Unit (RCU) of the Legal Division in 2014 and eight (8) collaborative actions were entered into as a result of market conduct actions concerning issues with multistate insurers in 2014. Below is a breakdown of the types of orders prepared by the RCU, collaborative actions and fine and restitution amounts for 2014.

TYPE OF CASE	FINAL ORDERS PREPARED	COLLABORATIVE ACTION	FINE AMOUNT	RESTITUTION AMOUNT
Company	0		\$0.00	\$0.00
Company - Rates & Forms	0		\$0.00	\$0.00
Company - Fincon	12		\$0.00	\$0.00
First Party	12		\$0.00	\$0.00
Market Conduct -Multi State Collaborative Action	0	8	\$0.00	\$141,588.70
Market Conduct - Statutory	3	0	\$40,000.00	\$17,222.00
Market Conduct - Third Party	1		\$12,000.00	\$0.00
Market Conduct - Self Insured	17		\$6,500.00	\$0.00
Producer Licensing	24		\$13,100.00	\$0.00
Third Party	15		\$0.00	\$0.00
WCC Compliance - Contempt	0		\$0.00	\$0.00
WCC - Failure to Timely Act	53		\$13,500.00	\$0.00
WCC Compliance - Injunctions	5		\$30,805.60	\$0.00
Total	142	8	\$115,905.60	\$158,810.70

Dispositions of Cases

A total of one hundred ninety-eight (198) cases were closed by the Regulatory Compliance Unit of the Legal Division in 2014. A disposition is the outcome of the case. The information below reflects the number of each type of case, the specific issue and the number for that issue.

TYPE OF CASE	CLOSED COUNT
FINCON - COA Revoked	4
FINCON COA - Suspended	2
AGENT LICENSING - Revoked	23
AGENT LICENSING - Suspended	0
FINCON - Final Report Adopted	5
MARKET CONDUCT - Final Report Adopted	21
WC POSTINGS - Posted	138
WC INJUNCTIONS - Injunctions Granted	5
WC CONTEMPT - Contempt Granted	0
Total	198

Disciplinary Actions

Individual Insurance Producers-

During the year 2014, Thirteen Thousand One Hundred Dollars (\$13,100.00) in penalties were assessed as a result of disciplinary actions taken against individual insurance producers for violation of and in accordance with W. Va. Code §33-12-12(a)(1), Not being licensed as a resident and in good standing in his or her home state; §33-12-12(d), Failure to file a change of address and provide certification from the new resident state within thirty days of the change of legal residence; §33-12-12(e), Failure to notify the Insurance Commissioner when the insurance department of the nonresident insurance producer's resident state suspends, terminates, or revokes the producer's insurance license in that state, and returning the West Virginia nonresident license; §33-12-24(b)(1), Providing incorrect, misleading, incomplete or materially untrue information in the license application; §33-12-24(b)(2), Violating any insurance laws, or violating any regulation, subpoena or order of the Insurance Commissioner or of another state's Insurance Commissioner; §33-12-24(b)(3), Obtaining or attempting to obtain a license through misrepresentation or fraud; §33-12-24(b)(4), Improperly withholding, misappropriating or converting any moneys or properties received in the course of doing insurance business; §33-12-24(b)(5), Intentionally misrepresenting the terms of an actual or proposed insurance contract or application for insurance; §33-12-24(b)(6), Having been convicted of or pleaded nolo contendere to any felony; §33-12-24(b)(7), Having been convicted of or pleaded nolo contendere to a misdemeanor in connection with his or her activities as an agent, solicitor, or excess line broker; §33-12-24(b)(8), Having admitted or been found to have committed any insurance unfair trade practice or fraud; §33-12-24(b)(9), Using fraudulent, coercive, or dishonest practices, or demonstrating incompetence, untrustworthiness or financial irresponsibility in the conduct of business in this state or elsewhere; §33-12-24(b)(10), Having an insurance producer license, solicitor license, excess line broker license or its equivalent, denied, suspended or revoked in any other state, province, district or territory; §33-12-24(b)(11), Forging another's name to an application for insurance or to any document related to an insurance transaction or fraudulently procured a forged signature to an insurance application or any other document, knowing the signature to be forged; §33-12-34(a), Failure to report to the insurance commissioner any administrative action taken against the producer in another jurisdiction or by another governmental agency in this state within thirty days of the final disposition of the matter; and §33-12-34(b), Failure to report to the Insurance Commissioner any criminal prosecution of the producer taken in any jurisdiction within thirty days of the initial pretrial hearing date.

The licenses of twenty-three (23) individual insurance producers were revoked in 2014 for violation of W. Va. Code §33-12-12(a)(1), Not being licensed as a resident and in good standing in his or her home state; §33-12-12(d), Failure to file a change of address and provide certification from the new resident state within thirty days of the change of legal residence; §33-12-12(e), Failure to notify the Insurance Commissioner when the insurance department of the nonresident insurance producer's resident state suspends, terminates, or revokes the producer's insurance license in that state, and returning the West Virginia nonresident license; §33-12-24(b)(1), Providing incorrect, misleading, incomplete or materially untrue information in the license application; §33-12-24(b)(2), Violating any insurance laws, or violating any regulation, subpoena or order of the Insurance Commissioner or of another state's Insurance Commissioner; §33-12-24(b)(3), Obtaining or attempting to obtain a license through misrepresentation or fraud; §33-12-24(b)(4), Improperly withholding, misappropriating or converting any moneys or properties received in the course of doing insurance business; §33-12-24(b)(5), Intentionally misrepresenting the terms of an actual or proposed insurance contract or application for insurance; §33-12-24(b)(6), Having been convicted of or pleaded nolo contendere to any felony; §33-12-24(b)(7), Having been convicted of or pleaded nolo contendere to a misdemeanor in connection with his or her activities as an agent, solicitor, or excess line broker; §33-12-24(b)(8), Having admitted or been found to have committed any insurance unfair trade practice or fraud; §33-12-24(b)(9), Using fraudulent, coercive, or dishonest practices, or demonstrating incompetence, untrustworthiness or financial irresponsibility in the conduct of business in this state or elsewhere; §33-12-24(b)(10), Having an insurance producer license, solicitor license, excess line broker license or its equivalent, denied, suspended or revoked in any other state, province, district or territory; §33-12-24(b)(11), Forging another's name to an application for insurance or to any document related to an insurance transaction or fraudulently procured a forged signature to an insurance application or any other document, knowing the signature to be forged; §33-12-34(a), Failure to report to the insurance commissioner any administrative action taken against the producer in another jurisdiction or by another governmental agency in this state within thirty days of the final disposition of the matter; and §33-12-34(b), Failure to report to the Insurance Commissioner any criminal prosecution of the producer taken in any jurisdiction within thirty days of the initial pretrial hearing date.

Insurers-

During the year 2014, Thirteen Thousand Five Hundred Dollars (\$13,500.00) in penalties were assessed as a result of disciplinary actions taken against insurers for violation of W. Va. Code of State Rules §85-1-10.1, Failure to rule on claims based upon injuries and occupational diseases other than occupational pneumoconiosis that are properly executed and filed on prescribed forms with the responsible party within fifteen (15) working days from the receipt of all required information by the responsible party; W. Va. Code of State Rules §85-1-10.5.a, Failure to act on a permanent disability evaluation report received from a physician to whom the responsible party referred a claimant in a claim for injuries and occupational diseases other than occupational pneumoconiosis within thirty (30) working days of receipt by the responsible party of the report; W. Va. Code of State Rules §85-1-10.5.b, Failure to make a referral of a claimant to a physician for examination and evaluation in response to a request by or on behalf of the claimant for consideration of a permanent disability award in a claim for injuries and occupational diseases other than occupational pneumoconiosis within thirty (30) working days from the date the request was received by the responsible party; W. Va. Code of State Rules §85-1-10.7, Failure to comply with all orders of the Office of Judges and the Board of Review and all mandates of the West Virginia Supreme Court of Appeals within thirty (30) days after the date of receipt, unless the responsible party is required to act sooner under the terms of the order or mandate or the order or mandate is subject to a lawfully ordered stay; and for failure to timely act in accordance with W. Va. Code §23-4-7(a); 23-4-8(a) and 23-5-1(b)(1).

During the year 2014, Six Thousand Five Hundred Dollars (\$6,500.00) in penalties were assessed as a result of Self-Insured Compliance Audits conducted in accordance with W. Va. Code §§33-2-9; 23-2C-22; 33-2-21 and W. Va. Code of State Rules §85-18-1, *et seq*; and Fifty-Two Thousand Dollars (\$52,000.00) in penalties were assessed as a result of violations discovered during market conduct examinations conducted in accordance with W. Va. Code §33-2-9.

The certificates of authority of two (2) insurers were suspended in 2014 under the provisions of W. Va. Code §33-3-10(b), Insurer no longer meets the requirements for the license originally granted, because of deficiency of assets or otherwise; §33-3-11(a)(4), Found by the commissioner to be in a financial condition such as to render the further transaction of insurance business hazardous to its policyholders or the people of West Virginia; and §33-34-3a(a), Failure of either singly or in combination of two of more hazardous financial conditions.

The certificates of authority of four (4) insurers were revoked in 2014 for violation of W. Va. Code §33-3-10(b); Insurer no longer meets the requirements for the license originally granted, because of deficiency of assets or otherwise; §33-3-11(a)(4), Found by the commissioner to be in an unsound condition or in such condition as to render its further transaction of insurance in West Virginia hazardous to its policyholders or the people of West Virginia; §33-3-11(a)(8), Failure to pay when due to the State of West Virginia any taxes, fees, charges or penalties required by Chapter 33 of the WV Code; and §33-34-3a(a), Failure of either singly or in combination of two of more hazardous financial conditions.

Appeals Opened

A total of one (1) appeal cases were opened by the Regulatory Compliance Unit of the Legal Division in 2014. Below is a breakdown of the different type of appeals with the number opened for 2014.

APPEALS	NUMBER OF APPEALS
Third Party	1
Total	1

Self-Insured Employers

The Legal Division is in charge of overseeing and monitoring employers who have been approved in accordance with W. Va. Code §23-2-9 to self-insure their workers' compensation risk.

Bankruptcies - The bankruptcies of four (4) self-insured employers were monitored by the Legal Division in 2014.

Workers' Compensation Subrogation

Workers' Compensation Subrogation Liens -- With respect to workers who suffered compensable injuries prior to July 1, 2005, resulting from the negligence of third parties, W. Va. Code §23-2A-1 creates subrogation liens in favor of the Insurance Commissioner against any amounts recovered by these workers from such third parties to the extent of medical benefits paid by the Old Fund. The statute required that workers or their attorneys inform the OIC when such third-party actions result in recoveries. In 2014, the OIC opened thirty-seven (37) such subrogation cases, closed twenty-eight (28) cases and collected One Hundred One Thousand Five Hundred Fifty-Two Dollars and Sixty-Nine Cents (\$101,552.69) from settlements or awards.

Permanent Total Disability Review Board

The Permanent Total Disability Review Board ("PTDRB") reviews claims of injured workers to determine whether the worker has met the threshold for permanent and total disability. Once the PTDRB determines a claimant has met the appropriate statutory thresholds for a permanent total disability ("PTD") award, the Board will evaluate the case to determine whether the injured worker has rehabilitation potential to return to the workforce or if the worker should receive a PTD award. The Board is staffed with three medical physicians, and two vocational rehabilitation experts.

The PTDRB meets on a monthly basis. For calendar year 2014, the PTDRB recommended granting Nineteen (19) PTD awards, and denying fourteen (14) PTD requests. The PTDRB tabled Four (4) applications for PTD awards for further consideration of additional evidence/information. Four (4) PTD claims were remanded to the PTDRB from judicial entities (the Workers' Compensation Office of Judges, the Workers' Compensation Board of Review or the Supreme Court of Appeals of West Virginia) for consideration. One (1) PTD request was settled by the parties (thus, removing the issue from the PTDRB).

Market Conduct

Four (4) "Agreed Orders Adopting Reports of Market Conduct Examination, Directing Corrective Action and Assessing Penalties" were entered by the Insurance Commissioner in 2014 as a result of market conduct examinations conducted in accordance with W. Va. Code §33-2-9. Penalties totaling \$52,000.00 were assessed as a result of violations discovered during these market conduct examinations and \$17,222.00 in restitution to West Virginia policyholders. In addition to the aforementioned examinations the Market Conduct Unit also oversaw one (1) informal regulatory intervention that resulted in \$94,937.90.

West Virginia also participated in eight (8) multi-state collaborative actions which resulted in \$141,588.70 in penalties and other assessments.

The unit conducted fifty-eight (58) level one and twenty-seven (27) level two analyses on licensed companies concerning compliance with the West Virginia Code and the West Virginia Code of State Rules.

The OIC received a total of four hundred forty-eight (448) market conduct annual statements per National Association of Insurance Commissioners' ("NAIC") guidelines, further broken down by the following lines of business: Private Passenger Auto, 82 filings; Homeowners, 71 filings; Life, 192 filings and Annuity, 103 filings.

The Market Conduct Unit completed seventeen (17) comprehensive compliance audits on employers which are self-insured for workers' compensation resulting in penalties totaling \$6,500.00.

The following professional designations were earned by Market Conduct Personnel in 2014:

One (1) Certified Insurance examiner (CIE)

One (1) Accredited Insurance Examiner (AIE)

One (1) Certified Workers' Compensation Professional (CWCP)

Two (2) Advanced Market Conduct Management (AMCM)

Revenue Recovery Division

Revenue Recovery is responsible for the collection of all monies due to the Old Fund, collection of fines imposed on employers when the workers' compensation coverage has been cancelled and collection from the employer monies due to the Uninsured Employer's Fund for workers' compensation claim the state may pay on behalf of an uninsured employer. The unit contacts employers who have defaulted on their workers' compensation premium payments, and takes action against employers who do not pay. Those actions include placement of employers on the Employer Violator System (EVS) and the Defaulted Employer Database, and the filing of liens against companies, owners and officers. The Division will seek injunctions to close the business of an employer who fails to pay for workers' compensation insurance, as well as make determinations on whether an employer was out of business or did not have employees when the workers' compensation coverage was cancelled. They work in conjunction with other state agencies to request license revocation of any state issued license of certificates that the non-paying employer may have. This Division works closely with the Insurance Commission's Regulatory Compliance Division and with the Employer Coverage Division to verify employers who are operating without workers' compensation insurance coverage.

Cash Receipts

This includes collections from the Workers' Compensation Old Fund and the Uninsured Employers' Fund.

January	\$71,461.84
February	\$54,117.76
March	\$73,044.08
April	\$92,557.58
May	\$56,295.42
June	\$165,530.10
July	\$81,868.20
August	\$68,301.12
September	\$59,525.26
October	\$68,951.69
November	\$67,180.03
December	\$63,081.24
2014 Total	\$921,914.32

Default Notifications and Employer Contact

The Division sends letters of notification to all employers that are reported as being in default by not maintaining statutorily mandatory workers' compensation insurance. In 2014, there were more than 2,200 letter notices sent to employers that were reported as uninsured. There were 15,257 contacts both by telephone and in-person between Revenue Recovery and the uninsured employer. For calendar year 2014, four (4) Rule 11 hearings were scheduled.

Employer Violator System (EVS)

The Division reviews all employers reported to not have mandatory workers' compensation insurance and places the employer and the officers of the business on the listing. This electronic report allows other state agencies to search for and identify an employer that may apply for other state licensure or permits. If the employer is on EVS, other agencies may not grant licensure or permits until the default is cured and the business is appropriately insured. In 2014, there were 34,212 accounts listed on EVS.

Liens, Injunctions, and Regulatory Compliance

The Division prepared and mailed 1,113 liens to the county clerk of West Virginia Counties in 2014. The liens were placed on the business as well as the officers or the members of the business as listed on the West Virginia Secretary of State website. During the same timeframe, 368 lien releases were prepared and mailed to the county clerk offices. The liens would be placed due to the employer not working with the Division to cure the default and the lien releases were performed at the time the default was cured.

OIC/ATTORNEY GENERAL CLAIM DEFENSE UNIT LITIGATION

As defined in W. Va. Code §23-2C-2(m) - "Old Fund liabilities" mean all claims payment obligations (indemnity and medical expenses), related liabilities and appropriate administrative expenses necessary for the administration of all claims, actual and incurred but not reported, for any claim with a date of injury or last exposure on or before the thirtieth day of June, two thousand five: *Provided*, That Old Fund liabilities include all claims payments for any claim, regardless of date of injury or last exposure, through the thirty-first day of December, two thousand five: *Provided*, *however*, That Old Fund liabilities include all claims with dates of injuries or last exposure prior to the first day of July, two thousand four, for bankrupt self-insured employers that had defaulted on their claims obligations which have been recognized by the commission in its actuarially determined liability number as of the thirtieth day of June, two thousand five.

As stated in W. Va. CSR §85-19-4.1 - The Commissioner shall maintain the Self-insured Employer Security Pool established pursuant to W. Va. Code §§23-2-9(e) and 23-2C-2(q) to make payments for bankrupt and default self-insured employers for claims with dates of injury prior to July 1, 2004.

As stated in W. Va. CSR §85-19-4.2 - The Commissioner shall maintain the Self-insured Employer Guaranty Pool established pursuant to W. Va. Code §§23-2-9(e) and 23-2C-2(p) to make payments for bankrupt and default self-insured employers for claims with dates of injury on or after July 1, 2004.

Two hundred forty-one (241) claims were opened in 2014. Below is a breakdown of the types of claims that were opened in 2014.

CLAIMS OPENED IN 2014

PROTEST TYPE	# CLAIMS OPENED
(2) TRMNT	1
104 WKS & DEP BEN	2
ADD'L OP PPD	1
ADD'L PPD	2
APPROVED TRMNT	1
AUTH TRMNT	2
BILLING	2
CLAIM REJECTED	1
COMPENSABILITY	3
COMPLAINT TO OIC	1
DEATH BENEFITS	31
MEDS	18
MEDS & TRMNT	1
OP NON-MEDICAL	11
OP PPD	22
OVERPAYMENT	2
PPD	7
PPD & PTD	1

PROTEST TYPE	# CLAIMS OPENED
PTD ENTITLEMENT	1
PTD ONSET DATE	1
PTD THRESHOLD	3
R/O FOR TRMNT	1
R/O PPD	5
R/O PTD	1
R/O TTD	2
REJECTION OF CLAIM	2
TRAVEL CHARGES	1
TRMENT	106
TRMNT & R/O TTD	1
TRMNT & TRAVEL	1
TRMNT AUTH	2
TRMNT X 2	2
W/HELD TRMNT	1
WEAN/TAPER	2
Total	241

Three hundred twenty-nine (329) claims were closed in 2014. Below is a breakdown of the types of claims that were closed in 2014.

CLAIMS CLOSED IN 2014

PROTEST TYPE	#CLAIMS CLOSED
104 WEEKS	1
COMP	1
DEP. BEN. TERMINATION	1
FATAL - NOT OP	40
HEARING LOSS	4
ONSET DATE ONLY	2
OP - LIVING	27
OP - NON-MEDICAL	11
OTHER	6
PPD	25
PTD	14
PTD THRESHOLD ISSUE	11
R/O PPD	10
R/O PTD	3
R/O TTD	6
RISK POOL CLAIM	7
SECONDARY CONDITION	4
TREATMENT	77
TX ISSUE	70
UEF ELIGIBILITY	8
MISC	1
Total	329

There are currently two hundred twenty (220) active claims at the Office of Judges level.

Forty-six (46) appeals were received by the Board of Review in 2014. Below is a breakdown of the types of appeals received by the Board of Review in 2014.

APPEALS TO BOARD OF REVIEW IN 2014

PROTEST TYPE	#APPEALS TO BOR
COMP	1
DEP. BEN. TERMINATION	1
FATAL - NOT OP	4
HEARING LOSS	1
OP - LIVING	1
OTHER	1
PPD	4
PTD	4
PTD THRESHOLD ISSUE	2
R/O PPD	2
RISK POOL CLAIM	1
TREATMENT	16
TX ISSUE	6
UEF ELIGIBILITY	2
Total	46

Thirty-four (34) active cases are currently at the Board of Review. Below is a breakdown of the active cases that are currently at the Board of Review.

ACTIVE CASES CURRENTLY AT THE BOARD OF REVIEW

PROTEST TYPE	# ACTIVE CASES AT BOR
FATAL - NOT OP	2
FATAL - OP	1
OP - LIVING	1
PPD	2
PTD	1
PTD THRESHOLD ISSUE	1
R/O PPD	3
R/O PTD	1
RISK POOL CLAIM	1
TREATMENT	5
TX ISSUE	12
UEF ELIGIBILITY	4
Total	34

Thirty-eight (38) active claims are currently at the Supreme Court. Below is a breakdown of the types of active claims that are currently at the Supreme Court.

ACTIVE CLAIMS CURRENTLY AT THE SUPREME COURT

PROTEST TYPE	#ACTIVE CLAIMS AT SCT
FATAL - NOT OP	5
OP - NON-MEDICAL	1
PPD	1
PTD	4
PTD THRESHOLD ISSUE	1
R/O PPD	6
R/O PTD	1
R/O TTD	1
TREATMENT	10
TX ISSUE	8
Total	38

Office of Judges (West Virginia Workers' Compensation)

The primary responsibility of the Office of Judges is to process initial appeals, commonly referred to as "protests" from workers' compensation claim management decisions made by insurers or their agents. Jurisdiction of the Office of Judges commenced on July 1, 1991. Early in the history of the office, the sole responsibility was to perform judicial review of actions of the Administrative Agency, the Workers' Compensation Division. Since privatization of the workers' compensation market in 2005, the Office of Judges reviews claim management decisions from private insurance carriers, self-insured employers, as well as claim management decisions from the third party administrators, which administer the legacy claims of the former Workers' Compensation Commission. Our goal is to resolve these protests in a fair, efficient and timely manner.

The Office of Judges currently employs fifty-six employees, including twelve Administrative Law Judges. The operation is housed in two locations including Charleston and Beckley. Additionally, evidentiary hearings are conducted in seven venues across the State, including Charleston, Beckley, Fairmont, Parkersburg, Wheeling, Elkins and Charles Town.

The issues in litigation traditionally arise under Chapter 23 of the West Virginia Code, as well as Workers' Compensation Rules found in Title 85 of the Code of State Regulations. The Office of Judges is governed by procedural rules found in 93 CSR 1, Litigation of Protests, and 93 CSR 2, Time Standard Rules. Pursuant to rule, the Office of Judges establishes a deadline for the filing of evidence by the parties. After all parties have been allowed an opportunity to submit evidence and argument to the Office of Judges, a written decision is issued by an Administrative Law Judge. Decisions from the Office of Judges may be appealed to the Workers' Compensation Board of Review.

In addition to traditional workers' compensation appeals, the Office of Judges also conducts hearings or review of other legal matter, including the following:

Failure to Timely Act or Rule on a Claim Request: W.Va. Code §23-4-1c(a)(3) provides a process by which claimants may seek review by the Office of Judges when a self-insured employer, or any private insurance carrier, fails to timely rule or act upon any request or motion in a workers' compensation claim. Award of Attorney Fees for Unreasonable Denial of Benefits by the Insurance Carrier: W.Va. Code §23-2C-21(c) provides that the Office of Judges may order a self-insured employer, or any private insurance carrier, to pay reasonable attorney fees and expenses to claimants when the Office of Judges determines that the original denial of a claim or treatment request was unreasonable.

Award of Claimant's Attorney Fees and Expenses: W.Va. Code §23-5-16(c) provides that an attorney's fee for successful recovery of denied medical benefits may be charged or received by an attorney, and paid by the private carrier or self-insured employer for a claimant or dependent.

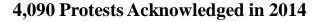
Unconscionable Settlement Review: In accordance with the provisions of W.Va. Code §23-5-7, the Insurance Commissioner may review any workers' compensation settlement entered into between an unrepresented claimant and their responsible insurance carrier and may declare any such settlement void if the Insurance Commissioner determines the settlement to be unconscionable pursuant to criteria set forth in 85 CSR 12. The Office of Judges has been designated as the entity to review requests for settlement review by the OIC.

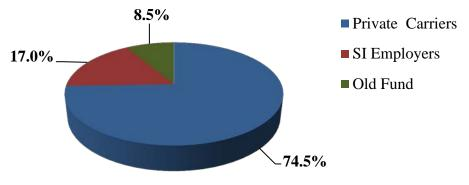
Workers' Compensation Default List: An employer in default of payment of workers' compensation premiums may be liable to the Offices of the Insurance Commissioner ("OIC") for all medical and indemnity payments, administrative expenses, attorney fees and interest. The employer will remain on the default list until all payments are current and can be fined up to \$10,000.00. The Office of Judges has been designated as the entity to review final decisions by the OIC regarding placement of an employer on the Workers' Compensation Default List. Review by the Office of Judges must be conducted in accordance with the West Virginia Administrative Procedures Act.

WV Health Care Authority: Pursuant to Executive Order No. 3-99, the Office of Judges is designated as the entity to review final decisions of the West Virginia Health Care Authority with regard to their final written decisions on matters relative to certificates of need for new institutional health services and to rate setting of hospitals pursuant to W.Va. Code §16-2D-1, et. Seq. and §16-29B-1, et. seq. The review is conducted in accordance with the West Virginia Administrative Procedures Act.

Protests Acknowledged

In calendar year 2014, the Office of Judges acknowledged 4,090 protests. The breakdown of protests is as follows: 3,048 protests from private carrier market, 694 protests from the self-insured market and 348 protests arising from the Old Fund.





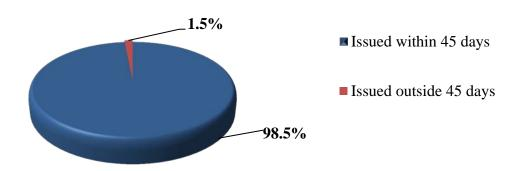
Time Standard Compliance

Pursuant to regulation, the Office of Judges is required to process protests in a timely manner in order that the parties to litigation may receive decisions without unreasonable delay. Additionally, on an annual basis, the Office of Judges is required to report on "the degree of compliance" with the time limitations set forth in the Rule. The following statistical analysis reflects the performance of the Office of Judges for calendar year 2014.

A. <u>93 CSR 2 §4 Motions</u>

The Rule requires the Office of Judges to act upon a motion "within 45 days of the date of submission" of the motion or on the date of the final decision, whichever is earlier. Of the 9,344 written motions ruled upon in the 2014 calendar year, 98.5% were issued in compliance with the time standard.

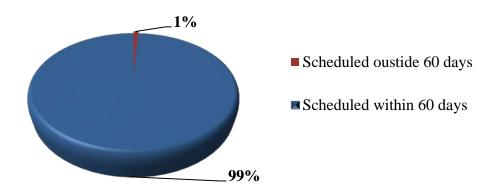
Motion Compliance - 93 CSR 2 §4



B. <u>93 CSR 2 §5 Hearings</u>

The Rule requires the Office of Judges to schedule a hearing "within 60 days from the receipt of the request for hearing." Of the 570* hearings scheduled from motions in calendar year 2014, 99% were scheduled in compliance with the time standard.

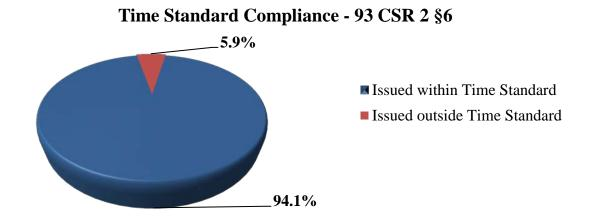
Hearings Compliance - 93 CSR 2 §5



*The Office of Judges scheduled a total of 882 hearings in calendar year 2014 including 263 OP Board and 5 final PTD which are automatically set at expiration of the parties' time frames. Additionally, 44 hearings were scheduled at the request of an Administrative Law Judge.

C. 93 CSR 2 §6 Time Standards

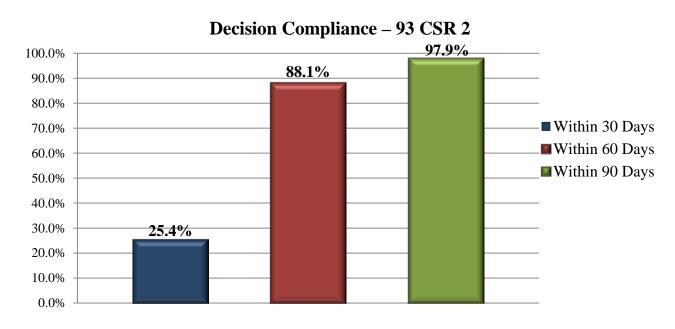
The Rule requires the Office of Judges to issue a final decision within various time limits depending upon the issue involved (measuring time from the date of receipt of the protest to issuance of the decision). Pursuant to 93 CSR 2 §3.1, the percentage of final decisions that must be at or under the applicable time standards as provided in 93 SCR 2 §6 is 80%. The Office of Judges issued **94.1%** of its decisions within the time standard.



Rule requires 80% of decisions to be issued within time standard.

D. 93 CSR 2 §7 Issuance of Decisions

The Rule requires the Office of Judges to issue 60% of its decisions within 30 days of the Order to Submit; 80% of its decisions within 60 days of the Order to Submit; and 100% of its decisions within 90 days of the Order to Submit. Of the 2,855 decisions issued in the past calendar year, 25.4% were issued in less than 30 days, 88.1% were issued within 60 days and 97.9% were issued within 90 days of the Order to Submit.



Rates and Forms Division

The Rates and Forms Division reviews rate, rule, form and advertising filings (proposals) submitted by licensed insurance companies for use in West Virginia insurance markets. All personal lines, property and casualty product filings (such as auto, workers' compensation and homeowners insurance) as well as all accident and sickness products (such as health insurance and long term care) must receive proper approval from the division before using the newly proposed forms and rates in our State. Similarly, all commercial lines, property and casualty product filings (such as commercial auto or business owners policy) and all accident sickness group association filings are also reviewed by the division within 30 days of the receipt of a filing and may be disapproved by the division, although those products do not require approval prior to use in our marketplace.

2014 Filing Summary

P&C	Jan	Feb	Mar	Apr	May	June	Jul	Aug	Sept	Oct	Nov	Dec	Total
Received	253	206	275	328	313	287	340	329	298	318	250	261	3,458
Acknowledged	27	13	21	13	14	14	9	20	21	15	14	11	192
Approved	273	217	235	336	294	278	319	340	245	335	237	261	3,370
Disapproved	1	1	0	1	0	0	1	0	2	1	1	1	9
Withdrawn	3	1	5	4	2	3	1	1	6	2	3	3	34
Total	304	232	261	354	310	295	330	361	274	355	255	276	3,605

L&H	Jan	Feb	Mar	Apr	May	June	Jul	Aug	Sept	Oct	Nov	Dec	Total
Received	232	290	243	233	314	313	235	235	232	281	206	276	3,090
Acknowledged	45	51	67	22	73	30	91	11	14	11	20	44	479
Approved	144	111	115	109	202	143	154	168	231	224	167	155	1,923
Disapproved	1	5	2	3	4	5	5	3	7	4	14	2	55
Withdrawn	3	2	3	3	3	1	3	9	3	7	5	2	44
Total	193	169	187	137	282	179	253	191	255	246	206	203	2,501
Total Filings	485	496	518	561	627	600	575	564	530	599	456	537	6,548
Received	403	490	310	301	027	000	373	304	330	333	430	337	0,540
Total Filings Resolved	497	401	448	491	592	474	583	552	529	599	461	479	6,106

Filings by Type and Year

	2014	2013	2012
Total Filings	6,548	6,271	5,969
% of P&C Filings	53%	55%	49%
% of L&H Filings	47%	45%	51%
Disapproved Filings	64	33	36
Withdrawn Filings	78	70	69

Although the majority of filings are approved we regularly require more information, data and time to complete a filing review. Several parties are involved in the rate review process. Contact is frequently made with the carriers requesting additional support and clarification that was not submitted with the initial filing. We also rely on evaluations by our consulting actuaries and opinions from our Legal Department before a final determination is made.

Workers' Compensation Update

There are 262 carriers eligible to write workers' compensation insurance in WV.

Of the 262 carriers, 214 are writing at least one policy in WV. That represents 82% of eligible carriers who are actively writing policies in West Virginia.

There have been 11 consecutive workers' compensation loss cost decreases filed since the privatization in 2006. These decreases represent an overall premium savings of 63.7%.

6.6% of WV employers are in the residual market. (2,302 policies)

Market Share by Line

Market Share as of	Company	Effective	%	%	WV #:
2014	Company	Date	Requested	Granted	** * 11 *
	State Farm				
25.00%	Mutual Auto				
	Ins Co				
		1/5/2015	-1.80%	-1.80%	100029046
		1/1/2014	0.10%	0.10%	100023109
		1/21/2013	0.30%	0.30%	100016461
		1/1/2013	0.10%	0.10%	100017281
		1/1/2012	0.00%	0.00%	100011748
		10/17/2011	1.50%	0.015	100010042
		1/1/2011	0.00%	0.00%	100005819
		8/30/2010	-0.20%	-0.20%	100003291
		1/1/2010	0.00%	0.00%	100000027
		8/24/2009	1.00%	1.00%	90427006
	Bi-annual rate				
	filing-no	10/28/2009	0.00%	0.00%	81024001
	change	10/28/2009	0.00%	0.00%	01024001
	requested				
	Model Year	1/1/2009	0.00%	0.00%	81009003
	Changes	1/1/2007	0.0070	0.0070	01007003

Market Share as of 2014	Company	Effective Date	% Requested	% Granted	WV #:
12.90%	Erie Ins Property & Casualty		•		
		1/1/2014 11/1/2012	0.00% 2.10%	0.00% 2.10%	100022600 100015646
		10/1/2011	0.00%	0.00%	100010665
		12/1/2010 7/1/2010	0.00%	0.00%	100004422 100001659
		3/24/2010 11/1/2009	0.00%	-0.20%	90824000 90622018
	Bi-annual rate filing-no change requested	5/1/2009	0.00%	0.00%	81125022
		1/1/2009	-0.90%	-0.90%	80912008
		11/1/2008	-2.10%	-2.10%	80605004

Market Share as of	Company	Effective	%	%	WV #:
2014	Company	Date	Requested	Granted	νν ν π•
	Nationwide				
10.60%	Mutual				
100070	Insurance				
	Company				
		3/23/2015	0.00%	0.00%	100029646
		8/27/2014	0.00%	0.00%	100025959
		2/27/2013	1.30%	1.30%	100017236
		8/27/2012	1.90%	1.90%	100014392
		2/27/2012	1.50%	1.50%	100011623
		8/27/2011	1.90%	1.90%	100008153
		1/9/2011	1.30%	1.30%	100004668
		7/9/2010	2.10%	2.10%	100002461
		1/9/2010	3.80%	3.80%	90908003
		7/9/2009	7.30%	7.30%	90309050
		12/15/2008	1.00%	1.00%	80828010
		9/22/2008	0.00%	0.00%	80520025
		5/10/2008	-0.10%	-0.10%	80411024

Market Share as of	Company	Effective	%	%	WV #:
2014	Company	Date	Requested	Granted	VV V #:
	Allstate				
	Property &				
3.70%	Casualty				
		8/11/2014	0.00%	0.00%	100027338
		6/12/2014	0.00%	0.00%	100025230
		3/11/2013	0.00%	0.00%	100018635
		12/15/2011	5.00%	5.00%	100010713
	_	9/6/2010	0.00%	0.00%	100003851
		12/14/2009	6.50%	6.50%	90928017

Market Share as of 2014	Company	Effective Date	% Requested	% Granted	WV #:
2.90%	GEICO General Ins Co				
2.5070		5/21/2015	1.20%	1.20%	100032043
		12/6/2012	2.90%	2.90%	100017475
		10/6/2011	2.30%	2.30%	100010868
		12/23/2010	0.00%	0.00%	100006266
		9/21/2009	2.30%	2.30%	90820112

2014 Rate Filings of Top Carriers (by Premium Written) in the Market

Comprehensive Major Medical - Individual

Eff Date

1/1/2014

SERFF#

MSBC-139035592

Company

Highmark West Virginia, Inc.

2014 Market Share

99.42%

Company	Eff Date	SERFF#
Coventry Health Care of West Virginia, Inc.	1/1/2014	CLHP-WV14-125000755
Company	Eff Date	SERFF#
The Health Plan of the Upper Ohio Valley, Inc.	1/1/2014	THPI-129190071
, ,	Company	Company Eff Date

Comprehensive Major Medical - Group

compression was a comp			
2014 Market Share	Company	Eff Date	SERFF#
72.27%	Highmark West Virginia, Inc.	1/1/2014	MSBS-129039124
2014 Market Share	Company	Eff Date	SERFF#
11.30%	The Health Plan of the Upper Ohio Valley, Inc.	1/1/2014	THPI-129025606
2014 Market Share Company Eff Date SERFF #			
7.56%	Coventry Life and Health Insurance Company	1/1/2014	CLHP-WV14-125000761
2014 Market Share	Company	Eff Date	SERFF#
6.37%	Coventry Health Care of West Virginia, Inc.	1/1/2014	CLHP-WV14-125000761

2014 Market Share	Company	Eff Date	SERFF#
2.38%	THP	1/1/2014	THPI-139025592

2014 Market Share	Company	Eff Date	SERFF#
0.12%	Optimum Choice Inc.	1/1/2014	UHLC-129064747

Note: The Patient Protection and Affordable Care Act, fully in effect as of January 1, 2014, changed the underwriting and rating methodology of Individual and Small Group Major Medical Insurance. Filings made in 2013 reflect said changes in 2015.

State Agency Workers' Compensation (SAWC) Program

As the state agency workers' compensation program (SAWC) enters the fifth policy year, the program continues to realize a positive trend with decreased frequency and severity of claims and losses. The program currently includes 108 agencies, boards and commissions with nearly 900 locations across our state. It is estimated that approximately 24,000 public employees are covered under this consolidated policy. As the plan administrator, the West Virginia Offices of the Insurance Commissioner (WVOIC) continually monitors and evaluates loss trends and exposures to determine if they are being properly addressed as well as make safety recommendations to mitigate workplace injuries. This report outlines specific portions of the program's administration including safety visits and recommendations, policy experience rating factors, claims trending and summaries, and future focus areas for specific agencies.

Safety Visit Summary

Safety visits and evaluations continue to play an important part in all aspects of the SAWC Program. During the first SAWC policy year (October 2011), all plan members were visited by a safety professional. After the initial visitations to all agencies and follow-up reports were evaluated, it was determined that future safety resources should be focused on agencies with a higher frequency and severity of losses. The table below outlines the number of visits performed by policy year by Zurich's safety team as well as the OIC Program Manager.

Policy Year	Number of Visits
2011	109
2012	102
2013	81
2014	90
Total	382

Safety and Return to Work Initiatives

Many of the SAWC Program members have welcomed the safety initiatives and have worked diligently in implementing suggestions for improvement from the safety professionals. These initiatives include:

- Establishing safety committees
- Using slip resistant shoes to reduce slips, trips and falls
- Implementing an exercise program (stretch and flex) prior to beginning strenuous job duties
- Establishing transitional work assignments that provide employees the opportunity to return to work on a limited basis (Return to Work Program)
- Using the healthcare manager's safety calendar to improve safety awareness
- Ergonomic assessments of employees performing repetitive functions
- Providing safety information related to using chain saws, log splitters, lawn mowers, and weed eaters
- Incident and accident investigation training
- Defensive drivers training
- Developing Emergency Action Plans
- Training on safe lifting techniques
- Fire prevention and fire safety training
- Using floor scrubbers with degreasers to reduce slips, trips and falls
- Repairing flooring to decrease the number or slips, trips and falls
- Workplace violence training
- Enhanced patient observation by using cameras to reduce workplace violence
- Industrial hygiene studies were completed to address noise and air quality
- Industrial hygiene survey was completed related to airborne contaminants
- * Assessing exposures related to carbon monoxide and placing detectors in proper locations
- Safe driving video was produced and distributed to all SAWC members
- Training for using first-aid for minor injuries

Many state agencies have already implemented safety programs or are in the process of implementing safety committees, policies and procedures. Some notable safety initiatives that have been developed and implemented include:

- Department of Health and Human Resources Safety Committee Development, Workplace Violence Prevention Training, Return to Work Program, and installation of video cameras in some locations.
- ✓ Department of Military Affairs Conjoined efforts between the Division of Corrections, the Division of Juvenile Services, and the Regional Jail and Correctional Facility Authority have established a Shared Services Multi-Agency Safety Committee, Workplace Violence Prevention Training, and Return to Work Programs have been implemented throughout each division.
- <u>Division of Highways</u> Slip, Trip and Fall Training, Confined Space Training, Silica Training, and additional OSHA training.

The WVOIC has worked extensively with Zurich and SAWC Program members to develop Return to Work Programs. The Return to Work Programs have been finalized and implemented by several SAWC Program members. SAWC Program members have implemented functional return to work programs and continue to look for ways to improve the process for returning injured workers to the workplace. This is a critical area of success for the program and all agencies are encouraged to focus on implementing and maintaining an effective return to work program. The SAWC Program Manager is continuously monitoring the success of the program and is providing support to agencies that face challenges related to return to work program implementation.

SAWC Experience Rating Factor (Emod)

An experience rating factor (emod) is an industry standard calculation that compares a policy's expected losses to actual losses for a three (3) year period. An emod can increase or decrease premium based on a policy's loss experience. If an insured has actual losses that are greater than the expected losses, a debit emod is applied to the policy. If an insured has less actual losses than expected losses, a credit emod is applied. The chart below illustrates how an experience rating factor impacts final premium.

Premium Component	Agency A	Agency B
Payroll	\$1,000,000	\$1,000,000
Rate	\$3.50	\$3.50
Manual Premium	\$35,000	\$35,000
Experience Rating Factor	1.10	0.90
Modified Premium	\$38,500	\$31,500
Schedule Rating Credit	25%	25%
Standard Premium	\$28,875	\$23,625

Through the hard work of the state agencies and the WVOIC employees, the SAWC Program emod has decreased from 1.27 on the July 2011 policy to 1.13 for the July 2015 policy. This 17% reduction is a significant savings to SAWC plan members. The chart below shows the experience rating factor progression throughout the SAWC Program by policy year:



The aggregate policy emod is shown above, and then individual agency emods are calculated to allocate the premium by the risk and loss experience that each agency provides to the program. For the July 2015 policy, the individual agency emods summary is as follows:

Emod Range	Agency Count
Less than 1.00	24
Equal to 1.00	64
Greater than 1.00	20

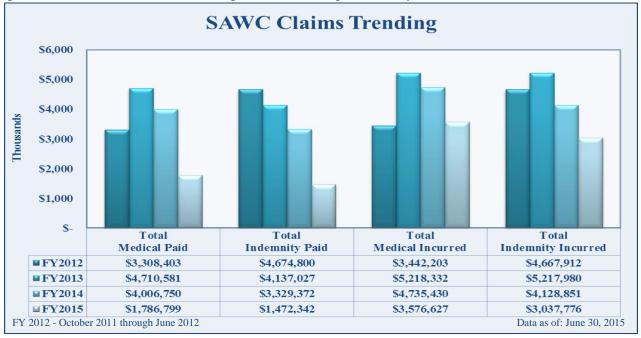
The agencies with the lowest emods are Department of Education (0.55) and Department of Environmental Protection (0.64). The agencies with the highest emods are Department of Veterans Assistance (2.54) and Jackie Withrow Hospital (2.75).

SAWC Claims Summary

As of June 30, 2015 there have been 5,832 SAWC claims submitted to Zurich since October 2011. The charts below represent claims trending analysis by fiscal year:



The claim count does include incidents. Of the 5,832 claims reported to Zurich, 988 have resulted in being closed with no payments for a 16.9% incident rate. Incidents average 13 days from date of injury until they are reported to Zurich and then remain open for an average of 76 days before closure.



As indicated by the trending charts, the SAWC Program is realizing a decrease in frequency of claims as well as severity of claims costs. The average cost per claim decreased 36% from FY2012 through FY2015 at current values.

There are currently seven (7) claims in excess of the \$250,000 deductible per claim limit.

- **Department of Motor Vehicles** − Car accident while evaluating a driver's permit test; Traumatic brain injury; Incurred is \$592,389.
- **Division of Highways** Four (4) claims from the Division of Highways. They are:
 - Civil action due to long term benzene exposure; Incurred is \$845,988.
 - Backed over by vehicle on job site; Fatality; paid \$809,431, claim is settled and closed with \$0 reserves. The fatality resulted in 2 claims – a traumatic claim for the injury to the employee and a liability claim due to the circumstances in which the claim occurred.
 - Pinned by commercial water truck in construction zone; Fatality; Incurred is \$569,064
 - Knee injury; incurred is \$254,672.
- **Department of Natural Resources** − Mower slid into a lake and trapped employee under mower; Fatality; Incurred is ~ \$575,668. The fatality resulted in 2 claims − a traumatic claim for the injury to the employee and a liability claim due to the circumstances in which the claim occurred.
- **Department of Agriculture** − Motor vehicle accident − head on collision with a privately owned commercial vehicle; Incurred is currently ~\$613,478 with expectations of this increasing substantially due to the amount of specialized care needed and the fact that this injury occurred on June 23, 2015.

It is important for all SAWC claims to be reported in a timely manner to ensure claims are thoroughly investigated and all benefits are paid to injured employees. The WVOIC recommends all claims be reported to Zurich within 24 hours of the injury and should not exceed 5 business days. Below is the claims reporting lag for the SAWC Program since October 2011:

Reporting Range	Percentage Reported
0 - 5 days	63.2%
6 - 15 days	22.1%
16 days or more	14.7%

The SAWC Program has a complex workforce doing tasks that at times place employees in potential danger. Our employees are our greatest asset and their safety is very important. Safety policies and procedures have been developed for employees to follow to minimize these risks. Efforts have been made in all agencies to ensure that policies and procedures are in place and are being followed by all employees to prevent workplace injuries.

The SAWC Program Manager is striving to ensure all Program participants receive appropriate safety training and that work practices are being monitored to ensure safe working conditions for all SAWC Program members.

Major training campaigns will continue in 2015 for defensive driving training, Return to Work Implementation, workplace violence, as well as sprain and strain reduction.

Section 3

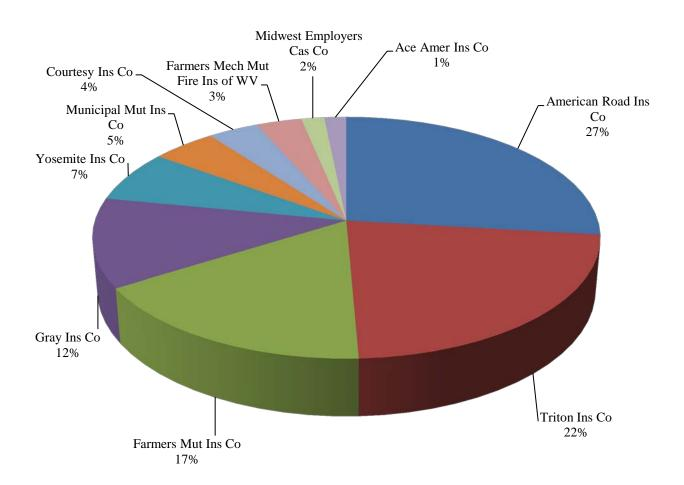
Insurance Business in West Virginia

2014 West Virginia Property & Casualty Market Share Report

Aggregate Write-ins

Rank	Company Name	Percent of Market	Direct Premium Earned
1	American Road Ins Co	25.54%	\$903,890
2	Triton Ins Co	21.38%	\$756,630
3	Farmers Mut Ins Co	15.99%	\$565,824
4	Gray Ins Co	11.35%	\$401,816
5	Yosemite Ins Co	6.59%	\$233,304
6	Municipal Mut Ins Co	4.49%	\$158,832
7	Courtesy Ins Co	3.52%	\$124,631
8	Farmers Mech Mut Fire Ins of WV	3.15%	\$111,577
9	Midwest Employers Cas Co	1.59%	\$56,224
10	Ace Amer Ins Co	1.53%	\$53,991
11	Independence Amer Ins Co	1.50%	\$53,005
12	Allstate Prop & Cas Ins Co	1.08%	\$38,333
13	Allstate Ins Co	0.73%	\$25,684
14	Central States Ind Co of Omaha	0.47%	\$16,743
15	Esurance Prop & Cas Ins Co	0.34%	\$11,994
16	American Bankers Ins Co of FL	0.20%	\$7,153
17	Allstate Vehicle & Prop Ins Co	0.13%	\$4,753
18	Greenwich Ins Co	0.11%	\$3,978
19	Transamerica Cas Ins Co	0.10%	\$3,637
20	Allstate Ind Co	0.09%	\$3,043
21	Markel Ins Co	0.07%	\$2,326
22	American Reliable Ins Co	0.04%	\$1,441
23	Great Amer Ins Co	0.02%	\$735
24	Farmers & Mechanics Fire & Cas Ins I	0.00%	\$85
25	Encompass Home & Auto Ins Co	0.00%	\$54
26	Great Amer Spirit Ins Co	0.00%	\$9
27	Great Amer Ins Co of NY	0.00%	\$4
28	Great Amer Alliance Ins Co	0.00%	(\$51)
	Total for Top 10 Insurers	95.12%	\$3,366,719
	Total for All Other Insurers	4.88%	\$172,926
	Total for All Insurers	100.00%	\$3,539,645

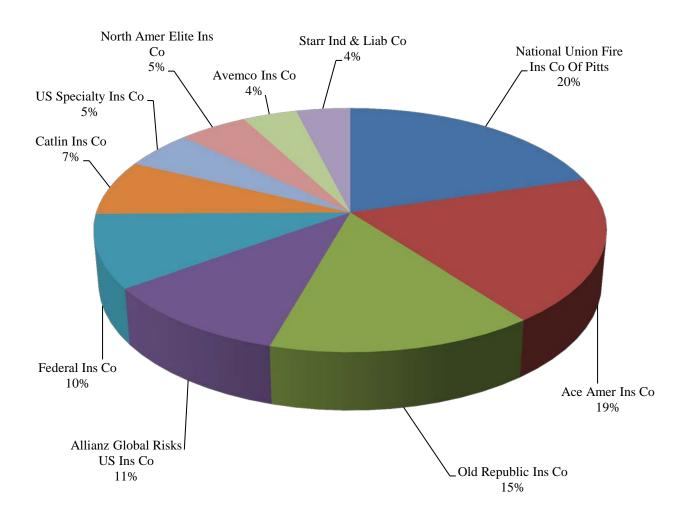
Aggregate Write-insGraph Reflects Top 10 Insurers' Percentage of Market



Aircraft

Rank	Company Name	Percent of Market	Direct Premiums Earned
1	National Union Fire Ins Co of Pitts	17.07%	\$582,499
2	Ace Amer Ins Co	16.23%	\$554,062
3	Old Republic Ins Co	12.35%	\$421,624
4	Allianz Global Risks US Ins Co	8.96%	\$305,886
5	Federal Ins Co	8.16%	\$278,525
6	Catlin Ins Co	6.15%	\$209,802
7	US Specialty Ins Co	4.24%	\$209,802 \$144,711
8	North Amer Elite Ins Co	4.18%	\$144,711
9	Avemco Ins Co	3.29%	\$142,000 \$112,446
10	Starr Ind & Liab Co	3.29%	\$112,440
10	Liberty Mut Ins Co	2.82%	\$96,268
12	QBE Ins Corp	2.32%	\$79,021
13	American Alt Ins Corp	1.93%	\$65,713
13	Starnet Ins Co	1.93%	\$63,713 \$64,732
15	National Liab & Fire Ins Co	1.54%	\$52,507
16	General Reins Corp	1.54%	\$52,507 \$52,507
17	Hallmark Ins Co	1.41%	\$32,307 \$48,156
18	National Ind Co	0.77%	\$26,321
19	Tokio Marine Amer Ins Co	0.77%	
20		0.37%	\$12,747 \$12,022
21	Companion Prop & Cas Ins Co Mitsui Sumitomo Ins Co of Amer	0.33%	\$12,023 \$10,114
22	North Amer Specialty Ins Co	0.28%	\$9,397
23	XL Specialty Ins Co	0.26%	\$9,397 \$8,716
23	Westchester Fire Ins Co	0.20%	\$3,863
25	American Commerce Ins Co	0.11%	\$3,803 \$2,878
25 26		0.08%	\$2,878 \$1,672
27	Berkshire Hathaway Specialty Ins Co Great Amer Ins Co	0.03%	\$1,313
28	State Natl Ins Co	0.04%	\$1,313 \$916
29 30	Commerce & Industry Ins Co New Hampshire Ins Co	0.00% 0.00%	\$6 (\$37)
31	Insurance Co of The State of PA	0.00%	(\$117)
31	insurance Co of the State of PA	0.00%	(\$117)
	Total for Top 10 Insurers	83.92%	\$2,864,284
	Total for All Other Insurers	16.08%	\$548,716
	Total for All Insurers	100.00%	\$3,413,000

Aircraft
Group Reflects Top 10 Insurers' Percentage of Market



Allied Lines

Rank	Company Name	Percent Of Market	Direct Premiums Earned
1	Farm Family Cas Ins Co	11.73%	\$3,849,863
2	Factory Mut Ins Co	8.73%	\$2,866,226
3	State Auto Prop & Cas Ins Co	6.33%	\$2,078,446
4	Zurich Amer Ins Co	6.09%	\$2,000,310
5	Standard Guar Ins Co	5.35%	\$1,754,471
6	Westfield Ins Co	3.82%	\$1,255,278
7	American Modern Select Ins Co	3.69%	\$1,210,151
8	Farmers Mech Mut Fire Ins Of WV	3.62%	\$1,188,751
9	Westport Ins Corp	3.36%	\$1,101,750
10	Nationwide Mut Fire Ins Co	2.66%	\$872,812
11	American Modern Home Ins Co	2.65%	\$869,360
12	W Va Ins Co	2.37%	\$777,732
13	American Guar & Liab Ins	2.37%	\$776,725
14	American Security Ins Co	2.24%	\$736,646
15	HDI Gerling Amer Ins Co	2.24%	\$734,148
16	Cincinnati Ins Co	2.17%	\$710,862
17	Travelers Prop Cas Co Of Amer	1.96%	\$643,111
18	XL Ins Amer Inc	1.75%	\$573,550
19	Erie Ins Prop & Cas Co	1.69%	\$555,269
20	American Natl Prop & Cas Co	1.47%	\$481,542
21	Travelers Ind Co	1.46%	\$479,432
22	Sompo Japan Ins Co of Amer	1.42%	\$464,626
23	Foremost Ins Co Grand Rapids MI	1.39%	\$457,742
24	United Serv Automobile Assn	1.14%	\$373,126
25	Allianz Global Risks US Ins Co	1.02%	\$333,235
26	Liberty Mut Fire Ins Co	0.99%	\$324,393
27	RSUI Ind Co	0.95%	\$311,169
28	Farmers Mut Ins Co	0.93%	\$305,282
29	State Automobile Mut Ins Co	0.89%	\$291,536
30	Safe Ins Co	0.85%	\$279,463
31	Tokio Marine Amer Ins Co	0.77%	\$253,222
32	General Ins Co Of Amer	0.75%	\$245,176
33	The Cincinnati Ind Co	0.65%	\$213,110
34	Pennsylvania Lumbermens Mut Ins	0.56%	\$183,188
35	USAA Cas Ins Co	0.53%	\$172,358
36	Sentry Select Ins Co	0.49%	\$160,454
37	Motorists Mut Ins Co	0.46%	\$152,354
38	Continental Cas Co	0.46%	\$150,017
39	Pan Handle Farmers Mut Ins Co Of WV	0.44%	\$144,220
40	Nationwide Mut Ins Co	0.32%	\$104,835
41	Axis Ins Co	0.32%	\$103,670
42	Federated Mut Ins Co	0.32%	\$103,666
43	Charter Oak Fire Ins Co	0.25%	\$81,906
44	Affiliated Fm Ins Co	0.22%	\$71,394

Allied Lines continued

			Direct
		Percent Of	Premiums
Rank	Company Name	Market	Earned
45	USAA Gen Ind Co	0.21%	\$69,713
46	National Union Fire Ins Co Of Pitts	0.21%	\$69,446
47	Travelers Ind Co Of CT	0.20%	\$66,262
48	Property & Cas Ins Co Of Hartford	0.20%	\$65,330
49	West Virginia Farmers Mut Ins Assoc	0.20%	\$65,248
50	St Paul Mercury Ins Co	0.19%	\$60,927
51	Nationwide Prop & Cas Ins Co	0.18%	\$60,660
52	Hanover Ins Co	0.18%	\$60,087
53	Seneca Ins Co Inc	0.18%	\$57,710
54	St Paul Fire & Marine Ins Co	0.17%	\$55,132
55	AXA Ins Co	0.16%	\$54,141
56	QBE Ins Corp	0.16%	\$52,060
57	Ace Amer Ins Co	0.16%	\$51,103
58	Wesco Ins Co	0.14%	\$46,387
59	Garrison Prop & Cas Ins Co	0.13%	\$44,203
60	Cincinnati Cas Co	0.13%	\$43,884
61	Hartford Underwriters Ins Co	0.12%	\$40,748
62	Liberty Ins Corp	0.12%	\$37,911
63	Inland Mut Ins Co	0.11%	\$37,733
64	North Amer Specialty Ins Co	0.11%	\$37,546
65	Municipal Mut Ins Co	0.11%	\$37,287
66	Travelers Ind Co Of Amer	0.11%	\$36,543
67	Nationwide Agribusiness Ins Co	0.11%	\$35,182
68	Scottsdale Ind Co	0.11%	\$34,949
69	Lumbermens Underwriting Alliance	0.11%	\$34,742
70	Trumbull Ins Co	0.10%	\$34,189
71	Universal Underwriters Ins Co	0.10%	\$32,693
72	Horace Mann Ins Co	0.10%	\$31,579
73	American States Ins Co	0.08%	\$27,733
74	National Amer Ins Co	0.08%	\$27,159
75	Independent Mut Fire Ins Co	0.08%	\$25,845
76	Universal Underwriters Of TX Ins	0.08%	\$25,655
77	Colony Specialty Ins Co	0.08%	\$25,297
78	Berkley Natl Ins Co	0.07%	\$23,206
79	Verlan Fire Ins Co MD	0.06%	\$21,033
80	Federated Serv Ins Co	0.06%	\$20,015
81	Automobile Ins Co Of Hartford CT	0.06%	\$19,913
82	Ohio Security Ins Co	0.06%	\$19,800
83	American Safety Cas Ins Co	0.06%	\$19,697
84	LM Ins Corp	0.06%	\$19,050
85	Security Natl Ins Co	0.06%	\$18,308
86	Great Midwest Ins Co	0.06%	\$18,203
87	Selective Ins Co Of Amer	0.05%	\$17,021
88	Lititz Mut Ins Co	0.05%	\$16,297
00	Little With His Co	0.0370	\$10,297

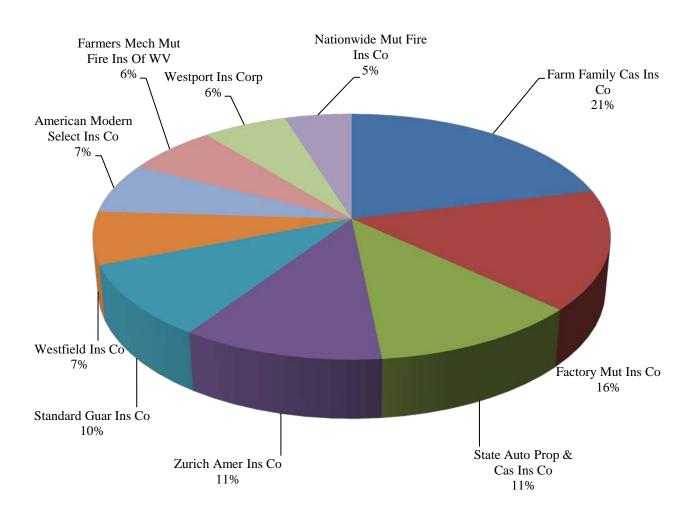
Allied Lines continued

			Direct
		Percent Of	Premiums
Rank	Company Name	Market	Earned
89	Westfield Natl Ins Co	0.05%	\$15,976
90	State Natl Ins Co Inc	0.05%	\$15,602
91	Foremost Signature Ins Co	0.05%	\$14,783
92	Northland Ins Co	0.04%	\$14,736
93	Amica Mut Ins Co	0.04%	\$14,497
94	American Alt Ins Corp	0.04%	\$12,152
95	Twin City Fire Ins Co Co	0.04%	\$12,072
96	American Home Assur Co	0.04%	\$11,894
97	Hartford Fire In Co	0.03%	\$10,609
98	Harco Natl Ins Co	0.03%	\$10,417
99	Ohio Cas Ins Co	0.03%	\$10,230
100	Employers Mut Cas Co	0.03%	\$9,568
101	Hartford Ins Co Of The Midwest	0.03%	\$8,827
102	First Natl Ins Co Of Amer	0.03%	\$8,732
103	MutualAid eXchange	0.03%	\$8,615
104	Sentinel Ins Co Ltd	0.03%	\$8,343
105	Atlantic Specialty Ins Co	0.02%	\$8,202
106	Hartford Accident & Ind Co	0.02%	\$7,144
107	Federated Rural Electric Ins Exch	0.02%	\$7,011
108	American Economy Ins Co	0.02%	\$6,715
109	Fidelity & Deposit Co Of MD	0.02%	\$6,337
110	Phoenix Ins Co	0.02%	\$6,174
111	United Cas Ins Co Of Amer	0.02%	\$5,660
112	Arch Ins Co	0.02%	\$5,549
113	Continental Ins Co	0.02%	\$5,325
114	Stillwater Ins Co	0.02%	\$5,105
115	Guideone Mut Ins Co	0.01%	\$4,888
116	Granite State Ins Co	0.01%	\$4,804
117	Armed Forces Ins Exch	0.01%	\$4,637
118	American Fire & Cas Co	0.01%	\$4,087
119	Hartford Cas Ins Co	0.01%	\$3,462
120	St Paul Guardian Ins Co	0.01%	\$3,408
121	Corepointe Ins Co	0.01%	\$3,119
122	American Reliable Ins Co	0.01%	\$3,113
123	Diamond State Ins Co	0.01%	\$3,112
124	National Cas Co	0.01%	\$3,095
125	Transguard Ins Co Of Amer Inc	0.01%	\$2,719
126	Employers Ins of Wausau	0.01%	\$2,643
127	Allstate Ins Co	0.01%	\$2,536
128	North Pointe Ins Co	0.01%	\$2,313
129	American Ins Co	0.01%	\$2,299
130	Great Amer Ins Co of NY	0.01%	\$2,245
131	AIG Prop Cas Co	0.01%	\$2,157
132	Greenwich Ins Co	0.01%	\$1,965
132	Greenwich his Co	0.0170	Ψ1,703

Allied Lines continued

		D	Direct
		Percent Of	Premiums
Rank	Company Name	Market	Earned
133	XL Specialty Ins Co	0.01%	\$1,655
134	Mitsui Sumitomo Ins Co of Amer	0.00%	\$1,629
135	West Amer Ins Co	0.00%	\$1,568
136	American Select Ins Co	0.00%	\$1,505
137	St Paul Protective Ins Co	0.00%	\$1,468
138	United States Fire Ins Co	0.00%	\$1,438
139	Balboa Ins Co	0.00%	\$1,369
140	New Hampshire Ins Co	0.00%	\$1,360
141	General Cas Co Of WI	0.00%	\$1,018
142	American Zurich Ins Co	0.00%	\$853
143	AXIS Reins Co	0.00%	\$833
144	Imperium Ins Co	0.00%	\$743
145	Capitol Ind Corp	0.00%	\$630
146	Federal Ins Co	0.00%	\$480
147	Illinois Natl Ins Co	0.00%	\$370
148	Allied World Specialty Ins Co	0.00%	\$360
149	Maryland Cas Co	0.00%	\$355
150	Massachusetts Bay Ins Co	0.00%	\$320
151	Utica Mut Ins Co	0.00%	\$319
152	Assurance Co Of Amer	0.00%	\$300
153	Electric Ins Co	0.00%	\$223
154	Philadelphia Ind Ins Co	0.00%	\$209
155	Great Amer Ins Co	0.00%	\$204
156	Great Amer Alliance Ins Co	0.00%	\$176
157	T H E Ins Co	0.00%	\$159
158	Nova Cas Co	0.00%	\$123
159	Associated Ind Corp	0.00%	\$108
160	Continental Western Ins Co	0.00%	\$107
161	Firemens Ins Co Of Washington DC	0.00%	\$102
162	Vigilant Ins Co	0.00%	\$101
163	Amco Ins Co	0.00%	\$87
164	Empire Fire & Marine Ins Co	0.00%	\$76
165	Tower Natl Ins Co	0.00%	\$73
166	Depositors Ins Co	0.00%	\$71
167	Great Northern Ins Co	0.00%	\$53
168	Transportation Ins Co	0.00%	\$43
169	American Cas Co Of Reading PA	0.00%	\$25
170	Sentry Ins A Mut Co	0.00%	\$23
171	Allied Prop & Cas Ins Co	0.00%	\$21
172	Northern Ins Co Of NY	0.00%	\$15
173	Sparta Ins Co	0.00%	\$11
174	Tower Ins Co Of NY	0.00%	(\$6)
175	Alterra Amer Ins Co	0.00%	(\$36)
	Total for Top 10 Insurers	55.38%	\$18,178,058
	Total for All Other Insurers	44.62%	\$14,643,564
	Total for All Insurers	100.00%	\$32,821,622

Allied Lines
Graph Reflects Top 10 Insurers' Percentage of Market



Boiler and Machinery

		D 400	Direct
Rank	Company Name	Percent Of Market	Premiums Earned
	- ·		
1	Factory Mut Ins Co	19.36%	\$1,175,851
2	National Union Fire Ins Co Of Pitts	15.36%	\$932,863
3	Hartford Steam Boil Inspec & Ins Co	6.67%	\$404,961
4	Travelers Prop Cas Co Of Amer	6.60%	\$400,817
5	Federal Ins Co	6.20%	\$376,624
6	Westport Ins Corp	4.18%	\$254,069
7	Cincinnati Ins Co Zurich Amer Ins Co	3.72%	\$226,220
8 9		3.00%	\$182,482
	Brotherhood Mut Ins Co	2.48%	\$150,402 \$148,426
10 11	Westfield Ins Co American Guar & Liab Ins	2.44% 2.38%	\$148,426 \$144,412
12		2.30%	\$144,412 \$140,010
13	Nationwide Prop & Cas Ins Co XL Ins Amer Inc	2.22%	\$140,010 \$134,560
13	Nationwide Mut Ins Co	2.22%	\$134,300
15	Allianz Global Risks US Ins Co	1.71%	\$103,647
16	Tokio Marine Amer Ins Co	1.67%	\$103,047
17	Axis Ins Co	1.65%	\$100,425
18	Motorists Mut Ins Co	1.63%	\$98,889
19	Continental Cas Co	1.43%	\$86,624
20	State Auto Prop & Cas Ins Co	1.41%	\$85,906
21	Travelers Ind Co	1.12%	\$68,005
22	Pennsylvania Lumbermens Mut Ins	1.03%	\$62,761
23	Nationwide Mut Fire Ins Co	0.83%	\$50,566
24	Liberty Mut Fire Ins Co	0.79%	\$48,184
25	Sompo Japan Ins Co of Amer	0.74%	\$44,975
26	Great Northern Ins Co	0.64%	\$38,819
27	Affiliated Fm Ins Co	0.57%	\$34,490
28	Federated Mut Ins Co	0.56%	\$34,093
29	Granite State Ins Co	0.43%	\$26,083
30	Allstate Ins Co	0.40%	\$24,497
31	St Paul Mercury Ins Co	0.39%	\$23,861
32	Great Amer Ins Co of NY	0.35%	\$21,129
33	Lumbermens Underwriting Alliance	0.33%	\$20,275
34	Nationwide Agribusiness Ins Co	0.29%	\$17,890
35	The Cincinnati Ind Co	0.26%	\$15,537
36	State Automobile Mut Ins Co	0.21%	\$13,039
37	American Home Assur Co	0.20%	\$12,274
38	Westfield Natl Ins Co	0.17%	\$10,347
39	New Hampshire Ins Co	0.16%	\$9,705
40	Hartford Fire In Co	0.15%	\$9,349
41	Cincinnati Cas Co	0.13%	\$7,997
42	Motorists Commercial Mut Ins Co	0.13%	\$7,924
43	Hanover Ins Co	0.12%	\$7,352
44	Vigilant Ins Co	0.12%	\$7,249

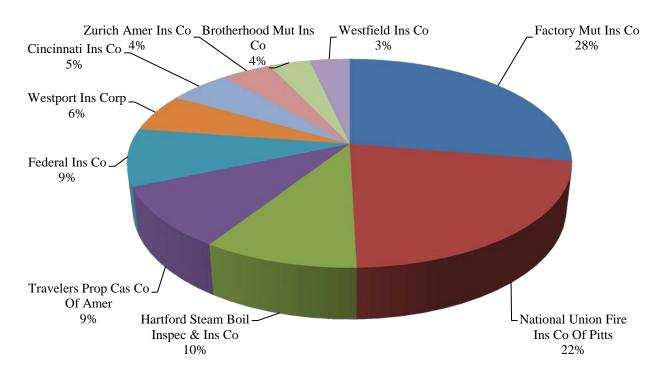
Boiler and Machinery continued

			Direct
		Percent of	Premiums
Rank	Company Name	Market	Earned
45	National Cas Co	0.10%	\$6,361
46	Scottsdale Ind Co	0.09%	\$5,636
47	Universal Underwriters Of TX Ins	0.09%	\$5,517
48	Phoenix Ins Co	0.09%	\$5,387
49	Travelers Ind Co Of CT	0.09%	\$5,223
50	Universal Underwriters Ins Co	0.08%	\$5,094
51	HDI Gerling Amer Ins Co	0.08%	\$4,694
52	Federated Serv Ins Co	0.07%	\$4,520
53	American Select Ins Co	0.07%	\$4,429
54	Illinois Natl Ins Co	0.06%	\$3,814
55	Charter Oak Fire Ins Co	0.05%	\$3,130
56	Great Amer Ins Co	0.05%	\$2,970
57	Sparta Ins Co	0.04%	\$2,491
58	Berkley Natl Ins Co	0.04%	\$2,282
59	Employers Mut Cas Co	0.04%	\$2,174
60	Great Amer Assur Co	0.03%	\$2,055
61	Verlan Fire Ins Co MD	0.03%	\$1,888
62	Travelers Ind Co Of Amer	0.03%	\$1,558
63	Corepointe Ins Co	0.02%	\$1,400
64	Atlantic Specialty Ins Co	0.02%	\$1,220
65	Ohio Security Ins Co	0.02%	\$1,214
66	Continental Ins Co	0.02%	\$1,133
67	New York Marine & Gen Ins Co	0.02%	\$1,032
68	American Economy Ins Co	0.02%	\$986
69	Praetorian Ins Co	0.02%	\$974
70	Foremost Ins Co Grand Rapids MI	0.02%	\$962
71	American States Ins Co	0.01%	\$904
72	Ace Amer Ins Co	0.01%	\$843
73	Allied World Specialty Ins Co	0.01%	\$767
74	Continental Western Ins Co	0.01%	\$756
75	AXIS Reins Co	0.01%	\$726
76	Fidelity & Deposit Co Of MD	0.01%	\$501
77	General Ins Co Of Amer	0.01%	\$500
78	Indemnity Ins Co Of North Amer	0.01%	\$473
79	Property & Cas Ins Co Of Hartford	0.01%	\$450
80	First Natl Ins Co Of Amer	0.01%	\$396
81	Bankers Standard Ins Co	0.01%	\$307
82	Great Amer Alliance Ins Co	0.00%	\$287
83	Amco Ins Co	0.00%	\$284
84	T H E Ins Co	0.00%	\$283
85	Firemens Ins Co Of Washington DC	0.00%	\$182
86	Employers Ins of Wausau	0.00%	\$176
87	Hartford Cas Ins Co	0.00%	\$165
88	Twin City Fire Ins Co	0.00%	\$129
00	1 III Oloj I IIO IIIO OO	0.0070	Ψ12)

Boiler and Machinery continued

		D	Direct
Rank	Company Nama	Percent of Market	Premiums Earned
	Company Name		
89	Depositors Ins Co	0.00%	\$129
90	XL Specialty Ins Co	0.00%	\$119
91	Hartford Ins Co Of The Midwest	0.00%	\$107
92	Pacific Ind Co	0.00%	\$106
93	North Pointe Ins Co	0.00%	\$63
94	Allied Prop & Cas Ins Co	0.00%	\$62
95	Massachusetts Bay Ins Co	0.00%	\$59
96	Trumbull Ins Co	0.00%	\$56
97	Ohio Cas Ins Co	0.00%	\$42
98	American Fire & Cas Co	0.00%	\$12
99	Transportation Ins Co	0.00%	\$12
100	American Cas Co Of Reading PA	0.00%	\$11
101	Tower Natl Ins Co	0.00%	\$5
102	Tower Ins Co Of NY	0.00%	(\$1)
103	St Paul Fire & Marine Ins Co	0.00%	(\$21)
	Total for Top 10 Insurers	70.01%	\$4,252,715
	Total for All Other Insurers	29.99%	\$1,822,045
	Total for All Insurers	100.00%	\$6,074,760

Boiler And MachineryGraph Reflects Top 10 Insurers' Percentage Market



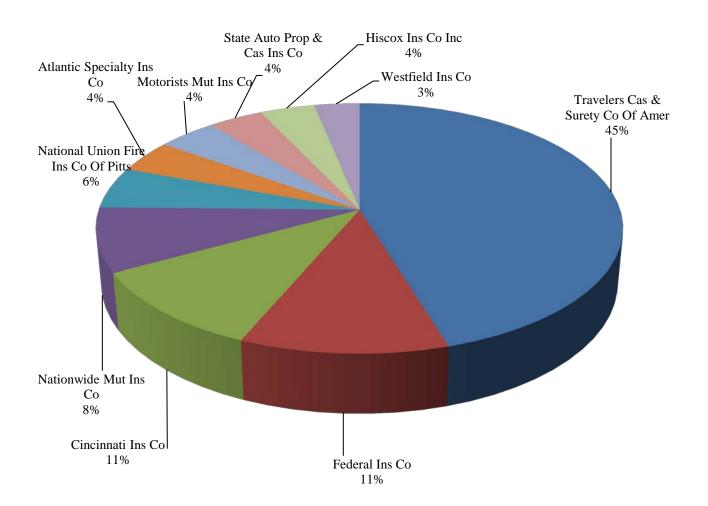
Burglary And Theft

Dauk	Company Nama	Percent of	Direct Premiums Earned
Rank	Company Name	Market	
1	Travelers Cas & Surety Co Of Amer	32.87%	\$182,956
2	Federal Ins Co	8.10%	\$45,091
3	Cincinnati Ins Co	7.70%	\$42,857
4	Nationwide Mut Ins Co	6.02%	\$33,516
5	National Union Fire Ins Co Of Pitts	3.88%	\$21,582
6	Atlantic Specialty Ins Co	3.06%	\$17,020
7	Motorists Mut Ins Co	3.03%	\$16,877
8	State Auto Prop & Cas Ins Co	2.82%	\$15,713
9	Hiscox Ins Co Inc	2.80%	\$15,577
10	Westfield Ins Co	2.33%	\$12,995
11	Navigators Ins Co	2.22%	\$12,353
12	Nationwide Mut Fire Ins Co	2.21%	\$12,275
13	The Cincinnati Ind Co	1.79%	\$9,963
14	Nationwide Agribusiness Ins Co	1.70%	\$9,475
15	Motorists Commercial Mut Ins Co	1.64%	\$9,146
16	Universal Underwriters Ins Co	1.57%	\$8,737
17	Sentry Select Ins Co	1.32%	\$7,333
18	Cincinnati Cas Co	1.26%	\$6,999
19	XL Ins Amer Inc	1.18%	\$6,562
20	Zurich Amer Ins Co	1.13%	\$6,310
21	Federated Mut Ins Co	1.12%	\$6,206
22	Westchester Fire Ins Co	0.92%	\$5,104
23	State Automobile Mut Ins Co	0.88%	\$4,900
24	Universal Underwriters Of TX Ins	0.71%	\$3,940
25	US Specialty Ins Co	0.69%	\$3,833
26	Southern States Ins Exch	0.60%	\$3,320
27	Hanover Ins Co	0.58%	\$3,251
28	Philadelphia Ind Ins Co	0.55%	\$3,058
29	Continental Cas Co	0.54%	\$2,991
30	Hartford Fire In Co	0.52%	\$2,918
31	Vigilant Ins Co	0.47%	\$2,627
32	Ironshore Ind Inc	0.38%	\$2,134
33	Harco Natl Ins Co	0.36%	\$1,981
34	American Safety Cas Ins Co	0.33%	\$1,811
35	Wesco Ins Co	0.24%	\$1,361
36	National Amer Ins Co	0.21%	\$1,183
37	Independent Mut Fire Ins Co	0.21%	\$1,173
38	LM Ins Corp	0.21%	\$1,167
39	Fidelity & Deposit Co Of MD	0.17%	\$929
40	Twin City Fire Ins Co	0.16%	\$886
41	Allied World Specialty Ins Co	0.15%	\$844
42	Scottsdale Ind Co	0.12%	\$643
43	Travelers Ind Co Of CT	0.10%	\$574
44	Nationwide Ins Co Of Amer	0.10%	\$537

Burglary and Theft continued

			Direct
		Percent Of	Premiums
Rank	Company Name	Market	Earned
45	Travelers Prop Cas Co Of Amer	0.09%	\$496
46	Charter Oak Fire Ins Co	0.08%	\$466
47	Erie Ins Prop & Cas Co	0.08%	\$464
48	St Paul Mercury Ins Co	0.07%	\$379
49	Great Amer Ins Co of NY	0.06%	\$351
50	Selective Ins Co Of Amer	0.06%	\$350
51	Federated Serv Ins Co	0.06%	\$345
52	Corepointe Ins Co	0.05%	\$306
53	Liberty Mut Fire Ins Co	0.05%	\$292
54	St Paul Fire & Marine Ins Co	0.05%	\$283
55	Federated Rural Electric Ins Exch	0.05%	\$270
56	Wausau Underwriters Ins Co	0.04%	\$250
57	General Ins Co Of Amer	0.04%	\$216
58	American Select Ins Co	0.03%	\$194
59	Berkley Regional Ins Co	0.03%	\$150
60	American States Ins Co	0.02%	\$127
61	Travelers Cas & Surety Co	0.02%	\$110
62	Great Amer Assur Co	0.02%	\$103
63	Employers Mut Cas Co	0.02%	\$100
64	Imperium Ins Co	0.02%	\$92
65	Arch Ins Co	0.02%	\$90
66	Erie Ins Co	0.01%	\$81
67	Farmland Mut Ins Co	0.01%	\$66
68	Utica Mut Ins Co	0.01%	\$63
69	American Guar & Liab Ins	0.01%	\$53
70	Pennsylvania Lumbermens Mut Ins	0.01%	\$45
71	Foremost Ins Co Grand Rapids MI	0.01%	\$29
72	Travelers Ind Co Of Amer	0.00%	\$25
73	Greenwich Ins Co	0.00%	\$17
74	Continental Ins Co	0.00%	\$12
75	Foremost Signature Ins	0.00%	\$0
	Total for Top 10 Insurers	72.62%	\$404,184
	Total for All Other Insurers	27.38%	\$152,357
	Total for All Insurers	100.00%	\$556,541

Burglary and TheftGraph Reflects Top 10 Insurers' Percentage of Market



Commercial Auto

		D 4 6	Direct
Rank	Company Name	Percent of Market	Premiums Earned
1	Erie Ins Prop & Cas Co	9.94%	\$15,375,400
2	Westfield Ins Co	7.35%	\$11,366,758
3	National Cas Co	7.22%	\$11,169,556
4	United Financial Cas Co	5.33%	\$8,237,689
5	State Auto Prop & Cas Ins Co	4.17%	\$6,449,317
6	Cincinnati Ins Co	3.21%	\$4,960,029
7	American Alt Ins Corp	2.55%	\$3,950,124
8	Zurich Amer Ins Co	2.53%	\$3,911,948
9	Travelers Prop Cas Co Of Amer	2.42%	\$3,736,220
10	National Liab & Fire Ins Co	2.35%	\$3,634,362
11	Nationwide Mut Ins Co	2.24%	\$3,461,968
12	St Paul Fire & Marine Ins Co	2.09%	\$3,230,902
13	Motorists Mut Ins Co	2.09%	\$3,223,566
14	Travelers Ind Co	1.74%	\$2,696,413
15	National Union Fire Ins Co Of Pitts	1.70%	\$2,626,723
16	Sentry Select Ins Co	1.69%	\$2,619,440
17	Travelers Ind Co Of CT	1.68%	\$2,599,394
18	Northland Ins Co	1.62%	\$2,497,626
19	Travelers Ind Co Of Amer	1.57%	\$2,424,518
20	Farm Family Cas Ins Co	1.47%	\$2,265,401
21 22	State Farm Mut Auto Ins Co	1.47%	\$2,265,358
23	Atlantic Specialty Ins Co Charter Oak Fire Ins Co	1.40% 1.25%	\$2,165,705 \$1,935,902
23 24	Nationwide Mut Fire Ins Co	1.25%	\$1,933,902 \$1,808,609
25	Canal Ins Co	1.01%	\$1,561,085
26	Philadelphia Ind Ins Co	0.98%	\$1,512,762
27	Ace Amer Ins Co	0.97%	\$1,494,673
28	Liberty Mut Fire Ins Co	0.95%	\$1,472,265
29	Arch Ins Co	0.93%	\$1,433,151
30	Nationwide Prop & Cas Ins Co	0.89%	\$1,379,837
31	Federal Ins Co	0.88%	\$1,363,433
32	Great Midwest Ins Co	0.81%	\$1,248,193
33	The Cincinnati Ind Co	0.74%	\$1,144,420
34	Nationwide Agribusiness Ins Co	0.74%	\$1,142,829
35	Allstate Ins Co	0.73%	\$1,132,805
36	Insurance Co Of The State Of PA	0.71%	\$1,094,312
37	Empire Fire & Marine Ins Co	0.69%	\$1,068,143
38	Sentinel Ins Co Ltd	0.61%	\$945,787
39	Federated Mut Ins Co	0.52%	\$804,658
40	Phoenix Ins Co	0.52%	\$803,571
41	State Automobile Mut Ins Co	0.52%	\$800,289
42	Markel Ins Co	0.50%	\$779,999
43	North Pointe Ins Co	0.48%	\$749,341
44	Hartford Fire In Co	0.47%	\$725,500

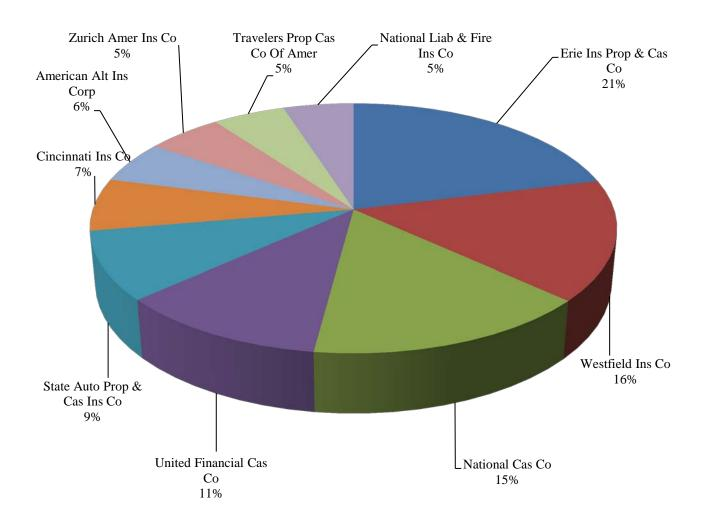
			Direct
		Percent of	Premiums
Rank	Company Name	Market	Earned
45	Motors Ins Corp	0.42%	\$652,180
46	Plaza Ins Co	0.40%	\$611,789
47	White Pine Ins Co	0.38%	\$580,345
48	Cincinnati Cas Co	0.37%	\$570,743
49	Commerce & Industry Ins Co	0.37%	\$567,080
50	Wesco Ins Co	0.35%	\$535,587
51	American Safety Cas Ins Co	0.34%	\$528,843
52 53	American States Ins Co	0.33%	\$515,294
53	Westfield Natl Ins Co	0.33%	\$514,243
54 55	National Amer Ins Co	0.33%	\$508,94
55 56	Illinois Natl Ins Co American Fire & Cas Co	0.31%	\$486,357
50 57		0.30% 0.29%	\$457,660 \$452,814
57 58	Universal Underwriters Ins Co	0.28%	\$452,814 \$435,077
56 59	Ace Prop & Cas Ins Co Great Northern Ins Co	0.28%	\$433,129
60	HDI Gerling Amer Ins Co	0.28%	\$433,129 \$428,469
61	Brotherhood Mut Ins Co	0.27%	\$425,409
62	Travelers Cas Ins Co Of Amer	0.26%	\$408,055
63	Great Divide Ins Co	0.26%	\$400,642
64	Church Mut Ins Co	0.22%	\$338,508
65	Gateway Ins Co	0.22%	\$336,777
66	Federated Serv Ins Co	0.21%	\$320,199
67	Old Republic Ins Co	0.20%	\$316,859
68	Hartford Underwriters Ins Co	0.20%	\$314,021
69	State Farm Fire & Cas Co	0.20%	\$307,865
70	Ohio Security Ins Co	0.20%	\$306,374
71	Stratford Ins Co	0.20%	\$302,152
72	Continental Ins Co	0.19%	\$299,052
73	Associated Ind Corp	0.19%	\$298,163
74	American Guar & Liab Ins	0.18%	\$285,946
75	United States Fire Ins Co	0.18%	\$278,075
76	Greenwich Ins Co	0.16%	\$255,095
77	Guideone Specialty Mut Ins Co	0.16%	\$251,628
78	New Hampshire Ins Co	0.16%	\$251,466
79	Starr Ind & Liab Co	0.16%	\$241,902
80	Sparta Ins Co	0.15%	\$235,456
81	National Continental Ins Co	0.15%	\$230,474
82	Great Amer Assur Co	0.15%	\$229,154
83	Universal Underwriters Of TX Ins	0.15%	\$226,698
84	Zurich Amer Ins Co Of IL	0.15%	\$224,595
85	Ohio Cas Ins Co	0.14%	\$216,994
86	Occidental Fire & Cas Co Of NC	0.14%	\$213,474
87	Everest Natl Ins Co	0.13%	\$196,878
88	BITCO Gen Ins Corp	0.13%	\$195,435

Rank	Company Name	Percent of Market	Direct Premiums Earned
89	Pennsylvania Lumbermens Mut Ins	0.12%	\$190,257
90	Sentry Ins A Mut Co	0.12%	\$190,085
91	American Select Ins Co	0.12%	\$185,118
92	Granite State Ins Co	0.12%	\$181,800
93	Transguard Ins Co Of Amer Inc	0.11%	\$171,532
94	Continental Western Ins Co	0.11%	\$168,490
95	Scottsdale Ind Co	0.11%	\$166,579
96	Pennsylvania Manufacturers Assoc Ins	0.10%	\$156,577
97	Tokio Marine Amer Ins Co	0.10%	\$149,953
98	Government Employees Ins Co	0.09%	\$145,459
99	Southern States Ins Exch	0.09%	\$144,283
100	Crum & Forster Ind Co	0.09%	\$142,564
101	First Natl Ins Co Of Amer	0.09%	\$140,645
102	Hanover Ins Co	0.09%	\$139,624
103	Hartford Ins Co Of The Midwest	0.09%	\$138,014
104	St Paul Mercury Ins Co	0.08%	\$130,762
105	Motorists Commercial Mut Ins Co	0.08%	\$127,505
106	Argonaut Midwest Ins Co	0.08%	\$127,203
107	General Ins Co Of Amer	0.08%	\$122,816
108	Great Amer Ins Co	0.08%	\$120,317
109	Foremost Signature Ins Co	0.08%	\$118,566
110	American Economy Ins Co	0.08%	\$118,273
111	West Amer Ins Co	0.08%	\$117,402
112	Lancer Ins Co	0.07%	\$112,170
113	Employers Ins of Wausau	0.07%	\$109,521
114	New York Marine & Gen Ins Co	0.07%	\$101,519
115	St Paul Guardian Ins Co	0.06%	\$97,303
116	First Guard Ins Co	0.06%	\$96,848
117	Selective Ins Co Of Amer	0.06%	\$93,371
118	Great Amer Ins Co of NY	0.06%	\$89,351
119	Foremost Ins Co Grand Rapids MI	0.06%	\$87,076
120	Continental Cas Co	0.06%	\$86,923
121	Massachusetts Bay Ins Co	0.06%	\$85,941
122	State Natl Ins Co Inc	0.06%	\$85,110
123	QBE Ins Corp	0.05%	\$81,640
124	Great West Cas Co	0.05%	\$77,940
125	Corepointe Ins Co	0.05%	\$77,695
126	National Interstate Ins Co	0.05%	\$77,427
127	Twin City Fire Ins Co	0.05%	\$76,865
128	Transportation Ins Co	0.05%	\$76,218
129	RLI Ins Co	0.05%	\$74,261
130	Hartford Cas Ins Co	0.05%	\$72,920
131	Star Ins Co	0.05%	\$71,656

Rank Company Name Market Earned 132 General Cas Co Of WI 0.05% \$70,243 133 American Family Home Ins Co 0.05% \$70,224 134 Yosemite Ins Co 0.05% \$70,218 135 Seneca Ins Co Inc 0.04% \$66,163 137 Valley Forge Ins Co 0.04% \$66,163 138 Preferred Professional Ins Co 0.04% \$66,483 139 XI. Specialty Ins Co 0.04% \$66,483 140 Nova Cas Co 0.04% \$64,678 141 Maxum Cas Ins Co 0.04% \$66,4278 141 Maxum Cas Ins Co 0.04% \$61,201 144 Cumis Ins Society Inc 0.04% \$54,492 145 Toxu Natl Ins Co 0.04% \$54,492 146 American Automobile Ins Co 0.04% \$54,232 147 American Automobile Ins Co 0.03% \$42,232 148 Liberty Ins Underwriters Inc 0.03% \$34,232 150 <th></th> <th></th> <th></th> <th>Direct</th>				Direct
132 General Cas Co of WI			Percent of	
131				
134				
135				
336				
137				
138				
139 XL Specialty Ins Co				
140 Nova Cas Co 0.04% \$64,278 141 Maxum Cas Ins Co 0.04% \$62,303 142 Great Amer Alliance Ins Co 0.04% \$61,791 143 Vanliner Ins Co 0.04% \$561,791 144 Cumis Ins Society Inc 0.04% \$56,469 145 Torus Natl Ins Co 0.04% \$55,469 146 American Automobile Ins Co 0.04% \$54,936 147 American Ins Co 0.03% \$42,320 148 Liberty Ins Underwriters Inc 0.03% \$41,265 149 Foremost Prop & Cas Ins Co 0.03% \$41,265 150 Safety Natl Cas Corp 0.03% \$40,300 151 Harco Natl Ins Co 0.03% \$39,584 152 American Southern Home Ins Co 0.03% \$39,584 153 Navigators Ins Co 0.02% \$33,304 154 Rockwood Cas Ins Co 0.02% \$37,005 155 Hartford Accident & Ind Co 0.02% \$37,000 156 Assurance Co Of Amer 0.02% \$33,394 157 Pennsylvania Natl Mut Cas Ins Co 0.02% \$33,394 158 XL Ins Amer Inc 0.02% \$31,216 160 First Liberty Ins Corp 0.02% \$31,216 161 Mitsui Sumitomo Ins USA Inc 0.02% \$31,216 162 St Paul Protective Ins Co 0.02% \$32,931 163 Tower Ins Co Of NY 0.02% \$29,301 164 Maryland Cas Co 0.02% \$29,911 165 Employers Mut Cas Co 0.02% \$29,911 166 Wausau Underwriters Ins Co 0.02% \$29,911 167 Firemans Fund Ins Co 0.02% \$22,341 170 Celina Mut Ins Co 0.02% \$23,850 171 Celina Mut Ins Co 0.02% \$23,850 172 Sompo Japan Ins Co 0.02% \$23,850 173 Penrisur Ins Corp 0.02% \$23,851 174 National Fire Ins Corp 0.02% \$23,851 175 National Fire Ins Corp 0.02% \$23,851 176 Celina Mut Ins Co 0.01% \$20,901 177 Amerisure Ins Co 0.01% \$19,905 178 Diamond State Ins Co 0.01% \$19,905 179 Security Natl Ins Co 0.01% \$15,858 180 Federated Rural Electric Ins Exch 0.01% \$15,858 180 Federated Rural Electric Ins Exch 0.01% \$15,858 180 Federated Rural Electric Ins Exch 0.01% \$15,858 180 Federated Rural Electri				
141 Maxum Cas Ins Co				
142 Great Amer Alliance Ins Co				
143 Vanliner Ins Co 0.04% \$61,201 144 Cumis Ins Society Inc 0.04% \$55,469 145 Torus Natl Ins Co 0.04% \$54,936 146 American Automobile Ins Co 0.03% \$42,320 147 American Ins Co 0.03% \$41,265 149 Foremost Prop & Cas Ins Co 0.03% \$41,265 150 Safety Natl Cas Corp 0.03% \$40,300 151 Harco Natl Ins Co 0.03% \$39,584 152 American Southern Home Ins Co 0.03% \$39,584 153 Navigators Ins Co 0.02% \$37,305 154 Rockwood Cas Ins Co 0.02% \$37,305 155 Hartford Accident & Ind Co 0.02% \$37,305 156 Assurance Co Of Amer 0.02% \$33,468 157 Pennsylvania Natl Mut Cas Ins Co 0.02% \$33,574 158 XL Ins Amer Inc 0.02% \$31,514 160 First Liberty Ins Corp 0.02% \$31,216				
144 Cumis Ins Co 0.04% \$554,936 145 Torus Natl Ins Co 0.04% \$54,936 146 American Automobile Ins Co 0.03% \$42,320 148 Liberty Ins Underwriters Inc 0.03% \$41,245 149 Foremost Prop & Cas Ins Co 0.03% \$41,245 150 Safety Natl Cas Corp 0.03% \$40,300 151 Harco Natl Ins Co 0.03% \$39,545 152 American Southern Home Ins Co 0.03% \$39,545 153 Navigators Ins Co 0.02% \$38,346 154 Rockwood Cas Ins Co 0.02% \$37,305 155 Hartford Accident & Ind Co 0.02% \$37,305 156 Assurance Co Of Amer 0.02% \$34,684 157 Pennsylvania Natl Mut Cas Ins Co 0.02% \$33,374 158 XL Ins Amer Inc 0.02% \$31,314 160 First Liberty Ins Corp 0.02% \$31,214 161 Misui Sumitomo Ins USA Inc 0.02% \$29,913 <				
145 Torus Natl Ins Co 0.04% \$54,936 146 American Automobile Ins Co 0.04% \$54,272 147 American Ins Co 0.03% \$42,320 148 Liberty Ins Underwriters Inc 0.03% \$41,265 149 Foremost Prop & Cas Ins Co 0.03% \$40,300 150 Safety Natl Cas Corp 0.03% \$40,300 151 Harco Natl Ins Co 0.03% \$39,584 152 American Southern Home Ins Co 0.03% \$39,584 153 Navigators Ins Co 0.02% \$33,305 154 Rockwood Cas Ins Co 0.02% \$37,305 155 Hartford Accident & Ind Co 0.02% \$37,000 156 Assurance Co Of Amer 0.02% \$33,974 157 Pennsylvania Natl Mut Cas Ins Co 0.02% \$33,974 158 XL Ins Amer Inc 0.02% \$31,134 160 First Liberty Ins Corp 0.02% \$31,134 161 Mitsui Sumitomo Ins USA Inc 0.02% \$29,31				
146 American Automobile Ins Co 0.03% \$54,272 147 American Ins Co 0.03% \$42,320 148 Liberty Ins Underwriters Inc 0.03% \$41,245 149 Foremost Prop & Cas Ins Co 0.03% \$40,300 150 Safety Natl Cas Corp 0.03% \$30,854 151 Harco Natl Ins Co 0.03% \$39,584 152 American Southern Home Ins Co 0.03% \$39,584 153 Navigators Ins Co 0.02% \$33,305 154 Rockwood Cas Ins Co 0.02% \$37,005 155 Hartford Accident & Ind Co 0.02% \$37,005 156 Assurance Co Of Amer 0.02% \$34,684 157 Pennsylvania Natl Mut Cas Ins Co 0.02% \$31,357 158 XL Ins Amer Inc 0.02% \$31,314 160 First Liberty Ins Corp 0.02% \$31,314 161 Mitsui Sumitomo Ins USA Inc 0.02% \$32,31 162 St Paul Protective Ins Co 0.02% \$29,391<		· · · · · · · · · · · · · · · · · · ·		
147 American Ins Co 0.03% \$42,320 148 Liberty Ins Underwriters Inc 0.03% \$41,265 149 Foremost Prop & Cas Ins Co 0.03% \$40,300 150 Safety Natl Cas Corp 0.03% \$39,584 151 Harco Natl Ins Co 0.03% \$39,584 152 American Southern Home Ins Co 0.03% \$39,584 153 Navigators Ins Co 0.02% \$33,346 154 Rockwood Cas Ins Co 0.02% \$37,300 155 Hartford Accident & Ind Co 0.02% \$37,000 156 Assurance Co Of Amer 0.02% \$31,700 158 XL Ins Amer Inc 0.02% \$31,574 158 XL Ins Amer Inc 0.02% \$31,574 159 ARCOA RRG Inc 0.02% \$31,514 160 First Liberty Ins Corp 0.02% \$31,214 161 Mitsui Sumitomo Ins USA Inc 0.02% \$32,29 162 St Paul Protective Ins Co 0.02% \$22,39				
148 Liberty Ins Underwriters Inc 0.03% \$41,265 149 Foremost Prop & Cas Ins Co 0.03% \$41,245 150 Safety Natl Cas Corp 0.03% \$40,300 151 Harco Natl Ins Co 0.03% \$39,584 152 American Southern Home Ins Co 0.03% \$39,545 153 Navigators Ins Co 0.02% \$33,346 154 Rockwood Cas Ins Co 0.02% \$37,305 155 Hartford Accident & Ind Co 0.02% \$37,000 156 Assurance Co Of Amer 0.02% \$33,974 157 Pennsylvania Natl Mut Cas Ins Co 0.02% \$33,974 158 XL Ins Amer Inc 0.02% \$31,514 160 First Liberty Ins Corp 0.02% \$31,314 161 Mitsui Sumitomo Ins USA Inc 0.02% \$31,084 162 St Paul Protective Ins Co 0.02% \$29,319 163 Tower Ins Co Of NY 0.02% \$29,013 164 Maryland Cas Co 0.02% \$22,856		American Automobile Ins Co		
149				
150		Liberty Ins Underwriters Inc	0.03%	\$41,265
151 Harco Natl Ins Co 0.03% \$39,584 152 American Southern Home Ins Co 0.03% \$39,545 153 Navigators Ins Co 0.02% \$38,346 154 Rockwood Cas Ins Co 0.02% \$37,305 155 Hartford Accident & Ind Co 0.02% \$37,000 156 Assurance Co Of Amer 0.02% \$33,974 157 Pennsylvania Natl Mut Cas Ins Co 0.02% \$33,974 158 XL Ins Amer Inc 0.02% \$31,557 159 ARCOA RRG Inc 0.02% \$31,314 160 First Liberty Ins Corp 0.02% \$31,216 161 Mitsui Sumitomo Ins USA Inc 0.02% \$31,318 162 St Paul Protective Ins Co 0.02% \$29,913 163 Tower Ins Co Of NY 0.02% \$29,913 164 Maryland Cas Co 0.02% \$28,630 165 Employers Mut Cas Co 0.02% \$28,630 166 Wausau Underwriters Ins Co 0.02% \$25,818 <tr< td=""><td></td><td>Foremost Prop & Cas Ins Co</td><td>0.03%</td><td>\$41,245</td></tr<>		Foremost Prop & Cas Ins Co	0.03%	\$41,245
152 American Southern Home Ins Co 0.03% \$39,545 153 Navigators Ins Co 0.02% \$38,346 154 Rockwood Cas Ins Co 0.02% \$37,305 155 Hartford Accident & Ind Co 0.02% \$37,000 156 Assurance Co Of Amer 0.02% \$34,684 157 Pennsylvania Natl Mut Cas Ins Co 0.02% \$33,974 158 XL Ins Amer Inc 0.02% \$31,517 159 ARCOA RRG Inc 0.02% \$31,314 160 First Liberty Ins Corp 0.02% \$31,216 161 Mitsui Sumitomo Ins USA Inc 0.02% \$31,084 162 St Paul Protective Ins Co 0.02% \$29,391 163 Tower Ins Co Of NY 0.02% \$29,391 164 Maryland Cas Co 0.02% \$28,630 165 Employers Mut Cas Co 0.02% \$28,630 166 Wausau Underwriters Ins Co 0.02% \$25,818 168 American Southern Ins Co 0.02% \$24,512	150			\$40,300
153 Navigators Ins Co 0.02% \$38,346 154 Rockwood Cas Ins Co 0.02% \$37,305 155 Hartford Accident & Ind Co 0.02% \$34,000 156 Assurance Co Of Amer 0.02% \$34,684 157 Pennsylvania Natl Mut Cas Ins Co 0.02% \$33,974 158 XL Ins Amer Inc 0.02% \$31,1557 159 ARCOA RRG Inc 0.02% \$31,314 160 First Liberty Ins Corp 0.02% \$31,214 161 Mitsui Sumitomo Ins USA Inc 0.02% \$31,084 162 St Paul Protective Ins Co 0.02% \$29,911 163 Tower Ins Co Of NY 0.02% \$29,911 164 Maryland Cas Co 0.02% \$28,630 165 Employers Mut Cas Co 0.02% \$28,560 166 Wausau Underwriters Ins Co 0.02% \$25,818 168 American Southern Ins Co 0.02% \$25,818 169 Imperium Ins Co 0.02% \$23,3415			0.03%	\$39,584
154 Rockwood Cas Ins Co 0.02% \$37,305 155 Hartford Accident & Ind Co 0.02% \$37,000 156 Assurance Co Of Amer 0.02% \$34,684 157 Pennsylvania Natl Mut Cas Ins Co 0.02% \$33,974 158 XL Ins Amer Inc 0.02% \$31,557 159 ARCOA RRG Inc 0.02% \$31,314 160 First Liberty Ins Corp 0.02% \$31,216 161 Mitsui Sumitomo Ins USA Inc 0.02% \$31,084 162 St Paul Protective Ins Co 0.02% \$29,91 163 Tower Ins Co Of NY 0.02% \$29,013 164 Maryland Cas Co 0.02% \$28,630 165 Employers Mut Cas Co 0.02% \$28,560 166 Wausau Underwriters Ins Co 0.02% \$25,818 168 American Southern Ins Co 0.02% \$25,818 168 American Southern Ins Co 0.02% \$23,827 170 Liberty Ins Corp 0.02% \$23,827 <tr< td=""><td></td><td></td><td>0.03%</td><td>\$39,545</td></tr<>			0.03%	\$39,545
155 Hartford Accident & Ind Co 0.02% \$37,000 156 Assurance Co Of Amer 0.02% \$34,684 157 Pennsylvania Natl Mut Cas Ins Co 0.02% \$33,974 158 XL Ins Amer Inc 0.02% \$31,557 159 ARCOA RRG Inc 0.02% \$31,314 160 First Liberty Ins Corp 0.02% \$31,216 161 Mitsui Sumitomo Ins USA Inc 0.02% \$31,084 162 St Paul Protective Ins Co 0.02% \$29,391 163 Tower Ins Co Of NY 0.02% \$29,391 164 Maryland Cas Co 0.02% \$28,630 165 Employers Mut Cas Co 0.02% \$28,630 166 Wausau Underwriters Ins Co 0.02% \$28,560 167 Firemans Fund Ins Co 0.02% \$25,818 168 American Southern Ins Co 0.02% \$23,815 169 Imperium Ins Co 0.02% \$23,815 171 Celina Mut Ins Co 0.02% \$23,815	153	Navigators Ins Co	0.02%	\$38,346
156 Assurance Co Of Amer 0.02% \$34,684 157 Pennsylvania Natl Mut Cas Ins Co 0.02% \$33,974 158 XL Ins Amer Inc 0.02% \$31,557 159 ARCOA RRG Inc 0.02% \$31,314 160 First Liberty Ins Corp 0.02% \$31,216 161 Mitsui Sumitomo Ins USA Inc 0.02% \$31,084 162 St Paul Protective Ins Co 0.02% \$29,391 163 Tower Ins Co Of NY 0.02% \$29,013 164 Maryland Cas Co 0.02% \$28,630 165 Employers Mut Cas Co 0.02% \$28,560 166 Wausau Underwriters Ins Co 0.02% \$25,818 168 American Southern Ins Co 0.02% \$25,818 168 American Southern Ins Co 0.02% \$23,415 170 Liberty Ins Corp 0.02% \$23,415 171 Celina Mut Ins Co 0.01% \$22,836 172 Sompo Japan Ins Co of Amer 0.01% \$20,901	154	Rockwood Cas Ins Co	0.02%	\$37,305
157 Pennsylvania Natl Mut Cas Ins Co 0.02% \$33,974 158 XL Ins Amer Inc 0.02% \$31,557 159 ARCOA RRG Inc 0.02% \$31,314 160 First Liberty Ins Corp 0.02% \$31,216 161 Mitsui Sumitomo Ins USA Inc 0.02% \$31,084 162 St Paul Protective Ins Co 0.02% \$29,391 163 Tower Ins Co Of NY 0.02% \$29,013 164 Maryland Cas Co 0.02% \$28,630 165 Employers Mut Cas Co 0.02% \$28,630 165 Employers Mut Cas Co 0.02% \$28,630 166 Wausau Underwriters Ins Co 0.02% \$22,610 167 Firemans Fund Ins Co 0.02% \$22,518 168 American Southern Ins Co 0.02% \$23,812 169 Imperium Ins Co 0.02% \$23,827 170 Liberty Ins Corp 0.02% \$23,812 171 Celina Mut Ins Co 0.01% \$22,845 17	155	Hartford Accident & Ind Co	0.02%	\$37,000
158 XL Ins Amer Inc 0.02% \$31,557 159 ARCOA RRG Inc 0.02% \$31,314 160 First Liberty Ins Corp 0.02% \$31,216 161 Mitsui Sumitomo Ins USA Inc 0.02% \$31,084 162 St Paul Protective Ins Co 0.02% \$29,391 163 Tower Ins Co Of NY 0.02% \$29,013 164 Maryland Cas Co 0.02% \$28,630 165 Employers Mut Cas Co 0.02% \$28,560 166 Wausau Underwriters Ins Co 0.02% \$25,210 167 Firemans Fund Ins Co 0.02% \$25,818 168 American Southern Ins Co 0.02% \$24,512 169 Imperium Ins Co 0.02% \$23,827 170 Liberty Ins Corp 0.02% \$23,415 171 Celina Mut Ins Co 0.01% \$22,836 172 Sompo Japan Ins Co of Amer 0.01% \$22,741 173 Electric Ins Co 0.01% \$20,901 174	156	Assurance Co Of Amer	0.02%	\$34,684
159 ARCOA RRG Inc 0.02% \$31,314 160 First Liberty Ins Corp 0.02% \$31,216 161 Mitsui Sumitomo Ins USA Inc 0.02% \$31,084 162 St Paul Protective Ins Co 0.02% \$29,391 163 Tower Ins Co Of NY 0.02% \$28,630 164 Maryland Cas Co 0.02% \$28,630 165 Employers Mut Cas Co 0.02% \$28,560 166 Wausau Underwriters Ins Co 0.02% \$25,818 168 American Southern Ins Co 0.02% \$25,818 168 American Southern Ins Co 0.02% \$23,827 170 Liberty Ins Corp 0.02% \$23,827 171 Celina Mut Ins Co 0.01% \$22,836 172 Sompo Japan Ins Co of Amer 0.01% \$22,836 175 National Ind Co 0.01% \$20,901 174 National Fire Ins Co Of Hartford 0.01% \$19,952 176 Old Republic Gen Ins Corp 0.01% \$19,407 177 Amerisure Ins Co 0.01% \$15,284 <tr< td=""><td>157</td><td>Pennsylvania Natl Mut Cas Ins Co</td><td>0.02%</td><td>\$33,974</td></tr<>	157	Pennsylvania Natl Mut Cas Ins Co	0.02%	\$33,974
160 First Liberty Ins Corp 0.02% \$31,216 161 Mitsui Sumitomo Ins USA Inc 0.02% \$31,084 162 St Paul Protective Ins Co 0.02% \$29,391 163 Tower Ins Co Of NY 0.02% \$29,013 164 Maryland Cas Co 0.02% \$28,630 165 Employers Mut Cas Co 0.02% \$28,560 166 Wausau Underwriters Ins Co 0.02% \$25,818 167 Firemans Fund Ins Co 0.02% \$25,818 168 American Southern Ins Co 0.02% \$24,512 169 Imperium Ins Co 0.02% \$23,827 170 Liberty Ins Corp 0.02% \$23,415 171 Celina Mut Ins Co 0.01% \$22,836 172 Sompo Japan Ins Co of Amer 0.01% \$22,741 173 Electric Ins Co 0.01% \$20,901 174 National Fire Ins Co of Hartford 0.01% \$20,845 175 National Fire Ins Co Of Hartford 0.01% \$19,407 <td></td> <td></td> <td>0.02%</td> <td></td>			0.02%	
161 Mitsui Sumitomo Ins USA Inc 0.02% \$31,084 162 St Paul Protective Ins Co 0.02% \$29,391 163 Tower Ins Co Of NY 0.02% \$29,013 164 Maryland Cas Co 0.02% \$28,630 165 Employers Mut Cas Co 0.02% \$28,560 166 Wausau Underwriters Ins Co 0.02% \$26,210 167 Firemans Fund Ins Co 0.02% \$25,818 168 American Southern Ins Co 0.02% \$24,512 169 Imperium Ins Co 0.02% \$23,827 170 Liberty Ins Corp 0.02% \$23,415 171 Celina Mut Ins Co 0.01% \$22,336 172 Sompo Japan Ins Co of Amer 0.01% \$22,741 173 Electric Ins Co 0.01% \$20,901 174 National Fire Ins Co Of Hartford 0.01% \$20,845 175 National Fire Ins Co Of Hartford 0.01% \$19,407 177 Amerisure Ins Co 0.01% \$17,198 178 Diamond State Ins Co 0.01% \$15,284	159	ARCOA RRG Inc	0.02%	\$31,314
162 St Paul Protective Ins Co 0.02% \$29,391 163 Tower Ins Co Of NY 0.02% \$29,013 164 Maryland Cas Co 0.02% \$28,630 165 Employers Mut Cas Co 0.02% \$28,560 166 Wausau Underwriters Ins Co 0.02% \$26,210 167 Firemans Fund Ins Co 0.02% \$25,818 168 American Southern Ins Co 0.02% \$24,512 169 Imperium Ins Co 0.02% \$23,827 170 Liberty Ins Corp 0.02% \$23,415 171 Celina Mut Ins Co 0.01% \$22,836 172 Sompo Japan Ins Co of Amer 0.01% \$22,741 173 Electric Ins Co 0.01% \$20,901 174 National Ind Co 0.01% \$20,945 175 National Fire Ins Co Of Hartford 0.01% \$19,952 176 Old Republic Gen Ins Corp 0.01% \$17,198 178 Diamond State Ins Co 0.01% \$16,284 <t< td=""><td>160</td><td>First Liberty Ins Corp</td><td>0.02%</td><td>\$31,216</td></t<>	160	First Liberty Ins Corp	0.02%	\$31,216
163 Tower Ins Co Of NY 0.02% \$29,013 164 Maryland Cas Co 0.02% \$28,630 165 Employers Mut Cas Co 0.02% \$28,560 166 Wausau Underwriters Ins Co 0.02% \$26,210 167 Firemans Fund Ins Co 0.02% \$25,818 168 American Southern Ins Co 0.02% \$24,512 169 Imperium Ins Co 0.02% \$23,827 170 Liberty Ins Corp 0.02% \$23,415 171 Celina Mut Ins Co 0.01% \$22,836 172 Sompo Japan Ins Co of Amer 0.01% \$22,741 173 Electric Ins Co 0.01% \$20,945 175 National Ind Co 0.01% \$20,845 175 National Fire Ins Co Of Hartford 0.01% \$19,952 176 Old Republic Gen Ins Corp 0.01% \$19,407 177 Amerisure Ins Co 0.01% \$17,198 178 Diamond State Ins Co 0.01% \$15,837 180 Federated Rural Electric Ins Exch 0.01% \$15,837	161	Mitsui Sumitomo Ins USA Inc	0.02%	\$31,084
164 Maryland Cas Co 0.02% \$28,630 165 Employers Mut Cas Co 0.02% \$28,560 166 Wausau Underwriters Ins Co 0.02% \$26,210 167 Firemans Fund Ins Co 0.02% \$25,818 168 American Southern Ins Co 0.02% \$24,512 169 Imperium Ins Co 0.02% \$23,827 170 Liberty Ins Corp 0.02% \$23,415 171 Celina Mut Ins Co 0.01% \$22,836 172 Sompo Japan Ins Co of Amer 0.01% \$22,741 173 Electric Ins Co 0.01% \$20,901 174 National Ind Co 0.01% \$20,901 175 National Fire Ins Co Of Hartford 0.01% \$19,952 176 Old Republic Gen Ins Corp 0.01% \$17,198 178 Diamond State Ins Co 0.01% \$17,198 179 Security Natl Ins Co 0.01% \$15,837 180 Federated Rural Electric Ins Exch 0.01% \$15,485 181 Mitsui Sumitomo Ins Co of Amer 0.01% \$15,485	162	St Paul Protective Ins Co	0.02%	\$29,391
165 Employers Mut Cas Co 0.02% \$28,560 166 Wausau Underwriters Ins Co 0.02% \$26,210 167 Firemans Fund Ins Co 0.02% \$25,818 168 American Southern Ins Co 0.02% \$24,512 169 Imperium Ins Co 0.02% \$23,827 170 Liberty Ins Corp 0.02% \$23,415 171 Celina Mut Ins Co 0.01% \$22,836 172 Sompo Japan Ins Co of Amer 0.01% \$22,741 173 Electric Ins Co 0.01% \$20,901 174 National Ind Co 0.01% \$20,945 175 National Fire Ins Co Of Hartford 0.01% \$19,952 176 Old Republic Gen Ins Corp 0.01% \$19,407 177 Amerisure Ins Co 0.01% \$17,198 178 Diamond State Ins Co 0.01% \$15,837 180 Federated Rural Electric Ins Exch 0.01% \$15,837 181 Mitsui Sumitomo Ins Co of Amer 0.01% \$15,485	163	Tower Ins Co Of NY	0.02%	\$29,013
166 Wausau Underwriters Ins Co 0.02% \$26,210 167 Firemans Fund Ins Co 0.02% \$25,818 168 American Southern Ins Co 0.02% \$24,512 169 Imperium Ins Co 0.02% \$23,827 170 Liberty Ins Corp 0.02% \$23,415 171 Celina Mut Ins Co 0.01% \$22,836 172 Sompo Japan Ins Co of Amer 0.01% \$22,741 173 Electric Ins Co 0.01% \$20,901 174 National Ind Co 0.01% \$20,845 175 National Fire Ins Co Of Hartford 0.01% \$19,952 176 Old Republic Gen Ins Corp 0.01% \$19,407 177 Amerisure Ins Co 0.01% \$17,198 178 Diamond State Ins Co 0.01% \$16,284 179 Security Natl Ins Co 0.01% \$15,837 180 Federated Rural Electric Ins Exch 0.01% \$15,337 181 Mitsui Sumitomo Ins Co of Amer 0.01% \$15,485	164	Maryland Cas Co	0.02%	\$28,630
167 Firemans Fund Ins Co 0.02% \$25,818 168 American Southern Ins Co 0.02% \$24,512 169 Imperium Ins Co 0.02% \$23,827 170 Liberty Ins Corp 0.02% \$23,415 171 Celina Mut Ins Co 0.01% \$22,836 172 Sompo Japan Ins Co of Amer 0.01% \$22,741 173 Electric Ins Co 0.01% \$20,901 174 National Ind Co 0.01% \$20,901 175 National Fire Ins Co Of Hartford 0.01% \$19,952 176 Old Republic Gen Ins Corp 0.01% \$19,407 177 Amerisure Ins Co 0.01% \$17,198 178 Diamond State Ins Co 0.01% \$15,837 180 Federated Rural Electric Ins Exch 0.01% \$15,837 181 Mitsui Sumitomo Ins Co of Amer 0.01% \$15,485	165	Employers Mut Cas Co	0.02%	\$28,560
168 American Southern Ins Co 0.02% \$24,512 169 Imperium Ins Co 0.02% \$23,827 170 Liberty Ins Corp 0.02% \$23,415 171 Celina Mut Ins Co 0.01% \$22,836 172 Sompo Japan Ins Co of Amer 0.01% \$22,741 173 Electric Ins Co 0.01% \$20,901 174 National Ind Co 0.01% \$20,845 175 National Fire Ins Co Of Hartford 0.01% \$19,952 176 Old Republic Gen Ins Corp 0.01% \$19,407 177 Amerisure Ins Co 0.01% \$17,198 178 Diamond State Ins Co 0.01% \$16,284 179 Security Natl Ins Co 0.01% \$15,837 180 Federated Rural Electric Ins Exch 0.01% \$15,537 181 Mitsui Sumitomo Ins Co of Amer 0.01% \$15,485	166	Wausau Underwriters Ins Co	0.02%	\$26,210
169 Imperium Ins Co 0.02% \$23,827 170 Liberty Ins Corp 0.02% \$23,415 171 Celina Mut Ins Co 0.01% \$22,836 172 Sompo Japan Ins Co of Amer 0.01% \$22,741 173 Electric Ins Co 0.01% \$20,901 174 National Ind Co 0.01% \$20,845 175 National Fire Ins Co Of Hartford 0.01% \$19,952 176 Old Republic Gen Ins Corp 0.01% \$19,407 177 Amerisure Ins Co 0.01% \$17,198 178 Diamond State Ins Co 0.01% \$16,284 179 Security Natl Ins Co 0.01% \$15,837 180 Federated Rural Electric Ins Exch 0.01% \$15,537 181 Mitsui Sumitomo Ins Co of Amer 0.01% \$15,485	167	Firemans Fund Ins Co	0.02%	\$25,818
170 Liberty Ins Corp 0.02% \$23,415 171 Celina Mut Ins Co 0.01% \$22,836 172 Sompo Japan Ins Co of Amer 0.01% \$22,741 173 Electric Ins Co 0.01% \$20,901 174 National Ind Co 0.01% \$20,845 175 National Fire Ins Co Of Hartford 0.01% \$19,952 176 Old Republic Gen Ins Corp 0.01% \$19,407 177 Amerisure Ins Co 0.01% \$17,198 178 Diamond State Ins Co 0.01% \$16,284 179 Security Natl Ins Co 0.01% \$15,837 180 Federated Rural Electric Ins Exch 0.01% \$15,537 181 Mitsui Sumitomo Ins Co of Amer 0.01% \$15,485	168	American Southern Ins Co	0.02%	
171 Celina Mut Ins Co 0.01% \$22,836 172 Sompo Japan Ins Co of Amer 0.01% \$22,741 173 Electric Ins Co 0.01% \$20,901 174 National Ind Co 0.01% \$20,845 175 National Fire Ins Co Of Hartford 0.01% \$19,952 176 Old Republic Gen Ins Corp 0.01% \$19,407 177 Amerisure Ins Co 0.01% \$17,198 178 Diamond State Ins Co 0.01% \$16,284 179 Security Natl Ins Co 0.01% \$15,837 180 Federated Rural Electric Ins Exch 0.01% \$15,537 181 Mitsui Sumitomo Ins Co of Amer 0.01% \$15,485	169	Imperium Ins Co	0.02%	\$23,827
172 Sompo Japan Ins Co of Amer 0.01% \$22,741 173 Electric Ins Co 0.01% \$20,901 174 National Ind Co 0.01% \$20,845 175 National Fire Ins Co Of Hartford 0.01% \$19,952 176 Old Republic Gen Ins Corp 0.01% \$19,407 177 Amerisure Ins Co 0.01% \$17,198 178 Diamond State Ins Co 0.01% \$16,284 179 Security Natl Ins Co 0.01% \$15,837 180 Federated Rural Electric Ins Exch 0.01% \$15,537 181 Mitsui Sumitomo Ins Co of Amer 0.01% \$15,485	170	Liberty Ins Corp	0.02%	\$23,415
173 Electric Ins Co 0.01% \$20,901 174 National Ind Co 0.01% \$20,845 175 National Fire Ins Co Of Hartford 0.01% \$19,952 176 Old Republic Gen Ins Corp 0.01% \$19,407 177 Amerisure Ins Co 0.01% \$17,198 178 Diamond State Ins Co 0.01% \$16,284 179 Security Natl Ins Co 0.01% \$15,837 180 Federated Rural Electric Ins Exch 0.01% \$15,537 181 Mitsui Sumitomo Ins Co of Amer 0.01% \$15,485	171	Celina Mut Ins Co	0.01%	\$22,836
174 National Ind Co 0.01% \$20,845 175 National Fire Ins Co Of Hartford 0.01% \$19,952 176 Old Republic Gen Ins Corp 0.01% \$19,407 177 Amerisure Ins Co 0.01% \$17,198 178 Diamond State Ins Co 0.01% \$16,284 179 Security Natl Ins Co 0.01% \$15,837 180 Federated Rural Electric Ins Exch 0.01% \$15,537 181 Mitsui Sumitomo Ins Co of Amer 0.01% \$15,485	172	Sompo Japan Ins Co of Amer	0.01%	\$22,741
175 National Fire Ins Co Of Hartford 0.01% \$19,952 176 Old Republic Gen Ins Corp 0.01% \$19,407 177 Amerisure Ins Co 0.01% \$17,198 178 Diamond State Ins Co 0.01% \$16,284 179 Security Natl Ins Co 0.01% \$15,837 180 Federated Rural Electric Ins Exch 0.01% \$15,537 181 Mitsui Sumitomo Ins Co of Amer 0.01% \$15,485	173	Electric Ins Co	0.01%	\$20,901
176 Old Republic Gen Ins Corp 0.01% \$19,407 177 Amerisure Ins Co 0.01% \$17,198 178 Diamond State Ins Co 0.01% \$16,284 179 Security Natl Ins Co 0.01% \$15,837 180 Federated Rural Electric Ins Exch 0.01% \$15,537 181 Mitsui Sumitomo Ins Co of Amer 0.01% \$15,485	174	National Ind Co	0.01%	\$20,845
177 Amerisure Ins Co 0.01% \$17,198 178 Diamond State Ins Co 0.01% \$16,284 179 Security Natl Ins Co 0.01% \$15,837 180 Federated Rural Electric Ins Exch 0.01% \$15,537 181 Mitsui Sumitomo Ins Co of Amer 0.01% \$15,485	175	National Fire Ins Co Of Hartford	0.01%	\$19,952
178 Diamond State Ins Co 0.01% \$16,284 179 Security Natl Ins Co 0.01% \$15,837 180 Federated Rural Electric Ins Exch 0.01% \$15,537 181 Mitsui Sumitomo Ins Co of Amer 0.01% \$15,485	176	Old Republic Gen Ins Corp	0.01%	\$19,407
179 Security Natl Ins Co 0.01% \$15,837 180 Federated Rural Electric Ins Exch 0.01% \$15,537 181 Mitsui Sumitomo Ins Co of Amer 0.01% \$15,485	177	Amerisure Ins Co	0.01%	\$17,198
180 Federated Rural Electric Ins Exch 0.01% \$15,537 181 Mitsui Sumitomo Ins Co of Amer 0.01% \$15,485	178	Diamond State Ins Co	0.01%	\$16,284
181 Mitsui Sumitomo Ins Co of Amer 0.01% \$15,485	179	Security Natl Ins Co	0.01%	\$15,837
181 Mitsui Sumitomo Ins Co of Amer 0.01% \$15,485	180	Federated Rural Electric Ins Exch	0.01%	\$15,537
		Mitsui Sumitomo Ins Co of Amer	0.01%	
	182	Procentury Ins Co	0.01%	\$15,466

		D 4 6	Direct
D I.	Common Name	Percent of	Premiums
Rank	Company Name	Market	Earned
183 184	Praetorian Ins Co	0.01% 0.01%	\$14,146
185	Axis Ins Co	0.01%	\$13,874
186	Firemens Ins Co Of Washington DC		\$12,898
187	Berkley Natl Ins Co	0.01%	\$11,850
188	American Modern Home Ins Co LM Ins Corp	0.01% 0.01%	\$10,216 \$9,722
189	Farmland Mut Ins Co	0.01%	\$8,264
190	Discover Prop & Cas Ins Co	0.01%	\$7,711
190	Knightbrook Ins Co	0.00%	\$7,711
191	National Surety Corp	0.00%	\$6,562
192	Pharmacists Mut Ins Co	0.00%	\$6,520
193	Berkley Regional Ins Co	0.00%	\$6,449
194	Liberty Mut Ins Co	0.00%	\$6,394
196	•	0.00%	\$5,879
190	Property & Cas Ins Co Of Hartford Argonaut Great Central Ins Co	0.00%	\$5,261
197	Utica Mut Ins Co	0.00%	\$5,084
198	Indiana Lumbermens Mut Ins Co	0.00%	\$4,895
200	Wausau Business Ins Co	0.00%	\$4,525
200	Balboa Ins Co	0.00%	\$4,372
201	Spirit Commercial Auto RRG Inc	0.00%	\$3,997
202	Northern Ins Co Of NY	0.00%	\$3,792
203	American Cas Co Of Reading PA	0.00%	\$3,792
204	North River Ins Co	0.00%	\$3,770
206	Vigilant Ins Co	0.00%	\$3,381
207	Amerisure Mut Ins Co	0.00%	\$2,503
207	Ameo Ins Co	0.00%	\$2,366
209	American Hallmark Ins Co Of TX	0.00%	\$2,360
210	Companion Prop & Cas Ins Co	0.00%	\$1,895
210	Pennsylvania Manufacturers Ind Co	0.00%	\$1,418
212	Allied World Specialty Ins Co	0.00%	\$1,299
213	American Road Ins Co	0.00%	\$1,064
214	AmeriGuard RRG Inc	0.00%	\$1,034
215	T H E Ins Co	0.00%	\$1,022
216	Inland Mut Ins Co	0.00%	\$821
217	Indemnity Ins Co Of North Amer	0.00%	\$528
218	AIG Prop Cas Co	0.00%	\$471
219	Samsung Fire & Marine Ins Co Ltd	0.00%	\$469
220	Depositors Ins Co	0.00%	\$75
221	Allstate Ind Co	0.00%	(\$183)
222	Insurance Co of N Amer	0.00%	(\$1,136)
223	Ace Fire Underwriters Ins Co	0.00%	(\$3,533)
224	American Home Assur Co	-0.07%	(\$115,801)
221	American Home Assur Co	0.0770	(\$113,001)
	Total for Top 10 Insurers	47.08%	\$72,791,403
	Total for All Other Insurers	52.92%	\$81,815,024
	Total for All Insurers	100.00%	\$154,606,427

Commercial Auto
Graph Reflects Top 10 Insurers' Percentage of Market



Commercial Multi-Peril (Liability)

Rank	Company Name	Percent of Market	Direct Premiums Earned
1	Erie Ins Prop & Cas Co	17.22%	\$11,354,234
2	Westfield Ins Co	13.15%	\$8,669,604
3	Cincinnati Ins Co	5.08%	\$3,350,804
4	Federal Ins Co	4.53%	\$2,987,224
5	State Auto Prop & Cas Ins Co	4.46%	\$2,944,423
6	Nationwide Mut Ins Co	3.63%	\$2,395,011
7	Philadelphia Ind Ins Co	3.47%	\$2,291,467
8	American Alt Ins Corp	3.01%	\$1,986,865
9	Charter Oak Fire Ins Co	2.27%	\$1,498,990
10	Nationwide Prop & Cas Ins Co	2.13%	\$1,407,709
11	Phoenix Ins Co	1.92%	\$1,265,394
12	Travelers Ind Co Of CT	1.89%	\$1,247,754
13	State Farm Fire & Cas Co	1.69%	\$1,115,211
14	Travelers Ind Co Of Amer	1.68%	\$1,107,090
15	Travelers Cas Ins Co Of Amer	1.64%	\$1,078,635
16	Church Mut Ins Co	1.52%	\$1,004,044
17	Travelers Prop Cas Co Of Amer	1.48%	\$974,984
18	Farmers Mech Mut Fire Ins Of WV	1.44%	\$948,684
19	Farm Family Cas Ins Co	1.42%	\$934,732
20	American Fire & Cas Co	1.39%	\$915,286
21	Nationwide Mut Fire Ins Co	1.26%	\$829,215
22	Brotherhood Mut Ins Co	1.15%	\$756,319
23	Travelers Ind Co	1.10%	\$727,157
24	Arch Ins Co	1.08%	\$711,824
25	Sentinel Ins Co Ltd	1.07%	\$704,202
26	Westfield Natl Ins Co	0.97%	\$640,806
27	Guideone Specialty Mut Ins Co	0.97%	\$638,413
28	Guideone Mut Ins Co	0.85%	\$562,657
29	Great Midwest Ins Co	0.85%	\$559,207
30	The Cincinnati Ind Co	0.79%	\$523,877
31	Great Northern Ins Co	0.70%	\$464,454
32	Ohio Security Ins Co	0.69%	\$456,848
33	Farmers Mut Ins Co	0.68%	\$450,089
34	Farmers & Mechanics Fire & Cas Ins I	0.56%	\$366,915
35	Markel Ins Co	0.54%	\$355,804
36	Hanover Ins Co	0.49%	\$321,893
37	Hartford Cas Ins Co	0.49%	\$321,361
38	Hartford Fire In Co	0.45%	\$298,182
39	Allstate Ins Co	0.45%	\$296,094
40	BITCO Gen Ins Corp	0.44%	\$288,211
41	Motorists Mut Ins Co	0.44%	\$287,740
42	Granite State Ins Co	0.39%	\$259,455
43	National Fire Ins Co Of Hartford	0.37%	\$247,068
44	Valley Forge Ins Co	0.34%	\$226,509
45	Allstate Ind Co	0.31%	\$206,656
46	Cincinnati Cas Co	0.31%	\$201,885
47	American Select Ins Co	0.30%	\$197,689
48	New Hampshire Ins Co	0.29%	\$192,900
49	Continental Cas Co	0.29%	\$190,935
50	State Automobile Mut Ins Co	0.23%	\$154,068
51	Zurich Amer Ins Co	0.23%	\$150,723
52	Foremost Signature Ins Co	0.23%	\$150,396
53	Federated Mut Ins Co	0.22%	\$148,351
54	United States Fire Ins Co	0.22%	\$146,547

Commercial Multi-Peril (Liability) continued

Rank Company Name Market Earned 55 Foremost Ins Co Grand Rapids MI 0.22% \$146,541 56 Seneca Ins Co Inc 0.22% \$142,593 57 Illinois Natl Ins Co 0.21% \$138,110 58 Nova Cas Co 0.18% \$120,720 59 American Economy Ins Co 0.16% \$101,482 60 American Economy Ins Co 0.16% \$106,306 61 Sparta Ins Co 0.16% \$105,165 62 Cunis Ins Society Inc 0.16% \$101,5165 63 BITCO Natl Ins Co 0.15% \$101,187 64 National Cas Co 0.15% \$96,583 65 Atlantic Specialty Ins Co 0.14% \$92,206 66 Lititz Mut Ins Co 0.01% \$573,330 68 Continental Ins Co 0.11% \$71,808 69 West Amer Ins Co 0.11% \$71,808 70 Continental Western Ins Co 0.11% \$571,802 71 Phar			.	Direct
55 Foremost Ins Co Grand Rapids MI 0.22% \$146,541 56 Seneca Ins Co Inc 0.22% \$142,593 57 Illinois Natl Ins Co 0.21% \$138,110 58 Nova Cas Co 0.18% \$120,720 59 American States Ins Co 0.16% \$101,639 60 American Economy Ins Co 0.16% \$101,630 61 Sparta Ins Co 0.16% \$105,306 62 Cumis Ins Society Inc 0.15% \$105,306 63 BITCO Natl Ins Co 0.15% \$90,583 65 Allantic Speciaty Ins Co 0.14% \$90,206 66 Lititz Mut Ins Co 0.13% \$85,397 67 American Ins Co 0.11% \$73,350 68 Continental Ins Co 0.11% \$72,254 69 West Amer Ins Co 0.11% \$73,550 70 Continental Western Ins Co 0.11% \$69,918 71 Pharmacists Mut Ins Co 0.10% \$67,883 72 Pl			Percent of	Premiums
56 Seneca Ins Co Inc 0.22% \$142,593 57 Illinois NatI Ins Co 0.21% \$138,110 58 Nova Cas Co 0.18% \$120,720 59 American States Ins Co 0.16% \$110,530 60 American Economy Ins Co 0.16% \$105,636 61 Spata Ins Co 0.15% \$105,165 62 Cumis Ins Society Inc 0.15% \$105,165 63 BITCO Natl Ins Co 0.15% \$101,185 64 National Case Co 0.15% \$90,583 65 Atlantic Specialty Ins Co 0.14% \$92,206 66 Littiz Mut Ins Co 0.13% \$85,397 67 American Ins Co 0.11% \$72,24 69 West Amer Ins Co 0.11% \$72,350 70 Continental Western Ins Co 0.11% \$71,360 71 Pharmacists Mut Ins Co 0.11% \$69,918 72 Plaza Ins Co 0.10% \$67,883 72 Plara Ins Co				
57 Illinois Natl Ins Co 0.21% \$138,110 58 Nova Cas Co 0.18% \$120,720 59 American States Ins Co 0.17% \$111,639 60 American Economy Ins Co 0.16% \$107,432 61 Sparta Ins Co 0.16% \$105,636 62 Cumis Ins Society Inc 0.15% \$105,166 63 BTCO Natl Ins Co 0.15% \$96,583 65 Atlantic Specialty Ins Co 0.14% \$92,206 66 Litiz Mut Ins Co 0.13% \$85,397 67 American Ins Co 0.11% \$73,201 68 Continental Western Ins Co 0.11% \$73,221 69 West Amer Ins Co 0.11% \$71,208 70 Continental Western Ins Co 0.11% \$69,918 71 Pharmacists Mut Ins Co 0.10% \$67,883 72 Piaza Ins Co 0.10% \$67,883 73 First Natl Ins Co Of Amer 0.09% \$58,894 75 Wausau U		<u> •</u>		
58 Nova Cas Co 0.18% \$120,720 59 American States Ins Co 0.17% \$111,639 60 American Economy Ins Co 0.16% \$107,482 61 Sparta Ins Co 0.16% \$105,165 62 Cumis Ins Society Ine 0.16% \$105,165 63 BITCO Natl Ins Co 0.15% \$101,187 64 National Cas Co 0.15% \$90,583 65 Atlantic Specialty Ins Co 0.14% \$92,206 66 Lititz Murlins Co 0.13% \$85,397 67 American Ins Co 0.11% \$72,218 68 Continental Ins Co 0.11% \$72,218 69 West Amer Ins Co 0.11% \$50,918 70 Continental Western Ins Co 0.11% \$60,918 71 Pharmacists Mut Ins Co 0.11% \$60,918 72 Plaza Ins Co 0.10% \$67,883 72 Plaza Ins Co 0.10% \$67,883 73 Firs Natl Ins Co Of Amer				
59 American States Ins Co 0.17% \$111,639 60 American Economy Ins Co 0.16% \$107,482 61 Sparta Ins Co 0.16% \$106,306 62 Cumis Ins Society Ine 0.16% \$105,106 63 BITCO Nat Ins Co 0.15% \$90,583 65 Atlantic Specialty Ins Co 0.14% \$92,206 66 Lititz Mut Ins Co 0.13% \$85,397 67 American Ins Co 0.11% \$73,350 68 Continental Ins Co 0.11% \$71,353 69 West Amer Ins Co 0.11% \$71,353 70 Continental Western Ins Co 0.11% \$71,353 71 Pharmacists Mut Ins Co 0.10% \$67,883 72 Plaza Ins Co 0.09% \$57,812 72 Plaza Ins Co 0.09% \$57,812 73 First Natl Ins Co Of Amer 0.09% \$57,812 74 Employers Ins so Wausau 0.08% \$52,202 75 Wausau Underw				
60 American Economy Ins Co 0.16% \$107,482 61 Sparta Ins Co 0.16% \$106,306 62 Cumis Ins Society Inc 0.16% \$105,165 63 BITCO Natl Ins Co 0.15% \$101,187 64 National Cas Co 0.15% \$90,583 65 Allantic Specialty Ins Co 0.13% \$92,206 66 Lititz Mut Ins Co 0.13% \$85,397 67 American Ins Co 0.11% \$73,530 68 Continental Ins Co 0.11% \$73,530 69 West Amer Ins Co 0.11% \$60,918 70 Continental Western Ins Co 0.11% \$60,918 71 Pharmacists Mut Ins Co 0.10% \$67,883 72 Plaza Ins Co 0.09% \$58,894 73 First Mail Ins Co Of Amer 0.09% \$58,894 74 Employers Ins of Wausau 0.08% \$55,205 75 Wausau Underwriters Ins Co 0.08% \$52,202 76 Assoc				
61 Sparta Ins Co 0.16% \$105,306 62 Cumis Ins Society Inc 0.16% \$105,165 63 BITCO Natl Ins Co 0.15% \$101,187 64 National Cas Co 0.14% \$92,206 65 Alalmic Specialty Ins Co 0.13% \$85,397 67 American Ins Co 0.11% \$73,350 68 Continental Ins Co 0.11% \$72,214 69 West Amer Ins Co 0.11% \$71,808 70 Continental Western Ins Co 0.11% \$69,918 71 Pharmacists Mut Ins Co 0.10% \$67,883 72 Plaza Ins Co 0.09% \$58,894 73 First Natl Ins Co Of Amer 0.09% \$57,812 74 Employers Ins of Wausau 0.08% \$55,270 75 Wausau Underwriters Ins Co 0.08% \$55,270 76 Associated Ind Corp 0.08% \$52,004 77 American Zurich Ins Co 0.08% \$52,004 78 Hartfo				
62 Cumis Ins Society Inc 0.16% \$105,165 63 BITCO Natl Ins Co 0.15% \$101,187 64 National Cas Co 0.15% \$96,583 65 Atlantic Specialty Ins Co 0.14% \$92,206 66 Lititz Mut Ins Co 0.13% \$85,397 67 American Ins Co 0.11% \$73,530 68 Comtinental Ins Co 0.11% \$73,530 69 West Amer Ins Co 0.11% \$69,918 70 Continental Western Ins Co 0.11% \$69,918 71 Pharmacists Mut Ins Co 0.10% \$67,883 72 Plaza Ins Co 0.09% \$58,894 73 First Naul Ins Co Of Amer 0.09% \$58,894 74 Employers Ins of Wausau 0.08% \$55,270 75 Wausau Underwriters Ins Co 0.08% \$53,293 76 Associated Ind Corp 0.08% \$52,004 77 American Zurich Ins Co 0.08% \$52,024 78 Ha				
63 BITCO Natl Ins Co 0.15% \$101,187 64 National Cas Co 0.15% \$96,583 65 Atlantic Specialty Ins Co 0.14% \$92,206 66 Littz Mut Ins Co 0.11% \$873,230 68 Continental Ins Co 0.11% \$72,214 69 West Amer Ins Co 0.11% \$71,208 70 Continental Western Ins Co 0.11% \$69,918 71 Pharmacists Mut Ins Co 0.10% \$67,883 72 Plaza Ins Co 0.09% \$57,812 74 Employers Ins of Wausau 0.08% \$55,270 75 Wausau Underwriters Ins Co 0.08% \$55,270 76 Associated Ind Cop 0.08% \$52,024 77 American Zarch Ins Co 0.08% \$50,742 78 Hartford Accident & Ind Co 0.08% \$50,742 79 American Zurich Ins Co 0.07% \$44,584 80 Twin City Fire Ins Co 0.07% \$44,584 81 <				
64 National Cas Co 0.15% \$95.83 65 Atlantic Specialty Ins Co 0.14% \$92,206 66 Lititz Mut Ins Co 0.13% \$85,397 67 American Ins Co 0.11% \$72,210 68 Continental Western Ins Co 0.11% \$71,808 70 Continental Western Ins Co 0.11% \$69,918 70 Continental Western Ins Co 0.11% \$69,918 71 Pharmacists Mut Ins Co 0.10% \$67,883 72 Plaza Ins Co 0.09% \$57,812 73 First Natl Ins Co Of Amer 0.09% \$57,812 74 Employers Ins of Wausau 0.08% \$52,203 75 Wausau Underwriters Ins Co 0.08% \$52,204 76 Associated Ind Corp 0.08% \$52,004 77 American Cas Co Of Reading PA 0.08% \$52,044 78 Hartford Accident & Ind Co 0.08% \$50,742 79 American Zurich Ins Co 0.07% \$43,828				
65 Atlantic Specialty Ins Co 0.14% \$92,206 66 Lititz Mut Ins Co 0.13% \$85,397 67 American Ins Co 0.11% \$73,530 68 Continental Ins Co 0.11% \$71,180 69 West Amer Ins Co 0.11% \$71,180 70 Continental Western Ins Co 0.11% \$69,918 71 Pharmacists Mut Ins Co 0.10% \$67,883 72 Plaza Ins Co 0.09% \$58,894 73 First Natl Ins Co Of Amer 0.09% \$57,812 74 Employers Ins of Wausau 0.08% \$55,270 75 Wausau Underwriters Ins Co 0.08% \$52,064 76 Associated Ind Corp 0.08% \$52,004 77 American Cas Co Of Reading PA 0.08% \$52,004 78 Hartford Accident & Ind Co 0.08% \$52,004 79 American Zurich Ins Co 0.07% \$44,198 80 Twin City Fire Ins Co 0.07% \$44,198 8				
66 Lititz Mut Ins Co 0.13% \$85,397 67 American Ins Co 0.11% \$73,530 68 Continental Ins Co 0.11% \$72,214 69 West Amer Ins Co 0.11% \$69,918 70 Continental Western Ins Co 0.10% \$66,883 71 Pharmacists Mut Ins Co 0.10% \$67,883 72 Plaza Ins Co 0.09% \$55,894 73 First Natl Ins Co Of Amer 0.09% \$55,270 75 Wausau Underwriters Ins Co 0.08% \$55,270 75 Wassau Underwriters Ins Co 0.08% \$55,270 76 Associated Ind Corp 0.08% \$52,024 77 American Cas Co Of Reading PA 0.08% \$50,742 78 Hartford Accident & Ind Co 0.08% \$50,742 79 American Zurich Ins Co 0.07% \$44,184 80 Twin City Fire Ins Co 0.07% \$44,198 81 National Surety Corp 0.07% \$43,828 82<				
67 American Ins Co 0.11% \$73,530 68 Continental Ins Co 0.11% \$72,214 69 West Amer Ins Co 0.11% \$71,808 70 Continental Western Ins Co 0.11% \$69,918 71 Pharmacists Mut Ins Co 0.10% \$67,883 72 Plaza Ins Co 0.09% \$58,894 73 First Natl Ins Co Of Amer 0.09% \$55,894 74 Employers Ins of Wausau 0.08% \$55,270 75 Wausau Underwriters Ins Co 0.08% \$53,293 76 Associated Ind Corp 0.08% \$52,064 77 American Zurich Ins Co 0.08% \$52,024 78 Hartford Accident & Ind Co 0.08% \$50,742 79 American Zurich Ins Co 0.07% \$44,88 80 Twin City Fire Ins Co 0.07% \$44,198 81 National Surety Corp 0.07% \$43,828 82 Vigilant Ins Co 0.06% \$42,776 83				
68 Continental Ins Co 0.11% \$72,214 69 West Amer Ins Co 0.11% \$71,808 70 Continental Western Ins Co 0.11% \$69,918 71 Pharmacists Mut Ins Co 0.09% \$57,883 72 Plaza Ins Co 0.09% \$57,812 73 First Natl Ins Co Of Amer 0.09% \$57,812 74 Employers Ins of Wausau 0.08% \$55,270 75 Wausau Underwriters Ins Co 0.08% \$52,064 76 Associated Ind Corp 0.08% \$52,064 77 American Cas Co Of Reading PA 0.08% \$50,0742 78 Hartford Accident & Ind Co 0.08% \$50,0742 79 American Zurich Ins Co 0.07% \$43,828 80 Twin City Fire Ins Co 0.07% \$44,198 81 National Surety Corp 0.07% \$43,828 82 Vigilant Ins Co 0.06% \$42,776 83 Practorian Ins Co 0.06% \$40,062 85 </td <td></td> <td></td> <td></td> <td></td>				
69 West Amer Ins Co 0.11% \$71,808 70 Continental Western Ins Co 0.11% \$69,918 71 Pharmacists Mut Ins Co 0.10% \$67,883 72 Plaza Ins Co 0.09% \$58,894 73 First Natl Ins Co Of Amer 0.09% \$57,812 74 Employers Ins of Wausau 0.08% \$55,270 75 Wausau Underwriters Ins Co 0.08% \$52,024 76 Associated Ind Corp 0.08% \$52,064 77 American Cas Co Of Reading PA 0.08% \$52,024 78 Hartford Accident & Ind Co 0.08% \$50,742 79 American Zurich Ins Co 0.07% \$44,384 80 Twin City Fire Ins Co 0.07% \$44,198 81 National Surety Corp 0.07% \$44,198 82 Vigilant Ins Co 0.06% \$42,776 83 Praetorian Ins Co 0.06% \$47,776 84 Indemnity Ins Co Of North Amer 0.06% \$37,385				
70 Continental Western Ins Co 0.11% \$69,918 71 Pharmacists Mut Ins Co 0.10% \$67,883 72 Plaza Ins Co 0.09% \$58,894 73 First Natl Ins Co Of Amer 0.09% \$57,812 74 Employers Ins of Wausau 0.08% \$52,270 75 Wausau Underwriters Ins Co 0.08% \$52,206 76 Associated Ind Corp 0.08% \$52,024 77 American Cas Co Of Reading PA 0.08% \$52,024 78 Hartford Accident & Ind Co 0.08% \$50,742 79 American Zurich Ins Co 0.07% \$44,198 80 Twin City Fire Ins Co 0.07% \$44,198 81 National Surety Corp 0.07% \$43,828 82 Vigilant Ins Co 0.06% \$42,776 83 Praetorian Ins Co 0.06% \$40,136 84 Indemnity Ins Co Of North Amer 0.06% \$47,788 85 Amerisure Mut Ins Co 0.06% \$37,885				
71 Pharmacists Mut Ins Co 0.10% \$67,883 72 Plaza Ins Co 0.09% \$58,894 73 First Natl Ins Co Of Amer 0.09% \$57,812 74 Employers Ins of Wausau 0.08% \$55,270 75 Wausau Underwriters Ins Co 0.08% \$52,024 76 Associated Ind Corp 0.08% \$52,024 77 American Cas Co Of Reading PA 0.08% \$52,024 78 Hartford Accident & Ind Co 0.08% \$50,742 79 American Zurich Ins Co 0.07% \$44,198 80 Twin City Fire Ins Co 0.07% \$44,198 81 National Surety Corp 0.07% \$43,828 82 Vigilant Ins Co 0.06% \$42,776 83 Praetorian Ins Co 0.06% \$42,776 84 Indemnity Ins Co Of North Amer 0.06% \$47,76 85 Amerisure Mut Ins Co 0.06% \$37,835 86 Southern States Ins Exch 0.06% \$37,354				
72 Plaza Ins Co 0.09% \$58,894 73 First Natl Ins Co Of Amer 0.09% \$57,812 74 Employers Ins of Wausau 0.08% \$55,270 75 Wausau Underwriters Ins Co 0.08% \$52,064 76 Associated Ind Corp 0.08% \$52,024 77 American Cas Co Of Reading PA 0.08% \$50,742 79 American Zurich Ins Co 0.07% \$45,384 80 Twin City Fire Ins Co 0.07% \$44,198 81 National Surety Corp 0.07% \$43,828 82 Vigilant Ins Co 0.06% \$42,776 83 Praetorian Ins Co 0.06% \$40,062 85 Amerisure Mut Ins Co 0.06% \$40,062 85 Amerisure Mut Ins Co 0.06% \$37,835 86 Southern States Ins Exch 0.06% \$37,354 87 Hartford Underwriters Ins Co 0.06% \$37,354 88 New York Marine & Gen Ins Co 0.05% \$33,436				
73 First Natl Ins Co Of Amer 0.09% \$57,812 74 Employers Ins of Wausau 0.08% \$55,270 75 Wausau Underwriters Ins Co 0.08% \$53,293 76 Associated Ind Corp 0.08% \$52,064 77 American Cas Co Of Reading PA 0.08% \$52,064 78 Hartford Accident & Ind Co 0.08% \$50,742 79 American Zurich Ins Co 0.07% \$44,198 80 Twin City Fire Ins Co 0.07% \$44,198 81 National Surety Corp 0.07% \$44,198 82 Vigilant Ins Co 0.06% \$42,776 83 Praetorian Ins Co 0.06% \$44,193 84 Indemnity Ins Co Of North Amer 0.06% \$44,062 85 Amerisure Mut Ins Co 0.06% \$37,885 86 Southern States Ins Exch 0.06% \$37,885 87 Hartford Underwriters Ins Co 0.06% \$37,354 88 New York Marine & Gen Ins Co 0.05% \$33,436				
74 Employers Ins of Wausau 0.08% \$55,270 75 Wausau Underwriters Ins Co 0.08% \$53,293 76 Associated Ind Corp 0.08% \$52,064 77 American Cas Co Of Reading PA 0.08% \$52,024 78 Hartford Accident & Ind Co 0.08% \$50,742 79 American Zurich Ins Co 0.07% \$44,384 80 Twin City Fire Ins Co 0.07% \$44,198 81 National Surety Corp 0.06% \$42,776 82 Vigilant Ins Co 0.06% \$42,776 83 Praetorian Ins Co 0.06% \$40,136 84 Indemnity Ins Co Of North Amer 0.06% \$37,885 85 Amerisure Mut Ins Co 0.06% \$37,635 86 Southern States Ins Exch 0.06% \$37,635 87 Hartford Underwriters Ins Co 0.06% \$37,635 88 New York Marine & Gen Ins Co 0.05% \$33,320 90 White Fine Ins Co 0.05% \$33,320				
75 Wausau Underwriters Ins Co 0.08% \$53,293 76 Associated Ind Corp 0.08% \$52,064 77 American Cas Co Of Reading PA 0.08% \$52,024 78 Hartford Accident & Ind Co 0.08% \$50,742 79 American Zurich Ins Co 0.07% \$44,384 80 Twin City Fire Ins Co 0.07% \$44,198 81 National Surety Corp 0.07% \$43,828 82 Vigilant Ins Co 0.06% \$42,776 83 Praetorian Ins Co 0.06% \$40,062 84 Indemnity Ins Co Of North Amer 0.06% \$40,062 85 Amerisure Mut Ins Co 0.06% \$37,885 86 Southern States Ins Exch 0.06% \$37,854 87 Hartford Underwriters Ins Co 0.06% \$37,354 88 New York Marine & Gen Ins Co 0.05% \$33,330 90 White Pine Ins Co 0.05% \$33,320 91 Starnet Ins Co 0.05% \$31,018				
76 Associated Ind Corp 0.08% \$52,064 77 American Cas Co Of Reading PA 0.08% \$52,024 78 Hartford Accident & Ind Co 0.08% \$50,742 79 American Zurich Ins Co 0.07% \$43,884 80 Twin City Fire Ins Co 0.07% \$44,198 81 National Surety Corp 0.06% \$42,776 83 Praetorian Ins Co 0.06% \$42,776 83 Praetorian Ins Co Of North Amer 0.06% \$40,062 84 Indemnity Ins Co Of North Amer 0.06% \$37,885 85 Amerisure Mut Ins Co 0.06% \$37,885 86 Southern States Ins Exch 0.06% \$37,885 87 Hartford Underwriters Ins Co 0.06% \$37,354 88 New York Marine & Gen Ins Co 0.05% \$33,320 90 White Fire Ins Co 0.05% \$33,320 90 White Fire Ins Co 0.05% \$33,020 91 Starnet Ins Co 0.04% \$22,04		± •		
77 American Cas Co Óf Reading PA 0.08% \$52,024 78 Hartford Accident & Ind Co 0.08% \$50,742 79 American Zurich Ins Co 0.07% \$43,838 80 Twin City Fire Ins Co 0.07% \$44,198 81 National Surety Corp 0.07% \$43,828 82 Vigilant Ins Co 0.06% \$42,776 83 Praetorian Ins Co 0.06% \$40,136 84 Indemnity Ins Co Of North Amer 0.06% \$40,062 85 Amerisure Mut Ins Co 0.06% \$37,885 86 Southern States Ins Exch 0.06% \$37,885 87 Hartford Underwriters Ins Co 0.06% \$37,635 88 New York Marine & Gen Ins Co 0.05% \$33,336 89 Liberty Mut Fire Ins Co 0.05% \$33,320 90 White Pine Ins Co 0.05% \$31,018 91 Starnet Ins Co 0.04% \$28,017 92 Firemans Fund Ins Co 0.04% \$25,739				
78 Hartford Accident & Ind Co 0.08% \$50,742 79 American Zurich Ins Co 0.07% \$45,384 80 Twin City Fire Ins Co 0.07% \$44,198 81 National Surety Corp 0.07% \$43,828 82 Vigilant Ins Co 0.06% \$42,776 83 Praetorian Ins Co 0.06% \$40,162 84 Indemnity Ins Co Of North Amer 0.06% \$40,062 85 Amerisure Mut Ins Co 0.06% \$37,635 86 Southern States Ins Exch 0.06% \$37,635 87 Hartford Underwriters Ins Co 0.05% \$33,335 88 New York Marine & Gen Ins Co 0.05% \$33,332 90 White Fire Ins Co 0.05% \$33,332 90 White Pine Ins Co 0.05% \$31,018 91 Starnet Ins Co 0.05% \$31,018 91 Starnet Ins Co 0.04% \$22,172 93 American Modern Home Ins Co 0.04% \$25,739 94<				
79 American Zurich Ins Co 0.07% \$44,198 80 Twin City Fire Ins Co 0.07% \$44,198 81 National Surety Corp 0.07% \$43,828 82 Vigilant Ins Co 0.06% \$42,776 83 Praetorian Ins Co 0.06% \$40,136 84 Indemnity Ins Co Of North Amer 0.06% \$40,062 85 Amerisure Mut Ins Co 0.06% \$37,885 86 Southern States Ins Exch 0.06% \$37,635 87 Hartford Underwriters Ins Co 0.06% \$37,354 88 New York Marine & Gen Ins Co 0.05% \$33,436 89 Liberty Mut Fire Ins Co 0.05% \$33,320 90 White Pine Ins Co 0.05% \$33,320 90 White Pine Ins Co 0.05% \$31,018 91 Starnet Ins Co 0.04% \$22,017 92 Firemans Fund Ins Co 0.04% \$25,940 94 Capitol Ind Corp 0.04% \$22,80 96		American Cas Co Of Reading PA		
80 Twin City Fire Ins Co 0.07% \$44,198 81 National Surety Corp 0.07% \$43,828 82 Vigilant Ins Co 0.06% \$42,776 83 Praetorian Ins Co 0.06% \$40,136 84 Indemnity Ins Co Of North Amer 0.06% \$40,062 85 Amerisure Mut Ins Co 0.06% \$37,885 86 Southern States Ins Exch 0.06% \$37,635 87 Hartford Underwriters Ins Co 0.06% \$37,354 88 New York Marine & Gen Ins Co 0.05% \$33,436 89 Liberty Mut Fire Ins Co 0.05% \$33,320 90 White Pine Ins Co 0.05% \$31,018 91 Starnet Ins Co 0.04% \$22,112 92 Firemans Fund Ins Co 0.04% \$27,127 93 American Modern Home Ins Co 0.04% \$25,749 94 Capitol Ind Corp 0.04% \$25,739 95 Northland Ins Co 0.04% \$24,868 96				
81 National Surety Corp 0.07% \$43,828 82 Vigilant Ins Co 0.06% \$42,776 83 Praetorian Ins Co 0.06% \$40,136 84 Indemnity Ins Co Of North Amer 0.06% \$40,062 85 Amerisure Mut Ins Co 0.06% \$37,885 86 Southern States Ins Exch 0.06% \$37,635 87 Hartford Underwriters Ins Co 0.06% \$37,354 88 New York Marine & Gen Ins Co 0.05% \$33,436 89 Liberty Mut Fire Ins Co 0.05% \$33,320 90 White Pine Ins Co 0.05% \$31,018 91 Starnet Ins Co 0.04% \$22,811 92 Firemans Fund Ins Co 0.04% \$27,127 93 American Modern Home Ins Co 0.04% \$25,940 94 Capitol Ind Corp 0.04% \$25,940 94 Capitol Ind Corp 0.04% \$25,739 95 Northland Ins Co 0.04% \$24,868 96 Firemens Ins Co Of Washington DC 0.04% \$24,264 97<				
82 Vigilant Ins Co 0.06% \$42,776 83 Praetorian Ins Co 0.06% \$40,136 84 Indemnity Ins Co Of North Amer 0.06% \$40,062 85 Amerisure Mut Ins Co 0.06% \$37,885 86 Southern States Ins Exch 0.06% \$37,635 87 Hartford Underwriters Ins Co 0.06% \$37,354 88 New York Marine & Gen Ins Co 0.05% \$33,436 89 Liberty Mut Fire Ins Co 0.05% \$33,320 90 White Pine Ins Co 0.05% \$31,018 91 Starnet Ins Co 0.04% \$228,017 92 Firemans Fund Ins Co 0.04% \$228,017 92 Fireman Modern Home Ins Co 0.04% \$22,127 93 American Modern Home Ins Co 0.04% \$25,749 94 Capitol Ind Corp 0.04% \$25,749 95 Northland Ins Co 0.04% \$24,264 97 Safeco Ins Co Of Amer 0.04% \$24,244 <td< td=""><td></td><td>Twin City Fire Ins Co</td><td></td><td>\$44,198</td></td<>		Twin City Fire Ins Co		\$44,198
83 Praetorian Ins Co 0.06% \$40,136 84 Indemnity Ins Co Of North Amer 0.06% \$40,062 85 Amerisure Mut Ins Co 0.06% \$37,885 86 Southern States Ins Exch 0.06% \$37,635 87 Hartford Underwriters Ins Co 0.06% \$37,354 88 New York Marine & Gen Ins Co 0.05% \$33,436 89 Liberty Mut Fire Ins Co 0.05% \$33,209 90 White Pine Ins Co 0.05% \$31,018 91 Starnet Ins Co 0.04% \$22,017 92 Firemans Fund Ins Co 0.04% \$27,127 93 American Modern Home Ins Co 0.04% \$25,739 94 Capitol Ind Corp 0.04% \$25,739 95 Northland Ins Co 0.04% \$24,868 96 Firemens Ins Co Of Washington DC 0.04% \$24,244 98 Imperium Ins Co 0.04% \$23,895 99 Tokio Marine Amer Ins Co 0.03% \$22,880				
84 Indemnity Ins Co Of North Amer 0.06% \$40,062 85 Amerisure Mut Ins Co 0.06% \$37,885 86 Southern States Ins Exch 0.06% \$37,635 87 Hartford Underwriters Ins Co 0.06% \$37,354 88 New York Marine & Gen Ins Co 0.05% \$33,436 89 Liberty Mut Fire Ins Co 0.05% \$33,320 90 White Pine Ins Co 0.05% \$31,018 91 Starnet Ins Co 0.04% \$22,017 92 Firemans Fund Ins Co 0.04% \$27,127 93 American Modern Home Ins Co 0.04% \$25,940 94 Capitol Ind Corp 0.04% \$25,940 94 Capitol Ind Corp 0.04% \$25,739 95 Northland Ins Co 0.04% \$24,868 96 Firemens Ins Co Of Washington DC 0.04% \$24,264 97 Safeco Ins Co Of Amer 0.04% \$22,280 99 Tokio Marine Amer Ins Co 0.03% \$22,818 101 Aspen Amer Ins Co 0.03% \$22,818				
85 Amerisure Mut Ins Co 0.06% \$37,885 86 Southern States Ins Exch 0.06% \$37,635 87 Hartford Underwriters Ins Co 0.06% \$37,354 88 New York Marine & Gen Ins Co 0.05% \$33,436 89 Liberty Mut Fire Ins Co 0.05% \$33,320 90 White Pine Ins Co 0.05% \$31,018 91 Starnet Ins Co 0.04% \$28,017 92 Firemans Fund Ins Co 0.04% \$27,127 93 American Modern Home Ins Co 0.04% \$25,940 94 Capitol Ind Corp 0.04% \$25,940 94 Capitol Ind Corp 0.04% \$24,868 96 Firemens Ins Co Of Washington DC 0.04% \$24,264 97 Safeco Ins Co Of Amer 0.04% \$24,244 98 Imperium Ins Co 0.04% \$23,895 99 Tokio Marine Amer Ins Co 0.03% \$22,880 100 Transportation Ins Co 0.03% \$22,818 101 Aspen Amer Ins Co 0.03% \$22,770 1			0.06%	\$40,136
86 Southern States Ins Exch 0.06% \$37,635 87 Hartford Underwriters Ins Co 0.06% \$37,354 88 New York Marine & Gen Ins Co 0.05% \$33,436 89 Liberty Mut Fire Ins Co 0.05% \$33,200 90 White Pine Ins Co 0.05% \$31,018 91 Starnet Ins Co 0.04% \$228,017 92 Firemans Fund Ins Co 0.04% \$227,127 93 American Modern Home Ins Co 0.04% \$227,127 93 American Modern Home Ins Co 0.04% \$25,940 94 Capitol Ind Corp 0.04% \$25,739 95 Northland Ins Co 0.04% \$24,868 96 Firemens Ins Co Of Amer 0.04% \$24,264 97 Safeco Ins Co Of Amer 0.04% \$24,244 98 Imperium Ins Co 0.03% \$22,880 100 Transportation Ins Co 0.03% \$22,880 101 Aspen Amer Ins Co 0.03% \$22,770 1	84	Indemnity Ins Co Of North Amer	0.06%	\$40,062
87 Hartford Underwriters Ins Co 0.06% \$37,354 88 New York Marine & Gen Ins Co 0.05% \$33,436 89 Liberty Mut Fire Ins Co 0.05% \$33,320 90 White Pine Ins Co 0.05% \$31,018 91 Starnet Ins Co 0.04% \$28,017 92 Firemans Fund Ins Co 0.04% \$27,127 93 American Modern Home Ins Co 0.04% \$25,940 94 Capitol Ind Corp 0.04% \$25,940 94 Capitol Ind Corp 0.04% \$25,940 95 Northland Ins Co 0.04% \$24,868 96 Firemens Ins Co Of Washington DC 0.04% \$24,264 97 Safeco Ins Co Of Amer 0.04% \$24,244 98 Imperium Ins Co 0.03% \$22,880 100 Transportation Ins Co 0.03% \$22,880 100 Transportation Ins Co 0.03% \$22,770 102 Corepointe Ins Co 0.03% \$22,776 103 Ohio Cas Ins Co 0.03% \$22,577 104	85	Amerisure Mut Ins Co	0.06%	\$37,885
88 New York Marine & Gen Ins Co 0.05% \$33,436 89 Liberty Mut Fire Ins Co 0.05% \$33,320 90 White Pine Ins Co 0.05% \$31,018 91 Starnet Ins Co 0.04% \$28,017 92 Firemans Fund Ins Co 0.04% \$27,127 93 American Modern Home Ins Co 0.04% \$25,940 94 Capitol Ind Corp 0.04% \$25,739 95 Northland Ins Co 0.04% \$24,868 96 Firemens Ins Co Of Washington DC 0.04% \$24,264 97 Safeco Ins Co Of Amer 0.04% \$24,244 98 Imperium Ins Co 0.04% \$23,895 99 Tokio Marine Amer Ins Co 0.03% \$22,880 100 Transportation Ins Co 0.03% \$22,818 101 Aspen Amer Ins Co 0.03% \$22,770 102 Corepointe Ins Co 0.03% \$22,577 104 National Union Fire Ins Co Of Pitts 0.03% \$22,561	86	Southern States Ins Exch	0.06%	\$37,635
89 Liberty Mut Fire Ins Co 0.05% \$33,320 90 White Pine Ins Co 0.05% \$31,018 91 Starnet Ins Co 0.04% \$28,017 92 Firemans Fund Ins Co 0.04% \$27,127 93 American Modern Home Ins Co 0.04% \$25,940 94 Capitol Ind Corp 0.04% \$25,739 95 Northland Ins Co 0.04% \$24,868 96 Firemens Ins Co Of Washington DC 0.04% \$24,264 97 Safeco Ins Co Of Amer 0.04% \$24,244 98 Imperium Ins Co 0.04% \$23,895 99 Tokio Marine Amer Ins Co 0.03% \$22,880 100 Transportation Ins Co 0.03% \$22,818 101 Aspen Amer Ins Co 0.03% \$22,770 102 Corepointe Ins Co 0.03% \$22,756 103 Ohio Cas Ins Co 0.03% \$22,577 104 National Union Fire Ins Co Of Pitts 0.03% \$22,561 105	87	Hartford Underwriters Ins Co	0.06%	\$37,354
90 White Pine Ins Co 0.05% \$31,018 91 Starnet Ins Co 0.04% \$28,017 92 Firemans Fund Ins Co 0.04% \$27,127 93 American Modern Home Ins Co 0.04% \$25,940 94 Capitol Ind Corp 0.04% \$25,739 95 Northland Ins Co 0.04% \$24,868 96 Firemens Ins Co Of Washington DC 0.04% \$24,264 97 Safeco Ins Co Of Amer 0.04% \$23,895 99 Tokio Marine Amer Ins Co 0.04% \$23,895 99 Tokio Marine Amer Ins Co 0.03% \$22,880 100 Transportation Ins Co 0.03% \$22,818 101 Aspen Amer Ins Co 0.03% \$22,770 102 Corepointe Ins Co 0.03% \$22,770 103 Ohio Cas Ins Co 0.03% \$22,577 104 National Union Fire Ins Co Of Pitts 0.03% \$22,561 105 Manufacturers Alliance Ins Co 0.03% \$22,289	88	New York Marine & Gen Ins Co	0.05%	\$33,436
91 Starnet Ins Co 0.04% \$28,017 92 Firemans Fund Ins Co 0.04% \$27,127 93 American Modern Home Ins Co 0.04% \$25,940 94 Capitol Ind Corp 0.04% \$25,739 95 Northland Ins Co 0.04% \$24,868 96 Firemens Ins Co Of Washington DC 0.04% \$24,264 97 Safeco Ins Co Of Amer 0.04% \$23,895 98 Imperium Ins Co 0.03% \$22,880 100 Transportation Ins Co 0.03% \$22,880 101 Aspen Amer Ins Co 0.03% \$22,818 101 Aspen Amer Ins Co 0.03% \$22,770 102 Corepointe Ins Co 0.03% \$22,756 103 Ohio Cas Ins Co 0.03% \$22,577 104 National Union Fire Ins Co Of Pitts 0.03% \$22,561 105 Manufacturers Alliance Ins Co 0.03% \$22,289 106 Jewelers Mut Ins Co 0.03% \$21,250 107 Star Ins Co 0.03% \$21,169	89	Liberty Mut Fire Ins Co	0.05%	\$33,320
92 Firemans Fund Ins Co 0.04% \$27,127 93 American Modern Home Ins Co 0.04% \$25,940 94 Capitol Ind Corp 0.04% \$25,739 95 Northland Ins Co 0.04% \$24,868 96 Firemens Ins Co Of Washington DC 0.04% \$24,264 97 Safeco Ins Co Of Amer 0.04% \$23,895 98 Imperium Ins Co 0.04% \$23,895 99 Tokio Marine Amer Ins Co 0.03% \$22,880 100 Transportation Ins Co 0.03% \$22,818 101 Aspen Amer Ins Co 0.03% \$22,770 102 Corepointe Ins Co 0.03% \$22,756 103 Ohio Cas Ins Co 0.03% \$22,577 104 National Union Fire Ins Co Of Pitts 0.03% \$22,561 105 Manufacturers Alliance Ins Co 0.03% \$22,289 106 Jewelers Mut Ins Co 0.03% \$21,250 107 Star Ins Co 0.03% \$21,169	90	White Pine Ins Co	0.05%	\$31,018
93 American Modern Home Ins Co 0.04% \$25,940 94 Capitol Ind Corp 0.04% \$25,739 95 Northland Ins Co 0.04% \$24,868 96 Firemens Ins Co Of Washington DC 0.04% \$24,264 97 Safeco Ins Co Of Amer 0.04% \$24,244 98 Imperium Ins Co 0.04% \$23,895 99 Tokio Marine Amer Ins Co 0.03% \$22,880 100 Transportation Ins Co 0.03% \$22,818 101 Aspen Amer Ins Co 0.03% \$22,770 102 Corepointe Ins Co 0.03% \$22,756 103 Ohio Cas Ins Co 0.03% \$22,577 104 National Union Fire Ins Co Of Pitts 0.03% \$22,561 105 Manufacturers Alliance Ins Co 0.03% \$22,289 106 Jewelers Mut Ins Co 0.03% \$21,250 107 Star Ins Co 0.03% \$21,169	91	Starnet Ins Co	0.04%	\$28,017
94 Capitol Ind Corp 0.04% \$25,739 95 Northland Ins Co 0.04% \$24,868 96 Firemens Ins Co Of Washington DC 0.04% \$24,264 97 Safeco Ins Co Of Amer 0.04% \$24,244 98 Imperium Ins Co 0.04% \$23,895 99 Tokio Marine Amer Ins Co 0.03% \$22,880 100 Transportation Ins Co 0.03% \$22,818 101 Aspen Amer Ins Co 0.03% \$22,770 102 Corepointe Ins Co 0.03% \$22,756 103 Ohio Cas Ins Co 0.03% \$22,577 104 National Union Fire Ins Co Of Pitts 0.03% \$22,561 105 Manufacturers Alliance Ins Co 0.03% \$22,289 106 Jewelers Mut Ins Co 0.03% \$21,250 107 Star Ins Co 0.03% \$21,169	92	Firemans Fund Ins Co	0.04%	\$27,127
95 Northland Ins Co 0.04% \$24,868 96 Firemens Ins Co Of Washington DC 0.04% \$24,264 97 Safeco Ins Co Of Amer 0.04% \$24,244 98 Imperium Ins Co 0.04% \$23,895 99 Tokio Marine Amer Ins Co 0.03% \$22,880 100 Transportation Ins Co 0.03% \$22,818 101 Aspen Amer Ins Co 0.03% \$22,770 102 Corepointe Ins Co 0.03% \$22,756 103 Ohio Cas Ins Co 0.03% \$22,577 104 National Union Fire Ins Co Of Pitts 0.03% \$22,561 105 Manufacturers Alliance Ins Co 0.03% \$22,289 106 Jewelers Mut Ins Co 0.03% \$21,250 107 Star Ins Co 0.03% \$21,169	93	American Modern Home Ins Co	0.04%	\$25,940
96 Firemens Ins Co Of Washington DC 0.04% \$24,264 97 Safeco Ins Co Of Amer 0.04% \$24,244 98 Imperium Ins Co 0.04% \$23,895 99 Tokio Marine Amer Ins Co 0.03% \$22,880 100 Transportation Ins Co 0.03% \$22,818 101 Aspen Amer Ins Co 0.03% \$22,770 102 Corepointe Ins Co 0.03% \$22,756 103 Ohio Cas Ins Co 0.03% \$22,577 104 National Union Fire Ins Co Of Pitts 0.03% \$22,561 105 Manufacturers Alliance Ins Co 0.03% \$22,289 106 Jewelers Mut Ins Co 0.03% \$21,250 107 Star Ins Co 0.03% \$21,169	94	Capitol Ind Corp	0.04%	\$25,739
97 Safeco Ins Co Of Amer 0.04% \$24,244 98 Imperium Ins Co 0.04% \$23,895 99 Tokio Marine Amer Ins Co 0.03% \$22,880 100 Transportation Ins Co 0.03% \$22,818 101 Aspen Amer Ins Co 0.03% \$22,770 102 Corepointe Ins Co 0.03% \$22,756 103 Ohio Cas Ins Co 0.03% \$22,577 104 National Union Fire Ins Co Of Pitts 0.03% \$22,561 105 Manufacturers Alliance Ins Co 0.03% \$22,289 106 Jewelers Mut Ins Co 0.03% \$21,250 107 Star Ins Co 0.03% \$21,169	95	Northland Ins Co	0.04%	\$24,868
98 Imperium Ins Co 0.04% \$23,895 99 Tokio Marine Amer Ins Co 0.03% \$22,880 100 Transportation Ins Co 0.03% \$22,818 101 Aspen Amer Ins Co 0.03% \$22,770 102 Corepointe Ins Co 0.03% \$22,756 103 Ohio Cas Ins Co 0.03% \$22,577 104 National Union Fire Ins Co Of Pitts 0.03% \$22,561 105 Manufacturers Alliance Ins Co 0.03% \$22,289 106 Jewelers Mut Ins Co 0.03% \$21,250 107 Star Ins Co 0.03% \$21,169	96	Firemens Ins Co Of Washington DC	0.04%	\$24,264
99 Tokio Marine Amer Ins Co 0.03% \$22,880 100 Transportation Ins Co 0.03% \$22,818 101 Aspen Amer Ins Co 0.03% \$22,770 102 Corepointe Ins Co 0.03% \$22,756 103 Ohio Cas Ins Co 0.03% \$22,577 104 National Union Fire Ins Co Of Pitts 0.03% \$22,561 105 Manufacturers Alliance Ins Co 0.03% \$22,289 106 Jewelers Mut Ins Co 0.03% \$21,250 107 Star Ins Co 0.03% \$21,169	97	Safeco Ins Co Of Amer	0.04%	\$24,244
99 Tokio Marine Amer Ins Co 0.03% \$22,880 100 Transportation Ins Co 0.03% \$22,818 101 Aspen Amer Ins Co 0.03% \$22,770 102 Corepointe Ins Co 0.03% \$22,756 103 Ohio Cas Ins Co 0.03% \$22,577 104 National Union Fire Ins Co Of Pitts 0.03% \$22,561 105 Manufacturers Alliance Ins Co 0.03% \$22,289 106 Jewelers Mut Ins Co 0.03% \$21,250 107 Star Ins Co 0.03% \$21,169	98	Imperium Ins Co	0.04%	\$23,895
101 Aspen Amer Ins Co 0.03% \$22,770 102 Corepointe Ins Co 0.03% \$22,756 103 Ohio Cas Ins Co 0.03% \$22,577 104 National Union Fire Ins Co Of Pitts 0.03% \$22,561 105 Manufacturers Alliance Ins Co 0.03% \$22,289 106 Jewelers Mut Ins Co 0.03% \$21,250 107 Star Ins Co 0.03% \$21,169	99		0.03%	\$22,880
102 Corepointe Ins Co 0.03% \$22,756 103 Ohio Cas Ins Co 0.03% \$22,577 104 National Union Fire Ins Co Of Pitts 0.03% \$22,561 105 Manufacturers Alliance Ins Co 0.03% \$22,289 106 Jewelers Mut Ins Co 0.03% \$21,250 107 Star Ins Co 0.03% \$21,169	100	Transportation Ins Co	0.03%	\$22,818
103 Ohio Cas Ins Co 0.03% \$22,577 104 National Union Fire Ins Co Of Pitts 0.03% \$22,561 105 Manufacturers Alliance Ins Co 0.03% \$22,289 106 Jewelers Mut Ins Co 0.03% \$21,250 107 Star Ins Co 0.03% \$21,169	101	Aspen Amer Ins Co	0.03%	\$22,770
104 National Union Fire Ins Co Of Pitts 0.03% \$22,561 105 Manufacturers Alliance Ins Co 0.03% \$22,289 106 Jewelers Mut Ins Co 0.03% \$21,250 107 Star Ins Co 0.03% \$21,169	102	Corepointe Ins Co	0.03%	\$22,756
104 National Union Fire Ins Co Of Pitts 0.03% \$22,561 105 Manufacturers Alliance Ins Co 0.03% \$22,289 106 Jewelers Mut Ins Co 0.03% \$21,250 107 Star Ins Co 0.03% \$21,169		*		
105 Manufacturers Alliance Ins Co 0.03% \$22,289 106 Jewelers Mut Ins Co 0.03% \$21,250 107 Star Ins Co 0.03% \$21,169				
106 Jewelers Mut Ins Co 0.03% \$21,250 107 Star Ins Co 0.03% \$21,169				
107 Star Ins Co 0.03% \$21,169				
		Star Ins Co		
	108	Tower Natl Ins Co	0.03%	

Commercial Multi-Peril (Liability) continued

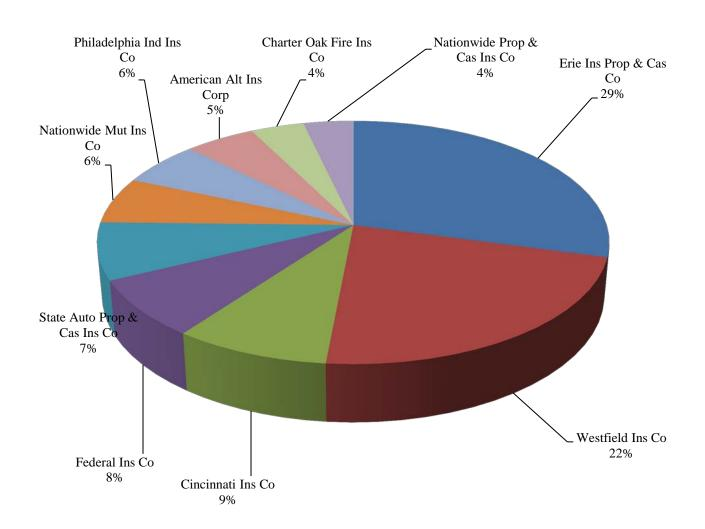
			Direct
		Percent of	Premiums
Rank	Company Name	Market	Earned
109	Nationwide Agribusiness Ins Co	0.03%	\$20,177
110	Diamond State Ins Co	0.03%	\$18,849
111	Great Amer Assur Co	0.03%	\$18,774
112	Massachusetts Bay Ins Co	0.03%	\$18,575
113	Great Amer Ins Co	0.03%	\$18,012
114	American Guar & Liab Ins	0.03%	\$17,894
115	Great Amer Ins Co of NY	0.03%	\$17,032
116	Hartford Ins Co Of The Midwest	0.03%	\$16,865
117	Crum & Forster Ind Co	0.02%	\$16,344
118	American Automobile Ins Co	0.02%	\$15,338
119	Ace Amer Ins Co	0.02%	\$14,669
120	Mitsui Sumitomo Ins USA Inc	0.02%	\$12,193
121	Amerisure Ins Co	0.02%	\$12,165
122	Argonaut Great Central Ins Co	0.02%	\$11,794
123	Amco Ins Co	0.02%	\$11,611
124	HDI Gerling Amer Ins Co	0.02%	\$10,709
125	American Family Home Ins Co	0.02%	\$10,571
126	Wesco Ins Co	0.02%	\$10,390
127	Foremost Prop & Cas Ins Co	0.02%	\$10,383
128	Great Amer Alliance Ins Co	0.02%	\$10,164
129	Maryland Cas Co	0.02%	\$10,157
130	American Bankers Ins Co Of FL	0.02%	\$9,932
131	Fidelity & Deposit Co Of MD	0.01%	\$9,761
132	Liberty Ins Corp	0.01%	\$9,700
133	Assurance Co Of Amer	0.01%	\$9,000
134	First Liberty Ins Corp	0.01%	\$7,700
135	North River Ins Co	0.01%	\$7,635
136	Utica Mut Ins Co	0.01%	\$7,610
137	Property & Cas Ins Co Of Hartford	0.01%	\$7,077
138	Indiana Lumbermens Mut Ins Co	0.01%	\$7,000
139	Pacific Ind Co	0.01%	\$6,996
140	Pennsylvania Manufacturers Assoc Ins	0.01%	\$6,820
141	Berkley Natl Ins Co	0.01%	\$6,491
142	National Interstate Ins Co	0.01%	\$6,375
143	Companion Prop & Cas Ins Co	0.01%	\$5,928
144	State Natl Ins Co Inc	0.01%	\$4,868
145	RLI Ins Co	0.01%	\$4,521
146	General Ins Co Of Amer	0.01%	\$4,464
147	Tower Ins Co Of NY	0.01%	\$3,615
148	Trumbull Ins Co	0.00%	\$3,235
149	Depositors Ins Co	0.00%	\$2,886
150	Vanliner Ins Co	0.00%	\$2,854
151	American Southern Home Ins Co	0.00%	\$2,781
152	Mitsui Sumitomo Ins Co of Amer	0.00%	\$2,588
153	Zurich Amer Ins Co Of IL	0.00%	\$1,885
154	Great Amer Spirit Ins Co	0.00%	\$1,797
155	American Reliable Ins Co	0.00%	\$1,762
156	Allied Prop & Cas Ins Co	0.00%	\$1,441
157	General Cas Co Of WI	0.00%	\$1,326
157	Pennsylvania Natl Mut Cas Ins Co	0.00%	\$1,320 \$1,219
158	TNUS Ins Co	0.00%	\$1,219 \$1,206
160	QBE Ins Corp	0.00%	\$1,200 \$1,061
100	App up corb	0.0070	φ1,001

Commercial Multi-Peril (Liability) continued

			Direct
		Percent of	Premiums
Rank	Company Name	Market	Earned
161	Hanover Amer Ins Co	0.00%	\$919
162	Discover Prop & Cas Ins Co	0.00%	\$895
163	Wausau Business Ins Co	0.00%	\$828
164	Northern Ins Co Of NY	0.00%	\$456
165	Regent Ins Co	0.00%	\$277
166	United Farm Family Ins Co	0.00%	\$273
167	Sompo Japan Ins Co of Amer	0.00%	\$98
168	Starr Ind & Liab Co	0.00%	\$18
169	Sentry Ins A Mut Co	0.00%	\$1
170	Pennsylvania Manufacturers Ind Co	0.00%	(\$901)
	Total or Top 10 Insurers	58.96%	\$38,886,331
	Total for All Other Insurers	41.04%	\$27,065,427
	Total for All Insurers	100.00%	\$65,951,758

Commercial Multi-Peril (Liability)

Graph Reflects Top 10 Insurers' Percentage of Market



Commercial Multi-Peril (Non-Liability)

Rank	Company Name	Percent of Market	Direct Premiums Earned
1	Erie Ins Prop & Cas Co	14.84%	\$17,505,588
2	Westfield Ins Co	8.31%	\$9,803,742
3	Cincinnati Ins Co	4.88%	\$5,760,613
4	Nationwide Mut Ins Co	4.47%	\$5,278,524
5	National Union Fire Ins Co Of Pitts	4.43%	\$5,223,875
6	Travelers Prop Cas Co Of Amer	3.95%	\$4,658,629
7	Federal Ins Co	3.73%	\$4,399,263
8	State Auto Prop & Cas Ins Co	3.32%	\$3,915,830
9	Church Mut Ins Co	2.69%	\$3,172,051
10	Ace Amer Ins Co	2.51%	\$2,962,844
11	Brotherhood Mut Ins Co	2.18%	\$2,569,582
12	State Farm Fire & Cas Co	2.12%	\$2,499,548
13	Nationwide Prop & Cas Ins Co	2.03%	\$2,392,813
14	American Alt Ins Corp	1.94%	\$2,290,115
15	Motorists Mut Ins Co	1.73%	\$2,036,132
16	Travelers Ind Co Of CT	1.59%	\$1,875,021
17	Travelers Cas Ins Co Of Amer	1.57%	\$1,850,546
18	Atlantic Specialty Ins Co	1.56%	\$1,835,213
19	Nationwide Mut Fire Ins Co	1.53%	\$1,809,035
20	Phoenix Ins Co	1.52%	\$1,798,268
21	Philadelphia Ind Ins Co	1.51%	\$1,786,641
22	Charter Oak Fire Ins Co	1.49%	\$1,757,623
23	Travelers Ind Co Of Amer	1.48%	\$1,748,591
24	Sentinel Ins Co Ltd	1.40%	\$1,650,194
25	Farmers Mech Mut Fire Ins Of WV	1.35%	\$1,592,329
26	Hartford Cas Ins Co	1.23%	\$1,449,862
27	Travelers Ind Co	1.18%	\$1,394,914
28	Hartford Fire In Co	1.14%	\$1,340,324
29	Farm Family Cas Ins Co	0.99%	\$1,166,171
30	Guideone Mut Ins Co	0.97%	\$1,150,140
31	Liberty Mut Ins Co	0.78%	\$918,908
32	Allstate Ins Co	0.77%	\$909,037
33	Allstate Ind Co	0.70%	\$829,257
34	The Cincinnati Ind Co	0.63%	\$740,728
35	Continental Cas Co	0.57%	\$672,762
36	Zurich Amer Ins Co	0.56%	\$664,425
37	Farmers Mut Ins Co	0.56%	\$659,871
38	Guideone Specialty Mut Ins Co	0.52%	\$611,703
39	Generali Us Branch	0.51%	\$601,130
40	Arch Ins Co	0.48%	\$562,610
41	QBE Ins Corp	0.46%	\$543,615
42	Great Northern Ins Co	0.42%	\$499,939
43	American Fire & Cas Co	0.42%	\$489,913
44	Ohio Security Ins Co	0.39%	\$463,409
45	Cincinnati Cas Co	0.36%	\$427,261
46	Westfield Natl Ins Co	0.33%	\$383,934
47	Cumis Ins Society Inc	0.32%	\$371,765
48	State Automobile Mut Ins Co	0.28%	\$371,703
49	Granite State Ins Co	0.27%	\$318,512
50	Seneca Ins Co Inc	0.26%	\$303,009
51	Foremost Signature Ins Co	0.23%	\$274,353
52	Mitsui Sumitomo Ins Co of Amer	0.23%	\$266,828

Commercial Multi-Peril (Non-Liability) continued

		_	Direct
.	G N	Percent of	Premiums
Rank	Company Name	Market	Earned
53	Southern States Ins Exch	0.22%	\$262,673
54 55	Great Amer Ins Co of NY	0.21%	\$251,421
55 56	Sompo Japan Ins Co of Amer	0.19%	\$230,024
56 57	Nova Cas Co	0.18%	\$208,667
57 58	AGCS Marine Ins Co	0.17%	\$203,518
58 59	Great Midwest Ins Co Federated Mut Ins Co	0.17% 0.17%	\$202,866
60	Valley Forge Ins Co	0.16%	\$202,643 \$104.524
61	Lititz Mut Ins Co	0.16%	\$194,524 \$188,778
62	Hanover Ins Co	0.16%	\$183,621
63	New Hampshire Ins Co	0.10%	\$163,241
64	Foremost Ins Co Grand Rapids MI	0.14%	\$162,915
65	National Cas Co	0.14%	\$159,951
66	Markel Ins Co	0.14%	\$159,184
67	American States Ins Co	0.13%	\$151,890
68	Nationwide Agribusiness Ins Co	0.13%	\$149,918
69	American Economy Ins Co	0.13%	\$146,113
70	West Amer Ins Co	0.12%	\$145,214
71	Mitsui Sumitomo Ins USA Inc	0.12%	\$141,641
72	Maryland Cas Co	0.12%	\$135,533
73	Assurance Co Of Amer	0.11%	\$128,685
74	Housing Authority Prop A Mut Co	0.11%	\$127,469
75	United States Fire Ins Co	0.10%	\$118,128
76	Sparta Ins Co	0.10%	\$114,609
77	Diamond State Ins Co	0.10%	\$114,230
78	RLI Ins Co	0.10%	\$113,950
79	American Select Ins Co	0.09%	\$111,711
80	Employers Ins of Wausau	0.09%	\$110,372
81	Vigilant Ins Co	0.09%	\$109,844
82	National Fire Ins Co Of Hartford	0.09%	\$109,335
83	Northland Ins Co	0.09%	\$103,853
84	Farmers & Mechanics Fire & Cas Ins I	0.09%	\$103,849
85	American Modern Home Ins Co	0.09%	\$101,321
86	Illinois Natl Ins Co	0.08%	\$97,833
87	Liberty Mut Fire Ins Co	0.08%	\$95,586
88	Housing Enterprise Ins Co Inc	0.07%	\$82,845
89	First Natl Ins Co Of Amer	0.07%	\$77,785
90	Wausau Underwriters Ins Co	0.07%	\$77,195
91	Plaza Ins Co	0.06%	\$72,421
92	Ohio Cas Ins Co	0.06%	\$71,289
93	National Surety Corp	0.06%	\$70,494
94	American Ins Co	0.06%	\$68,855
95	Motorists Commercial Mut Ins Co	0.06%	\$68,322
96	Star Ins Co	0.06%	\$66,880
97	Foremost Prop & Cas Ins Co	0.06%	\$65,515
98	Great Amer Ins Co	0.05%	\$58,275
99	Firemans Fund Ins Co	0.05%	\$56,808
100	American Guar & Liab Ins	0.05%	\$56,271
101	Safeco Ins Co Of Amer	0.04%	\$51,149
102	Alterra Amer Ins Co	0.04%	\$50,704
103	Hartford Ins Co Of The Midwest	0.04%	\$50,285
104	Associated Ind Corp	0.04%	\$49,954
105	American Zurich Ins Co	0.04%	\$49,548

Commercial Multi-Peril (Non-Liability) continued

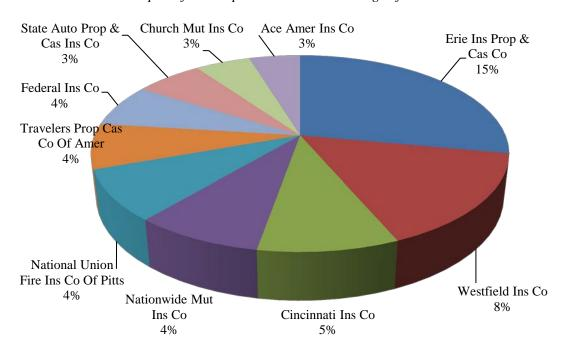
			Direct
		Percent of	Premiums
Rank	Company Name	Market	Earned
106	Pharmacists Mut Ins Co	0.04%	\$49,250
107	Transportation Ins Co	0.04%	\$42,289
108	Farmland Mut Ins Co	0.03%	\$41,185
109	St Paul Fire & Marine Ins Co	0.03%	\$39,829
110	Corepointe Ins Co	0.03%	\$35,599
112	New York Marine & Gen Ins Co	0.03%	\$34,118
113	Indemnity Ins Co Of North Amer	0.03%	\$33,423
114	Fidelity & Deposit Co Of MD	0.03%	\$32,299
115	Argonaut Great Central Ins Co	0.03%	\$30,197
116	Amco Ins Co	0.02%	\$29,346
117	Tower Natl Ins Co	0.02%	\$29,148
118	Great Amer Assur Co	0.02%	\$28,919
119	General Ins Co Of Amer	0.02%	\$28,781
120	Aspen Amer Ins Co	0.02%	\$27,563
121	St Paul Mercury Ins Co	0.02%	\$24,732
122	American Cas Co Of Reading PA	0.02%	\$24,063
123	HDI Gerling Amer Ins Co	0.02%	\$22,873
124	American Reliable Ins Co	0.02%	\$20,849
125	BITCO Gen Ins Corp	0.02%	\$20,734
126	American Bankers Ins Co Of FL	0.02%	\$20,530
127	Praetorian Ins Co	0.02%	\$19,832
128	Wesco Ins Co	0.02%	\$18,855
129	Pacific Ind Co	0.02%	\$18,683
130	Capitol Ind Corp	0.02%	\$18,538
131	Jewelers Mut Ins Co	0.01%	\$17,468
132	Twin City Fire Ins Co	0.01%	\$17,140
133	Continental Ins Co	0.01%	\$17,039
134	Starnet Ins Co	0.01%	\$16,938
135	American Automobile Ins Co	0.01%	\$15,128
136	Amerisure Ins Co Tower Ins Co Of NY	0.01%	\$14,704
137		0.01%	\$14,655 \$12,542
138	Property & Cas Ins Co Of Hartford	0.01%	\$13,543
139	American Family Home Ins Co	0.01%	\$12,090 \$11,706
140	Amerisure Mut Ins Co	0.01%	\$11,796
141	Liberty Ins Corp	0.01%	\$11,152
142 143	Affiliated Fm Ins Co Tokio Marine Amer Ins Co	0.01% 0.01%	\$10,325 \$9,966
143			
144	Massachusetts Bay Ins Co Firemens Ins Co Of Washington DC	0.01% 0.01%	\$9,531
143 146	Northern Ins Co Of NY	0.01%	\$9,438
140	Hartford Steam Boil Inspec & Ins Co	0.01%	\$8,488 \$7,601
147	General Cas Co Of WI	0.01%	\$5,833
149	Crum & Forster Ind Co	0.00%	\$5,794
150	Vanliner Ins Co	0.00%	\$5,766
150	National Interstate Ins Co	0.00%	\$5,700 \$5,391
152	Great Amer Alliance Ins Co	0.00%	\$5,129
153	Hartford Underwriters Ins Co	0.00%	\$4,925
153	Berkley Natl Ins Co	0.00%	\$4,614
155		0.00%	
156	Allied Prop & Cas Ins Co North River Ins Co	0.00%	\$4,228 \$4,054
156	Pennsylvania Natl Mut Cas Ins Co		
157	Utica Mut Ins Co	0.00% 0.00%	\$3,658 \$3,374
158	Indiana Lumbermens Mut Ins Co	0.00%	\$3,374 \$2,465
		0.00%	\$2,465 \$2,293
160 161	Pennsylvania Manufacturers Assoc Ins		
161	State Natl Ins Co Inc	0.00%	\$1,685

Commercial Multi-Peril (Non-Liability) continued

			Direct
		Percent of	Premiums
Rank	Company Name	Market	Earned
162	Scottsdale Ind Co	0.00%	\$1,649
163	Freedom Specialty Ins Co	0.00%	\$1,416
164	Imperium Ins Co	0.00%	\$1,267
165	American Southern Home Ins Co	0.00%	\$1,210
166	Discover Prop & Cas Ins Co	0.00%	\$1,146
167	Starr Ind & Liab Co	0.00%	\$1,127
168	Wausau Business Ins Co	0.00%	\$1,097
169	National Farmers Union Prop & Cas	0.00%	\$959
170	Depositors Ins Co	0.00%	\$844
171	Zurich Amer Ins Co Of IL	0.00%	\$697
172	Companion Prop & Cas Ins Co	0.00%	\$688
173	Trumbull Ins Co	0.00%	\$679
174	United Farm Family Ins Co	0.00%	\$592
175	BITCO Natl Ins Co	0.00%	\$554
176	White Pine Ins Co	0.00%	\$514
177	St Paul Guardian Ins Co	0.00%	\$463
178	Argonaut Ins Co	0.00%	\$294
179	Hanover Amer Ins Co	0.00%	\$264
180	Hartford Accident & Ind Co	0.00%	\$144
181	Everest Natl Ins Co	0.00%	\$25
182	Sentry Ins A Mut Co	0.00%	\$7
183	Trans Pacific Ins Co	0.00%	\$5
184	TNUS Ins Co	0.00%	\$1
185	Century Surety Co	0.00%	(\$461)
	Total for Top 10 Insurers	53.13%	\$62,680,959
	Total for All Other Insurers	46.87%	\$55,305,304
	Total for All Insurers	100.00%	\$117,986,263

Commercial Multi-Peril (Non-Liability)

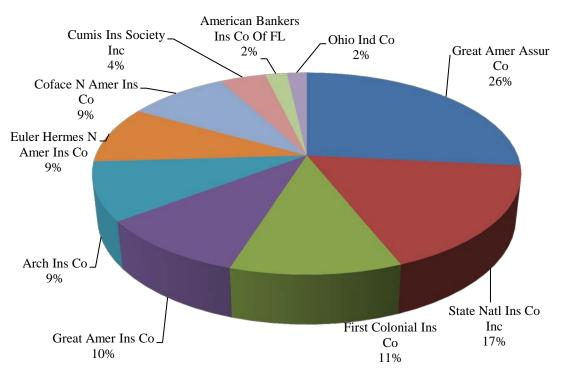
Graph Reflects Top 10 Insurers' Percentage of Market



Credit

Rank	Company Name	Percent Of Market	Direct Premiums Earned
1	Great Amer Assur Co	26.38%	\$1,601,051
2	State Natl Ins Co Inc	17.18%	\$1,042,643
3	First Colonial Ins Co	10.85%	\$658,455
4	Great Amer Ins Co	9.75%	\$591,648
5	Arch Ins Co	9.22%	\$559,476
6	Euler Hermes N Amer Ins Co	9.09%	\$551,515
7	Coface N Amer Ins Co	8.88%	\$538,967
8	Cumis Ins Society Inc	4.09%	\$248,322
9	American Bankers Ins Co Of FL	1.93%	\$117,336
10	Ohio Ind Co	1.76%	\$106,575
11	Knightbrook Ins Co	1.14%	\$69,048
12	Great Amer Alliance Ins Co	1.11%	\$67,322
13	American Reliable Ins Co	0.81%	\$49,038
14	Transamerica Cas Ins Co	0.80%	\$48,570
15	American Security Ins Co	0.75%	\$45,588
16	Wesco Ins Co	0.42%	\$25,372
17	QBE Ins Corp	0.40%	\$24,290
18	Zale Ind Co	0.29%	\$17,579
19	SeaBright Ins Co	0.18%	\$10,813
20	Atlantic Specialty Ins Co	0.09%	\$5,313
21	Ace Amer Ins Co	0.02%	\$1,360
22	National Cas Co	-0.01%	(\$418)
23	Virginia Surety Co Inc	-0.01%	(\$654)
24	Old Republic Ins Co	-5.12%	(\$310,492)
	Total for Top 10 Insurers	99.13%	\$6,015,988
	Total for All Other Insurers	0.87%	\$52,729
	Total for All Insurers	100.00%	\$6,068,717

Credit Graph Reflects Top 10 Insurers' Percentage of Market



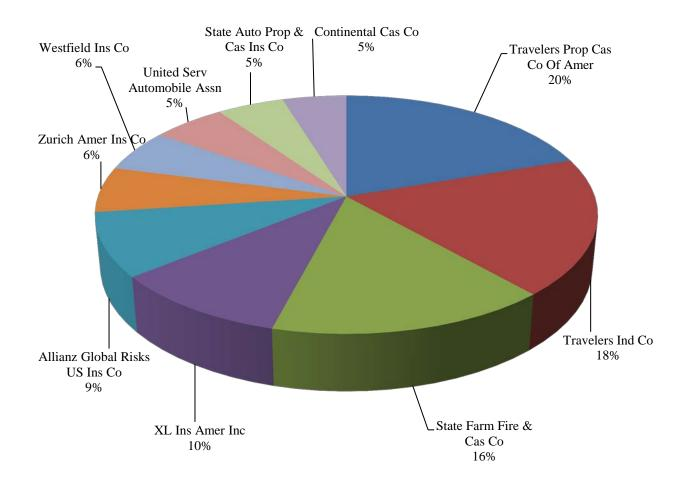
Earthquake

Rank	Company Name	Percent Of Market	Direct Premiums Earned
1	Travelers Prop Cas Co Of Amer	13.12%	\$152,788
2	Travelers Ind Co	12.37%	\$144,066
3	State Farm Fire & Cas Co	10.43%	\$121,425
4	XL Ins Amer Inc	6.72%	\$78,194
5	Allianz Global Risks US Ins Co	5.76%	\$67,044
6	Zurich Amer Ins Co	4.09%	\$47,575
7	Westfield Ins Co	3.79%	\$44,180
8	United Serv Automobile Assn	3.65%	\$42,480
9	State Auto Prop & Cas Ins Co	3.31%	\$38,521
10	Continental Cas Co	3.16%	\$36,818
11	American Guar & Liab Ins	3.02%	\$35,218
12	Liberty Mut Fire Ins Co	2.80%	\$32,545
13	RSUI Ind Co	2.75%	\$32,055
14	Nationwide Prop & Cas Ins Co	2.64%	\$30,690
15	Westport Ins Corp	1.93%	\$22,507
16	Nationwide Mut Fire Ins Co	1.59%	\$18,542
17	Sompo Japan Ins Co of Amer	1.37%	\$15,975
18	Arch Ins Co	1.32%	\$15,362
19	USAA Cas Ins Co	1.24%	\$14,494
20	Lumbermens Underwriting Alliance	1.24%	\$14,411
21	Farmers Mech Mut Fire Ins Of WV	1.15%	\$13,367
22	Axis Ins Co	1.10%	\$12,802
23	Vigilant Ins Co	1.03%	\$12,014
24	Motorists Mut Ins Co	0.93%	\$10,788
25	Colony Specialty Ins Co	0.87%	\$10,137
26	State Automobile Mut Ins Co	0.67%	\$7,828
27	USAA Gen Ind Co	0.65%	\$7,556
28	Pennsylvania Lumbermens Mut Ins	0.51%	\$5,934
29	AIG Prop Cas Co	0.50%	\$5,777
30	Ace Amer Ins Co	0.46%	\$5,337
31	Westchester Fire Ins Co	0.45%	\$5,249
32	American Natl Prop & Cas Co	0.33%	\$3,877
33	Amica Mut Ins Co	0.31%	\$3,576
34	American Home Assur Co	0.31%	\$3,561
35	Property & Cas Ins Co Of Hartford	0.26%	\$2,997
36	American Select Ins Co	0.25%	\$2,940
37	Insurance Co Of The West	0.25%	\$2,877
38	Foremost Signature Ins Co	0.24%	\$2,837
39	Liberty Ins Corp	0.24%	\$2,759
40	Metropolitan Prop & Cas Ins Co	0.21%	\$2,449
41	Cincinnati Ins Co	0.18%	\$2,130
42	Sentry Select Ins Co	0.18%	\$2,102
43	Westfield Natl Ins Co	0.18%	\$2,061
44	Nationwide Mut Ins Co	0.17%	\$1,998
45	West Virginia Farmers Mut Ins Assoc	0.17%	\$1,974
46	Federal Ins Co	0.16%	\$1,872
47	Garrison Prop & Cas Ins Co	0.14%	\$1,675
48	LM Ins Corp	0.13%	\$1,534
49	American Zurich Ins Co	0.13%	\$1,488
50	Twin City Fire Ins Co	0.12%	\$1,409
51	Granite State Ins Co	0.11%	\$1,334

Earthquake continued

		Percent Of	Direct Premiums
Rank	Company Name	Market	Earned
52	Nationwide Agribusiness Ins Co	0.11%	\$1,315
53	Trumbull Ins Co	0.11%	\$1,292
54 55	Bankers Standard Ins Co	0.08%	\$917
55	Federated Serv Ins Co	0.08%	\$917
56 57	Fidelity & Deposit Co Of MD	0.08%	\$914
57 59	CSAA Fire & Cas Ins Co	0.08%	\$911
58	Scottsdale Ind Co	0.07%	\$827
59 60	Teachers Ins Co	0.07%	\$796 \$745
60	Harco Natl Ins Co	0.06%	\$745 \$710
61	Federated Mut Ins Co	0.06%	\$710
62	Horace Mann Ins Co	0.04%	\$518 \$497
63 64	Standard Fire Ins Co	0.04%	\$497 \$491
	American Economy Ins Co	0.04%	\$491 \$454
65 66	The Cincinnati Ind Co Charter Oak Fire Ins Co	0.04%	\$434 \$451
66		0.04% 0.03%	\$377
67 68	Hartford Ins Co Of The Midwest	0.03%	\$377 \$344
69	American Natl Gen Ins Co New York Marine & Gen Ins Co	0.03%	\$344 \$318
70	Cincinnati Cas Co	0.03%	\$306
70 71	Hartford Cas Ins Co	0.03%	\$238
72	AXIS Reins Co	0.02%	\$236 \$205
73	Ohio Cas Ins Co	0.02%	\$203 \$202
73 74	Travelers Ind Co Of Amer	0.02%	\$192
75	Hartford Accident & Ind Co	0.01%	\$172 \$173
76	Economy Premier Assur Co	0.01%	\$173 \$171
70 77	XL Specialty Ins Co	0.01%	\$171 \$166
78	American States Ins Co	0.01%	\$132
79	American Alt Ins Corp	0.01%	\$93
80	Stillwater Ins Co	0.01%	\$89
81	Sentinel Ins Co Ltd	0.01%	\$86
82	Security Natl Ins Co	0.01%	\$74
83	Continental Ins Co	0.01%	\$59
84	Automobile Ins Co Of Hartford CT	0.00%	\$57
85	New Hampshire Ins Co	0.00%	\$51
86	First Natl Ins Co Of Amer	0.00%	\$50
87	Great Northern Ins Co	0.00%	\$44
88	Assurance Co Of Amer	0.00%	\$34
89	Hanover Ins Co	0.00%	\$28
90	Universal Underwriters Of TX Ins	0.00%	\$27
91	MutualAid eXchange	0.00%	\$26
92	Foremost Ins Co Grand Rapids MI	0.00%	\$19
93	Atlantic Specialty Ins Co	0.00%	\$11
94	Illinois Natl Ins Co	0.00%	\$9
95	Employers Mut Cas Co	0.00%	\$4
96	Allstate Ins Co	0.00%	\$3
97	General Ins Co Of Amer	0.00%	\$1
98	National Union Fire Ins Co Of Pitts	0.00%	(\$11)
99	Hartford Underwriters Ins Co	-0.01%	(\$78)
	Total for Top 10 Insurers	66.39%	\$773,091
	Total for All Other Insurers	33.61%	\$391,293
	Total for All Insurers	100.00%	\$1,164,384

EarthquakeGraph Reflects Top 10 Insurers' Percentage of Market

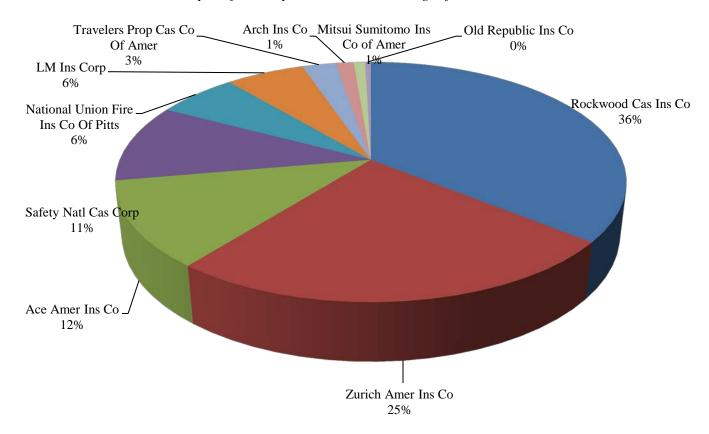


Excess Workers' Compensation

Rank	Company Name	Percent Of Market	Direct Premiums Earned
1	Rockwood Cas Ins Co	35.75%	\$2,885,756
2	Zurich Amer Ins Co	24.80%	\$2,002,227
3	Ace Amer Ins Co	11.51%	\$928,974
4	Safety Natl Cas Corp	10.50%	\$847,382
5	National Union Fire Ins Co Of Pitts	6.08%	\$490,800
6	LM Ins Corp	5.93%	\$478,702
7	Travelers Prop Cas Co Of Amer	2.55%	\$205,818
8	Arch Ins Co	1.35%	\$108,835
9	Mitsui Sumitomo Ins Co of Amer	0.85%	\$68,657
10	Old Republic Ins Co	0.44%	\$35,682
11	State Natl Ins Co Inc	0.42%	\$33,907
12	Federal Ins Co	0.01%	\$667
13	Great Northern Ins Co	0.00%	\$165
14	United States Fidelity & Guar Co	0.00%	(\$164)
15	New York Marine & Gen Ins Co	-0.08%	(\$6,081)
16	Sentry Ins A Mut Co	-0.10%	(\$8,454)
	Total for Top 10 Insurers	99.75%	\$8,052,833
	Total for All Other Insurers	0.25%	\$20,040
	Total for All Insurers	100.00%	\$8,072,873

Excess Workers' Compensation

Graph Reflects Top 10 Insurers' Percentage of Market

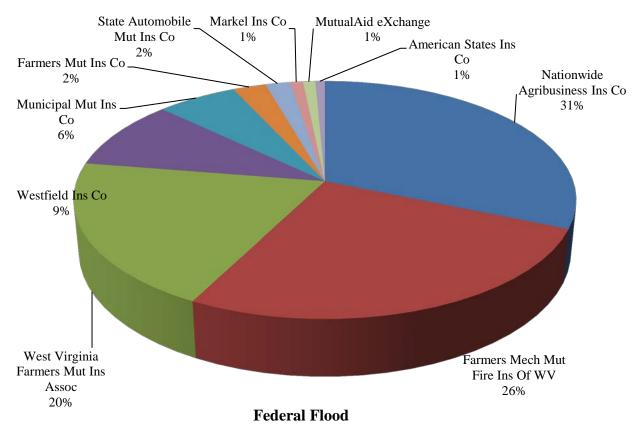


Farm Owners Multiple Peril

Rank	Company Name	Percent Of Market	Direct Premiums Earned
1	Nationwide Agribusiness Ins Co	31.02%	\$4,018,686
2	Farmers Mech Mut Fire Ins Of WV	25.97%	\$3,364,490
3	West Virginia Farmers Mut Ins Assoc	19.74%	\$2,557,369
4	Westfield Ins Co	9.45%	\$1,224,095
5	Municipal Mut Ins Co	5.94%	\$769,161
6	Farmers Mut Ins Co	2.46%	\$318,517
7	State Automobile Mut Ins Co	1.82%	\$236,181
8	Markel Ins Co	0.96%	\$124,555
9	MutualAid eXchange	0.91%	\$117,668
10	American States Ins Co	0.71%	\$91,792
11	Travelers Ind Co Of Amer	0.70%	\$90,823
12	Travelers Ind Co	0.26%	\$33,805
13	Indemnity Ins Co Of North Amer	0.04%	\$5,209
14	Travelers Ind Co Of CT	0.03%	\$3,566
15	American Reliable Ins Co	0.00%	\$7
16	Charter Oak Fire Ins Co	0.00%	(\$185)
	Total for Top 10 Insurers	98.97%	\$12,822,514
	Total for All Other Insurers	1.03%	\$133,225
	Total for All Insurers	100.00%	\$12,955,739

Farm Owners Multiple Peril

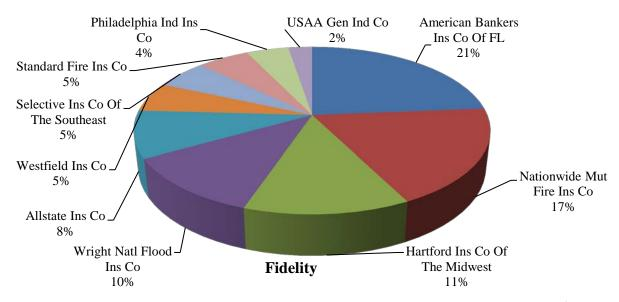
Graph Reflects Top 10 Insurers' Percentage of Market



171

		Percent Of	Direct Premiums
Rank	Company Name	Market	Earned
1	American Bankers Ins Co Of FL	21.31%	\$2,871,526
2	Nationwide Mut Fire Ins Co	16.91%	\$2,278,216
3	Hartford Ins Co Of The Midwest	11.41%	\$1,537,170
4	Wright Natl Flood Ins Co	10.42%	\$1,403,763
5	Allstate Ins Co	8.17%	\$1,100,391
6	Westfield Ins Co	5.16%	\$695,373
7	Selective Ins Co Of The Southeast	5.08%	\$684,335
8	Standard Fire Ins Co	5.01%	\$675,274
9	Philadelphia Ind Ins Co	4.11%	\$553,170
10	USAA Gen Ind Co	2.32%	\$312,815
11	Liberty Mut Fire Ins Co	2.08%	\$280,060
12	Nationwide Mut Ins Co	1.27%	\$171,289
13	American Natl Prop & Cas Co	1.10%	\$148,167
14	Rural Comm Ins Co	1.06%	\$142,364
15	State Auto Prop & Cas Ins Co	1.00%	\$134,714
16	Occidental Fire & Cas Co Of NC	0.72%	\$96,447
17	Hartford Underwriters Ins Co	0.58%	\$78,536
18	Homesite Ins Co Of The Midwest	0.50%	\$66,960
19	QBE Ins Corp	0.49%	\$66,485
20	Foremost Ins Co Grand Rapids MI	0.47%	\$63,376
21	New Hampshire Ins Co	0.41%	\$55,734
22	Metropolitan Prop & Cas Ins Co	0.26%	\$34,918
23	First Amer Prop & Cas Ins Co	0.07%	\$9,326
24	National Interstate Ins Co	0.07%	\$9,249
25	CSAA Fire & Cas Ins Co	0.02%	\$2,572
26	Bankers Ins Co	0.01%	\$1,458
27	Stillwater Prop & Cas Ins Co	0.00%	\$621
28	Integon Natl Ins Co	0.00%	\$330
29	Imperial Fire & Cas Ins Co	0.00%	(\$323)
	Total for Top 10 Insurers	89.89%	\$12,112,033
	Total for All Other Insurers	10.11%	\$1,362,283
	Total for All Insurers	100.00%	\$13,474,316

Federal FloodGraph Reflects Top 10 Insurers' Percentage of Market

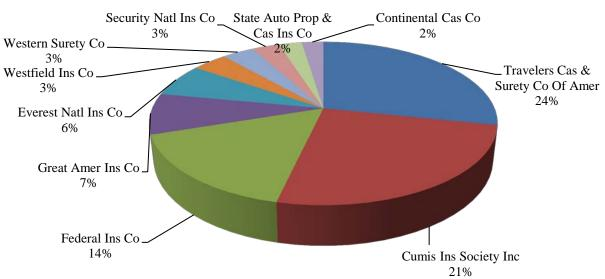


Rank	Company Name	Percent Of Market	Premiums Earned
1	Travelers Cas & Surety Co Of Amer	23.77%	\$995,358
2	Cumis Ins Society Inc	21.30%	\$892,016
3	Federal Ins Co	13.68%	\$572,968
4	Great Amer Ins Co	6.82%	\$285,650
5	Everest Natl Ins Co	5.54%	\$232,126
6	Westfield Ins Co	3.27%	\$136,832
7	Western Surety Co	2.98%	\$124,868
8	Security Natl Ins Co	2.55%	\$106,976
9	State Auto Prop & Cas Ins Co	2.14%	\$89,715
10	Continental Cas Co	2.02%	\$84,685
11	Sentry Select Ins Co	1.54%	\$64,489
12	National Union Fire Ins Co Of Pitts	1.19%	\$49,904
13	Colonial Amer Cas & Surety Co	1.16%	\$48,662
14	Motorists Mut Ins Co	0.89%	\$37,187
15	Fidelity & Deposit Co Of MD	0.87%	\$36,374
16	Hartford Fire In Co	0.80%	\$33,407
17	Allied World Specialty Ins Co	0.79%	\$33,168
18	Cincinnati Ins Co	0.77%	\$32,403
19	Old Republic Surety Co	0.61%	\$25,655
20	Southwest Marine & Gen Ins Co	0.59%	\$24,861
21	Erie Ins Co	0.58%	\$24,165
22	RLI Ins Co	0.54%	\$22,774
23	Zurich Amer Ins Co	0.49%	\$20,586
24	Hanover Ins Co	0.43%	\$17,978
25	Philadelphia Ind Ins Co	0.42%	\$17,399
26	Federated Mut Ins Co	0.40%	\$16,859
27	Berkley Regional Ins Co	0.37%	\$15,378
28	State Automobile Mut Ins Co	0.36%	\$14,969
29	St Paul Fire & Marine Ins Co	0.31%	\$13,028
30	State Farm Fire & Cas Co	0.30%	\$12,539
31	Arch Ins Co	0.30%	\$12,463
32	Nationwide Agribusiness Ins Co	0.27%	\$11,135
33	Erie Ins Prop & Cas Co	0.25%	\$10,580
34	Nationwide Mut Ins Co	0.23%	\$9,795
35	United States Fire Ins Co	0.20%	\$8,360
36	Universal Underwriters Ins Co	0.20%	\$8,253
37	Westchester Fire Ins Co	0.19%	\$7,931
38	Great Northern Ins Co	0.18%	\$7,530
39	St Paul Mercury Ins Co	0.18%	\$7,333
40	Universal Underwriters Of TX Ins	0.17%	\$7,043
41	Colonial Surety Co	0.14%	\$5,716
42	Westfield Natl Ins Co	0.13%	\$5,591
43	Federated Serv Ins Co	0.13%	\$5,29
44	Travelers Prop Cas Co Of Amer	0.10%	\$4,087
45	Ohio Cas Ins Co	0.09%	\$3,778
46	Charter Oak Fire Ins Co	0.09%	\$3,767
47	Atlantic Specialty Ins Co	0.08%	\$3,467
48	Twin City Fire Ins Co	0.08%	\$3,416
49	Great Amer Assur Co	0.08%	\$3,197
50	Scottsdale Ind Co	0.06%	\$2,640
51	Axis Ins Co	0.06%	\$2,625
52	Travelers Ind Co Of CT	0.06%	\$2,411

Fidelity continued

Dl-	Comment	Percent Of	Premiums
Rank 53	Company Name	Market 0.04%	Earned
55 54	Vigilant Ins Co Ohio Farmers Ins Co	0.04%	\$1,878 \$1,740
55	Pennsylvania Natl Mut Cas Ins Co	0.04%	\$1,740 \$1,596
55 56	Platte River Ins Co	0.04%	\$1,590 \$1,507
57	Travelers Ind Co Of Amer	0.04%	\$1,472
58		0.04%	\$1,472 \$1,442
59	Liberty Mut Fire Ins Co Hartford Accident & Ind Co	0.03%	\$1,442 \$1,255
60	Corepointe Ins Co	0.03%	\$1,233
61	-	0.03%	\$1,056
62	Travelers Cas & Surety Co	0.03%	\$956
63	Liberty Mut Ins Co American Guar & Liab Ins	0.02%	\$906
64	Federated Rural Electric Ins Exch	0.02%	\$810
65	American Economy Ins Co	0.02%	\$658
66	Great Amer Ins Co of NY	0.01%	\$601
67	General Cas Co Of WI	0.01%	\$511
68	Continental Ins Co	0.01%	\$498
69	Pennsylvania Lumbermens Mut Ins	0.01%	\$443
70	Selective Ins Co Of Amer	0.01%	\$416
70	Contractors Bonding & Ins Co	0.01%	\$385
72	American Select Ins Co	0.01%	\$383
73	United States Fidelity & Guar Co	0.01%	\$280
73 74	American Alt Ins Corp	0.01%	\$230 \$272
7 4 75	Merchants Bonding Co a Mut	0.01%	\$272 \$255
76	Farmland Mut Ins Co	0.00%	\$192
70 77	Century Surety Co	0.00%	\$84
78	Star Ins Co	0.00%	\$83
79	Greenwich Ins Co	0.00%	\$70
80	Foremost Signature Ins Co	0.00%	\$54
81	Transportation Ins Co	0.00%	(\$2)
82	American States Ins Co	0.00%	(\$32)
83	Starr Ind & Liab Co	-1.25%	(\$52,471)
			(1- ,)
	Total for Top 10 Insurers	84.08%	\$3,521,194
	Total for All Other Insurers	15.92%	\$666,551
	Total for All Insurers	100.00%	\$4,187,745
	T:3 al:4		

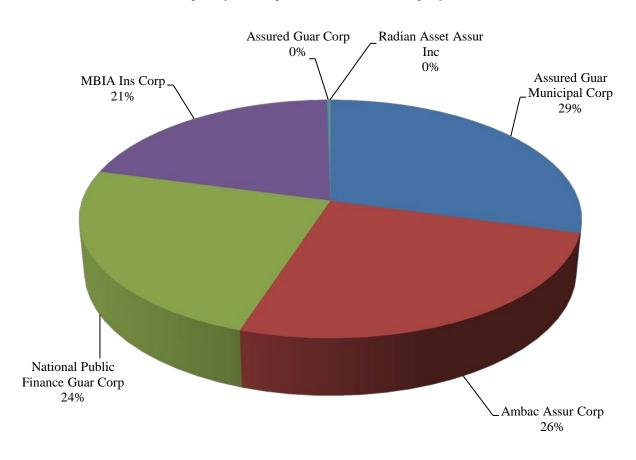
FidelityGraph Reflects Top 10 Insurers' Percentage of Market



Financial Guaranty

Rank	Company Name	Percent Of Market	Direct Premiums Earned
1	Assured Guar Municipal Corp	29.29%	\$550,296
2	Ambac Assur Corp	25.75%	\$483,805
3	National Public Finance Guar Corp	24.12%	\$453,125
4	MBIA Ins Corp	20.59%	\$386,779
5	Assured Guar Corp	0.20%	\$3,790
6	Radian Asset Assur Inc	0.05%	\$978
	Total for Top 10 Insurers	100.00%	\$1,878,773
	Total for All Other Insurers		
	Total for All Insurers	100.00%	\$1,878,773

Financial GuarantyGraph Reflects Top 10 Insurers' Percentage of Market



Fire

Rank	Company Name	Percent Of Market	Direct Premiums Earned
1	Farm Family Cas Ins Co	7.74%	\$4,282,270
2	Farmers Mech Mut Fire Ins Of WV	6.12%	\$3,385,862
3	W Va Ins Co	6.06%	\$3,353,410
4	Zurich Amer Ins Co	4.82%	\$2,670,789
5	State Auto Prop & Cas Ins Co	4.58%	\$2,536,426
6	Dorinco Reins Co	4.08%	\$2,259,751
7	American Modern Select Ins Co	4.06%	\$2,249,515
8	Nationwide Mut Fire Ins Co	3.62%	\$2,004,882
9	Erie Ins Prop & Cas Co	3.58%	\$1,980,827
10	Travelers Prop Cas Co Of Amer	3.39%	\$1,878,947
11	Municipal Mut Ins Co	3.17%	\$1,755,536
12	Insurance Co Of The State Of PA	2.82%	
13			\$1,561,054
	Standard Guar Ins Co Westfield Ins Co	2.67%	\$1,480,404
14		2.32%	\$1,283,859
15	Farmers Mut Ins Co	2.28%	\$1,264,228
16	Factory Mut Ins Co	2.15%	\$1,187,968
17	Safe Ins Co	2.08%	\$1,149,998
18	RSUI Ind Co	2.02%	\$1,119,263
19	HDI Gerling Amer Ins Co	1.99%	\$1,101,223
20	Westport Ins Corp	1.90%	\$1,052,520
21	American Modern Home Ins Co	1.78%	\$984,146
22	Cincinnati Ins Co	1.60%	\$887,260
23	Foremost Ins Co Grand Rapids MI	1.60%	\$885,088
24	Liberty Mut Fire Ins Co	1.59%	\$879,429
25	Allianz Global Risks US Ins Co	1.47%	\$812,056
26	Pennsylvania Lumbermens Mut Ins	1.05%	\$581,153
27	Pan Handle Farmers Mut Ins Co Of WV	1.04%	\$576,880
28	Continental Cas Co	0.94%	\$520,728
29	American Guar & Liab Ins	0.93%	\$517,472
30	XL Ins Amer Inc	0.92%	\$507,395
31	United Serv Automobile Assn	0.91%	\$505,013
32	General Ins Co Of Amer	0.91%	\$504,479
33	Travelers Ind Co	0.78%	\$434,512
34	State Automobile Mut Ins Co	0.76%	\$419,047
35	Axis Ins Co	0.65%	\$362,178
36	West Virginia Farmers Mut Ins Assoc	0.62%	\$343,041
37	The Cincinnati Ind Co	0.61%	\$335,488
38	Sentry Select Ins Co	0.56%	\$307,273
39	American Security Ins Co	0.55%	\$302,007
40	Tokio Marine Amer Ins Co	0.51%	\$284,649
41	Sompo Japan Ins Co of Amer	0.43%	\$240,527
42	Charter Oak Fire Ins Co	0.43%	\$239,356
43		0.41%	
	Lumbermens Underwriting Alliance		\$228,507
44	Federated Mut Ins Co	0.41%	\$224,708
45	USAA Cas Ins Co	0.40%	\$224,086
46	Motorists Mut Ins Co	0.34%	\$189,911
47	AXA Ins Co	0.33%	\$181,505
48	National Union Fire Ins Co Of Pitts	0.32%	\$178,007
49	St Paul Fire & Marine Ins Co	0.29%	\$161,213
50	Yosemite Ins Co	0.26%	\$146,660
51	Affiliated Fm Ins Co	0.25%	\$137,322
52	St Paul Mercury Ins Co	0.24%	\$134,995
53	Encompass Ins Co Of Amer	0.23%	\$128,904
54	Inland Mut Ins Co	0.22%	\$122,632

Fire continued

		Percent Of	Direct Premiums
Rank	Company Name	Market	Earned
55	Atlantic Specialty Ins Co	0.19%	\$107,750
56	Travelers Ind Co Of CT	0.19%	\$106,484
57	Aegis Security Ins Co	0.19%	\$106,285
58	Nationwide Mut Ins Co	0.17%	\$95,980
59	Horace Mann Ins Co	0.17%	\$93,524
60	USAA Gen Ind Co	0.17%	\$91,448
61	Phoenix Ins Co	0.16%	\$87,347
62	Wesco Ins Co	0.15%	\$84,744
63	Hartford Fire In Co	0.15%	\$84,126
64	Hartford Underwriters Ins Co	0.14%	\$78,639
65	Independent Mut Fire Ins Co	0.14%	\$77,541
66	American Home Assur Co	0.13%	\$74,472
67	Pennsylvania Natl Mut Cas Ins Co	0.12%	\$67,761
68	Cincinnati Cas Co	0.11%	\$62,088
69	Nationwide Prop & Cas Ins Co	0.10%	\$54,775
70	Garrison Prop & Cas Ins Co	0.10%	\$53,739
71	Seneca Ins Co Inc	0.10%	\$53,371
72	Universal Underwriters Ins Co	0.09%	\$52,377
73	Encompass Home & Auto Ins Co	0.09%	\$48,403
74	Verlan Fire Ins Co MD	0.09%	\$48,134
75	Travelers Ind Co Of Amer	0.08%	\$45,564
76	Great Midwest Ins Co	0.08%	\$44,974
77 7 2	Lititz Mut Ins Co	0.08%	\$43,923
78 70	Federated Serv Ins Co	0.07%	\$41,459
79	National Amer Ins Co	0.07%	\$37,533
80	American States Ins Co	0.05%	\$30,234
81	Automobile Ins Co Of Hartford CT	0.05%	\$28,859
82	American Safety Cas Ins Co	0.05%	\$28,259
83	Arch Ins Co	0.05%	\$25,871 \$25,557
84	Ohio Security Ins Co	0.05%	\$25,557
85 86	CSAA Fire & Cas Ins Co	0.05% 0.04%	\$24,960 \$22,752
87	American Alt Ins Corp Universal Underwriters Of TX Ins	0.04%	\$22,732
88	United Cas Ins Co Of Amer	0.04%	\$22,182 \$21,644
89	Encompass Ind Co	0.04%	\$20,913
90	Amica Mut Ins Co	0.04%	\$20,427
91	Security Natl Ins Co	0.04%	\$20,209
92	Diamond State Ins Co	0.03%	\$17,822
93	Ohio Cas Ins Co	0.03%	\$17,179
94	MutualAid eXchange	0.03%	\$16,900
95	Selective Ins Co Of Amer	0.03%	\$16,832
96	Westfield Natl Ins Co	0.03%	\$14,991
97	Employers Mut Cas Co	0.03%	\$14,059
98	St Paul Guardian Ins Co	0.02%	\$13,798
99	Chubb Natl Ins Co	0.02%	\$12,802
100	Hanover Ins Co	0.02%	\$12,017
101	Great Amer Ins Co of NY	0.02%	\$12,000
102	QBE Ins Corp	0.02%	\$9,866
103	First Natl Ins Co Of Amer	0.02%	\$8,409
104	National Cas Co	0.01%	\$8,130
105	Armed Forces Ins Exch	0.01%	\$7,540
106	American Ins Co	0.01%	\$7,026
107	State Natl Ins Co Inc	0.01%	\$6,471
108	Harco Natl Ins Co	0.01%	\$6,022
109	Granite State Ins Co	0.01%	\$5,648
	177		

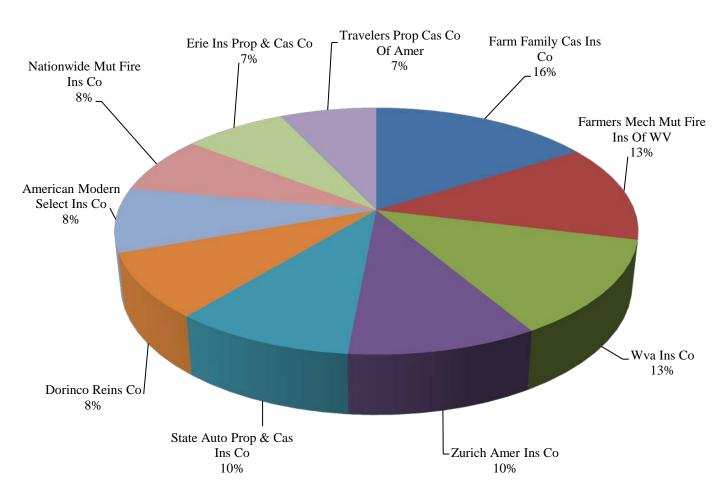
Fire continued

			Direct
		Percent Of	Premiums
Rank	Company Name	Market	Earned
110	Corepointe Ins Co	0.01%	\$5,210
111	Nationwide Agribusiness Ins Co	0.01%	\$4,732
112	Peninsula Ins Co	0.01%	\$4,438
113	Ace Amer Ins Co	0.01%	\$4,423
114	Federated Rural Electric Ins Exch	0.01%	\$4,298
115	Transguard Ins Co Of Amer Inc	0.01%	\$4,056
116	American Reliable Ins Co	0.01%	\$3,932
117	Colony Specialty Ins Co	0.01%	\$3,880
118	XL Specialty Ins Co	0.01%	\$3,478
119	Northland Ins Co	0.01%	\$3,446
120	Guideone Mut Ins Co	0.01%	\$3,361
121	Federal Ins Co	0.01%	\$3,112
122	Continental Ins Co	0.00%	\$2,575
123	American Economy Ins Co	0.00%	\$2,395
124	Greenwich Ins Co	0.00%	\$2,174
125	American Select Ins Co	0.00%	\$2,118
126	AXIS Reins Co	0.00%	\$1,796
127	General Cas Co Of WI	0.00%	\$1,638
128	St Paul Protective Ins Co	0.00%	\$1,542
129	Employers Ins of Wausau	0.00%	\$1,383
130	Balboa Ins Co	0.00%	\$1,369
131	Capitol Ind Corp	0.00%	\$1,233
132	Imperium Ins Co	0.00%	\$1,141
133	Berkley Natl Ins Co	0.00%	\$902
134	Electric Ins Co	0.00%	\$764
135	THE Ins Co	0.00%	\$638
136	Vigilant Ins Co	0.00%	\$619
137	Massachusetts Bay Ins Co	0.00%	\$390
138	American Fire & Cas Co	0.00%	\$369
139	Great Amer Alliance Ins Co	0.00%	\$360 \$352
140	Great Northern Ins Co	0.00%	\$352 \$333
141	Associated Ind Corp	0.00%	\$323
142	Nova Cas Co	0.00%	\$291 \$240
143 144	Allied World Specialty Ins Co	0.00%	\$240
	New Hampshire Ins Co	0.00%	\$238 \$236
145	Firemens Ins Co Of Washington DC	0.00% 0.00%	\$226 \$216
146 147	American Zurich Ins Co Allstate Ins Co	0.00%	\$210 \$194
147	Utica Mut Ins Co	0.00%	\$194 \$167
148	Scottsdale Ind Co	0.00%	\$107 \$140
150	American Cas Co Of Reading PA	0.00%	\$139
151	Empire Fire & Marine Ins Co	0.00%	\$114
152	Philadelphia Ind Ins Co	0.00%	\$104
153	Tower Natl Ins Co	0.00%	\$101
154	Transportation Ins Co	0.00%	\$71
155	Continental Western Ins Co	0.00%	\$62
156	Sparta Ins Co	0.00%	\$37
157	Sentry Ins A Mut Co	0.00%	\$30
158	Hartford Cas Ins Co	0.00%	\$27
159	Great Amer Ins Co	0.00%	\$18
160	Mitsui Sumitomo Ins Co of Amer	0.00%	\$14
161	Alterra Amer Ins Co	0.00%	(\$6)
162	Tower Ins Co Of NY	0.00%	(\$19)
163	New York Marine & Gen Ins Co	0.00%	(\$2,067)
103	THOW THE MAINING OF OUR THIS CO	0.00/0	(Φ2,007)

Fire continued

Total for All Insurers	100.00%	\$55,360,963
Total for All Other Insurers	51.95%	\$28,758,284
Total for Top 10 Insurers	48.05%	\$26,602,679

FireGraph Reflects Top 10 Insurers' Percentage Of Market



Homeowners Multiple Peril

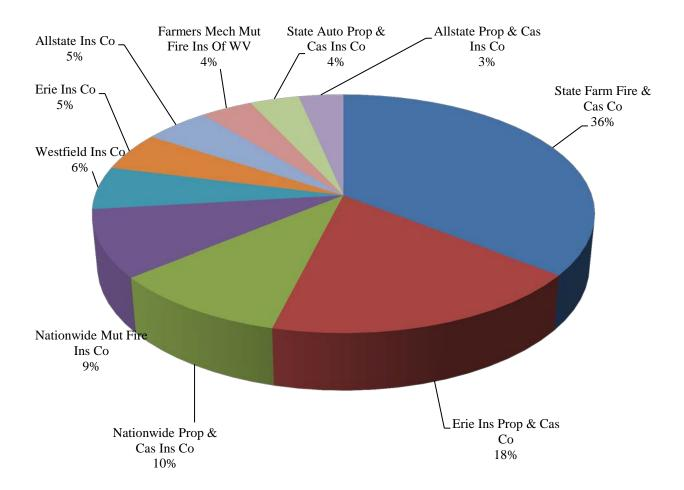
Rank	Company Name	Percent Of Market	Direct Premiums Earned
1	State Farm Fire & Cas Co	24.53%	\$99,113,609
2	Erie Ins Prop & Cas Co	12.56%	\$50,753,655
3	Nationwide Prop & Cas Ins Co	6.94%	\$28,035,376
4	Nationwide Mut Fire Ins Co	6.28%	\$25,373,262
5	Westfield Ins Co	3.99%	\$16,138,714
6	Erie Ins Co	3.60%	\$14,551,936
7	Allstate Ins Co	3.40%	\$13,717,832
8	Farmers Mech Mut Fire Ins Of WV	2.68%	\$10,812,308
9	State Auto Prop & Cas Ins Co	2.52%	\$10,198,816
10	Allstate Prop & Cas Ins Co	2.29%	\$9,249,995
11	United Serv Automobile Assn	2.16%	\$8,745,599
12	W Va Ins Co	1.96%	\$7,923,204
13	Liberty Mut Fire Ins Co	1.91%	\$7,734,666
14	Municipal Mut Ins Co	1.84%	\$7,443,757
15	Safeco Ins Co Of Amer	1.77%	\$7,169,037
16	American Modern Home Ins Co	1.59%	\$6,410,191
17	Liberty Ins Corp	1.47%	\$5,941,217
18	Foremost Ins Co Grand Rapids MI	1.39%	\$5,626,834
19	American Natl Prop & Cas Co	1.16%	\$4,683,604
20	Property & Cas Ins Co Of Hartford	1.04%	\$4,212,099
21	USAA Cas Ins Co	1.03%	\$4,154,070
22	Metropolitan Prop & Cas Ins Co	0.90%	\$3,639,949
23	Motorists Mut Ins Co	0.88%	\$3,556,850
24	Allstate Ind Co	0.81%	\$3,281,276
25	Allstate Vehicle & Prop Ins Co	0.75%	\$3,015,446
26	Homesite Ins Co Of The Midwest	0.72%	\$2,914,074
27	Encompass Ins Co Of Amer	0.66%	\$2,662,163
28	USAA Gen Ind Co	0.64%	\$2,579,161
29	Encompass Ind Co	0.59%	\$2,384,220
30	American Bankers Ins Co Of FL	0.57%	\$2,319,860
31	Pan Handle Farmers Mut Ins Co Of WV	0.53%	\$2,123,514
32	Farmers Mut Ins Co	0.51%	\$2,070,128
33	LM Ins Corp	0.48%	\$1,952,580
34	Auto Club Prop Cas Ins Co	0.48%	\$1,926,454
35	Foremost Prop & Cas Ins Co	0.44%	\$1,761,094
36	Teachers Ins Co	0.43%	\$1,755,805
37	Trumbull Ins Co	0.40%	\$1,627,306
38	Safe Ins Co	0.39%	\$1,590,486
39	Horace Mann Ins Co	0.34%	\$1,372,904
40	Encompass Home & Auto Ins Co	0.33%	\$1,344,508
41	Aegis Security Ins Co	0.29%	\$1,158,028
42 43	Vigilant Ins Co American Select Ins Co	0.27% 0.21%	\$1,094,782
43 44	Garrison Prop & Cas Ins Co	0.21%	\$852,407
44 45	Hartford Ins Co Of The Midwest	0.21%	\$851,498
45 46	Amica Mut Ins Co	0.16%	\$704,770 \$642,823
40 47	Federal Ins Co	0.15%	\$597,474
48	Standard Fire Ins Co	0.15%	\$595,230
49	Lititz Mut Ins Co	0.15%	\$586,522
50	Twin City Fire Ins Co	0.14%	\$551,021
51	Cincinnati Ins Co	0.14%	\$499,717
52	AIG Prop Cas Co	0.12%	\$440,017
53	Hartford Accident & Ind Co	0.11%	\$414,970
54	Economy Premier Assur Co	0.08%	\$330,983
	•		. , -

Homeowners Multiple Peril continued

			Direct
ъ.	C N	Percent Of	Premiums
Rank	Company Name	Market	Earned
55	Stillwater Ins Co	0.08%	\$316,558
56	CSAA Fire & Cas Ins Co	0.07%	\$301,928
57	Sentinel Ins Co Ltd	0.07%	\$280,122
58	Empire Fire & Marine Ins Co	0.06%	\$256,502
59	American Natl Gen Ins Co	0.06%	\$247,235
60	American Family Home Ins Co	0.06%	\$235,878
61	Armed Forces Ins Exch	0.05%	\$205,201
62	QBE Ins Corp	0.05%	\$195,829
63	Inland Mut Ins Co	0.03%	\$119,609
64	MutualAid eXchange	0.03%	\$108,997
65	Travelers Ind Co Of Amer	0.02%	\$92,092
66	California Cas Ind Exch	0.02%	\$67,798
67	American Ins Co	0.01%	\$57,844
68	Hartford Cas Ins Co	0.01%	\$45,548
69 - 0	Privilege Underwriters Recp Exch	0.01%	\$45,523
70	Great Northern Ins Co	0.01%	\$40,751
71	Fidelity & Deposit Co Of MD	0.01%	\$38,531
72	Bankers Standard Ins Co	0.01%	\$35,894
73	American Security Ins Co	0.01%	\$26,853
74	Electric Ins Co	0.00%	\$19,225
75	Farmers & Mechanics Fire & Cas Ins I	0.00%	\$15,002
76	Esurance Prop & Cas Ins Co	0.00%	\$14,569
77	Praetorian Ins Co	0.00%	\$12,403
78	Automobile Ins Co Of Hartford CT	0.00%	\$7,750
79	Standard Guar Ins Co	0.00%	\$6,809
80	Hartford Fire In Co	0.00%	\$5,998
81	Merastar Ins Co	0.00%	\$5,420
82	Markel Amer Ins Co	0.00%	\$3,405
83	Hartford Underwriters Ins Co	0.00%	\$1,388
84	NGM Ins Co	0.00%	\$289
85	First Amer Prop & Cas Ins Co	0.00%	\$54
86	The Cincinnati Ind Co	0.00%	\$17
87	Firemans Fund Ins Co	0.00%	\$12
88	Cincinnati Cas Co	0.00%	\$3
89	Amco Ins Co	0.00%	(\$56)
90	Nationwide Mut Ins Co	0.00%	(\$924)
	Total for Top 10 Insurers	68.80%	\$277,945,503
	Total for All Other Insurers	31.20%	\$126,052,355
	Total for All Insurers	100.00%	\$403,997,858

Homeowners Multiple Peril

Graph Reflects Top 10 Insurers' Percentage of Market



Inland Marine

		_	Direct
Rank	Company Name	Percent Of Market	Premiums Earned
1	Continental Cas Co	23.05%	\$16,128,984
2	Liberty Mut Ins Co	13.20%	\$9,236,068
3	Travelers Prop Cas Co Of Amer	5.70%	\$3,989,301
4	Westfield Ins Co	5.43%	\$3,797,722
5	State Farm Fire & Cas Co	3.81%	\$2,669,434
6	Old Republic Ins Co	3.40%	\$2,378,447
7	American Bankers Ins Co Of FL	2.67%	\$1,866,872
8	Factory Mut Ins Co	2.25%	\$1,571,932
9	Arch Ins Co	1.82%	\$1,273,642
10	Farm Family Cas Ins Co	1.70%	\$1,193,025
11	Erie Ins Prop & Cas Co	1.70%	\$1,192,059
12	Jefferson Ins Co	1.47%	\$1,029,547
13	Essentia Ins Co	1.35%	\$941,407
14	State Auto Prop & Cas Ins Co	1.22%	\$855,345
15	Sentry Select Ins Co	1.20%	\$840,337
16	National Cas Co	1.15%	\$803,197
17	Nationwide Mut Ins Co	1.14%	\$798,225
18	AGCS Marine Ins Co	1.13%	\$793,621
19	Transamerica Cas Ins Co	1.09%	\$763,586
20	Motorists Mut Ins Co	0.92%	\$645,062
21	New Hampshire Ins Co	0.83%	\$581,024
22	Great Midwest Ins Co	0.83%	\$579,153
23	Hartford Fire In Co	0.82%	\$575,084
24	Cincinnati Ins Co	0.79%	\$550,456
25	Zurich Amer Ins Co	0.78%	\$544,719
26	National Union Fire Ins Co Of Pitts	0.76%	\$531,647
27	American Zurich Ins Co	0.62%	\$431,623
28	Progressive Classic Ins Co	0.59%	\$411,741
29	XL Specialty Ins Co	0.58%	\$404,901
30	Nationwide Prop & Cas Ins Co	0.57%	\$396,092
31	American Modern Select Ins Co	0.57%	\$395,868
32	Federal Ins Co	0.55%	\$382,031
33	St Paul Fire & Marine Ins Co	0.54%	\$377,135
34	Allstate Ins Co	0.53%	\$373,334
35	RLI Ins Co	0.52%	\$366,446
36	Charter Oak Fire Ins Co	0.52%	\$361,508
37	Seneca Ins Co Inc	0.50%	\$346,835
38	American Alt Ins Corp	0.42%	\$290,775
39	Great Amer Ins Co of NY	0.41%	\$285,709
40	Nationwide Mut Fire Ins Co	0.40%	\$279,446
41	Generali Us Branch	0.39%	\$270,441
42	RSUI Ind Co	0.37%	\$261,393
43	Hanover Ins Co	0.36%	\$253,707
44	American Modern Home Ins Co	0.35%	\$245,574
45	American Security Ins Co	0.35%	\$244,025
46	Northland Ins Co	0.32%	\$221,987
47	Ohio Ind Co	0.30%	\$207,613
48	United States Fire Ins Co	0.29%	\$200,597
49	Liberty Mut Fire Ins Co	0.29%	\$200,210
50	Foremost Ins Co Grand Rapids MI	0.27%	\$192,221
51	Jewelers Mut Ins Co	0.27%	\$190,005
52	United Financial Cas Co	0.26%	\$184,604

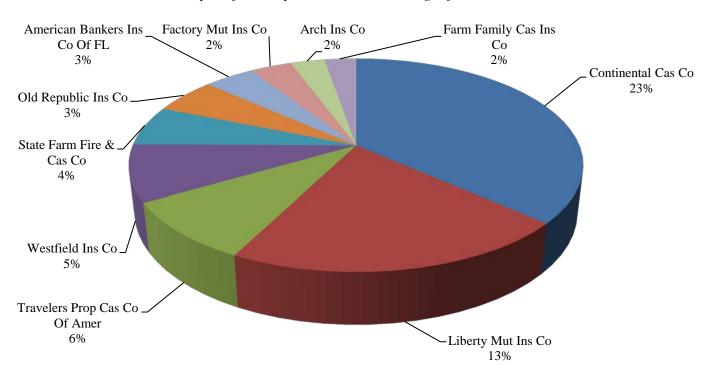
			Direct
		Percent Of	Premiums
Rank	Company Name	Market	Earned
53	United Serv Automobile Assn	0.26%	\$184,452
54	National Amer Ins Co	0.25%	\$177,106
55	Safeco Ins Co Of Amer	0.25%	\$172,652
56	Westchester Fire Ins Co	0.24%	\$166,620
57 5 0	Vigilant Ins Co	0.24%	\$165,938
58	Starnet Ins Co	0.23%	\$158,994
59	Amex Assur Co	0.21%	\$150,447
60	American Safety Cas Ins Co	0.21%	\$147,999
61	The Cincinnati Ind Co	0.20%	\$139,523
62	Great Amer Assur Co	0.20%	\$138,613
63	Securian Cas Co	0.19%	\$135,140
64	Progressive Max Ins Co	0.19%	\$134,395
65	Repwest Ins Co	0.19%	\$129,960
66	Westfield Natl Ins Co	0.18%	\$123,616
67	Colony Specialty Ins Co	0.17%	\$118,144
68	USAA Cas Ins Co	0.15%	\$102,200
69 70	National Liab & Fire Ins Co	0.15%	\$101,637
70	American Select Ins Co	0.15%	\$101,632
71	Ohio Cas Ins Co	0.14%	\$101,374
72 73	Pennsylvania Lumbermens Mut Ins	0.14%	\$98,422
73 74	Encompass Ins Co Of Amer	0.14%	\$97,307
74 75	Affiliated Fm Ins Co	0.13%	\$90,010
75 76	Star Ins Co	0.13%	\$89,985
76	BITCO Gen Ins Corp	0.13%	\$89,054
77 70	Navigators Ins Co	0.12%	\$85,829
78 79	Allianz Global Risks US Ins Co	0.12% 0.12%	\$85,084
79 80	American Pet Ins Co		\$84,368 \$83,150
80 81	Granite State Ins Co	0.12%	\$83,150
82	Wesco Ins Co Ace Amer Ins Co	0.11%	\$79,932 \$78,015
		0.11%	\$78,915 \$77,626
83 84	Allerta Amer Ins Co	0.11% 0.10%	\$77,626
85	Allstate Prop & Cas Ins Co Travelers Ind Co Of Amer	0.10%	\$69,998 \$69,901
86		0.10%	\$68,801
87	Encompass Home & Auto Ins Co Canal Ins Co	0.10%	\$68,009 \$67,990
88	Cincinnati Cas Co	0.10%	
89	Imperium Ins Co	0.09%	\$67,913 \$65,099
90	USAA Gen Ind Co	0.09%	\$64,876
91	St Paul Guardian Ins Co	0.09%	\$62,446
92	Caterpillar Ins Co	0.09%	\$59,933
93	Atlantic Specialty Ins Co	0.08%	\$59,186
94	Technology Ins Co Inc	0.08%	\$59,057
95	North Amer Elite Ins Co	0.08%	\$57,121
96	Tokio Marine Amer Ins Co	0.08%	\$52,744
97	Aspen Amer Ins Co	0.07%	\$49,141
98	Liberty Ins Underwriters Inc	0.07%	\$48,396
99	Lumbermens Underwriting Alliance	0.06%	\$41,234
100	Liberty Ins Corp	0.06%	\$40,771
100	American Automobile Ins Co	0.06%	\$40,668
101	West Virginia Farmers Mut Ins Assoc	0.06%	\$39,479
102	American Road Ins Co	0.05%	\$37,325
103	Encompass Ind Co	0.05%	\$37,207
104	Praetorian Ins Co	0.05%	\$36,225
103	1 factorian ins Co	0.0370	Ψ30,223

			Direct
		Percent Of	Premiums
Rank	Company Name	Market	Earned
106	Federated Mut Ins Co	0.05%	\$36,156
107	AIG Prop Cas Co	0.05%	\$34,653
108	American Natl Prop & Cas Co	0.05%	\$34,279
109	State Automobile Mut Ins Co	0.05%	\$34,090
110	Metropolitan Prop & Cas Ins Co	0.05%	\$33,429
111	American Family Home Ins Co	0.05%	\$32,827
112	Diamond State Ins Co	0.05%	\$32,514
113	Allied World Specialty Ins Co	0.04%	\$31,493
114	Phoenix Ins Co	0.04%	\$30,975
115	Transguard Ins Co Of Amer Inc	0.04%	\$30,548
116	St Paul Mercury Ins Co	0.04%	\$29,486
117	Property & Cas Ins Co Of Hartford	0.04%	\$28,776
118	Markel Ins Co	0.04%	\$28,117
119	Illinois Natl Ins Co	0.04%	\$27,943
120	General Security Natl Ins Co	0.04%	\$26,926
121	Pennsylvania Manufacturers Ind Co	0.04%	\$25,756
122	Axis Ins Co	0.04%	\$25,431
123	American Home Assur Co	0.04%	\$25,400
124	Catlin Ins Co	0.04%	\$25,356
125	Zale Ind Co	0.04%	\$25,120
126	Garrison Prop & Cas Ins Co	0.04%	\$24,680
127	Allstate Vehicle & Prop Ins Co	0.03%	\$19,048
128	Teachers Ins Co	0.03%	\$18,383
129	Nova Cas Co	0.03%	\$18,270
130	BCS Ins Co	0.03%	\$18,198
131	Lyndon Southern Ins Co	0.03%	\$17,989 \$17,424
132	Virginia Surety Co Inc	0.02%	\$17,424 \$17,421
133	Great Amer Ins Co	0.02%	\$17,421 \$16,776
134	American Guar & Liab Ins	0.02%	\$16,776 \$14,066
135	Nationwide Agribusiness Ins Co	0.02%	\$14,966 \$14,256
136	Farmers Mech Mut Fire Ins Of WV	0.02%	\$14,256
137	Philadelphia Ind Ins Co American States Ins Co	0.02%	\$14,181
138	Maxum Cas Ins Co	0.02%	\$14,046 \$12,280
139		0.02%	\$13,289
140 141	Firemans Fund Ins Co	0.02%	\$13,288 \$12,050
	US Specialty Ins Co	0.02%	\$12,950 \$12,627
142 143	XL Ins Amer Inc North Pointe Ins Co	0.02% 0.02%	\$12,627 \$12,369
143	Empire Fire & Marine Ins Co	0.02%	\$12,309 \$11,867
144	Markel Amer Ins Co	0.02%	\$11,462
145	Travelers Ind Co	0.02%	\$11,389
147	T H E Ins Co	0.02%	\$10,690
148	Armed Forces Ins Exch	0.02%	\$10,638
149	Bankers Standard Ins Co	0.01%	\$9,492
150	General Cas Co Of WI	0.01%	\$9,492 \$9,421
150	Greenwich Ins Co	0.01%	\$8,319
152	QBE Ins Corp	0.01%	\$7,285
153	AXA Ins Co	0.01%	\$7,223
153	Allstate Ind Co	0.01%	\$7,223 \$7,221
155	Horace Mann Ins Co	0.01%	\$7,221 \$7,113
156	Amica Mut Ins Co	0.01%	\$6,983
157	Ironshore Ind Inc	0.01%	\$6,716
157		0.01%	\$6,338
130	AXA Art Ins Corp	0.01%	Φυ,338

			Direct
Rank	Company Name	Percent Of Market	Premiums Earned
159	Security Natl Ins Co	0.01%	\$6,167
160	Economy Premier Assur Co	0.01%	\$6,069
161	First Natl Ins Co Of Amer	0.01%	\$5,906
162	LM Ins Corp	0.01%	\$5,872
163	Great West Cas Co	0.01%	\$5,532
164	Pharmacists Mut Ins Co	0.01%	\$5,521
165	Firemens Ins Co Of Washington DC	0.01%	\$5,246
166	Stratford Ins Co	0.01%	\$4,967
167	Lititz Mut Ins Co	0.01%	\$4,949
168	Motorists Commercial Mut Ins Co	0.01%	\$4,918
169	Commerce & Industry Ins Co	0.01%	\$4,856
170	Occidental Fire & Cas Co Of NC	0.01%	\$4,770
170	Federated Serv Ins Co	0.01%	\$4,714
172	Pennsylvania Manufacturers Assoc Ins	0.01%	\$4,484
172	Vanliner Ins Co	0.01%	\$4,344
174	Continental Ins Co	0.01%	\$4,274
175	Travelers Ind Co Of CT	0.01%	\$4,162
176	North Amer Specialty Ins Co	0.01%	\$4,159
177	Privilege Underwriters Recp Exch	0.01%	\$4,022
178	Standard Fire Ins Co	0.01%	\$3,852
178	Hartford Ins Co Of The Midwest	0.01%	\$3,774
180	Twin City Fire Ins Co	0.01%	\$3,660
181	Catlin Ind Co	0.01%	\$3,660
182	Trumbull Ins Co	0.01%	\$3,593
183	Ace Fire Underwriters Ins Co	0.00%	\$3,471
184	Sentinel Ins Co Ltd	0.00%	\$3,218
185	American Ins Co	0.00%	\$3,199
186	Indemnity Ins Co Of North Amer	0.00%	\$3,190
187	CSAA Fire & Cas Ins Co	0.00%	\$3,074
188	Zurich Amer Ins Co Of IL	0.00%	\$3,070
189	Harco Natl Ins Co	0.00%	\$3,016
190	Pacific Specialty Ins Co	0.00%	\$2,872
191	Berkley Natl Ins Co	0.00%	\$2,741
192	Pennsylvania Natl Mut Cas Ins Co	0.00%	\$2,663
193	Central States Ind Co Of Omaha	0.00%	\$2,500
194	Endurance Amer Ins Co	0.00%	\$2,329
195	IDS Prop Cas Ins Co	0.00%	\$2,311
196	Hartford Steam Boil Inspec & Ins Co	0.00%	\$2,272
197	American Reliable Ins Co	0.00%	\$2,114
198	Hartford Accident & Ind Co	0.00%	\$1,981
199	Great Northern Ins Co	0.00%	\$1,723
200	American Economy Ins Co	0.00%	\$1,572
201	National Interstate Ins Co	0.00%	\$1,568
202	Insurance Co Of The West	0.00%	\$1,529
203	Aegis Security Ins Co	0.00%	\$1,373
204	New York Marine & Gen Ins Co	0.00%	\$1,361
205	Hartford Cas Ins Co	0.00%	\$1,140
206	Beazley Ins Co Inc	0.00%	\$1,060
207	Employers Mut Cas Co	0.00%	\$1,008
208	Foremost Signature Ins Co	0.00%	\$977
209	Capitol Ind Corp	0.00%	\$966
210	Stillwater Ins Co	0.00%	\$666
211	American Commerce Ins Co	0.00%	\$646
	I morteum Commerce mo Co	0.0070	ψυτυ

		Percent Of	Direct Premiums
Rank	Company Name	Market	Earned
212	Federated Rural Electric Ins Exch	0.00%	\$592
213	Employers Ins of Wausau	0.00%	\$586
214	California Cas Ind Exch	0.00%	\$391
215	Corepointe Ins Co	0.00%	\$380
216	Southern States Ins Exch	0.00%	\$284
217	Verlan Fire Ins Co MD	0.00%	\$266
218	Electric Ins Co	0.00%	\$262
219	Maryland Cas Co	0.00%	\$228
220	American Fire & Cas Co	0.00%	\$192
221	Berkshire Hathaway Specialty Ins Co	0.00%	\$150
222	MutualAid eXchange	0.00%	\$111
223	Church Mut Ins Co	0.00%	\$76
224	Utica Mut Ins Co	0.00%	\$62
225	Sparta Ins Co	0.00%	\$44
226	Progressive Paloverde Ins Co	0.00%	\$41
227	Safe Ins Co	0.00%	\$40
228	American Hallmark Ins Co Of TX	0.00%	\$33
229	North River Ins Co	0.00%	\$23
230	Assurance Co Of Amer	0.00%	(\$14)
231	Discover Prop & Cas Ins Co	0.00%	(\$56)
	Total for Top 10 Insurers	63.02%	\$44,105,427
	Total for All Other Insurers	36.98%	\$25,882,398
	Total for All Insurers	100.00%	\$69,987,825

Inland Marine
Graph Reflects Top 10 Insurers' Percentage of Market

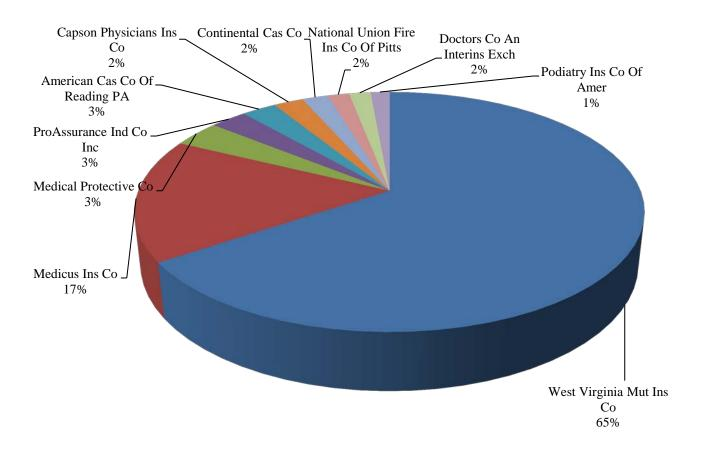


Medical Malpractice

		Percent Of	Direct Premiums
Rank	Company Name	Market	Earned
1	West Virginia Mut Ins Co	62.26%	\$25,340,227
2	Medicus Ins Co	15.83%	\$6,441,461
3	Medical Protective Co	3.37%	\$1,373,326
4	ProAssurance Ind Co Inc	2.61%	\$1,061,891
5	American Cas Co Of Reading PA	2.48%	\$1,008,370
6	Capson Physicians Ins Co	2.13%	\$865,045
7	Continental Cas Co	1.85%	\$753,212
8	National Union Fire Ins Co Of Pitts	1.54%	\$625,256
9	Doctors Co An InterIns Exch	1.53%	\$622,948
10	Podiatry Ins Co Of Amer	1.35%	\$551,224
11	Cincinnati Ins Co	1.22%	\$497,815
12	Fair Amer Ins & Reins Co	0.97%	\$394,296
13	NCMIC Ins Co	0.77%	\$314,398
14	Liberty Ins Underwriters Inc	0.61%	\$249,085
15	Ace Amer Ins Co	0.49%	\$201,400
16	Allied World Specialty Ins Co	0.22%	\$89,790
17	American Alt Ins Corp	0.17%	\$70,965
18	Cherokee Guar Co Inc a RRG	0.16%	\$64,598
19	Church Mut Ins Co	0.08%	\$30,640
20	State Farm Fire & Cas Co	0.05%	\$19,968
21	Pharmacists Mut Ins Co	0.05%	\$18,962
22	Zurich Amer Ins Co Of IL	0.04%	\$17,436
23	Great Divide Ins Co	0.04%	\$15,374
24	PACO Assur Co Inc	0.03%	\$13,503
25	Granite State Ins Co	0.03%	\$13,024
26	The Cincinnati Ind Co	0.03%	\$12,162
27	Fortress Ins Co	0.03%	\$11,812
28	Beazley Ins Co Inc	0.02%	\$9,959
29	Cincinnati Cas Co	0.01%	\$4,045
30	Everest Natl Ins Co	0.01%	\$3,121
31	Academic Medical Professionals Ins E	0.01%	\$2,471
32	American Ins Co	0.00%	\$379
33	Chicago Ins Co	0.00%	\$205
34	Zurich Amer Ins Co	0.00%	(\$9)
	Total for Top 10 Insurers	94.95%	\$38,642,960
	Total for All Other Insurers	5.05%	\$2,055,399
	Total for All Insurers	100.00%	\$40,698,359

Medical Malpractice

Graph Reflects Top 10 Insurers' Percentage of Market



Medicare Title XVIII Exempt From State Taxes or Fees

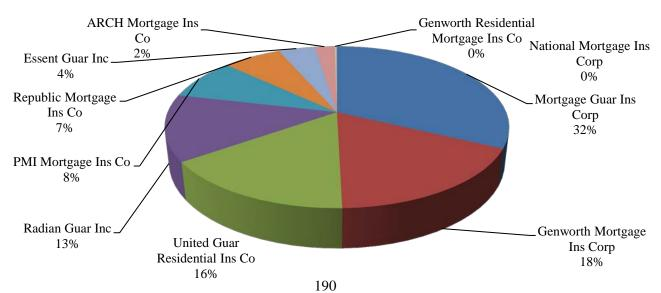
Rank	Company Name	Percent Of Market	Direct Premiums Earned
1	UPMC Health Benefits Inc	100.00%	\$690,296
	Total for Top 10 Insurers	100.00%	\$690,296
	Total for All Other Insurers		
	Total for All Insurers	100.00%	\$690,296

Mortgage Guaranty

Rank	Company Name	Percent Of Market	Direct Premiums Earned
1	Mortgage Guar Ins Corp	32.07%	\$3,980,220
2	Genworth Mortgage Ins Corp	17.52%	\$2,174,606
3	United Guar Residential Ins Co	15.70%	\$1,948,346
4	Radian Guar Inc	13.31%	\$1,651,841
5	PMI Mortgage Ins Co	8.28%	\$1,026,934
6	Republic Mortgage Ins Co	6.54%	\$811,991
7	Essent Guar Inc	4.11%	\$509,603
8	ARCH Mortgage Ins Co	2.21%	\$274,608
9	Genworth Residential Mortgage Ins Co	0.19%	\$23,066
10	National Mortgage Ins Corp	0.06%	\$7,969
11	United Guar Mortgage Ind Co	0.00%	\$315
12	ARCH Mortgage Assur Co	0.00%	\$118
	Total for Top 10 Insurers	100.00%	\$12,409,184
	Total for All Other Insurers	0.00%	\$433
	Total for All Insurers	100.00%	\$12,409,617

Mortgage Guaranty

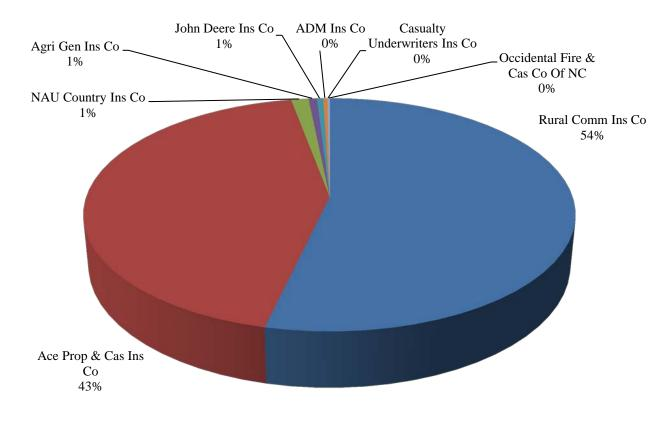
Graph Reflects Top 10 Insurers' Percentage of Market



Multiple Peril Crop

Rank	Company Name	Percent Of Market	Direct Premiums Earned
1	Rural Comm Ins Co	53.64%	\$1,228,981
2	Ace Prop & Cas Ins Co	43.43%	\$994,920
3	NAU Country Ins Co	1.32%	\$30,262
4	Agri Gen Ins Co	0.64%	\$14,769
5	John Deere Ins Co	0.47%	\$10,679
6	ADM Ins Co	0.32%	\$7,394
7	Casualty Underwriters Ins Co	0.17%	\$3,967
8	Occidental Fire & Cas Co Of NC	0.00%	(\$4)
	Total for Top 10 Insurers	100.00%	\$2,290,968
	Total for All Other Insurers		
	Total for All Insurers	100.00%	\$2,290,968

Multiple Peril Crop Graph Reflects Top 10 Insurers' Percentage of Market



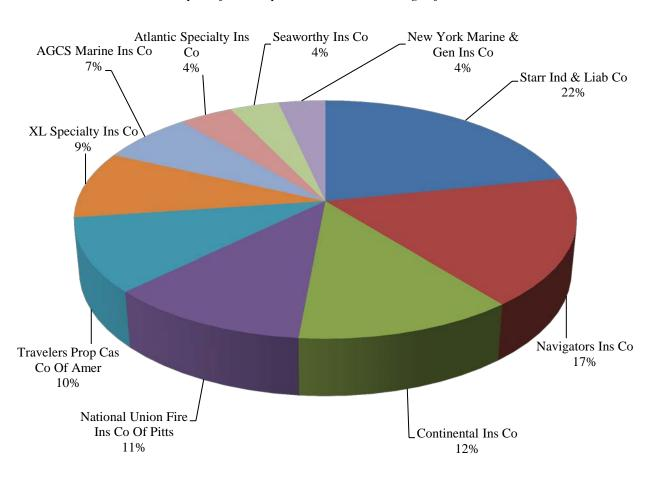
Ocean Marine

Rank	Company Name	Percent Of Market	Direct Premiums Earned
	- ·		
1	Starr Ind & Liab Co	16.88%	\$574,455
2	Navigators Ins Co	13.52%	\$459,973
3	Continental Ins Co	9.47%	\$322,289
4	National Union Fire Ins Co Of Pitts	8.76%	\$298,075
5	Travelers Prop Cas Co Of Amer	7.78% 7.07%	\$264,723 \$240,523
6	XL Specialty Ins Co		\$240,523
7 8	AGCS Marine Ins Co	5.32%	\$181,169
9	Atlantic Specialty Ins Co	3.13%	\$106,405
	Seaworthy Ins Co New York Marine & Gen Ins Co	2.83% 2.72%	\$96,397
10 11	National Liab & Fire Ins Co	2.72%	\$92,381 \$87,680
12	Hanover Ins Co	2.29%	\$77,936
13	Axis Ins Co	2.16%	\$77,930 \$73,472
13	Starnet Ins Co	1.54%	\$73,472 \$52,419
15	Foremost Ins Co Grand Rapids MI	1.22%	\$41,390
16	United States Fire Ins Co	1.11%	\$37,645
17	Markel Amer Ins Co	1.05%	\$35,840
18	Liberty Mut Ins Co	1.03%	\$34,876
19	Property & Cas Ins Co Of Hartford	0.95%	\$32,268
20	Indemnity Ins Co Of North Amer	0.94%	\$32,208
21	RLI Ins Co	0.84%	\$28,685
22	Endurance Amer Ins Co	0.83%	\$28,361
23	AXA Ins Co	0.82%	\$27,779
24	American Modern Home Ins Co	0.73%	\$24,839
25	Federal Ins Co	0.65%	\$21,995
26	Ace Amer Ins Co	0.54%	\$18,335
27	Catlin Ins Co	0.45%	\$15,159
28	Continental Cas Co	0.41%	\$13,901
29	New Hampshire Ins Co	0.30%	\$10,244
30	Hartford Fire In Co	0.24%	\$8,310
31	Travelers Prop Cas Ins Co	0.24%	\$8,017
32	Liberty Mut Fire Ins Co	0.20%	\$6,715
33	United Serv Automobile Assn	0.18%	\$6,064
34	State Auto Prop & Cas Ins Co	0.16%	\$5,500
35	Motorists Mut Ins Co	0.16%	\$5,279
36	Essentia Ins Co	0.15%	\$4,981
37	St Paul Fire & Marine Ins Co	0.13%	\$4,593
38	Standard Fire Ins Co	0.13%	\$4,562
39	State Natl Ins Co Inc	0.08%	\$2,798
40	USAA Cas Ins Co	0.08%	\$2,740
41	American Security Ins Co	0.07%	\$2,481
42	Ace Fire Underwriters Ins Co	0.06%	\$2,003
43	Amica Mut Ins Co	0.06%	\$1,887
44	Star Ins Co	0.05%	\$1,840
45	American Family Home Ins Co	0.03%	\$1,094
46	Insurance Co of N Amer	0.02%	\$718
47	Hartford Ins Co Of The Midwest	0.02%	\$582
48	Automobile Ins Co Of Hartford CT	0.01%	\$360
49	Vigilant Ins Co	0.01%	\$352
50	Old United Cas Co	0.01%	\$276
51	AIG Prop Cas Co	0.01%	\$247
52	Alterra Amer Ins Co	0.01%	\$224
53	Sentinel Ins Co Ltd	0.01%	\$199
			,

Ocean Marine continued

Rank	Company Name	Percent Of Market	Direct Premiums Earned
54	North Amer Specialty Ins Co	0.00%	\$80
55	AXIS Reins Co	0.00%	\$51
56	Tokio Marine Amer Ins Co	-0.03%	(\$946)
	Total for Top 10 Insurers	77.49%	\$2,636,390
	Total for All Other Insurers	22.51%	\$765,968
	Total for All Insurers	100.00%	\$3,402,358

Ocean Marine
Graph Reflects Top 10 Insurers' Percentage of Market



Other Liability

Rank	Company Name	Percent Of Market	Direct Premiums Earned
1	National Union Fire Ins Co Of Pitts	6.42%	\$9,632,904
2	St Paul Fire & Marine Ins Co	5.36%	\$8,050,990
3	Westfield Ins Co	3.76%	\$5,644,507
4	Travelers Ind Co	3.69%	\$5,534,599
5	ALPS Prop & Cas Ins Co	3.15%	\$4,736,841
6	Zurich Amer Ins Co	3.15%	\$4,723,777
7	Erie Ins Prop & Cas Co	3.06%	\$4,599,900
8	Atlantic Specialty Ins Co	2.73%	\$4,092,540
9	Federal Ins Co	2.64%	\$3,959,150
10	Travelers Cas & Surety Co Of Amer	2.53%	\$3,806,092
11	Cincinnati Ins Co	2.51%	\$3,774,179
12	State Auto Prop & Cas Ins Co	2.48%	\$3,721,311
13	Travelers Prop Cas Co Of Amer	2.38%	\$3,568,564
14	Great Midwest Ins Co	2.31%	\$3,472,353
15	Travelers Ind Co Of Amer	1.98%	\$2,967,725
16	Motorists Mut Ins Co	1.89%	\$2,838,324
17	State Farm Fire & Cas Co	1.66%	\$2,488,495
18	Cumis Ins Society Inc	1.60%	\$2,406,737
19	Continental Cas Co	1.59%	\$2,384,622
20	Nationwide Mut Ins Co	1.56%	\$2,337,615
21	Liberty Mut Fire Ins Co	1.54%	\$2,308,517
22	American Guar & Liab Ins	1.36%	\$2,035,564
23	Liberty Ins Underwriters Inc	1.32%	\$1,980,314
24	Farm Family Cas Ins Co	1.22%	\$1,827,501
25	Nationwide Mut Fire Ins Co	1.19%	\$1,782,292
26	Ace Amer Ins Co	1.17%	\$1,761,514
27	Charter Oak Fire Ins Co	1.02%	\$1,531,479
28	Philadelphia Ind Ins Co	0.97%	\$1,456,892
29	RSUI Ind Co	0.96%	\$1,444,882
30	Phoenix Ins Co	0.90%	\$1,349,465
31	Caterpillar Ins Co	0.84%	\$1,262,112
32	Travelers Ind Co Of CT	0.83%	\$1,245,860
33	Sentry Select Ins Co	0.79%	\$1,181,226
34	Insurance Co Of The State Of PA	0.78%	\$1,164,525
35	Farmers Mech Mut Fire Ins Of WV	0.75%	\$1,127,300
36	American Safety Cas Ins Co	0.72%	\$1,075,213
37	National Amer Ins Co	0.71%	\$1,068,271
38	State Automobile Mut Ins Co	0.71%	\$1,058,642
39	Hartford Fire In Co	0.67%	\$1,012,988
40	American Alt Ins Corp	0.66%	\$990,544
41	Greenwich Ins Co	0.66%	\$988,992
42	American Automobile Ins Co	0.64%	\$962,095
43	General Star Natl Ins Co	0.64%	\$954,196
44	Westport Ins Corp	0.60%	\$897,702
45	Arch Ins Co	0.59%	\$890,343
46	Westchester Fire Ins Co	0.59%	\$882,410
47	Starr Ind & Liab Co	0.56%	\$836,879
48	Catlin Ins Co	0.52%	\$777,278
49	American Bankers Ins Co Of FL	0.50%	\$750,887
50	Twin City Fire Ins Co	0.47%	\$707,191
51	The Cincinnati Ind Co	0.47%	\$703,135
52	Nova Cas Co	0.46%	\$684,498
53	XL Specialty Ins Co	0.46%	\$683,350
54	Great Amer Ins Co	0.44%	\$664,210
٥.	3.1.a. / mior mis 00	0.11/0	Ψ001,210

			Direct
	~	Percent Of	Premiums
Rank	Company Name	Market	Earned
55	Everest Natl Ins Co	0.44%	\$654,358
56	Nationwide Agribusiness Ins Co	0.42%	\$631,757
57 59	St Paul Mercury Ins Co	0.40%	\$593,488
58	Hudson Ins Co	0.37%	\$559,997
59	Federated Mut Ins Co	0.37%	\$558,531
60	Navigators Ins Co	0.35%	\$528,290
61	Hartford Cas Ins Co	0.34%	\$504,453
62	RLI Ins Co	0.31%	\$470,920
63	Scottsdale Ind Co	0.30%	\$448,499
64	Nationwide Prop & Cas Ins Co	0.29%	\$435,415
65	North River Ins Co	0.29%	\$431,331
66	Wesco Ins Co	0.28%	\$414,166
67	AXA Ins Co	0.27%	\$400,851
68	Torus Natl Ins Co	0.27%	\$399,245
69 70	Ace Prop & Cas Ins Co	0.25%	\$380,494
70 71	Liberty Ins Corp	0.25%	\$376,075
71	New Hampshire Ins Co	0.24%	\$359,060
72	Vigilant Ins Co	0.23%	\$351,500
73	National Cas Co	0.23%	\$349,596
74	US Specialty Ins Co	0.23%	\$341,145
75 7.5	Allstate Ind Co	0.22%	\$335,365
76	Virginia Surety Co Inc	0.22%	\$328,205
77 - 2	Ohio Cas Ins Co	0.22%	\$328,126
78	Beazley Ins Co Inc	0.22%	\$324,552
79	Axis Ins Co	0.21%	\$322,797
80	Allied World Specialty Ins Co	0.21%	\$319,462
81	Security Natl Ins Co	0.21%	\$319,279
82	Alterra Amer Ins Co	0.20%	\$301,761
83	Safeco Ins Co Of Amer	0.20%	\$301,248
84	United Serv Automobile Assn	0.20%	\$300,748
85	Hanover Ins Co	0.20%	\$298,496
86	Farmers Mut Ins Co	0.20%	\$297,797
87	Markel Amer Ins Co	0.19%	\$292,202
88	Cincinnati Cas Co	0.19%	\$289,113
89	United States Fire Ins Co	0.18%	\$271,092
90	Sentinel Ins Co Ltd	0.18%	\$268,111
91	Westfield Natl Ins Co	0.17%	\$262,595
92	MIC Prop & Cas Ins Corp	0.17%	\$255,597
93	American Modern Select Ins Co	0.17%	\$251,498
94	Guideone Mut Ins Co	0.17%	\$249,316
95	Markel Ins Co	0.16%	\$246,514
96	Safe Ins Co	0.16%	\$239,929
97	Old Republic Ins Co	0.16%	\$234,918
98	St Paul Guardian Ins Co	0.16%	\$232,938
99	Allied World Natl Assur Co	0.15%	\$225,961
100	Hallmark Ins Co	0.15%	\$223,660
101	Liberty Mut Ins Co	0.15%	\$223,028
102	Universal Underwriters Ins Co	0.14%	\$217,339
103	Firemans Fund Ins Co	0.14%	\$210,019
104	Endurance Amer Ins Co	0.13%	\$202,114
105	Lyndon Prop Ins Co	0.13%	\$193,359
106	Toyota Motor Ins Co	0.13%	\$192,499
107	United States Liab Ins Co	0.13%	\$189,366

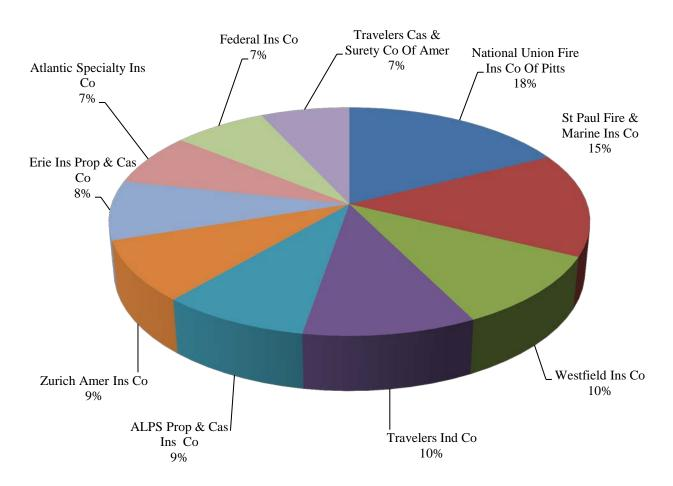
		Direct	
		Percent Of	Premiums
Rank	Company Name	Market	Earned
108	Executive Risk Ind Inc	0.13%	\$188,493
109	Great Amer Alliance Ins Co	0.12%	\$176,487
110	Progressive Classic Ins Co	0.11%	\$170,705
111	Carolina Cas Ins Co	0.11%	\$169,121
112	Camico Mut Ins Co	0.11%	\$165,453
113	American Ins Co	0.11%	\$165,374
114	Federated Serv Ins Co	0.11%	\$160,895
115	National Fire Ins Co Of Hartford	0.11%	\$159,867
116	Tokio Marine Amer Ins Co	0.10%	\$153,579
117	Pennsylvania Natl Mut Cas Ins Co	0.10%	\$145,573
118	Brotherhood Mut Ins Co	0.10%	\$143,881
119	Foremost Ins Co Grand Rapids MI	0.09%	\$135,555
120	Berkley Ins Co	0.09%	\$133,872
121	Aetna Ins Co of CT	0.09%	\$133,366
122	Founders Ins Co	0.09%	\$132,822
123	American Security Ins Co	0.09%	\$132,463
124	THE Ins Co	0.09%	\$131,284
125	American States Ins Co	0.09%	\$130,074
126	Universal Underwriters Of TX Ins	0.08%	\$127,409
127	XL Ins Amer Inc	0.08%	\$120,531
128	General Ins Co Of Amer	0.08%	\$113,356
129	First Liberty Ins Corp	0.07%	\$112,043
130	Pennsylvania Lumbermens Mut Ins	0.07%	\$111,377
131	Pan Handle Farmers Mut Ins Co Of WV	0.07%	\$110,616
132	Southern States Ins Exch	0.07%	\$107,286
133	Hartford Underwriters Ins Co	0.07%	\$101,107
134	Church Mut Ins Co	0.07%	\$101,098
135	Granite State Ins Co	0.07%	\$99,354
136	QBE Ins Corp	0.06%	\$97,416
137 138	HDI Gerling Amer Ins Co National Liab & Fire Ins Co	0.06%	\$96,914
138		0.06% 0.06%	\$96,417 \$96,268
140	Imperium Ins Co Encompass Ins Co Of Amer	0.06%	\$93,055
140	Allstate Ins Co	0.06%	\$88,897
141	Encompass Home & Auto Ins Co	0.06%	\$88,427
142	Protective Ins Co	0.06%	\$83,457
143	Farmers & Mechanics Fire & Cas Ins I	0.05%	\$74,882
145	Transportation Ins Co	0.05%	\$73,336
146	Northland Ins Co	0.05%	\$72,026
147	Argonaut Ins Co	0.05%	\$69,832
148	USAA Cas Ins Co	0.03%	\$66,830
149	American Home Assur Co	0.04%	\$66,577
150	Government Employees Ins Co	0.04%	\$65,941
151	Great Amer Ins Co of NY	0.04%	\$63,939
152	Commerce & Industry Ins Co	0.04%	\$63,637
153	BITCO Gen Ins Corp	0.04%	\$63,522
154	Employers Ins of Wausau	0.04%	\$59,454
155	Progressive Max Ins Co	0.04%	\$57,477
156	North Pointe Ins Co	0.04%	\$54,580
157	Crum & Forster Ind Co	0.04%	\$53,978
158	Hiscox Ins Co Inc	0.04%	\$53,470
159	Selective Ins Co Of Amer	0.03%	\$51,307
160	Motorists Commercial Mut Ins Co	0.03%	\$50,480
100	Motorists Commercial Mat Ins CO	0.03/0	Ψ50,+60

			Direct
		Percent Of	Premiums
Rank	Company Name	Market	Earned
161	Illinois Natl Ins Co	0.03%	\$48,855
162	Ironshore Ind Inc	0.03%	\$48,819
163	Encompass Ind Co	0.03%	\$47,786
164	State Natl Ins Co Inc	0.03%	\$46,260
165	Amica Mut Ins Co	0.03%	\$44,297
166	AIG Prop Cas Co	0.03%	\$44,053
167	Continental Western Ins Co	0.03%	\$43,777
168	Ohio Security Ins Co	0.03%	\$43,767
169	Indemnity Ins Co Of North Amer	0.03%	\$42,718
170	Allied World Ins Co	0.03%	\$42,425
171	Transguard Ins Co Of Amer Inc	0.03%	\$40,183
172	Great Amer Assur Co	0.03%	\$38,976
173	United Financial Cas Co	0.03%	\$37,635
174	Metropolitan Prop & Cas Ins Co	0.02%	\$36,512
175	American Select Ins Co	0.02%	\$35,768
176	Guideone Specialty Mut Ins Co	0.02%	\$35,199
177	Avemco Ins Co	0.02%	\$35,017
178	Wausau Underwriters Ins Co	0.02%	\$34,010
179	American Modern Home Ins Co	0.02%	\$32,231
180	Inland Mut Ins Co	0.02%	\$30,718
181	LM Ins Corp	0.02%	\$30,495
182	Capitol Ind Corp	0.02%	\$29,967
183	Great Divide Ins Co	0.02%	\$29,712
184	Federated Rural Electric Ins Exch	0.02%	\$29,609
185	American Natl Prop & Cas Co	0.02%	\$28,997
186	Seneca Ins Co Inc	0.02%	\$28,357
187	General Cas Co Of WI	0.02%	\$28,106
188	American Southern Home Ins Co	0.02%	\$27,406
189	Hartford Ins Co Of The Midwest	0.02%	\$27,259
190	Horace Mann Ins Co	0.02%	\$26,975
191	Starnet Ins Co	0.02%	\$26,731
192	Bankers Standard Ins Co	0.02%	\$26,493
193	Housing Enterprise Ins Co Inc	0.02%	\$25,505
194	Vanliner Ins Co	0.02%	\$25,264
195	National Continental Ins Co	0.02%	\$25,190
196	BCS Ins Co	0.02%	\$23,796
197	Harco Natl Ins Co	0.02%	\$23,023
198	American Cas Co Of Reading PA	0.01%	\$22,143
199	West Virginia Farmers Mut Ins Assoc	0.01%	\$21,775
200	Praetorian Ins Co	0.01%	\$21,718
201	Diamond State Ins Co	0.01%	\$21,235
202	Property & Cas Ins Co Of Hartford	0.01%	\$20,763
203	Hartford Accident & Ind Co	0.01%	\$20,320
204	USAA Gen Ind Co	0.01%	\$19,144
205	Old Republic Gen Ins Corp	0.01%	\$18,831
206	New York Marine & Gen Ins Co	0.01%	\$18,695
207	Canal Ins Co	0.01%	\$18,419
208	Berkley Natl Ins Co	0.01%	\$17,775
209	Tower Ins Co Of NY	0.01%	\$17,106
210	First Natl Ins Co Of Amer	0.01%	\$17,023
211	National Specialty Ins Co	0.01%	\$16,693
212	Sparta Ins Co	0.01%	\$16,415
213	Safety Natl Cas Corp	0.01%	\$15,549

			Direct
D 1		Percent Of	Premiums
Rank	Company Name	Market	Earned
214	Pharmacists Mut Ins Co	0.01%	\$15,055
215	Electric Ins Co	0.01%	\$14,920
216 217	Celina Mut Ins Co	0.01%	\$14,145 \$12,804
217	Trumbull Ins Co	0.01%	\$13,894
218	Western Surety Co Farmland Mut Ins Co	0.01% 0.01%	\$13,618 \$13,202
220	Tower Natl Ins Co	0.01%	\$13,392 \$12,622
221	CSAA Fire & Cas Ins Co	0.01%	\$12,404
222	Lititz Mut Ins Co	0.01%	\$12,278
223	Valley Forge Ins Co	0.01%	\$10,463
224	Rockwood Cas Ins Co	0.01%	\$9,157
225	Employers Mut Cas Co	0.01%	\$8,999
226	Star Ins Co	0.01%	\$8,555
227	Garrison Prop & Cas Ins Co	0.01%	\$8,250
228	Pennsylvania Manufacturers Ind Co	0.01%	\$7,824
229	Great Northern Ins Co	0.00%	\$7,389
230	Continental Ins Co	0.00%	\$7,280
231	National Home Ins Co RRG	0.00%	\$7,070
232	Terrafirma RRG LLC	0.00%	\$5,704
233	National Interstate Ins Co	0.00%	\$5,037
234	Merchants Bonding Co a Mut	0.00%	\$4,947
235	Armed Forces Ins Exch	0.00%	\$4,707
236	Privilege Underwriters Recp Exch	0.00%	\$4,596
237	Regent Ins Co	0.00%	\$4,333
238	Discover Prop & Cas Ins Co	0.00%	\$3,852
239	Plaza Ins Co	0.00%	\$3,817
240	Berkshire Hathaway Specialty Ins Co	0.00%	\$3,652
241	Aspen Amer Ins Co	0.00%	\$3,019
242	North Amer Specialty Ins Co	0.00%	\$2,942
243	American Fire & Cas Co	0.00%	\$2,849
244	Firemens Ins Co Of Washington DC	0.00%	\$2,791
245	Mitsui Sumitomo Ins Co of Amer	0.00%	\$2,574
246	Argonaut Great Central Ins Co	0.00%	\$2,521
247	Sentry Ins A Mut Co	0.00%	\$2,413
248	Amerisure Mut Ins Co	0.00%	\$2,324
249	Automobile Ins Co Of Hartford CT	0.00%	\$2,094
250	Lancer Ins Co	0.00%	\$1,933
251	Securian Cas Co	0.00%	\$1,931
252	Occidental Fire & Cas Co Of NC	0.00%	\$1,858
253	Amco Ins Co	0.00%	\$1,855
254	American Mining Ins Co	0.00%	\$1,753
255	Atain Ins Co	0.00%	\$1,730
256	Pennsylvania Manufacturers Assoc Ins	0.00%	\$1,648
257	Foremost Signature Ins Co	0.00%	\$1,627
258 259	Deerfield Ins Co MutualAid eXchange	0.00% 0.00%	\$1,306 \$1,121
	Zurich Amer Ins Co Of IL	0.00%	\$1,121 \$1,032
260 261	St Paul Protective Ins Co	0.00%	\$1,032 \$960
262	North Amer Elite Ins Co	0.00%	\$900 \$910
263	NASW RRG Inc	0.00%	\$636
264	Allstate Prop & Cas Ins Co	0.00%	\$621
265	Progressive Paloverde Ins Co	0.00%	\$517
266	American Reliable Ins Co	0.00%	\$500
		0.0070	4200

			Direct
	G V	Percent Of	Premiums
Rank	Company Name	Market	Earned
267	Hartford Steam Boil Inspec & Ins Co	0.00%	\$425
268	State Farm Mut Auto Ins Co	0.00%	\$404
269	Great Amer Spirit Ins Co	0.00%	\$378
270	Colonial Surety Co	0.00%	\$363
271	Podiatry Ins Co Of Amer	0.00%	\$340
272	American Family Home Ins Co	0.00%	\$303
273	Utica Mut Ins Co	0.00%	\$235
274	Ace Fire Underwriters Ins Co	0.00%	\$218
275	AXIS Reins Co	0.00%	\$213
276	Allstate Vehicle & Prop Ins Co	0.00%	\$178
277	Mitsui Sumitomo Ins USA Inc	0.00%	\$117
278	Corepointe Ins Co	0.00%	\$110
279	Amerisure Ins Co	0.00%	\$93
280	Riverport Ins Co	0.00%	\$87
281	American Commerce Ins Co	0.00%	\$56
282	Medical Protective Co	0.00%	\$42
283	First Colonial Ins Co	0.00%	\$40
284	Stillwater Ins Co	0.00%	\$25
285	American Economy Ins Co	0.00%	\$3
286	Trans Pacific Ins Co	0.00%	(\$2)
287	National Surety Corp	0.00%	(\$5)
288	Fidelity & Deposit Co Of MD	0.00%	(\$135)
289	Argonaut Midwest Ins Co	0.00%	(\$168)
290	Travelers Cas & Surety Co	0.00%	(\$681)
291	Wausau Business Ins Co	0.00%	(\$1,580)
292	BITCO Natl Ins Co	0.00%	(\$2,215)
293	West Amer Ins Co	0.00%	(\$4,876)
294	American Zurich Ins Co	-0.02%	(\$24,363)
295	Standard Fire Ins Co	-0.02%	(\$34,398)
	Total for Top 10 Insurers	36.48%	\$54,781,300
	Total for All Other Insurers	63.52%	\$95,375,654
	Total for All Insurers	100.00%	\$150,156,954

Other LiabilityGraph Reflects Top 10 Insurers' Percentage of Market



Private Passenger Auto

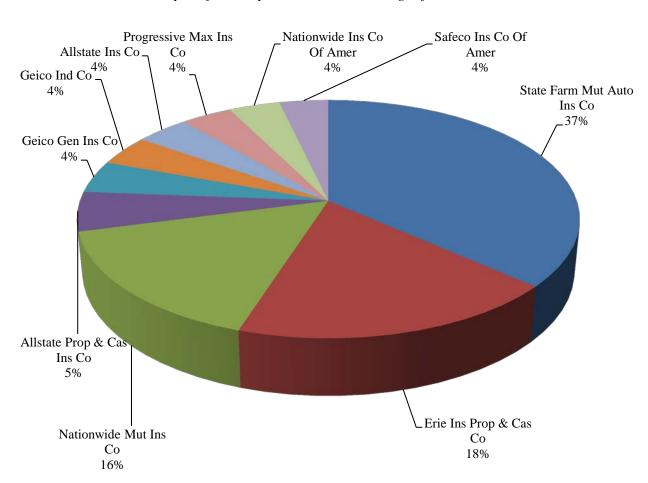
			Direct
		Percent Of	Premiums
Rank	Company Name	Market	Earned
1	State Farm Mut Auto Ins Co	25.04%	\$291,679,798
2	Erie Ins Prop & Cas Co	12.64%	\$147,294,225
3	Nationwide Mut Ins Co	10.89%	\$126,918,962
4	Allstate Prop & Cas Ins Co	3.66%	\$42,684,408
5	GEICO Gen Ins Co	3.00%	\$34,926,026
6	GEICO Ind Co	2.83%	\$32,919,364
7	Allstate Ins Co	2.73%	\$31,819,978
8	Progressive Max Ins Co	2.61%	\$30,442,689
9	Nationwide Ins Co Of Amer	2.61%	\$30,362,963
10	Safeco Ins Co Of Amer	2.50%	\$29,181,906
11	Westfield Ins Co	2.44%	\$28,370,910
12	Progressive Classic Ins Co	2.33%	\$27,107,802
13	State Auto Prop & Cas Ins Co	1.61%	\$18,773,074
14	State Farm Fire & Cas Co	1.54%	\$17,948,795
15	United Serv Automobile Assn	1.38%	\$16,080,852
16	21st Century Centennial Ins Co	1.20%	\$14,027,587
17	Liberty Mut Fire Ins Co	1.18%	\$13,744,878
18	Trumbull Ins Co	1.13%	\$13,216,614
19	Hartford Ins Co Of The Midwest	1.09%	\$12,752,101
20	Government Employees Ins Co	1.03%	\$11,957,506
21	Titan Ind Co	0.92%	\$10,688,759
22	National Gen Assur Co	0.91%	\$10,582,237
23	Property & Cas Ins Co Of Hartford	0.88%	\$10,252,224
24	USAA Cas Ins Co	0.81%	\$9,428,375
25	Auto Club Prop Cas Ins Co	0.78%	\$9,134,594
26	USAA Gen Ind Co	0.77%	\$8,991,149
27	American Natl Prop & Cas Co	0.75%	\$8,712,989
28	Farmers & Mechanics Fire & Cas Ins I	0.70%	\$8,130,238
29	Horace Mann Ins Co	0.68%	\$7,924,839
30	West Virginia Natl Auto Ins Co	0.62%	\$7,194,084
31	LM Gen Ins Co	0.61%	\$7,126,738
32	Metropolitan Drt Prop & Cas Ins Co	0.58%	\$6,764,709
33	21st Century Pacific Ins Co	0.51%	\$5,976,612
34	Allstate Ind Co	0.49%	\$5,731,739
35	Motorists Mut Ins Co	0.49%	\$5,715,920
36	Peak Prop & Cas Ins Corp	0.47%	\$5,524,957
37	GEICO Advantage Ins Co	0.42%	\$4,936,448
38	Metropolitan Prop & Cas Ins Co	0.38%	\$4,399,918
39	Garrison Prop & Cas Ins Co	0.37%	\$4,278,821
40	Nationwide Prop & Cas Ins Co	0.34%	\$3,907,445
41	GEICO Choice Ins Co	0.33%	\$3,860,930
42	Encompass Ind Co	0.27%	\$3,157,508
43	American Select Ins Co	0.26%	\$3,004,694
44	GEICO Secure Ins Co	0.26%	\$2,980,160
45	Hartford Accident & Ind Co	0.24%	\$2,849,295
46	Encompass Ins Co Of Amer	0.23%	\$2,720,884
47	Dairyland Ins Co	0.20%	\$2,363,120
48	Twin City Fire Ins Co	0.20%	\$2,358,833
49	Encompass Home & Auto Ins Co	0.19%	\$2,160,155
50	Victoria Fire & Cas Co	0.18%	\$2,109,942
51	Horace Mann Prop & Cas Ins Co	0.18%	\$2,106,426
52	Esurance Prop & Cas Ins Co	0.17%	\$2,031,277
53	Teachers Ins Co	0.12%	\$1,390,766
54	Amica Mut Ins Co	0.10%	\$1,135,283
			. , ,

			Direct
		Percent Of	Premiums
Rank	Company Name	Market	Earned
55	Rider Ins Co	0.10%	\$1,133,355
56	Foremost Ins Co Grand Rapids MI	0.09%	\$995,154
57	Sentinel Ins Co Ltd	0.08%	\$983,950
58	CSAA Gen Ins Co	0.08%	\$901,443
59	Peninsula Ins Co	0.07%	\$849,416
60	American Bankers Ins Co Of FL	0.07%	\$821,662
61	Permanent Gen Assur Corp	0.07%	\$802,007
62	Nationwide Mut Fire Ins Co	0.06%	\$705,456
63	LM Ins Corp	0.05%	\$560,893
64	Philadelphia Ind Ins Co	0.04%	\$468,038
65	Metropolitan Cas Ins Co	0.04%	\$456,815
66	Hartford Cas Ins Co	0.03%	\$380,212
67	American Natl Gen Ins Co	0.03%	\$370,778
68	California Cas Ind Exch	0.03%	\$318,681
69	General Ins Co Of Amer	0.03%	\$299,007
70	First Liberty Ins Corp	0.02%	\$278,485
71	Nationwide Assur Co	0.02%	\$277,787
72	Liberty Ins Corp	0.02%	\$257,475
73	Essentia Ins Co	0.02%	\$215,699
74	American Modern Home Ins Co	0.02%	\$206,097
75	Celina Mut Ins Co	0.02%	\$203,018
76	Economy Premier Assur Co	0.02%	\$190,224
77	Phoenix Ins Co	0.02%	\$187,100
78	Vigilant Ins Co	0.01%	\$172,485
79	AIG Prop Cas Co	0.01%	\$154,308
80	National Gen Ins Co	0.01%	\$135,305
81	Federal Ins Co	0.01%	\$117,917
82	Foremost Prop & Cas Ins Co	0.01%	\$76,944
83	CSAA Fire & Cas Ins Co	0.01%	\$75,698
84	Merastar Ins Co	0.01%	\$70,800
85	Travelers Ind Co	0.01%	\$60,312
86	Progressive Paloverde Ins Co	0.00%	\$57,255
87	Markel Amer Ins Co	0.00%	\$48,686
88	Travelers Ind Co Of Amer	0.00%	\$43,243
89	Electric Ins Co	0.00%	\$42,296
90	Infinity Ins Co	0.00%	\$36,153
91	RLI Ins Co	0.00%	\$27,639
92	American Modern Select Ins Co	0.00%	\$22,785
93	Ironshore Ind Inc	0.00%	\$21,929
94	Privilege Underwriters Recp Exch	0.00%	\$15,932
95	American Reliable Ins Co	0.00%	\$14,198
96	Hallmark Natl Ins Co	0.00%	\$13,460
97	NGM Ins Co	0.00%	\$13,108
98	Great Northern Ins Co	0.00%	\$12,029
99	National Liab & Fire Ins Co	0.00%	\$6,011
100	Bankers Standard Ins Co	0.00%	\$5,370
101	Hartford Underwriters Ins Co	0.00%	\$4,127
102	Pacific Specialty Ins Co	0.00%	\$2,800
103	Allstate Vehicle & Prop Ins Co	0.00%	\$1,413
104	Ace Amer Ins Co	0.00%	\$1,044
105	Mico Ins Co	0.00%	\$316
106	Allied Prop & Cas Ins Co	0.00%	(\$12)
107	Amco Ins Co	0.00%	(\$44)
108	Depositors Ins Co	0.00%	(\$95)
	1		(1/

Private Passenger Auto continued

Rank 109 110	Company Name Response Worldwide Ins Co Farm Family Cas Ins Co	Percent Of Market 0.00% 0.00%	Direct Premiums Earned (\$183) (\$2,538)
	Total for Top 10 Insurers Total for All Other Insurers	68.52% 31.48%	\$798,230,319 \$366,725,630
	Total for All Insurers	100.00%	\$1,164,955,949

Private Passenger AutoGraph Reflects Top 10 Insurers' Percentage of Market



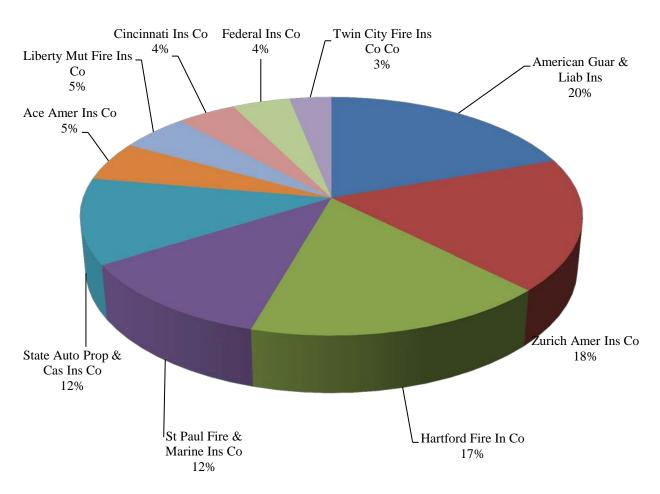
Products Liability

			Direct
		Percent Of	Premiums
Rank	Company Name	Market	Earned
1	American Guar & Liab Ins	13.59%	\$1,051,595
2	Zurich Amer Ins Co	12.48%	\$966,140
3	Hartford Fire In Co	11.78%	\$911,390
4	St Paul Fire & Marine Ins Co	8.10%	\$627,165
5	State Auto Prop & Cas Ins Co	8.06%	\$623,547
6	Ace Amer Ins Co	3.74%	\$289,133
7	Liberty Mut Fire Ins Co	3.53%	\$273,289
8	Cincinnati Ins Co	3.08%	\$238,084
9	Federal Ins Co	2.99%	\$231,307
10	Twin City Fire Ins Co	2.17%	\$168,224
11	Sentry Select Ins Co	2.03%	\$157,172
12	Nationwide Mut Fire Ins Co	1.64%	\$126,925
13	Motorists Mut Ins Co	1.50%	\$116,248
14	Federated Mut Ins Co	1.37%	\$106,155
15	Benchmark Ins Co	1.28%	\$99,404
16	Nationwide Mut Ins Co	1.27%	\$98,506
17	Travelers Ind Co Of Amer	1.24%	\$95,869
18	Nationwide Agribusiness Ins Co	1.24%	\$95,753
19	Charter Oak Fire Ins Co	1.22%	\$94,228
20	Erie Ins Prop & Cas Co	1.18%	\$91,486
21	St Paul Mercury Ins Co	1.15%	\$88,911
22	Wesco Ins Co	1.05%	\$80,998
23	HDI Gerling Amer Ins Co	0.99%	\$76,562
24	Southern States Ins Exch	0.94%	\$72,481
25	Nationwide Prop & Cas Ins Co	0.83%	\$64,476
26	Travelers Prop Cas Co Of Amer	0.79%	\$60,869
27	The Cincinnati Ind Co	0.77%	\$59,783
28	State Automobile Mut Ins Co	0.69%	\$53,462
29	Old Republic Ins Co	0.67%	\$51,529
30	Great Northern Ins Co	0.62%	\$47,635
31	Vigilant Ins Co	0.61%	\$47,579
32	Medmarc Cas Ins Co	0.60%	\$46,539
33	Arch Ins Co	0.55%	\$42,249
34	Tokio Marine Amer Ins Co	0.52%	\$40,564
35	New Hampshire Ins Co	0.52%	\$39,921
36	Westfield Ins Co	0.51%	\$39,633
37	Farm Family Cas Ins Co	0.51%	\$39,199
38	National Union Fire Ins Co Of Pitts	0.49%	\$37,889
39	Federated Serv Ins Co	0.49%	\$37,767
40	Granite State Ins Co	0.46%	\$35,494
41	Hartford Cas Ins Co	0.45%	\$34,551
42	National Amer Ins Co	0.44%	\$33,740 \$32,575
43	Travelers Ind Co Endurance Amer Ins Co	0.42%	\$32,575
44		0.40%	\$31,330
45 46	American Safety Cas Ins Co	0.40%	\$30,844
46 47	Pennsylvania Natl Mut Cas Ins Co	0.39%	\$30,206
47	Cincinnati Cas Co	0.38%	\$29,188
48	American Ins Co	0.36%	\$27,536
49 50	Pennsylvania Lumbermens Mut Ins	0.33%	\$25,160
50 51	Travelers Cas & Surety Co	0.32%	\$24,462 \$24,041
51 52	Electric Ins Co	0.31%	\$24,041 \$22,036
52 53	National Liab & Fire Ins Co Aviation Alliance Ins RRG Inc	0.30% 0.29%	\$22,936 \$22,427
55 54			\$22,427 \$18,354
54	Selective Ins Co Of Amer	0.24%	\$18,354

		D 406	Direct
Dl.	Comment Norma	Percent Of	Premiums
Rank 55	Company Name West Amer Ins Co	Market 0.21%	Earned
55 56	United States Fire Ins Co	0.21%	\$16,513 \$15,336
50 57	Travelers Ind Co Of CT	0.19%	\$13,330 \$14,943
58	American Zurich Ins Co	0.18%	\$14,132
59	Starr Ind & Liab Co	0.17%	\$13,366
60	St Paul Guardian Ins Co	0.16%	\$12,386
61	Hanover Ins Co	0.15%	\$11,979
62	Ace Prop & Cas Ins Co	0.14%	\$11,032
63	Catlin Ins Co	0.14%	\$11,019
64	Liberty Ins Corp	0.14%	\$11,016
65	Continental Western Ins Co	0.14%	\$10,898
66	Ohio Security Ins Co	0.14%	\$10,481
67	AXA Ins Co	0.13%	\$10,359
68	North River Ins Co	0.12%	\$9,645
69	Westchester Fire Ins Co	0.12%	\$9,491
70	Northland Ins Co	0.12%	\$9,378
71	Liberty Mut Ins Co	0.12%	\$9,091
72	State Natl Ins Co Inc	0.10%	\$8,105
73	Lititz Mut Ins Co	0.09%	\$6,608
74	Star Ins Co	0.07%	\$5,230
75	First Liberty Ins Corp	0.07%	\$5,096
76	Wausau Underwriters Ins Co	0.06%	\$4,709
77	Safety Natl Cas Corp	0.06%	\$4,609
78	Crum & Forster Ind Co	0.06%	\$4,547
79	Motorists Commercial Mut Ins Co	0.06%	\$4,458
80	Philadelphia Ind Ins Co	0.06%	\$4,382
81	Hartford Underwriters Ins Co	0.06%	\$4,298
82	Allstate Ins Co	0.05%	\$4,107
83	Indiana Lumbermens Mut Ins Co	0.05%	\$3,863
84	LM Ins Corp	0.04%	\$3,421
85	Continental Ins Co	0.04%	\$3,298
86	Farmland Mut Ins Co	0.03%	\$2,193
87	Tower Ins Co Of NY	0.03%	\$2,044
88	Employers Mut Cas Co	0.03%	\$1,940
89	Universal Underwriters Ins Co	0.02%	\$1,850
90	Transportation Ins Co	0.02%	\$1,831
91	First Natl Ins Co Of Amer	0.02%	\$1,789
92	Sentry Ins A Mut Co	0.02%	\$1,788
93	American Fire & Cas Co	0.02%	\$1,758
94	BITCO Gen Ins Corp	0.02%	\$1,740
95	Commerce & Industry Ins Co	0.02%	\$1,699
96	American States Ins Co	0.02%	\$1,541
97	Firemens Ins Co Of Washington DC	0.02%	\$1,301
98	American Cas Co Of Reading PA	0.02%	\$1,269
99	Universal Underwriters Of TX Ins	0.01%	\$1,026
100	National Fire Ins Co Of Hartford	0.01%	\$1,025
101	Hartford Accident & Ind Co	0.01%	\$924
102	Capitol Ind Corp	0.01%	\$891
103	Illinois Natl Ins Co	0.01%	\$844
104	Employers Ins of Wausau	0.01%	\$768 \$764
105	Ohio Cas Ins Co	0.01%	\$764 \$227
106	Firemans Fund Ins Co	0.00%	\$337
107	Amerisure Mut Ins Co	0.00%	\$303 \$176
108	Zurich Amer Ins Co Of IL	0.00%	\$176

			Direct
		Percent Of	Premiums
Rank	Company Name	Market	Earned
109	Pennsylvania Manufacturers Assoc Ins	0.00%	\$79
110	American Select Ins Co	0.00%	\$75
111	Continental Cas Co	0.00%	\$32
112	Brotherhood Mut Ins Co	0.00%	\$31
113	Wausau Business Ins Co	0.00%	\$22
114	National Cas Co	0.00%	\$8
115	Trans Pacific Ins Co	0.00%	\$3
116	General Ins Co Of Amer	0.00%	\$1
117	Amerisure Ins Co	0.00%	(\$74)
118	Valley Forge Ins Co	-0.02%	(\$1,707)
119	Phoenix Ins Co	-0.06%	(\$4,874)
120	Greenwich Ins Co	-0.16%	(\$12,107)
121	Insurance Co Of The State Of PA	-5.85%	(\$452,445)
	Total for Top 10 Insurers	69.52%	\$5,379,874
	Total for All Other Insurers	30.48%	\$2,359,277
	Total for All Insurers	100.00%	\$7,739,151

Products LiabilityGraph Reflects Top 10 Insurers' Percentage of Market



Surety

			Direct
		Percent Of	Premiums
Rank	Company Name	Market	Earned
1	Travelers Cas & Surety Co Of Amer	18.75%	\$6,457,848
2	Lexon Ins Co	9.34%	\$3,217,413
3	Liberty Mut Ins Co	8.40%	\$2,891,666
4	Fidelity & Deposit Co Of MD	7.01%	\$2,415,095
5	Western Surety Co	5.71%	\$1,966,714
6	Ohio Farmers Ins Co	4.73%	\$1,628,374
7	Great Amer Ins Co	4.38%	\$1,507,336
8	RLI Ins Co	2.85%	\$982,670
9	Argonaut Ins Co	2.65%	\$912,895
10	Federal Ins Co	2.44%	\$840,415
11	Aspen Amer Ins Co	2.35%	\$810,282
12	First Surety Corp	2.23%	\$769,401
13	International Fidelity Ins Co	2.19%	\$754,123
14	Hartford Fire In Co	1.95%	\$672,351
15	Westchester Fire Ins Co	1.89%	\$650,969
16	Companion Prop & Cas Ins Co	1.28%	\$442,080
17	Ohio Ind Co	1.20%	\$412,666
18	United States Surety Co	1.19%	\$409,526
19	Erie Ins Prop & Cas Co	1.11%	\$382,065
20	Safeco Ins Co Of Amer	1.09%	\$375,885
21	Philadelphia Ind Ins Co	1.02%	\$350,497
22	Cincinnati Ins Co	0.98%	\$336,906
23	Merchants Bonding Co a Mut	0.90%	\$308,782
24	Arch Ins Co	0.88%	\$302,328
25	American Contractors Ind Co	0.87%	\$301,232
26	US Specialty Ins Co	0.81%	\$279,762
27	Old Republic Surety Co	0.75%	\$257,305
28	Platte River Ins Co	0.74%	\$255,347
29	Ohio Cas Ins Co	0.64%	\$219,944
30	Allegheny Cas Co	0.63%	\$218,495
31	Westfield Ins Co	0.56%	\$191,309
32	Aegis Security Ins Co	0.53%	\$183,003
33	Lexington Natl Ins Corp	0.53%	\$182,405
34	American Southern Ins Co	0.47%	\$161,523
35	Bond Safeguard Ins Co	0.45%	\$155,224
36	Colonial Surety Co	0.39%	\$135,823
37	Nationwide Mut Ins Co	0.35%	\$120,580
38	Suretec Ins Co	0.34%	\$117,425
39	Hudson Ins Co	0.34%	\$115,933
40	North Amer Specialty Ins Co	0.30%	\$103,560
41	State Farm Fire & Cas Co	0.30%	\$102,471
42	Atlantic Specialty Ins Co	0.25%	\$86,312
43	XL Specialty Ins Co	0.25%	\$85,389
44	Hanover Ins Co	0.24%	\$83,605
45	Berkley Regional Ins Co	0.20%	\$68,065
46	Berkley Ins Co	0.17%	\$59,648
47	Continental Cas Co	0.17%	\$58,658
48	State Automobile Mut Ins Co	0.17%	\$57,699
49	Washington Intl Ins Co	0.15%	\$51,830
50	Seneca Ins Co Inc	0.14%	\$47,971
51	Employers Mut Cas Co	0.13%	\$46,301
52	Lyndon Prop Ins Co	0.13%	\$46,258
53	Continental Ins Co	0.13%	\$43,807

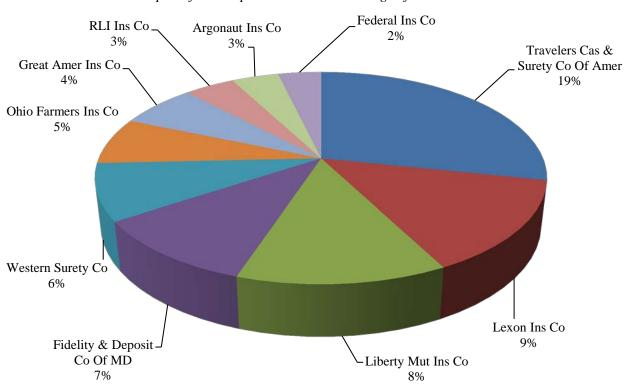
Surety continued

			Direct
		Percent Of	Premiums
Rank	Company Name	Market	Earned
54	Selective Ins Co Of Amer	0.12%	\$40,939
55	American Cas Co Of Reading PA	0.11%	\$39,392
56	Insurance Co Of The State Of PA	0.11%	\$36,887
57	Contractors Bonding & Ins Co	0.11%	\$36,504
58	Developers Surety & Ind Co	0.10%	\$35,662
59	NGM Ins Co	0.10%	\$35,382
60	Pennsylvania Natl Mut Cas Ins Co	0.10%	\$32,948
61	Guarantee Co Of N Amer USA	0.09%	\$31,552
62	Rockwood Cas Ins Co	0.08%	\$28,976
63	United States Fidelity & Guar Co	0.08%	\$28,424
64	American Fire & Cas Co	0.08%	\$28,162
65	St Paul Fire & Marine Ins Co	0.08%	\$27,113
66	RLI Ind Co	0.07%	\$25,450
67	Hartford Cas Ins Co	0.07%	\$24,624
68	Acstar Ins Co	0.07%	\$23,856
69	Ironshore Ind Inc	0.07%	\$23,236
70	Bankers Ins Co	0.06%	\$22,337
71	American Safety Cas Ins Co	0.06%	\$21,119
72	Granite Re Inc	0.06%	\$19,946
73	Lincoln Gen Ins Co	0.06%	\$19,920
74	National Fire Ins Co Of Hartford	0.06%	\$19,068
75	Financial Cas & Surety Inc	0.05%	\$16,754
76	American Bankers Ins Co Of FL	0.04%	\$14,799
77	American States Ins Co	0.04%	\$14,016
78	American Home Assur Co	0.04%	\$12,458
79	Everest Reins Co	0.04%	\$12,135
80	Merchants Natl Bonding Inc	0.03%	\$10,658
81	National Union Fire Ins Co Of Pitts	0.03%	\$10,517
82	Star Ins Co	0.03%	\$9,893
83	Federated Mut Ins Co	0.03%	\$9,400
84	Safety Natl Cas Corp	0.02%	\$7,458
85	First Natl Ins Co Of Amer	0.02%	\$7,010
86	Southwest Marine & Gen Ins Co	0.02%	\$6,644
87	Travelers Cas & Surety Co	0.02%	\$6,030
88	Travelers Ind Co	0.02%	\$5,307
89	Radian Asset Assur Inc	0.01%	\$5,112
90	Cumis Ins Society Inc	0.01%	\$5,062
91	Gray Ins Co	0.01%	\$4,395
92	Vigilant Ins Co	0.01%	\$4,365
93	Sentry Select Ins Co	0.01%	\$4,102
94	United Fire & Cas Co	0.01%	\$3,950
95	Cherokee Ins Co	0.01%	\$3,908
96	United States Fire Ins Co	0.01%	\$3,259
97	Old Republic Ins Co	0.01%	\$2,799
98	Universal Fire & Cas Ins Co	0.01%	\$2,789
99	Indemnity Ins Co Of North Amer	0.01%	\$2,735
100	National Ind Co	0.01%	\$2,017
101	Utica Mut Ins Co	0.01%	\$1,891
102	Farmington Cas Co	0.01%	\$1,744
103	Tower Ins Co Of NY	0.00%	\$1,704
104	Continental Heritage Ins Co	0.00%	\$1,664
105	Crum & Forster Ind Co	0.00%	\$1,366
106	Corepointe Ins Co	0.00%	\$1,341
	_		

Surety continued

			Direct
		Percent Of	Premiums
Rank	Company Name	Market	Earned
107	American Surety Co	0.00%	\$1,110
108	American Alt Ins Corp	0.00%	\$982
109	Accredited Surety & Cas Co Inc	0.00%	\$979
110	General Ins Co Of Amer	0.00%	\$977
111	Great Amer Alliance Ins Co	0.00%	\$896
112	Fidelity & Guar Ins Co	0.00%	\$875
113	Capitol Ind Corp	0.00%	\$795
114	Protective Ins Co	0.00%	\$721
115	Bedivere Ins Co	0.00%	\$624
116	Insurance Co of N Amer	0.00%	\$572
117	American Ins Co	0.00%	\$560
118	Electric Ins Co	0.00%	\$439
119	Navigators Ins Co	0.00%	\$323
120	Peerless Ins Co	0.00%	\$184
121	Allied World Specialty Ins Co	0.00%	\$155
122	West Amer Ins Co	0.00%	\$100
123	Hartford Accident & Ind Co	0.00%	\$80
124	Pacific Ind Co	0.00%	\$22
125	Motors Ins Corp	0.00%	(\$119)
126	American Guar & Liab Ins	0.00%	(\$276)
	Total for Top 10 Insurers	66.25%	\$22,820,426
	Total for All Other Insurers	33.75%	\$11,623,523
	Total for All Insurers	100.00%	\$34,443,949

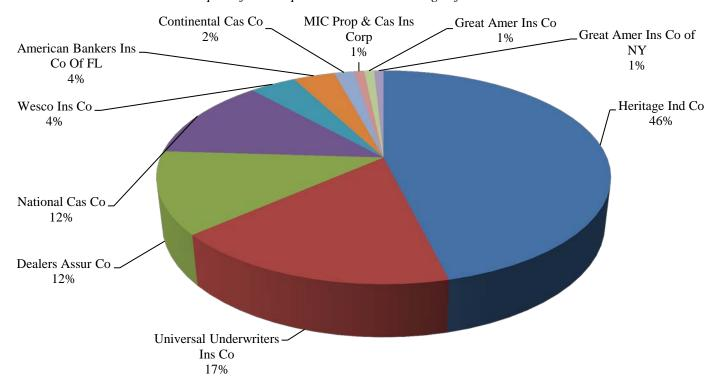
SuretyGraph Reflects Top 10 Insurers' Percentage of Market



Warranty

			Direct
		Percent Of	Premiums
Rank	Company Name	Market	Earned
1	Heritage Ind Co	46.18%	\$1,369,978
2	Universal Underwriters Ins Co	17.42%	\$516,794
3	Dealers Assur Co	12.46%	\$369,530
4	National Cas Co	12.34%	\$365,915
5	Wesco Ins Co	3.96%	\$117,437
6	American Bankers Ins Co Of FL	3.54%	\$105,039
7	Continental Cas Co	1.69%	\$50,099
8	MIC Prop & Cas Ins Corp	0.86%	\$25,609
9	Great Amer Ins Co	0.85%	\$25,263
10	Great Amer Ins Co of NY	0.80%	\$23,677
11	Starr Ind & Liab Co	0.63%	\$18,649
12	Greenwich Ins Co	0.55%	\$16,281
13	Lyndon Prop Ins Co	0.19%	\$5,490
14	First Colonial Ins Co	0.14%	\$4,188
15	Corepointe Ins Co	0.14%	\$4,027
16	American Reliable Ins Co	0.08%	\$2,329
17	Courtesy Ins Co	0.06%	\$1,904
18	Lyndon Southern Ins Co	0.01%	\$319
19	Virginia Surety Co Inc	0.00%	\$25
20	Old Republic Ins Co	-1.90%	(\$56,232)
	Total for Top 10 Insurers	100.10%	\$2,969,341
	Total for All Other Insurers	-0.10%	(\$3,020)
	Total for All Insurers	100.00%	\$2,966,321

Warranty Graph Reflects Top 10 Insurers' Percentage of Market



Workers' Compensation

			Direct
		Percent Of	Premiums
Rank	Company Name	Market	Earned
1	BrickStreet Mut Ins Co	50.48%	\$163,678,977
2	American Mining Ins Co	3.45%	\$11,177,246
3	Zurich Amer Ins Co	3.07%	\$9,956,182
4	New Hampshire Ins Co	2.70%	\$8,739,665
5	Travelers Cas Ins Co Of Amer	2.40%	\$7,779,576
6	Travelers Prop Cas Co Of Amer	2.35%	\$7,613,934
7	American Zurich Ins Co	2.19%	\$7,088,752
8	Amguard Ins Co	1.75%	\$5,660,336
9	Commerce & Industry Ins Co	1.51%	\$4,884,766
10	Standard Fire Ins Co	1.39%	\$4,492,704
11	Imperium Ins Co	1.33%	\$4,303,700
12	Flagship City Ins Co	1.30%	\$4,205,641
13	Travelers Ind Co Of CT	1.06%	\$3,427,115
14	Insurance Co Of The State Of PA	1.04%	\$3,378,733
15	Granite State Ins Co	1.03%	\$3,337,092
16	Hartford Underwriters Ins Co	1.02%	\$3,323,029
17	Twin City Fire Ins Co	1.02%	\$3,310,839
18	Erie Ins Exch	0.83%	\$2,688,644
19	Liberty Ins Corp	0.80%	\$2,594,310
20	Firstcomp Ins Co	0.74%	\$2,412,636
21	Travelers Cas & Surety Co	0.67%	\$2,186,265
22	Charter Oak Fire Ins Co	0.64%	\$2,082,025
23	Wesco Ins Co	0.58%	\$1,894,128
24	Zurich Amer Ins Co Of IL	0.58%	\$1,875,346
25	Westfield Ins Co	0.52%	\$1,695,292
26	Travelers Ind Co	0.51%	\$1,642,228
27	Rockwood Cas Ins Co	0.49%	\$1,595,204
28	Indemnity Ins Co Of North Amer	0.48%	\$1,548,827
29	Federal Ins Co	0.45%	\$1,456,695
30	Arch Ins Co	0.42%	\$1,349,500
31	Companion Prop & Cas Ins Co	0.39%	\$1,266,505
32	The Cincinnati Ind Co	0.38%	\$1,247,430
33	Berkshire Hathaway Homestate Ins Co	0.38%	\$1,227,824
34	Motorists Mut Ins Co	0.36%	\$1,178,195
35	Liberty Mut Fire Ins Co	0.36%	\$1,178,178
36	QBE Ins Corp	0.34%	\$1,113,623
37	State Automobile Mut Ins Co	0.29%	\$949,146
38	Great Amer Alliance Ins Co	0.29%	\$939,820
39	Sentry Select Ins Co	0.28%	\$918,037
40	Trumbull Ins Co	0.27%	\$883,651
41	Technology Ins Co Inc	0.27%	\$883,272
42	Pennsylvania Manufacturers Assoc Ins	0.27%	\$862,855
43	Praetorian Ins Co	0.26%	\$836,405
44	Hartford Ins Co Of The Midwest	0.25%	\$825,919
45	Continental Cas Co	0.24%	\$777,949
46	First Liberty Ins Corp	0.23%	\$745,097
47	Farmington Cas Co	0.22%	\$705,943
48	Guarantee Ins Co	0.21%	\$683,748
49	Hartford Cas Ins Co	0.21%	\$673,300
50	Erie Ins Prop & Cas Co	0.19%	\$626,028
51	Employers Ins of Wausau	0.19%	\$623,577
52 52	Pennsylvania Manufacturers Ind Co	0.19%	\$607,536
53	Continental Ind Co	0.19%	\$604,481

Rank Company Name Market Ramed 54 Argonaut Ins Co 0.18% \$595,110 55 Hartford Accident & Ind Co 0.18% \$590,517 56 Phoenix Ins Co 0.18% \$500,557 57 Summitpoint Ins Co 0.18% \$559,319 58 AIG Prop Cas Co 0.17% \$556,6994 60 AIG Assur Co 0.17% \$553,313 61 Hartford Fire In Co 0.17% \$553,313 62 Sentinel Ins Co Id 0.16% \$529,072 63 Cincinnati Ins Co 0.16% \$516,563 64 American Interstate Ins Co 0.15% \$499,101 65 Cincinnati Cas Co 0.15% \$499,101 66 Eric Ins Co Of NY 0.15% \$494,5874 67 Pinnaclepoint Ins Co 0.15% \$491,500 68 Property & Cas Ins Co Of Hartford 0.15% \$491,500 69 Argonaut Midwest Ins Co 0.14% \$463,752 70 Old				Direct
54 Argonaul Ins Co 0.18% \$593,149 55 Hartford Accident & Ind Co 0.18% \$593,249 56 Phoenix Ins Co 0.18% \$579,357 57 Summitpoint Ins Co 0.18% \$579,357 58 AIG Prop Cas Co 0.17% \$566,994 59 Norguard Ins Co 0.17% \$555,631 60 AIG Assur Co 0.17% \$559,135 61 Harford Fire In Co 0.16% \$529,072 62 Sentinel Ins Co Ltd 0.16% \$529,072 63 Cincinnati Ins Co 0.16% \$516,563 64 American Interstate Ins Co 0.16% \$502,877 65 Cincinnati Cas Co 0.15% \$499,101 66 Erie Ins Co Of NY 0.15% \$499,101 67 Pinnaclepoint Ins Co 0.15% \$499,101 68 Property & Cas Ins Co Of Hartford 0.15% \$491,500 67 Pinnaclepoint Ins Co 0.13% \$421,712 70 Old R			Percent Of	Premiums
55 Hartford Accident & Ind Co 0.18% \$590,259 56 Phoenix Ins Co 0.18% \$590,557 57 Summitpoint Ins Co 0.17% \$556,931 58 AIG Prop Cas Co 0.17% \$5557,031 60 AIG Assur Co 0.17% \$5551,315 61 Hartford Fire In Co 0.17% \$554,9124 62 Sentinel Ins Co Ltd 0.16% \$529,072 63 Cincinnati Ins Co 0.16% \$529,072 64 American Interstate Ins Co 0.15% \$599,101 65 Cincinnati Cas Co 0.15% \$599,101 66 Eric Ins Co Of NY 0.15% \$499,101 67 Pinnaclepoint Ins Co 0.15% \$491,500 68 Property & Cas Ins Co Of Hartford 0.15% \$474,844 69 Argonaut Midwest Ins Co 0.13% \$412,702 71 Star Ind & Liab Co 0.13% \$412,712 71 Star Ind & Liab Co 0.13% \$412,712 72			Market	
56 Phocuix Ins Co 0.18% \$590,557 57 Summitpoint Ins Co 0.18% \$579,319 58 AIG Prop Cas Co 0.17% \$566,994 60 AIG Assur CO 0.17% \$555,3135 61 Hardrof Fire In Co 0.17% \$549,124 62 Sentinel Ins Co Ltd 0.16% \$529,072 63 Cincinnati Ins Co 0.16% \$510,563 64 American Interstate Ins Co 0.16% \$502,877 65 Cincinnati Ins Co 0.15% \$499,101 66 Eric Ins Co Oi NY 0.15% \$499,507 67 Pinnaclepoint Ins Co 0.15% \$491,500 68 Property & Cas Ins Co Of Hartford 0.15% \$474,844 69 Argonaur Midwest Ins Co 0.13% \$421,712 71 Star Ind & Liab Co 0.13% \$421,712 72 American Sc Co Of Reading PA 0.12% \$404,982 73 National Union Fire Ins Co Of Pitts 0.11% \$370,846				
57 Summipoint Ins Co 0.18% \$559,319 59 Norguard Ins Co 0.17% \$566,994 59 Norguard Ins Co 0.17% \$557,631 60 AIG Assur Co 0.17% \$553,135 61 Hartford Fire In Co 0.16% \$529,072 62 Sentinel Ins Co Ltd 0.16% \$529,072 63 Cincinnati Ins Co 0.16% \$502,877 65 Cincinnati Cas Co 0.15% \$499,101 66 Eric Ins Co Of NY 0.15% \$491,500 67 Pinnaclepoint Ins Co 0.15% \$491,500 68 Property & Cas Ins Co Of Hartford 0.15% \$491,500 68 Property & Cas Ins Co Of Hartford 0.15% \$447,844 69 Argonaut Midwest Ins Co 0.13% \$412,712 71 Star Ind & Liab Co 0.13% \$412,712 72 American Cas Co Of Reading PA 0.12% \$404,982 73 National Union Fire Ins Co Of Pitts 0.11% \$355,630				
58 AIG Prop Cas Co 0.17% \$556,094 59 Norguard Ins Co 0.17% \$557,631 60 AIG Assur Co 0.17% \$553,135 61 Hartford Fire In Co 0.17% \$549,124 62 Sentinel Ins Co Ltd 0.16% \$515,633 63 American Intertsate Ins Co 0.16% \$105,633 64 American Intertsate Ins Co 0.16% \$105,633 65 Cincinnati Cas Co 0.15% \$499,101 66 Eric Ins Co Of NY 0.15% \$499,101 67 Pinnaclepoint Ins Co 0.15% \$495,874 67 Pinnaclepoint Ins Co 0.15% \$491,500 68 Property & Cas Ins Co Of Hartford 0.15% \$474,844 69 Argonatu Midwest Ins Co 0.13% \$421,712 70 Old Republic Ins Co 0.13% \$421,712 71 Star Ind & Liab Co 0.13% \$421,712 72 American Cas Co Of Reading PA 0.12% \$404,982 <th< td=""><td></td><td></td><td></td><td></td></th<>				
59 Norguard Ins Co 0.17% \$557,631 60 AIG Assur Co 0.17% \$533,135 61 Hartford Fire In Co 0.17% \$534,125 62 Sentinel Ins Co Ltd 0.16% \$529,072 63 Cincinnati Ins Co 0.16% \$502,877 65 Cincinnati Cas Co 0.15% \$499,101 66 Eric Ins Co Of NY 0.15% \$495,874 67 Pinnaclepoint Ins Co 0.15% \$491,500 68 Property & Cas Ins Co Of Hartford 0.15% \$491,500 68 Property & Cas Ins Co Of Hartford 0.15% \$491,500 70 Old Republic Ins Co 0.13% \$421,712 71 Starr Ind & Liab Co 0.13% \$421,712 72 American Cas Co Of Reading PA 0.12% \$404,982 73 National Union Fire Ins Co Of Pitts 0.11% \$369,619 75 BITCO Gen Ins Corp 0.11% \$355,630 76 Chubb Ind Ins Co 0.11% \$331,939				
60 AIĞ Assur Co 0.17% \$553,135 61 Hartford Fire In Co 0.17% \$549,124 62 Sentinel Ins Co Ltd 0.16% \$529,072 63 Cincinnati Ins Co 0.16% \$515,663 64 American Intertsate Ins Co 0.16% \$502,877 65 Cincinnati Cas Co 0.15% \$499,101 66 Erie Ins Co Of NY 0.15% \$499,101 67 Pinnaclepoint Ins Co 0.15% \$491,500 68 Property & Cas Ins Co Of Hartford 0.15% \$474,844 69 Argonaut Midwest Ins Co 0.14% \$463,752 70 Old Republic Ins Co 0.13% \$421,712 71 Starr Ind & Liab Co 0.13% \$421,712 72 American Cas Co Of Reading PA 0.12% \$404,982 73 National Union Fire Ins Co Of Pitts 0.11% \$370,846 74 Protective Ins Co 0.11% \$370,846 75 BITCO Gen Ins Corp 0.11% \$335,530				
61 Hartford Fire In Co 0.17% \$549,124 62 Sentinel Ins Co Ltd 0.16% \$529,072 63 Cincinnati Ins Co 0.16% \$502,072 64 American Interstate Ins Co 0.15% \$499,101 65 Cincinnati Cas Co 0.15% \$499,101 66 Eric Ins Co Of NY 0.15% \$491,500 67 Pinnaclepoint Ins Co 0.15% \$491,500 68 Property & Cas Ins Co Of Hartford 0.15% \$474,844 69 Argonaut Midwest Ins Co 0.14% \$463,752 70 Old Republic Ins Co 0.13% \$412,300 72 American Cas Co Of Reading PA 0.12% \$404,982 73 National Union Fire Ins Co Of Pitts 0.11% \$370,846 74 Protective Ins Co 0.11% \$369,619 75 BITCO Gen Ins Corp 0.11% \$331,339 76 Chubb Ind Ins Co 0.11% \$331,339 78 Nationwide Agribusiness Ins Co 0.10% \$313,140				
62 Sentinel Ins Co Ltd 0.16% \$529,072 63 Cincinnati Ins Co 0.16% \$502,877 65 Cincinnati Cas Co 0.15% \$499,101 66 Eric Ins Co Of NY 0.15% \$499,101 67 Pinnaclepoint Ins Co 0.15% \$491,500 68 Property & Cas Ins Co Of Hartford 0.15% \$447,844 69 Argonaut Midwest Ins Co 0.14% \$463,752 70 Old Republic Ins Co 0.13% \$421,732 71 Starr Ind & Liab Co 0.13% \$421,732 72 American Cas Co Of Reading PA 0.12% \$404,982 73 National Union Fire Ins Co Of Pitts 0.11% \$370,846 74 Protective Ins Co 0.11% \$355,630 75 BITCO Gen Ins Corp 0.11% \$355,630 76 Chubb Ind Ins Co 0.11% \$347,275 77 Manufacturers Alliance Ins Co 0.10% \$331,164 79 American Select Ins Co 0.10% \$314,005 <td></td> <td></td> <td></td> <td></td>				
63 Cincinnati Ins Co 0.16% \$550,837 64 American Interstate Ins Co 0.16% \$502,877 65 Cincinnati Cas Co 0.15% \$499,101 66 Erie Ins Co Of NY 0.15% \$491,530 67 Pinnaclepoint Ins Co 0.15% \$491,530 68 Property & Cas Ins Co Of Hartford 0.15% \$421,530 69 Argonaut Midwest Ins Co 0.14% \$463,752 70 Old Republic Ins Co 0.13% \$421,712 71 Start Ind & Liab Co 0.13% \$412,730 72 American Cas Co Of Reading PA 0.12% \$404,982 73 National Union Fire Ins Co Of Pitts 0.11% \$370,846 74 Protective Ins Co 0.11% \$356,619 75 BITCO Gen Ins Corp 0.11% \$355,661 76 Chubb Ind Ins Co 0.11% \$331,239 77 Manufacturers Alliance Ins Co 0.10% \$331,816 79 American Select Ins Co 0.10% \$318,164				
64 American Interstate Ins Co 0.15% \$499,101 65 Cincinnati Cas Co 0.15% \$499,101 66 Erie Ins Co Of NY 0.15% \$499,101 67 Pinnaclepoint Ins Co 0.15% \$474,844 68 Property & Cas Ins Co Of Hartford 0.15% \$474,844 69 Argonaut Midwest Ins Co 0.14% \$463,752 70 Old Republic Ins Co 0.13% \$412,300 71 Starr Ind & Liab Co 0.13% \$412,300 72 American Cas Co Of Reading PA 0.12% \$404,982 73 National Union Fire Ins Co Of Pitts 0.11% \$357,0846 74 Protective Ins Co 0.11% \$357,0846 75 BITCO Gen Ins Corp 0.11% \$347,275 76 Chubb Ind Ins Co 0.11% \$347,275 77 Manufacturers Alliance Ins Co 0.10% \$318,164 79 American Select Ins Co 0.10% \$318,164 80 Transportation Ins Co 0.09% \$294,567<				
65 Cincinnati Cas Co 0.15% \$499,101 66 Erie Ins Co Of NY 0.15% \$495,874 67 Pinnaclepoint Ins Co 0.15% \$491,500 68 Property & Cas Ins Co Of Hartford 0.15% \$474,844 69 Argonaut Midwest Ins Co 0.14% \$463,752 70 Old Republic Ins Co 0.13% \$421,712 71 Starr Ind & Liab Co 0.13% \$421,712 72 American Cas Co Of Reading PA 0.12% \$404,982 73 National Union Fire Ins Co Of Pitts 0.11% \$370,846 74 Protective Ins Co 0.11% \$3369,619 75 BITCO Gen Ins Corp 0.11% \$3347,275 76 Chubb Ind Ins Co 0.11% \$341,230 77 Manufacturers Alliance Ins Co 0.10% \$331,939 78 Nationwide Agribusiness Ins Co 0.10% \$314,005 79 American Select Ins Co 0.10% \$314,005 80 Transportation Ins Co 0.09% \$224,				
66 Erie Ins Co Of NY 0.15% \$494,500 67 Pinnaclepoint Ins Co 0.15% \$491,500 68 Property & Cas Ins Co Of Hartford 0.15% \$474,844 69 Argonaut Midwest Ins Co 0.14% \$463,752 70 Old Republic Ins Co 0.13% \$421,712 71 Star Ind & Liab Co 0.13% \$412,300 72 American Cas Co Of Reading PA 0.12% \$404,982 73 National Union Fire Ins Co Of Pitts 0.11% \$370,846 74 Protective Ins Co 0.11% \$355,630 75 BITCO Gen Ins Corp 0.11% \$335,530 76 Chubb Ind Ins Co 0.11% \$331,939 78 Nationwide Agribusiness Ins Co 0.10% \$318,164 79 American Select Ins Co 0.10% \$318,164 80 Transportation Ins Co 0.09% \$288,995 81 National Amer Ins Co 0.09% \$288,995 82 Pacific Ind Co 0.09% \$253,007 </td <td></td> <td></td> <td></td> <td></td>				
67 Pinnaclepoint Ins Co 0.15% \$491,500 68 Property & Cas Ins Co Of Hartford 0.15% \$474,844 69 Argonaut Midwest Ins Co 0.14% \$463,752 70 Old Republic Ins Co 0.13% \$421,712 71 Starr Ind & Liab Co 0.13% \$412,300 72 American Cas Co Of Reading PA 0.12% \$404,982 73 National Union Fire Ins Co Of Pitts 0.11% \$370,846 74 Protective Ins Co 0.11% \$3570,846 74 Protective Ins Co 0.11% \$355,630 75 BITCO Gen Ins Corp 0.11% \$334,275 76 Chubb Ind Ins Co 0.11% \$334,275 77 Manufacturers Alliance Ins Co 0.10% \$331,405 78 Nationwide Agribusiness Ins Co 0.10% \$314,005 79 American Select Ins Co 0.10% \$314,005 80 Transportation Ins Co 0.09% \$322,557 81 National Amer Ins Co 0.09% \$22				
68 Property & Cas Ins Co 0.14% \$453,752 70 Old Republic Ins Co 0.13% \$421,712 71 Starr Ind & Liab Co 0.13% \$412,300 72 American Cas Co Of Reading PA 0.12% \$404,982 73 National Union Fire Ins Co Of Pitts 0.11% \$359,6619 74 Protective Ins Co 0.11% \$355,630 75 BITCO Gen Ins Corp 0.11% \$355,630 76 Chubb Ind Ins Co 0.11% \$347,275 77 Manufacturers Alliance Ins Co 0.10% \$331,939 78 Nationwide Agribusiness Ins Co 0.10% \$331,405 79 American Select Ins Co 0.10% \$314,005 80 Transportation Ins Co 0.10% \$314,005 81 National Amer Ins Co 0.09% \$224,567 82 Pacific Ind Co 0.08% \$259,906 83 Riverport Ins Co 0.08% \$259,906 84 Great West Cas Co 0.08% \$251,051				
69 Argonaut Midwest Ins Co 0.14% \$43,752 70 Old Republic Ins Co 0.13% \$421,712 71 Starr Ind & Liab Co 0.13% \$412,300 72 American Cas Co Of Reading PA 0.12% \$404,982 73 National Union Fire Ins Co Of Pitts 0.11% \$370,846 74 Protective Ins Co 0.11% \$369,619 75 BITCO Gen Ins Corp 0.11% \$355,630 76 Chubb Ind Ins Co 0.11% \$347,275 77 Manufacturers Alliance Ins Co 0.10% \$331,939 78 Nationwide Agribusiness Ins Co 0.10% \$314,005 79 American Select Ins Co 0.10% \$314,005 80 Transportation Ins Co 0.09% \$302,557 81 National Amer Ins Co 0.09% \$234,567 82 Pacific Ind Co 0.09% \$228,995 83 Riverport Ins Co 0.08% \$253,707 85 Federated Mut Ins Co 0.08% \$252,141				
70 Old Republic Ins Co 0.13% \$421,712 71 Starr Ind & Liab Co 0.13% \$412,300 72 American Cas Co Of Reading PA 0.12% \$404,982 73 National Union Fire Ins Co Of Pitts 0.11% \$370,846 74 Protective Ins Co 0.11% \$335,630 75 BITCO Gen Ins Corp 0.11% \$335,630 76 Chubb Ind Ins Co 0.10% \$331,939 77 Manufacturers Alliance Ins Co 0.10% \$331,939 78 Nationwide Agribusiness Ins Co 0.10% \$314,005 79 American Select Ins Co 0.10% \$314,005 80 Transportation Ins Co 0.09% \$302,557 81 National Amer Ins Co 0.09% \$238,995 82 Pacific Ind Co 0.09% \$228,995 83 Riverport Ins Co 0.08% \$253,707 85 Federated Mut Ins Co 0.08% \$252,105 86 Starnet Ins Co 0.08% \$221,515				
71 Starr Ind & Liab Co 0.13% \$412,300 72 American Cas Co Of Reading PA 0.12% \$404,982 73 National Union Fire Ins Co Of Pitts 0.11% \$370,846 74 Protective Ins Co 0.11% \$355,630 75 BITCO Gen Ins Corp 0.11% \$335,630 76 Chubb Ind Ins Co 0.11% \$331,939 78 Nationwide Agribusiness Ins Co 0.10% \$331,939 78 Nationwide Agribusiness Ins Co 0.10% \$318,164 79 American Select Ins Co 0.10% \$314,005 80 Transportation Ins Co 0.09% \$302,557 81 National Amer Ins Co 0.09% \$294,567 82 Pacific Ind Co 0.09% \$288,995 83 Riverport Ins Co 0.08% \$259,906 84 Great West Cas Co 0.08% \$253,707 85 Federated Mut Ins Co 0.08% \$251,051 87 Milbank Ins Co 0.08% \$251,051				
72 American Cas Co Of Reading PA 0.12% \$404,982 73 National Union Fire Ins Co Of Pitts 0.11% \$370,846 74 Protective Ins Co 0.11% \$359,619 75 BITCO Gen Ins Corp 0.11% \$335,630 76 Chubb Ind Ins Co 0.11% \$331,235 77 Manufacturers Alliance Ins Co 0.10% \$331,939 78 Nationwide Agribusiness Ins Co 0.10% \$314,005 79 American Select Ins Co 0.10% \$314,005 80 Transportation Ins Co 0.09% \$302,557 81 National Amer Ins Co 0.09% \$294,567 82 Pacific Ind Co 0.09% \$228,995 83 Riverport Ins Co 0.08% \$253,707 84 Great West Cas Co 0.08% \$253,707 85 Federated Mut Ins Co 0.08% \$251,051 87 Milbank Ins Co 0.08% \$251,051 88 Erie Ins Co 0.08% \$244,801 <t< td=""><td></td><td></td><td></td><td></td></t<>				
73 National Union Fire Ins Co Of Pitts 0.11% \$370,846 74 Protective Ins Co 0.11% \$369,619 75 BITCO Gen Ins Corp 0.11% \$355,630 76 Chubb Ind Ins Co 0.11% \$347,275 77 Manufacturers Alliance Ins Co 0.10% \$331,939 78 Nationwide Agribusiness Ins Co 0.10% \$318,164 79 American Select Ins Co 0.10% \$314,005 80 Transportation Ins Co 0.09% \$302,557 81 National Amer Ins Co 0.09% \$224,567 82 Pacific Ind Co 0.09% \$228,995 83 Riverport Ins Co 0.08% \$253,707 84 Great West Cas Co 0.08% \$253,707 85 Federated Mut Ins Co 0.08% \$253,707 86 Starnet Ins Co 0.08% \$251,051 87 Milbank Ins Co 0.08% \$244,801 88 Erie Ins Co 0.08% \$244,801 90				
74 Protective Ins Co 0.11% \$369,619 75 BITCO Gen Ins Corp 0.11% \$355,630 76 Chubb Ind Ins Co 0.11% \$347,275 77 Manufacturers Alliance Ins Co 0.10% \$331,939 78 Nationwide Agribusiness Ins Co 0.10% \$314,005 79 American Select Ins Co 0.10% \$314,005 80 Transportation Ins Co 0.09% \$302,557 81 National Amer Ins Co 0.09% \$229,4567 82 Pacific Ind Co 0.09% \$288,995 83 Riverport Ins Co 0.08% \$259,906 84 Great West Cas Co 0.08% \$259,906 84 Great West Cas Co 0.08% \$253,707 85 Federated Mut Ins Co 0.08% \$251,051 86 Starnet Ins Co 0.08% \$251,051 87 Milbank Ins Co 0.08% \$221,051 88 Erie Ins Co 0.08% \$224,801 89 Travelers		——————————————————————————————————————		
75 BITCO Gen Ins Corp 0.11% \$355,630 76 Chubb Ind Ins Co 0.11% \$347,275 77 Manufacturers Alliance Ins Co 0.10% \$331,939 78 Nationwide Agribusiness Ins Co 0.10% \$318,164 79 American Select Ins Co 0.10% \$314,005 80 Transportation Ins Co 0.09% \$302,557 81 National Amer Ins Co 0.09% \$294,567 82 Pacific Ind Co 0.09% \$288,995 83 Riverport Ins Co 0.08% \$259,906 84 Great West Cas Co 0.08% \$253,707 85 Federated Mut Ins Co 0.08% \$253,707 86 Starnet Ins Co 0.08% \$251,051 87 Milbank Ins Co 0.08% \$251,051 88 Erie Ins Co 0.08% \$224,801 89 Travelers Ind Co Of Amer 0.07% \$220,987 91 National Fire Ins Co Of Hartford 0.07% \$220,781 92				
76 Chubb Ind Ins Co 0.11% \$347,275 77 Manufacturers Alliance Ins Co 0.10% \$331,939 78 Nationwide Agribusiness Ins Co 0.10% \$318,164 79 American Select Ins Co 0.10% \$314,005 80 Transportation Ins Co 0.09% \$302,557 81 National Amer Ins Co 0.09% \$229,567 82 Pacific Ind Co 0.09% \$288,995 83 Riverport Ins Co 0.08% \$259,906 84 Great West Cas Co 0.08% \$253,707 85 Federated Mut Ins Co 0.08% \$253,707 86 Starnet Ins Co 0.08% \$251,051 87 Milbank Ins Co 0.08% \$251,141 88 Erie Ins Co 0.08% \$244,801 89 Travelers Ind Co Of Amer 0.07% \$229,621 90 Allied Eastern Ind Co 0.07% \$220,987 91 National Fire Ins Co Of Hartford 0.07% \$221,751 92 <td></td> <td></td> <td></td> <td></td>				
77 Manufacturers Alliance Ins Co 0.10% \$331,939 78 Nationwide Agribusiness Ins Co 0.10% \$318,164 79 American Select Ins Co 0.10% \$314,005 80 Transportation Ins Co 0.09% \$302,557 81 National Amer Ins Co 0.09% \$229,4567 82 Pacific Ind Co 0.09% \$288,995 83 Riverport Ins Co 0.08% \$259,906 84 Great West Cas Co 0.08% \$253,707 85 Federated Mut Ins Co 0.08% \$253,707 86 Starnet Ins Co 0.08% \$251,051 87 Milbank Ins Co 0.08% \$251,051 88 Erie Ins Co 0.08% \$244,801 89 Travelers Ind Co Of Amer 0.07% \$220,987 91 National Fire Ins Co Of Hartford 0.07% \$220,987 91 National Fire Ins Co Of Hartford 0.07% \$218,345 93 Mitsui Sumitomo Ins USA Inc 0.07% \$217,751		*		
78 Nationwide Agribusiness Ins Co 0.10% \$318,164 79 American Select Ins Co 0.10% \$314,005 80 Transportation Ins Co 0.09% \$302,557 81 National Amer Ins Co 0.09% \$294,567 82 Pacific Ind Co 0.09% \$288,995 83 Riverport Ins Co 0.08% \$259,906 84 Great West Cas Co 0.08% \$253,707 85 Federated Mut Ins Co 0.08% \$251,015 86 Starnet Ins Co 0.08% \$251,051 87 Milbank Ins Co 0.08% \$251,051 88 Erie Ins Co 0.08% \$244,801 88 Erie Ins Co 0.08% \$244,801 89 Travelers Ind Co Of Amer 0.07% \$220,621 90 Allied Eastern Ind Co 0.07% \$220,781 92 American Guar & Liab Ins 0.07% \$212,751 92 American Guar & Liab Ins 0.07% \$217,751 94 LM I				
79 American Select Ins Co 0.10% \$314,005 80 Transportation Ins Co 0.09% \$3202,557 81 National Amer Ins Co 0.09% \$224,567 82 Pacific Ind Co 0.09% \$288,995 83 Riverport Ins Co 0.08% \$259,906 84 Great West Cas Co 0.08% \$253,707 85 Federated Mut Ins Co 0.08% \$252,141 86 Starnet Ins Co 0.08% \$251,051 87 Milbank Ins Co 0.08% \$251,051 88 Erie Ins Co 0.08% \$244,801 88 Erie Ins Co 0.08% \$243,566 89 Travelers Ind Co Of Amer 0.07% \$229,621 90 Allied Eastern Ind Co 0.07% \$220,781 92 American Guar & Liab Ins 0.07% \$218,345 93 Mitsui Sumitomo Ins USA Inc 0.07% \$217,751 94 LM Ins Corp 0.06% \$201,752 95 National Interstate				
80 Transportation Ins Co 0.09% \$302,557 81 National Amer Ins Co 0.09% \$294,567 82 Pacific Ind Co 0.09% \$228,995 83 Riverport Ins Co 0.08% \$259,906 84 Great West Cas Co 0.08% \$2253,707 85 Federated Mut Ins Co 0.08% \$251,051 86 Starnet Ins Co 0.08% \$251,051 87 Milbank Ins Co 0.08% \$244,801 88 Erie Ins Co 0.08% \$224,666 89 Travelers Ind Co Of Amer 0.07% \$229,621 90 Allied Eastern Ind Co 0.07% \$229,87 91 National Fire Ins Co Of Hartford 0.07% \$220,781 92 American Guar & Liab Ins 0.07% \$218,345 93 Mitsui Sumitomo Ins USA Inc 0.07% \$217,751 94 LM Ins Corp 0.07% \$216,720 95 National Interstate Ins Co 0.06% \$204,775 96		<u> </u>		
81 National Amer Ins Co 0.09% \$294,567 82 Pacific Ind Co 0.09% \$288,995 83 Riverport Ins Co 0.08% \$259,906 84 Great West Cas Co 0.08% \$253,707 85 Federated Mut Ins Co 0.08% \$252,141 86 Starnet Ins Co 0.08% \$251,051 87 Milbank Ins Co 0.08% \$244,801 88 Erie Ins Co 0.08% \$243,566 89 Travelers Ind Co Of Amer 0.07% \$229,621 90 Allied Eastern Ind Co 0.07% \$220,987 91 National Fire Ins Co Of Hartford 0.07% \$220,987 91 National Sumitomo Ins USA Inc 0.07% \$217,751 92 American Guar & Liab Ins 0.07% \$217,751 94 LM Ins Corp 0.07% \$216,720 95 National Interstate Ins Co 0.06% \$204,775 96 State Auto Prop & Cas Ins Co 0.06% \$103,699 98 <td></td> <td></td> <td></td> <td></td>				
82 Pacific Ind Co 0.09% \$288,995 83 Riverport Ins Co 0.08% \$259,906 84 Great West Cas Co 0.08% \$253,707 85 Federated Mut Ins Co 0.08% \$252,141 86 Starnet Ins Co 0.08% \$224,801 87 Milbank Ins Co 0.08% \$244,801 88 Erie Ins Co 0.08% \$243,566 89 Travelers Ind Co Of Amer 0.07% \$220,987 90 Allied Eastern Ind Co 0.07% \$220,987 91 National Fire Ins Co Of Hartford 0.07% \$220,781 92 American Guar & Liab Ins 0.07% \$218,345 93 Mitsui Sumitomo Ins USA Inc 0.07% \$217,751 94 LM Ins Corp 0.07% \$217,751 94 LM Ins Corp 0.06% \$204,775 95 National Interstate Ins Co 0.06% \$204,775 96 State Auto Prop & Cas Ins Co 0.06% \$201,653 97 Great Divide Ins Co 0.06% \$190,369 98 Ac				
83 Riverport Ins Co 0.08% \$259,906 84 Great West Cas Co 0.08% \$253,707 85 Federated Mut Ins Co 0.08% \$252,141 86 Starnet Ins Co 0.08% \$251,051 87 Milbank Ins Co 0.08% \$244,801 88 Erie Ins Co 0.08% \$243,566 89 Travelers Ind Co Of Amer 0.07% \$229,621 90 Allied Eastern Ind Co 0.07% \$220,987 91 National Fire Ins Co Of Hartford 0.07% \$220,987 91 National Fire Ins Co Of Hartford 0.07% \$220,781 92 American Guar & Liab Ins 0.07% \$218,345 93 Mitsui Sumitomo Ins USA Inc 0.07% \$217,751 94 LM Ins Corp 0.07% \$216,720 95 National Interstate Ins Co 0.06% \$204,775 96 State Auto Prop & Cas Ins Co 0.06% \$201,653 97 Great Divide Ins Co 0.06% \$190,369 98 Ace Amer Ins Co 0.06% \$178,237 <t< td=""><td></td><td></td><td></td><td></td></t<>				
84 Great West Cas Co 0.08% \$253,707 85 Federated Mut Ins Co 0.08% \$252,141 86 Starnet Ins Co 0.08% \$251,051 87 Milbank Ins Co 0.08% \$244,801 88 Erie Ins Co 0.08% \$243,566 89 Travelers Ind Co Of Amer 0.07% \$229,621 90 Allied Eastern Ind Co 0.07% \$220,987 91 National Fire Ins Co Of Hartford 0.07% \$220,987 91 National Fire Ins Co Of Hartford 0.07% \$220,781 92 American Guar & Liab Ins 0.07% \$218,345 93 Mitsui Sumitomo Ins USA Inc 0.07% \$217,751 94 LM Ins Corp 0.07% \$216,720 95 National Interstate Ins Co 0.06% \$204,775 96 State Auto Prop & Cas Ins Co 0.06% \$201,653 97 Great Divide Ins Co 0.06% \$190,369 98 Ace Amer Ins Co 0.06% \$170,562				
85 Federated Mut Ins Co 0.08% \$252,141 86 Starnet Ins Co 0.08% \$251,051 87 Milbank Ins Co 0.08% \$244,801 88 Erie Ins Co 0.08% \$243,566 89 Travelers Ind Co Of Amer 0.07% \$229,621 90 Allied Eastern Ind Co 0.07% \$220,987 91 National Fire Ins Co Of Hartford 0.07% \$220,781 92 American Guar & Liab Ins 0.07% \$218,345 93 Mitsui Sumitomo Ins USA Inc 0.07% \$217,751 94 LM Ins Corp 0.07% \$216,720 95 National Interstate Ins Co 0.06% \$204,775 96 State Auto Prop & Cas Ins Co 0.06% \$201,653 97 Great Divide Ins Co 0.06% \$190,369 98 Ace Amer Ins Co 0.06% \$180,646 99 Sompo Japan Ins Co of Amer 0.05% \$178,237 100 Sentry Ins A Mut Co 0.05% \$164,788		÷		
86 Starnet Ins Co 0.08% \$251,051 87 Milbank Ins Co 0.08% \$244,801 88 Erie Ins Co 0.08% \$243,566 89 Travelers Ind Co Of Amer 0.07% \$229,621 90 Allied Eastern Ind Co 0.07% \$220,987 91 National Fire Ins Co Of Hartford 0.07% \$220,781 92 American Guar & Liab Ins 0.07% \$218,345 93 Mitsui Sumitomo Ins USA Inc 0.07% \$217,751 94 LM Ins Corp 0.07% \$216,720 95 National Interstate Ins Co 0.06% \$204,775 96 State Auto Prop & Cas Ins Co 0.06% \$201,653 97 Great Divide Ins Co 0.06% \$190,369 98 Ace Amer Ins Co 0.06% \$180,646 99 Sompo Japan Ins Co of Amer 0.05% \$178,237 100 Sentry Ins A Mut Co 0.05% \$164,788 102 Preferred Professional Ins Co 0.05% \$162,369 <t< td=""><td></td><td></td><td></td><td></td></t<>				
87 Milbank Ins Co 0.08% \$244,801 88 Erie Ins Co 0.08% \$243,566 89 Travelers Ind Co Of Amer 0.07% \$229,621 90 Allied Eastern Ind Co 0.07% \$220,987 91 National Fire Ins Co Of Hartford 0.07% \$220,781 92 American Guar & Liab Ins 0.07% \$218,345 93 Mitsui Sumitomo Ins USA Inc 0.07% \$217,751 94 LM Ins Corp 0.07% \$216,720 95 National Interstate Ins Co 0.06% \$204,775 96 State Auto Prop & Cas Ins Co 0.06% \$201,653 97 Great Divide Ins Co 0.06% \$190,369 98 Ace Amer Ins Co 0.06% \$180,646 99 Sompo Japan Ins Co of Amer 0.05% \$178,237 100 Sentry Ins A Mut Co 0.05% \$167,562 101 Great Amer Assur Co 0.05% \$164,788 102 Preferred Professional Ins Co 0.05% \$162,369 103 Eastguard Ins Co 0.05% \$162,326				
88 Erie Ins Co 0.08% \$243,566 89 Travelers Ind Co Of Amer 0.07% \$229,621 90 Allied Eastern Ind Co 0.07% \$220,987 91 National Fire Ins Co Of Hartford 0.07% \$220,781 92 American Guar & Liab Ins 0.07% \$218,345 93 Mitsui Sumitomo Ins USA Inc 0.07% \$217,751 94 LM Ins Corp 0.07% \$216,720 95 National Interstate Ins Co 0.06% \$204,775 96 State Auto Prop & Cas Ins Co 0.06% \$201,653 97 Great Divide Ins Co 0.06% \$190,369 98 Ace Amer Ins Co 0.06% \$180,646 99 Sompo Japan Ins Co of Amer 0.05% \$178,237 100 Sentry Ins A Mut Co 0.05% \$164,788 102 Preferred Professional Ins Co 0.05% \$162,369 103 Eastguard Ins Co 0.05% \$162,326 104 Markel Ins Co 0.05% \$162,096				
89 Travelers Ind Co Of Amer 0.07% \$229,621 90 Allied Eastern Ind Co 0.07% \$220,987 91 National Fire Ins Co Of Hartford 0.07% \$220,781 92 American Guar & Liab Ins 0.07% \$218,345 93 Mitsui Sumitomo Ins USA Inc 0.07% \$217,751 94 LM Ins Corp 0.07% \$216,720 95 National Interstate Ins Co 0.06% \$204,775 96 State Auto Prop & Cas Ins Co 0.06% \$201,653 97 Great Divide Ins Co 0.06% \$190,369 98 Ace Amer Ins Co 0.06% \$180,646 99 Sompo Japan Ins Co of Amer 0.05% \$178,237 100 Sentry Ins A Mut Co 0.05% \$164,788 102 Preferred Professional Ins Co 0.05% \$162,369 103 Eastguard Ins Co 0.05% \$162,326 104 Markel Ins Co 0.05% \$162,096 105 Accident Fund Gen Ins Co 0.05% \$159,874				
90 Allied Eastern Ind Co 0.07% \$220,987 91 National Fire Ins Co Of Hartford 0.07% \$220,781 92 American Guar & Liab Ins 0.07% \$218,345 93 Mitsui Sumitomo Ins USA Inc 0.07% \$217,751 94 LM Ins Corp 0.07% \$216,720 95 National Interstate Ins Co 0.06% \$204,775 96 State Auto Prop & Cas Ins Co 0.06% \$201,653 97 Great Divide Ins Co 0.06% \$190,369 98 Ace Amer Ins Co 0.06% \$180,646 99 Sompo Japan Ins Co of Amer 0.05% \$178,237 100 Sentry Ins A Mut Co 0.05% \$167,562 101 Great Amer Assur Co 0.05% \$164,788 102 Preferred Professional Ins Co 0.05% \$162,369 103 Eastguard Ins Co 0.05% \$162,326 104 Markel Ins Co 0.05% \$162,096 105 Accident Fund Gen Ins Co 0.05% \$159,874				
91 National Fire Ins Co Of Hartford 0.07% \$220,781 92 American Guar & Liab Ins 0.07% \$218,345 93 Mitsui Sumitomo Ins USA Inc 0.07% \$217,751 94 LM Ins Corp 0.07% \$216,720 95 National Interstate Ins Co 0.06% \$204,775 96 State Auto Prop & Cas Ins Co 0.06% \$201,653 97 Great Divide Ins Co 0.06% \$190,369 98 Ace Amer Ins Co 0.06% \$180,646 99 Sompo Japan Ins Co of Amer 0.05% \$178,237 100 Sentry Ins A Mut Co 0.05% \$164,788 102 Preferred Professional Ins Co 0.05% \$162,369 103 Eastguard Ins Co 0.05% \$162,326 104 Markel Ins Co 0.05% \$162,096 105 Accident Fund Gen Ins Co 0.05% \$159,874				
92 American Guar & Liab Ins 0.07% \$218,345 93 Mitsui Sumitomo Ins USA Inc 0.07% \$217,751 94 LM Ins Corp 0.07% \$216,720 95 National Interstate Ins Co 0.06% \$204,775 96 State Auto Prop & Cas Ins Co 0.06% \$201,653 97 Great Divide Ins Co 0.06% \$190,369 98 Ace Amer Ins Co 0.06% \$180,646 99 Sompo Japan Ins Co of Amer 0.05% \$178,237 100 Sentry Ins A Mut Co 0.05% \$167,562 101 Great Amer Assur Co 0.05% \$164,788 102 Preferred Professional Ins Co 0.05% \$162,369 103 Eastguard Ins Co 0.05% \$162,326 104 Markel Ins Co 0.05% \$162,096 105 Accident Fund Gen Ins Co 0.05% \$159,874				
93 Mitsui Sumitomo Ins USA Inc 0.07% \$217,751 94 LM Ins Corp 0.07% \$216,720 95 National Interstate Ins Co 0.06% \$204,775 96 State Auto Prop & Cas Ins Co 0.06% \$201,653 97 Great Divide Ins Co 0.06% \$190,369 98 Ace Amer Ins Co 0.06% \$180,646 99 Sompo Japan Ins Co of Amer 0.05% \$178,237 100 Sentry Ins A Mut Co 0.05% \$167,562 101 Great Amer Assur Co 0.05% \$162,369 102 Preferred Professional Ins Co 0.05% \$162,369 103 Eastguard Ins Co 0.05% \$162,326 104 Markel Ins Co 0.05% \$162,096 105 Accident Fund Gen Ins Co 0.05% \$159,874				
94 LM Ins Corp 0.07% \$216,720 95 National Interstate Ins Co 0.06% \$204,775 96 State Auto Prop & Cas Ins Co 0.06% \$201,653 97 Great Divide Ins Co 0.06% \$190,369 98 Ace Amer Ins Co 0.06% \$180,646 99 Sompo Japan Ins Co of Amer 0.05% \$178,237 100 Sentry Ins A Mut Co 0.05% \$167,562 101 Great Amer Assur Co 0.05% \$164,788 102 Preferred Professional Ins Co 0.05% \$162,369 103 Eastguard Ins Co 0.05% \$162,326 104 Markel Ins Co 0.05% \$162,096 105 Accident Fund Gen Ins Co 0.05% \$159,874				
95 National Interstate Ins Co 0.06% \$204,775 96 State Auto Prop & Cas Ins Co 0.06% \$201,653 97 Great Divide Ins Co 0.06% \$190,369 98 Ace Amer Ins Co 0.06% \$180,646 99 Sompo Japan Ins Co of Amer 0.05% \$178,237 100 Sentry Ins A Mut Co 0.05% \$167,562 101 Great Amer Assur Co 0.05% \$164,788 102 Preferred Professional Ins Co 0.05% \$162,369 103 Eastguard Ins Co 0.05% \$162,326 104 Markel Ins Co 0.05% \$162,096 105 Accident Fund Gen Ins Co 0.05% \$159,874				
96 State Auto Prop & Cas Ins Co 0.06% \$201,653 97 Great Divide Ins Co 0.06% \$190,369 98 Ace Amer Ins Co 0.06% \$180,646 99 Sompo Japan Ins Co of Amer 0.05% \$178,237 100 Sentry Ins A Mut Co 0.05% \$167,562 101 Great Amer Assur Co 0.05% \$164,788 102 Preferred Professional Ins Co 0.05% \$162,369 103 Eastguard Ins Co 0.05% \$162,326 104 Markel Ins Co 0.05% \$162,096 105 Accident Fund Gen Ins Co 0.05% \$159,874				
97 Great Divide Ins Co 0.06% \$190,369 98 Ace Amer Ins Co 0.06% \$180,646 99 Sompo Japan Ins Co of Amer 0.05% \$178,237 100 Sentry Ins A Mut Co 0.05% \$167,562 101 Great Amer Assur Co 0.05% \$164,788 102 Preferred Professional Ins Co 0.05% \$162,369 103 Eastguard Ins Co 0.05% \$162,326 104 Markel Ins Co 0.05% \$162,096 105 Accident Fund Gen Ins Co 0.05% \$159,874				
98 Ace Amer Ins Co 0.06% \$180,646 99 Sompo Japan Ins Co of Amer 0.05% \$178,237 100 Sentry Ins A Mut Co 0.05% \$167,562 101 Great Amer Assur Co 0.05% \$164,788 102 Preferred Professional Ins Co 0.05% \$162,369 103 Eastguard Ins Co 0.05% \$162,326 104 Markel Ins Co 0.05% \$162,096 105 Accident Fund Gen Ins Co 0.05% \$159,874		<u>-</u>		
99 Sompo Japan Ins Co of Amer 0.05% \$178,237 100 Sentry Ins A Mut Co 0.05% \$167,562 101 Great Amer Assur Co 0.05% \$164,788 102 Preferred Professional Ins Co 0.05% \$162,369 103 Eastguard Ins Co 0.05% \$162,326 104 Markel Ins Co 0.05% \$162,096 105 Accident Fund Gen Ins Co 0.05% \$159,874				
100 Sentry Ins A Mut Co 0.05% \$167,562 101 Great Amer Assur Co 0.05% \$164,788 102 Preferred Professional Ins Co 0.05% \$162,369 103 Eastguard Ins Co 0.05% \$162,326 104 Markel Ins Co 0.05% \$162,096 105 Accident Fund Gen Ins Co 0.05% \$159,874				
101 Great Amer Assur Co 0.05% \$164,788 102 Preferred Professional Ins Co 0.05% \$162,369 103 Eastguard Ins Co 0.05% \$162,326 104 Markel Ins Co 0.05% \$162,096 105 Accident Fund Gen Ins Co 0.05% \$159,874				
102 Preferred Professional Ins Co 0.05% \$162,369 103 Eastguard Ins Co 0.05% \$162,326 104 Markel Ins Co 0.05% \$162,096 105 Accident Fund Gen Ins Co 0.05% \$159,874				
103 Eastguard Ins Co 0.05% \$162,326 104 Markel Ins Co 0.05% \$162,096 105 Accident Fund Gen Ins Co 0.05% \$159,874				
104 Markel Ins Co 0.05% \$162,096 105 Accident Fund Gen Ins Co 0.05% \$159,874				
105 Accident Fund Gen Ins Co 0.05% \$159,874		•		
	106	Great Amer Ins Co of NY	0.05%	

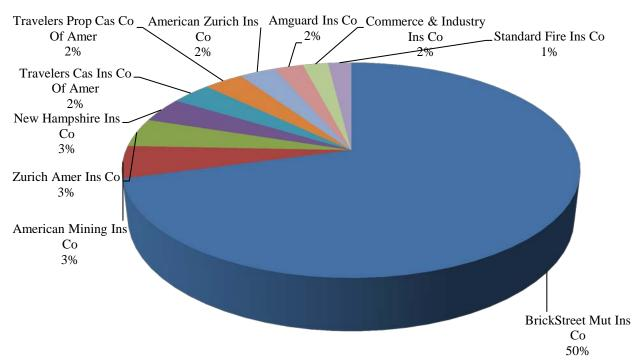
Rank Company Name Market Earmed 107 Tri State Ins Co Of MN 0.05% \$148,095 108 Amerisure Mu Ins Co 0.05% \$145,595 109 Amerisure Ins Co 0.04% \$145,755 110 Church Mut Ins Co 0.04% \$144,758 111 Brotherhood Mut Ins Co 0.04% \$134,458 111 Brotherhood Mut Ins Co 0.04% \$133,019 112 Safety Natl Cas Corp 0.04% \$133,019 113 Continental Western Ins Co 0.04% \$127,941 114 Wausau Underwriters Ins Co 0.04% \$127,941 115 Zant Ins Co 0.04% \$121,006 116 Vigilant Ins Co 0.04% \$121,008 117 Northstone Ins Co 0.04% \$111,500 118 Eastern Alliance Ins Co 0.03% \$111,500 120 Sentry Cas Co 0.03% \$111,500 121 Valley Forge Ins Co 0.03% \$104,949 122		Direct
107		Premiums
108		
100		
110		
111		
112		
113		
114 Wausau Underwriters Ins Co	•	
115		
116		
117 Northstone Ins Co 0.04% \$117,003 118 Diamond Ins Co 0.04% \$117,003 119 Eastern Alliance Ins Co 0.04% \$115,571 120 Sentry Cas Co 0.03% \$110,990 121 Valley Forge Ins Co 0.03% \$108,238 123 Old Republic Gen Ins Corp 0.03% \$102,156 124 Berkley Nat Ins Co 0.03% \$102,156 125 Memic Ind Co 0.03% \$98,933 126 Westfield Nat Ins Co 0.03% \$98,933 127 United States Fire Ins Co 0.03% \$90,679 128 Accident Fund Ins Co of Amer 0.03% \$87,449 130 XL Specialty Ins Co 0.03% \$87,449 131 Everest Nat Ins Co 0.02% \$65,902 132 Vanliner Ins Co 0.02% \$69,002 133 Lumbermens Underwriting Alliance 0.02% \$65,535 135 Safety First Ins Co 0.02% \$65,535 136		
118 Diamond Ins Co 0.04% \$117,003 119 Eastern Alliance Ins Co 0.04% \$115,571 120 Sentry Cas Co 0.03% \$111,500 121 Valley Forge Ins Co 0.03% \$108,238 122 Sparta Ins Co 0.03% \$104,939 124 Berkley Natl Ins Co 0.03% \$98,933 125 Memic Ind Co 0.03% \$98,933 126 Westfield Natl Ins Co 0.03% \$94,851 127 United States Fire Ins Co 0.03% \$90,679 128 Accident Fund Ins Co of Amer 0.03% \$90,679 129 XL Ins Amer Inc 0.03% \$87,419 130 XL Specialty Ins Co 0.03% \$87,131 131 Everest Natl Ins Co 0.02% \$75,266 132 Vanliner Ins Co 0.02% \$69,902 133 Lumbermens Underwiting Alliance 0.02% \$65,535 135 Safety First Ins Co 0.02% \$65,535 136	<u> </u>	
119		
120		
121		
122 Sparta Ins Co		
123		
124 Berkley Natl Ins Co 0.03% \$102,156 125 Memic Ind Co 0.03% \$98,933 126 Westfield Natl Ins Co 0.03% \$94,851 127 United States Fire Ins Co 0.03% \$90,679 128 Accident Fund Ins Co of Amer 0.03% \$90,645 129 XL Ins Amer Inc 0.03% \$87,131 130 XL Specialty Ins Co 0.03% \$87,131 131 Everest Natl Ins Co 0.02% \$75,266 132 Vanliner Ins Co 0.02% \$69,002 133 Lumbermens Underwriting Alliance 0.02% \$69,002 134 HDI Gerling Amer Ins Co 0.02% \$65,535 135 Safety First Ins Co 0.02% \$65,227 136 BITCO Natl Ins Co 0.02% \$62,225 137 Nova Cas Co 0.02% \$56,135 138 Foremost Prop & Cas Ins Co 0.02% \$55,135 140 Stonington Ins Co 0.02% \$55,155 140		
125 Memic Ind Co 0.03% \$98,933 126 Westfield Natl Ins Co 0.03% \$94,851 127 United States Fire Ins Co 0.03% \$90,679 128 Accident Fund Ins Co of Amer 0.03% \$87,449 129 XL Ins Amer Inc 0.03% \$87,449 130 XL Specialty Ins Co 0.03% \$87,131 131 Everest Natl Ins Co 0.02% \$69,902 132 Vanliner Ins Co 0.02% \$69,902 133 Lumbermens Underwriting Alliance 0.02% \$65,535 134 HDI Gerling Amer Ins Co 0.02% \$65,535 135 Safety First Ins Co 0.02% \$65,253 136 BITCO Natl Ins Co 0.02% \$65,253 137 Nova Cas Co 0.02% \$59,036 138 Foremost Prop & Cas Ins Co 0.02% \$56,135 139 Zenith Ins Co 0.02% \$55,155 140 Stonington Ins Co 0.02% \$53,163 142		
126 Westfield Natt Ins Co		
127 United States Fire Ins Co 0.03% \$90,679 128 Accident Fund Ins Co of Amer 0.03% \$90,645 129 XL Ins Amer Inc 0.03% \$87,449 130 XL Specialty Ins Co 0.03% \$87,131 131 Everest Natl Ins Co 0.02% \$69,902 132 Vanliner Ins Co 0.02% \$69,902 133 Lumbermens Underwriting Alliance 0.02% \$69,004 134 HDI Gerling Amer Ins Co 0.02% \$65,535 135 Safety First Ins Co 0.02% \$65,237 136 BITCO Natl Ins Co 0.02% \$62,225 137 Nova Cas Co 0.02% \$56,335 138 Foremost Prop & Cas Ins Co 0.02% \$55,135 139 Zenith Ins Co 0.02% \$55,135 140 Stonington Ins Co 0.02% \$55,135 142 Foremost Ins Co Grand Rapids MI 0.02% \$53,163 142 Foremost Ins Co Grand Rapids MI 0.02% \$44,210 <tr< td=""><td></td><td></td></tr<>		
128 Accident Fund Ins Co of Amer 0.03% \$90,645 129 XL Ins Amer Inc 0.03% \$87,449 130 XL Specialty Ins Co 0.03% \$87,131 131 Everest Natl Ins Co 0.02% \$59,002 132 Vanliner Ins Co 0.02% \$69,002 133 Lumbermens Underwriting Alliance 0.02% \$69,004 134 HDI Gerling Amer Ins Co 0.02% \$65,535 135 Safety First Ins Co 0.02% \$63,227 136 BITCO Natl Ins Co 0.02% \$62,225 137 Nova Cas Co 0.02% \$55,036 138 Foremost Prop & Cas Ins Co 0.02% \$55,135 139 Zenith Ins Co 0.02% \$55,550 140 Stonington Ins Co 0.02% \$55,550 140 Stonington Ins Co 0.02% \$53,163 141 Penmost Ins Co Grand Rapids MI 0.02% \$53,163 142 Foremost Ins Co Grand Rapids MI 0.02% \$44,211		
129 XL Ins Amer Inc 0.03% \$87,449 130 XL Specialty Ins Co 0.03% \$87,131 131 Everest Natl Ins Co 0.02% \$75,266 132 Vanliner Ins Co 0.02% \$69,902 133 Lumbermens Underwriting Alliance 0.02% \$69,004 134 HDI Gerling Amer Ins Co 0.02% \$65,535 135 Safety First Ins Co 0.02% \$62,625 137 Nova Cas Co 0.02% \$59,036 138 Foremost Prop & Cas Ins Co 0.02% \$56,135 139 Zenith Ins Co 0.02% \$55,550 140 Stonington Ins Co 0.02% \$53,181 141 Pennsylvania Natl Mut Cas Ins Co 0.02% \$53,163 142 Foremost Ins Co Grand Rapids MI 0.02% \$51,637 143 Massachusetts Bay Ins Co 0.02% \$48,731 145 Electric Ins Co 0.02% \$48,731 145 Electric Ins Co 0.01% \$48,217 1		
130 XL Specialty Ins Co 0.03% \$87,131 131 Everest Natl Ins Co 0.02% \$75,266 132 Vanliner Ins Co 0.02% \$69,902 133 Lumbermens Underwriting Alliance 0.02% \$69,004 134 HDI Gerling Amer Ins Co 0.02% \$65,535 135 Safety First Ins Co 0.02% \$63,227 136 BITCO Natl Ins Co 0.02% \$62,625 137 Nova Cas Co 0.02% \$59,036 138 Foremost Prop & Cas Ins Co 0.02% \$55,135 139 Zenith Ins Co 0.02% \$55,135 140 Stonington Ins Co 0.02% \$55,150 140 Stonington Ins Co 0.02% \$53,181 141 Pennsylvania Natl Mut Cas Ins Co 0.02% \$53,181 142 Foremost Ins Co Grand Rapids MI 0.02% \$49,320 144 Atlantic Specialty Ins Co 0.02% \$48,731 145 Electric Ins Co 0.02% \$48,731		
131 Everest Natl Ins Co 0.02% \$75,266 132 Vanliner Ins Co 0.02% \$69,902 133 Lumbermens Underwriting Alliance 0.02% \$69,004 134 HDI Gerling Amer Ins Co 0.02% \$65,535 135 Safety First Ins Co 0.02% \$63,227 136 BITCO Natl Ins Co 0.02% \$52,625 137 Nova Cas Co 0.02% \$55,036 138 Foremost Prop & Cas Ins Co 0.02% \$55,135 139 Zenith Ins Co 0.02% \$55,135 140 Stonington Ins Co 0.02% \$55,135 140 Stonington Ins Co 0.02% \$53,181 141 Pennsylvania Natl Mut Cas Ins Co 0.02% \$53,163 142 Foremost Ins Co Grand Rapids MI 0.02% \$51,637 143 Massachusetts Bay Ins Co 0.02% \$49,320 144 Atlantic Specialty Ins Co 0.02% \$48,731 145 Electric Ins Co 0.01% \$41,193		
132 Vanliner Ins Co 0.02% \$69,902 133 Lumbermens Underwriting Alliance 0.02% \$69,004 134 HDI Gerling Amer Ins Co 0.02% \$65,535 135 Safety First Ins Co 0.02% \$63,227 136 BITCO Natl Ins Co 0.02% \$52,625 137 Nova Cas Co 0.02% \$59,036 138 Foremost Prop & Cas Ins Co 0.02% \$55,135 139 Zenith Ins Co 0.02% \$55,550 140 Stonington Ins Co 0.02% \$53,181 141 Pennsylvania Natl Mut Cas Ins Co 0.02% \$53,163 142 Foremost Ins Co Grand Rapids MI 0.02% \$51,637 143 Massachusetts Bay Ins Co 0.02% \$49,320 144 Atlantic Specialty Ins Co 0.02% \$48,731 145 Electric Ins Co 0.01% \$48,217 146 American Alt Ins Corp 0.01% \$41,193 148 Companion Commercial Ins Co 0.01% \$40,318		
133 Lumbermens Underwriting Alliance 0.02% \$69,004 134 HDI Gerling Amer Ins Co 0.02% \$65,535 135 Safety First Ins Co 0.02% \$63,227 136 BITCO Natl Ins Co 0.02% \$52,225 137 Nova Cas Co 0.02% \$59,036 138 Foremost Prop & Cas Ins Co 0.02% \$55,135 139 Zenith Ins Co 0.02% \$55,550 140 Stonington Ins Co 0.02% \$53,181 141 Pennsylvania Natl Mut Cas Ins Co 0.02% \$53,163 142 Foremost Ins Co Grand Rapids MI 0.02% \$51,637 143 Massachusetts Bay Ins Co 0.02% \$49,320 144 Atlantic Specialty Ins Co 0.02% \$48,731 145 Electric Ins Co 0.01% \$48,217 146 American Alt Ins Corp 0.01% \$45,274 147 ACIG Ins Co 0.01% \$34,1193 148 Companion Commercial Ins Co 0.01% \$33,09		
134		
135 Safety First Ins Co 0.02% \$63,227 136 BITCO Natl Ins Co 0.02% \$62,625 137 Nova Cas Co 0.02% \$59,036 138 Foremost Prop & Cas Ins Co 0.02% \$56,135 139 Zenith Ins Co 0.02% \$55,550 140 Stonington Ins Co 0.02% \$53,181 141 Pennsylvania Natl Mut Cas Ins Co 0.02% \$53,163 142 Foremost Ins Co Grand Rapids MI 0.02% \$51,637 143 Massachusetts Bay Ins Co 0.02% \$49,320 144 Atlantic Specialty Ins Co 0.02% \$48,731 145 Electric Ins Co 0.01% \$48,217 146 American Alt Ins Corp 0.01% \$45,274 147 ACIG Ins Co 0.01% \$41,193 148 Companion Commercial Ins Co 0.01% \$40,318 149 United WI Ins Co 0.01% \$33,692 151 Firemens Ins Co Of Washington DC 0.01% \$35,598		
136 BITCO Natl Ins Co 0.02% \$62,625 137 Nova Cas Co 0.02% \$59,036 138 Foremost Prop & Cas Ins Co 0.02% \$56,135 139 Zenith Ins Co 0.02% \$55,550 140 Stonington Ins Co 0.02% \$53,181 141 Pennsylvania Natl Mut Cas Ins Co 0.02% \$53,163 142 Foremost Ins Co Grand Rapids MI 0.02% \$51,637 143 Massachusetts Bay Ins Co 0.02% \$49,320 144 Atlantic Specialty Ins Co 0.02% \$48,731 145 Electric Ins Co 0.01% \$48,217 146 American Alt Ins Corp 0.01% \$45,274 147 ACIG Ins Co 0.01% \$41,193 148 Companion Commercial Ins Co 0.01% \$33,309 150 New York Marine & Gen Ins Co 0.01% \$33,692 151 Firemens Ins Co Of Washington DC 0.01% \$35,598 153 Foremost Signature Ins Co 0.01% \$33,776		
137 Nova Cas Co 0.02% \$59,036 138 Foremost Prop & Cas Ins Co 0.02% \$56,135 139 Zenith Ins Co 0.02% \$55,550 140 Stonington Ins Co 0.02% \$53,163 141 Pennsylvania Natl Mut Cas Ins Co 0.02% \$53,163 142 Foremost Ins Co Grand Rapids MI 0.02% \$51,637 143 Massachusetts Bay Ins Co 0.02% \$49,320 144 Atlantic Specialty Ins Co 0.02% \$48,731 145 Electric Ins Co 0.01% \$48,217 146 American Alt Ins Corp 0.01% \$45,274 147 ACIG Ins Co 0.01% \$41,133 148 Companion Commercial Ins Co 0.01% \$40,318 149 United WI Ins Co 0.01% \$33,309 150 New York Marine & Gen Ins Co 0.01% \$35,970 152 Hanover Ins Co 0.01% \$35,970 153 Foremost Signature Ins Co 0.01% \$33,018		
138 Foremost Prop & Cas Ins Co 0.02% \$55,135 139 Zenith Ins Co 0.02% \$55,550 140 Stonington Ins Co 0.02% \$53,181 141 Pennsylvania Natl Mut Cas Ins Co 0.02% \$53,163 142 Foremost Ins Co Grand Rapids MI 0.02% \$51,637 143 Massachusetts Bay Ins Co 0.02% \$49,320 144 Atlantic Specialty Ins Co 0.02% \$48,731 145 Electric Ins Co 0.01% \$48,217 146 American Alt Ins Corp 0.01% \$45,274 147 ACIG Ins Co 0.01% \$41,193 148 Companion Commercial Ins Co 0.01% \$40,318 149 United WI Ins Co 0.01% \$33,09 150 New York Marine & Gen Ins Co 0.01% \$37,692 151 Firemens Ins Co Of Washington DC 0.01% \$35,970 152 Hanover Ins Co 0.01% \$33,776 154 Cherokee Ins Co 0.01% \$33,018		
139 Zenith Ins Co 0.02% \$55,550 140 Stonington Ins Co 0.02% \$53,181 141 Pennsylvania Natl Mut Cas Ins Co 0.02% \$53,163 142 Foremost Ins Co Grand Rapids MI 0.02% \$51,637 143 Massachusetts Bay Ins Co 0.02% \$49,320 144 Atlantic Specialty Ins Co 0.02% \$48,731 145 Electric Ins Co 0.01% \$48,217 146 American Alt Ins Corp 0.01% \$45,274 147 ACIG Ins Co 0.01% \$41,193 148 Companion Commercial Ins Co 0.01% \$40,318 149 United WI Ins Co 0.01% \$33,309 150 New York Marine & Gen Ins Co 0.01% \$37,692 151 Firemens Ins Co Of Washington DC 0.01% \$35,998 153 Foremost Signature Ins Co 0.01% \$33,776 154 Cherokee Ins Co 0.01% \$33,018 155 Tokio Marine Amer Ins Co 0.01% \$29,498		
140 Stonington Ins Co 0.02% \$53,181 141 Pennsylvania Natl Mut Cas Ins Co 0.02% \$53,163 142 Foremost Ins Co Grand Rapids MI 0.02% \$51,637 143 Massachusetts Bay Ins Co 0.02% \$49,320 144 Atlantic Specialty Ins Co 0.02% \$48,731 145 Electric Ins Co 0.01% \$48,217 146 American Alt Ins Corp 0.01% \$45,274 147 ACIG Ins Co 0.01% \$41,193 148 Companion Commercial Ins Co 0.01% \$40,318 149 United WI Ins Co 0.01% \$38,309 150 New York Marine & Gen Ins Co 0.01% \$37,692 151 Firemens Ins Co Of Washington DC 0.01% \$35,970 152 Hanover Ins Co 0.01% \$35,598 153 Foremost Signature Ins Co 0.01% \$33,018 155 Tokio Marine Amer Ins Co 0.01% \$29,983 156 Mitsui Sumitomo Ins Co of Amer 0.01% \$29,449 157 Pharmacists Mut Ins Co 0.01% <		
141 Pennsylvania Natl Mut Cas Ins Co 0.02% \$53,163 142 Foremost Ins Co Grand Rapids MI 0.02% \$51,637 143 Massachusetts Bay Ins Co 0.02% \$49,320 144 Atlantic Specialty Ins Co 0.02% \$48,731 145 Electric Ins Co 0.01% \$48,217 146 American Alt Ins Corp 0.01% \$45,274 147 ACIG Ins Co 0.01% \$41,193 148 Companion Commercial Ins Co 0.01% \$40,318 149 United WI Ins Co 0.01% \$38,309 150 New York Marine & Gen Ins Co 0.01% \$37,692 151 Firemens Ins Co Of Washington DC 0.01% \$35,970 152 Hanover Ins Co 0.01% \$33,776 154 Cherokee Ins Co 0.01% \$33,018 155 Tokio Marine Amer Ins Co 0.01% \$29,983 156 Mitsui Sumitomo Ins Co of Amer 0.01% \$29,449 157 Pharmacists Mut Ins Co 0.01% \$28,722 158 Castlepoint Natl Ins Co 0.01% \$		
142 Foremost Ins Co Grand Rapids MI 0.02% \$51,637 143 Massachusetts Bay Ins Co 0.02% \$49,320 144 Atlantic Specialty Ins Co 0.02% \$48,731 145 Electric Ins Co 0.01% \$48,217 146 American Alt Ins Corp 0.01% \$45,274 147 ACIG Ins Co 0.01% \$41,193 148 Companion Commercial Ins Co 0.01% \$40,318 149 United WI Ins Co 0.01% \$38,309 150 New York Marine & Gen Ins Co 0.01% \$37,692 151 Firemens Ins Co Of Washington DC 0.01% \$35,970 152 Hanover Ins Co 0.01% \$33,776 154 Cherokee Ins Co 0.01% \$33,018 155 Tokio Marine Amer Ins Co 0.01% \$29,983 156 Mitsui Sumitomo Ins Co of Amer 0.01% \$29,449 157 Pharmacists Mut Ins Co 0.01% \$28,722 158 Castlepoint Natl Ins Co 0.01% \$28,190		
143 Massachusetts Bay Ins Co 0.02% \$49,320 144 Atlantic Specialty Ins Co 0.02% \$48,731 145 Electric Ins Co 0.01% \$48,217 146 American Alt Ins Corp 0.01% \$45,274 147 ACIG Ins Co 0.01% \$41,193 148 Companion Commercial Ins Co 0.01% \$40,318 149 United WI Ins Co 0.01% \$38,309 150 New York Marine & Gen Ins Co 0.01% \$37,692 151 Firemens Ins Co Of Washington DC 0.01% \$35,970 152 Hanover Ins Co 0.01% \$35,598 153 Foremost Signature Ins Co 0.01% \$33,776 154 Cherokee Ins Co 0.01% \$33,018 155 Tokio Marine Amer Ins Co 0.01% \$29,983 156 Mitsui Sumitomo Ins Co of Amer 0.01% \$29,449 157 Pharmacists Mut Ins Co 0.01% \$28,722 158 Castlepoint Natl Ins Co 0.01% \$28,190	•	
144 Atlantic Specialty Ins Co 0.02% \$48,731 145 Electric Ins Co 0.01% \$48,217 146 American Alt Ins Corp 0.01% \$45,274 147 ACIG Ins Co 0.01% \$41,193 148 Companion Commercial Ins Co 0.01% \$40,318 149 United WI Ins Co 0.01% \$38,309 150 New York Marine & Gen Ins Co 0.01% \$37,692 151 Firemens Ins Co Of Washington DC 0.01% \$35,970 152 Hanover Ins Co 0.01% \$33,776 153 Foremost Signature Ins Co 0.01% \$33,776 154 Cherokee Ins Co 0.01% \$33,018 155 Tokio Marine Amer Ins Co 0.01% \$29,983 156 Mitsui Sumitomo Ins Co of Amer 0.01% \$29,449 157 Pharmacists Mut Ins Co 0.01% \$28,722 158 Castlepoint Natl Ins Co 0.01% \$28,722		
145 Electric Ins Co 0.01% \$48,217 146 American Alt Ins Corp 0.01% \$45,274 147 ACIG Ins Co 0.01% \$41,193 148 Companion Commercial Ins Co 0.01% \$40,318 149 United WI Ins Co 0.01% \$38,309 150 New York Marine & Gen Ins Co 0.01% \$37,692 151 Firemens Ins Co Of Washington DC 0.01% \$35,970 152 Hanover Ins Co 0.01% \$35,598 153 Foremost Signature Ins Co 0.01% \$33,776 154 Cherokee Ins Co 0.01% \$33,018 155 Tokio Marine Amer Ins Co 0.01% \$29,983 156 Mitsui Sumitomo Ins Co of Amer 0.01% \$29,449 157 Pharmacists Mut Ins Co 0.01% \$28,722 158 Castlepoint Natl Ins Co 0.01% \$28,190	· · · · · · · · · · · · · · · · · · ·	
146 American Alt Ins Corp 0.01% \$45,274 147 ACIG Ins Co 0.01% \$41,193 148 Companion Commercial Ins Co 0.01% \$40,318 149 United WI Ins Co 0.01% \$38,309 150 New York Marine & Gen Ins Co 0.01% \$37,692 151 Firemens Ins Co Of Washington DC 0.01% \$35,970 152 Hanover Ins Co 0.01% \$33,776 153 Foremost Signature Ins Co 0.01% \$33,776 154 Cherokee Ins Co 0.01% \$33,018 155 Tokio Marine Amer Ins Co 0.01% \$29,983 156 Mitsui Sumitomo Ins Co of Amer 0.01% \$29,449 157 Pharmacists Mut Ins Co 0.01% \$28,722 158 Castlepoint Natl Ins Co 0.01% \$28,190		
147 ACIG Ins Co 0.01% \$41,193 148 Companion Commercial Ins Co 0.01% \$40,318 149 United WI Ins Co 0.01% \$38,309 150 New York Marine & Gen Ins Co 0.01% \$37,692 151 Firemens Ins Co Of Washington DC 0.01% \$35,970 152 Hanover Ins Co 0.01% \$35,598 153 Foremost Signature Ins Co 0.01% \$33,776 154 Cherokee Ins Co 0.01% \$33,018 155 Tokio Marine Amer Ins Co 0.01% \$29,983 156 Mitsui Sumitomo Ins Co of Amer 0.01% \$29,449 157 Pharmacists Mut Ins Co 0.01% \$28,722 158 Castlepoint Natl Ins Co 0.01% \$28,190		
148 Companion Commercial Ins Co 0.01% \$40,318 149 United WI Ins Co 0.01% \$38,309 150 New York Marine & Gen Ins Co 0.01% \$37,692 151 Firemens Ins Co Of Washington DC 0.01% \$35,970 152 Hanover Ins Co 0.01% \$35,598 153 Foremost Signature Ins Co 0.01% \$33,776 154 Cherokee Ins Co 0.01% \$33,018 155 Tokio Marine Amer Ins Co 0.01% \$29,983 156 Mitsui Sumitomo Ins Co of Amer 0.01% \$29,449 157 Pharmacists Mut Ins Co 0.01% \$28,722 158 Castlepoint Natl Ins Co 0.01% \$28,190		
149 United WI Ins Co 0.01% \$38,309 150 New York Marine & Gen Ins Co 0.01% \$37,692 151 Firemens Ins Co Of Washington DC 0.01% \$35,970 152 Hanover Ins Co 0.01% \$35,598 153 Foremost Signature Ins Co 0.01% \$33,776 154 Cherokee Ins Co 0.01% \$33,018 155 Tokio Marine Amer Ins Co 0.01% \$29,983 156 Mitsui Sumitomo Ins Co of Amer 0.01% \$29,449 157 Pharmacists Mut Ins Co 0.01% \$28,722 158 Castlepoint Natl Ins Co 0.01% \$28,190		
150 New York Marine & Gen Ins Co 0.01% \$37,692 151 Firemens Ins Co Of Washington DC 0.01% \$35,970 152 Hanover Ins Co 0.01% \$35,598 153 Foremost Signature Ins Co 0.01% \$33,776 154 Cherokee Ins Co 0.01% \$33,018 155 Tokio Marine Amer Ins Co 0.01% \$29,983 156 Mitsui Sumitomo Ins Co of Amer 0.01% \$29,449 157 Pharmacists Mut Ins Co 0.01% \$28,722 158 Castlepoint Natl Ins Co 0.01% \$28,190		
151 Firemens Ins Co Of Washington DC 0.01% \$35,970 152 Hanover Ins Co 0.01% \$35,598 153 Foremost Signature Ins Co 0.01% \$33,776 154 Cherokee Ins Co 0.01% \$33,018 155 Tokio Marine Amer Ins Co 0.01% \$29,983 156 Mitsui Sumitomo Ins Co of Amer 0.01% \$29,449 157 Pharmacists Mut Ins Co 0.01% \$28,722 158 Castlepoint Natl Ins Co 0.01% \$28,190		
152 Hanover Ins Co 0.01% \$35,598 153 Foremost Signature Ins Co 0.01% \$33,776 154 Cherokee Ins Co 0.01% \$33,018 155 Tokio Marine Amer Ins Co 0.01% \$29,983 156 Mitsui Sumitomo Ins Co of Amer 0.01% \$29,449 157 Pharmacists Mut Ins Co 0.01% \$28,722 158 Castlepoint Natl Ins Co 0.01% \$28,190		
153 Foremost Signature Ins Co 0.01% \$33,776 154 Cherokee Ins Co 0.01% \$33,018 155 Tokio Marine Amer Ins Co 0.01% \$29,983 156 Mitsui Sumitomo Ins Co of Amer 0.01% \$29,449 157 Pharmacists Mut Ins Co 0.01% \$28,722 158 Castlepoint Natl Ins Co 0.01% \$28,190	<u> </u>	
154 Cherokee Ins Co 0.01% \$33,018 155 Tokio Marine Amer Ins Co 0.01% \$29,983 156 Mitsui Sumitomo Ins Co of Amer 0.01% \$29,449 157 Pharmacists Mut Ins Co 0.01% \$28,722 158 Castlepoint Natl Ins Co 0.01% \$28,190		
155 Tokio Marine Amer Ins Co 0.01% \$29,983 156 Mitsui Sumitomo Ins Co of Amer 0.01% \$29,449 157 Pharmacists Mut Ins Co 0.01% \$28,722 158 Castlepoint Natl Ins Co 0.01% \$28,190	•	
156 Mitsui Sumitomo Ins Co of Amer 0.01% \$29,449 157 Pharmacists Mut Ins Co 0.01% \$28,722 158 Castlepoint Natl Ins Co 0.01% \$28,190		
157 Pharmacists Mut Ins Co 0.01% \$28,722 158 Castlepoint Natl Ins Co 0.01% \$28,190		
158 Castlepoint Natl Ins Co 0.01% \$28,190		
•		
	<u> </u>	

			Direct
		Percent Of	Premiums
Rank	Company Name	Market	Earned
160	Ohio Cas Ins Co	0.01%	\$27,322
161	Carolina Cas Ins Co	0.01%	\$24,090
162	American Modern Home Ins Co	0.01%	\$23,707
163	Frank Winston Crum Ins Co	0.01%	\$21,521
164	Northern Ins Co Of NY	0.01%	\$21,492
165	Tower Ins Co Of NY	0.01%	\$20,965
166	Southern Ins Co	0.01%	\$20,277
167	Eastern Advantage Assur Co	0.01%	\$19,260
168	Farmland Mut Ins Co	0.01%	\$19,035
169	North River Ins Co	0.01%	\$18,724
170	Ohio Security Ins Co	0.01%	\$18,330
171	Greenwich Ins Co	0.01%	\$18,254
172	West Amer Ins Co	0.01%	\$17,109
173	Assurance Co Of Amer	0.00%	\$15,947
174	Transguard Ins Co Of Amer Inc	0.00%	\$15,457
175	Continental Ins Co	0.00%	\$15,108
176	Great Northern Ins Co	0.00%	\$14,993
170	Employers Mut Cas Co	0.00%	\$12,957
178	National Cas Co	0.00%	\$9,181
178	Bankers Standard Ins Co	0.00%	\$9,055
180	Atlantic States Ins Co	0.00%	\$9,033 \$8,877
181	Tower Natl Ins Co	0.00%	
182	Firemans Fund Ins Co	0.00%	\$8,683
			\$8,498
183	Hanover Amer Ins Co	0.00%	\$7,888
184	Wausau Business Ins Co	0.00%	\$7,319 \$7,257
185	Midwest Employers Cas Co	0.00%	\$7,257
186	American Fire & Cas Co	0.00%	\$6,671
187	Ace Fire Underwriters Ins Co	0.00%	\$6,573
188	Allmerica Fin Benefit Ins Co	0.00%	\$5,022
189	Utica Mut Ins Co	0.00%	\$4,793
190	Trans Pacific Ins Co	0.00%	\$4,666
191	Pacific Employers Ins Co	0.00%	\$4,509
192	Advantage Workers Comp Ins Co	0.00%	\$4,271
193	Associated Ind Corp	0.00%	\$4,241
194	Gateway Ins Co	0.00%	\$3,995
195	Federated Serv Ins Co	0.00%	\$3,403
196	Insurance Co Of The West	0.00%	\$2,893
197	American Ins Co	0.00%	\$2,563
198	RLI Ins Co	0.00%	\$2,327
199	State Natl Ins Co Inc	0.00%	\$1,992
200	Triumphe Cas Co	0.00%	\$1,948
201	Star Ins Co	0.00%	\$1,559
202	Crum & Forster Ind Co	0.00%	\$1,460
203	Accident Fund Natl Ins Co	0.00%	\$1,274
204	OBI Natl Ins Co	0.00%	\$1,246
205	Peninsula Ind Co	0.00%	\$1,165
206	Harleysville Worcester Ins Co	0.00%	\$1,004
207	General Cas Co Of WI	0.00%	\$905
208	National Surety Corp	0.00%	\$850
209	TNUS Ins Co	0.00%	\$837
210	Chubb Natl Ins Co	0.00%	\$444
211	North Pointe Ins Co	0.00%	\$237
212	Bedivere Ins Co	0.00%	\$209

			Direct
		Percent Of	Premiums
Rank	Company Name	Market	Earned
213	Work First Cas Co	0.00%	\$169
214	Citizens Ins Co Of Amer	0.00%	\$166
215	Regent Ins Co	0.00%	\$138
216	Samsung Fire & Marine Ins Co Ltd	0.00%	\$84
217	Discover Prop & Cas Ins Co	0.00%	\$79
218	Acadia Ins Co	0.00%	\$42
219	OneBeacon Amer Ins Co	0.00%	\$16
220	Fidelity & Guar Ins Underwriters Inc	0.00%	\$9
221	Ace Prop & Cas Ins Co	0.00%	(\$1)
222	Insurance Co of N Amer	0.00%	(\$5)
223	Employers Fire Ins Co	0.00%	(\$42)
224	Illinois Natl Ins Co	0.00%	(\$694)
225	Federated Rural Electric Ins Exch	0.00%	(\$2,001)
226	Great Amer Ins Co	0.00%	(\$2,372)
227	United States Fidelity & Guar Co	0.00%	(\$3,403)
228	SeaBright Ins Co	0.00%	(\$5,409)
229	Maryland Cas Co	0.00%	(\$5,626)
230	American Home Assur Co	0.00%	(\$7,072)
231	Farm Family Cas Ins Co	0.00%	(\$11,449)
232	Fidelity & Guar Ins Co	-0.02%	(\$52,215)
233	Liberty Mut Ins Co	-0.02%	(\$78,442)
	Total for Top 10 Insurers	71.27%	\$231,072,138
	Total for All Other Insurers	28.73%	\$93,166,988
	Total for All Insurers	100.00%	\$324,239,126

Workers' Compensation

Graph Reflects Top 10 Insurers' Percentage of Market



Property Totals

		Percent Of	Direct Premiums
Rank	Company Name	Market	Earned
1	State Farm Mut Auto Ins Co	11.06%	\$302,630,882
2	Erie Ins Prop & Cas Co	9.20%	\$251,721,779
3	BrickStreet Mut Ins Co	5.98%	\$163,678,977
4	Nationwide Mut Ins Co	5.19%	\$141,949,595
5	State Farm Fire & Cas Co	4.62%	\$126,399,360
6	Westfield Ins Co	3.31%	\$90,519,229
7	State Auto Prop & Cas Ins Co	1.92%	\$52,668,257
8	Allstate Prop & Cas Ins Co	1.90%	\$52,043,356
9	Allstate Ins Co	1.81%	\$49,495,390
10	Nationwide Prop & Cas Ins Co	1.40%	\$38,305,298
11	Nationwide Mut Fire Ins Co	1.39%	\$37,951,533
12	Safeco Ins Co Of Amer	1.36%	\$37,276,121
13	GEICO Gen Ins Co	1.28%	\$34,926,026
14	GEICO Ind Co	1.20%	\$32,919,364
15	Progressive Max Ins Co	1.12%	\$30,634,561
16	Nationwide Ins Co Of Amer	1.11%	\$30,363,500
17	Liberty Mut Fire Ins Co	1.05%	\$28,613,969
18	Travelers Prop Cas Co Of Amer	1.03%	\$28,153,285
19	Zurich Amer Ins Co	1.02%	\$27,896,142
20	Progressive Classic Ins Co	1.01%	\$27,690,248
21	United Serv Automobile Assn	0.96%	\$26,238,333
22	West Virginia Mut Ins Co	0.93%	\$25,340,227
23	National Union Fire Ins Co Of Pitts	0.83%	\$22,833,705
24	Farmers Mech Mut Fire Ins Of WV	0.82%	\$22,558,924
25	Continental Cas Co	0.82%	\$22,511,083
26	Cincinnati Ins Co	0.82%	\$22,386,899
27	Ace Amer Ins Co	0.75%	\$20,450,381
28	Motorists Mut Ins Co	0.73%	\$20,109,321
29	Federal Ins Co	0.65%	\$17,730,526
30	Hartford Ins Co Of The Midwest	0.59%	\$16,066,050
31	Trumbull Ins Co	0.58%	\$15,784,509
32	Farm Family Cas Ins Co	0.57%	\$15,544,175
33	Property & Cas Ins Co Of Hartford	0.55%	\$15,116,250
34	Erie Ins Co	0.54%	\$14,819,748
35	USAA Cas Ins Co	0.52%	\$14,165,153
36	American Natl Prop & Cas Co	0.52%	\$14,093,455
37	21st Century Centennial Ins Co	0.51%	\$14,027,587
38	Liberty Mut Ins Co	0.49%	\$13,338,813
39	Travelers Ind Co	0.49%	\$13,272,173
40	National Cas Co	0.47%	\$12,973,704
41	St Paul Fire & Marine Ins Co	0.46%	\$12,587,361
42	Government Employees Ins Co	0.44%	\$12,169,086
43	USAA Gen Ind Co	0.44%	\$12,135,862
44	W Va Ins Co	0.44%	\$12,054,346
45	Travelers Cas & Surety Co Of Amer	0.42%	\$11,442,254
46	American Mining Ins Co	0.41%	\$11,178,999
47	Travelers Cas Ins Co Of Amer	0.41%	\$11,116,811
48	Auto Club Prop Cas Ins Co	0.40%	\$11,061,048
49	Titan Ind Co	0.39%	\$10,688,759
50	Travelers Ind Co Of CT	0.39%	\$10,598,768
51	National Gen Assur Co	0.39%	\$10,582,237
52	American Alt Ins Corp	0.38%	\$10,464,899

			Direct
		Percent Of	Premiums
Rank	Company Name	Market	Earned
53	New Hampshire Ins Co	0.38%	\$10,404,572
54	Allstate Ind Co	0.38%	\$10,394,375
55	Municipal Mut Ins Co	0.37%	\$10,164,573
56	Charter Oak Fire Ins Co	0.35%	\$9,590,645
57 5 0	Horace Mann Ins Co	0.35%	\$9,457,453
58	Liberty Ins Corp	0.34%	\$9,305,801
59	American Bankers Ins Co Of FL	0.33%	\$9,098,502
60	Travelers Ind Co Of Amer	0.33%	\$8,953,726
61	American Modern Home Ins Co	0.33%	\$8,933,622
62	Foremost Ins Co Grand Rapids MI	0.32%	\$8,846,537
63	Farmers & Mechanics Fire & Cas Ins I	0.32%	\$8,690,971
64	Atlantic Specialty Ins Co	0.32%	\$8,651,909
65	United Financial Cas Co	0.31%	\$8,459,928
66	Philadelphia Ind Ins Co	0.31%	\$8,458,800
67	Metropolitan Prop & Cas Ins Co	0.30%	\$8,147,175
68	American Zurich Ins Co	0.28%	\$7,673,796
69 70	Arch Ins Co	0.27%	\$7,340,046
70	Twin City Fire Ins Co	0.27%	\$7,255,883
71	West Virginia Natl Auto Ins Co	0.26%	\$7,194,084
72	LM Gen Ins Co	0.26%	\$7,126,738
73	Factory Mut Ins Co	0.25%	\$6,801,977
74 75	Insurance Co Of The State Of PA	0.25%	\$6,782,948
75 76	Metropolitan Drt Prop & Cas Ins Co	0.25%	\$6,764,709
76	Nationwide Agribusiness Ins Co	0.24%	\$6,471,979
77	Medicus Ins Co	0.24%	\$6,441,461
78 70	Sentry Select Ins Co	0.23%	\$6,261,964
79	Hartford Fire In Co	0.23%	\$6,239,660
80	Great Midwest Ins Co	0.22%	\$6,124,948
81	Phoenix Ins Co	0.22%	\$6,119,363
82	21st Century Pacific Ins Co	0.22%	\$5,976,612
83	Farmers Mut Ins Co	0.22%	\$5,931,736 \$5,737,731
84	Standard Fire Ins Co	0.21%	\$5,737,721 \$5,702,212
85	Encompass Ins Co Of Amer	0.21%	\$5,702,312
86 87	Amguard Ins Co	0.21%	\$5,660,336 \$5,647,634
	Encompass Ind Co	0.21%	\$5,647,634 \$5,524,058
88 89	Peak Prop & Cas Ins Corp	0.20% 0.20%	\$5,524,958 \$5,522,044
90	Commerce & Industry Ins Co	0.20%	
90	Sentinel Ins Co Ltd Garrison Prop & Cas Ins Co		\$5,373,284 \$5,262,867
92	American Guar & Liab Ins	0.19%	\$5,156,901
92	The Cincinnati Ind Co	0.19% 0.19%	
93 94		0.19%	\$5,145,627 \$4,936,449
9 4 95	GEICO Advantage Ins Co American Select Ins Co	0.18%	
95 96	Church Mut Ins Co	0.18%	\$4,814,609 \$4,701,175
96 97			\$4,791,175
98	ALPS Prop & Cas Ins Co	0.17%	\$4,736,841 \$4,556,308
98 99	Rockwood Cas Ins Co	0.17%	\$4,556,398 \$4,516,031
	Imperium Ins Co	0.17%	\$4,516,031
100	State Automobile Mut Ins Co	0.16%	\$4,427,183 \$4,365,751
101 102	Granite State Ins Co Federated Mut Ins Co	0.16% 0.15%	\$4,365,751 \$4,225,525
102		0.15%	\$4,225,525 \$4,205,641
103	Flagship City Ins Co United States Fire Ins Co	0.15%	
104			\$4,183,757 \$4,180,347
103	Brotherhood Mut Ins Co	0.15%	\$4,180,347

			Direct
		Percent Of	Premiums
Rank	Company Name	Market	Earned
106	American Modern Select Ins Co	0.15%	\$4,129,817
107	Cumis Ins Society Inc	0.15%	\$4,085,537
108	National Liab & Fire Ins Co	0.15%	\$4,001,550
109	Hartford Underwriters Ins Co	0.15%	\$3,988,094
110	Mortgage Guar Ins Corp	0.15%	\$3,980,220
111	Hartford Accident & Ind Co	0.15%	\$3,977,277
112	GEICO Choice Ins Co	0.14%	\$3,860,930
113	Encompass Home & Auto Ins Co	0.14%	\$3,709,556
114	Hartford Cas Ins Co	0.13%	\$3,511,863
115	Old Republic Ins Co	0.13%	\$3,504,782
116	Wesco Ins Co	0.13%	\$3,479,535
117	Westport Ins Corp	0.12%	\$3,328,548
118	Great Amer Ins Co	0.12%	\$3,291,001
119	LM Ins Corp	0.12%	\$3,280,156
120	Safe Ins Co	0.12%	\$3,259,916
121	Standard Guar Ins Co	0.12%	\$3,241,684
122	Lexon Ins Co	0.12%	\$3,217,413
123	RSUI Ind Co	0.12%	\$3,168,762
124	Teachers Ins Co	0.12%	\$3,165,751
125	Allstate Vehicle & Prop Ins Co	0.11%	\$3,040,839
126	West Virginia Farmers Mut Ins Assoc	0.11%	\$3,028,887
127	Homesite Ins Co Of The Midwest	0.11%	\$2,981,034
128	GEICO Secure Ins Co	0.11%	\$2,980,160
129	Pan Handle Farmers Mut Ins Co Of WV	0.11%	\$2,955,230
130	Northland Ins Co	0.11%	\$2,947,918
131	Erie Ins Exch	0.10%	\$2,688,644
132	HDI Gerling Amer Ins Co	0.09%	\$2,541,127
133	Fidelity & Deposit Co Of MD	0.09%	\$2,540,605
134	Firstcomp Ins Co	0.09%	\$2,412,636
135	Dairyland Ins Co	0.09%	\$2,363,120
136	QBE Ins Corp	0.09%	\$2,356,050
137	Liberty Ins Underwriters Inc	0.08%	\$2,319,060
138	Dorinco Reins Co	0.08%	\$2,259,751
139	Great Amer Assur Co	0.08%	\$2,225,632
140	Travelers Cas & Surety Co	0.08%	\$2,217,242
141	Cincinnati Cas Co	0.08%	\$2,210,525
142	Starr Ind & Liab Co	0.08%	\$2,182,290
143	Genworth Mortgage Ins Corp	0.08%	\$2,174,606
144	National Amer Ins Co	0.08%	\$2,148,506
145	Vigilant Ins Co	0.08%	\$2,138,496
146	Zurich Amer Ins Co Of IL	0.08%	\$2,124,237
147	Victoria Fire & Cas Co	0.08%	\$2,109,942
148	Horace Mann Prop & Cas Ins Co	0.08%	\$2,106,426
149	Western Surety Co	0.08%	\$2,105,200
150	RLI Ins Co	0.08%	\$2,094,193
151	Westfield Natl Ins Co	0.08%	\$2,069,011
152	Esurance Prop & Cas Ins Co	0.08%	\$2,057,840
153	Foremost Prop & Cas Ins Co	0.07%	\$2,011,317
154	Guideone Mut Ins Co	0.07%	\$1,970,362
155	United Guar Residential Ins Co	0.07%	\$1,948,346
156	American Fire & Cas Co	0.07%	\$1,906,959
157	Markel Ins Co	0.07%	\$1,893,628
-			. ,,-

			Direct
		Percent Of	Premiums
Rank	Company Name	Market	Earned
158	Amica Mut Ins Co	0.07%	\$1,869,773
159	American Safety Cas Ins Co	0.07%	\$1,853,785
160	Ace Prop & Cas Ins Co	0.07%	\$1,821,522
161	Westchester Fire Ins Co	0.06%	\$1,731,637
162	Companion Prop & Cas Ins Co	0.06%	\$1,729,119
163	Indemnity Ins Co Of North Amer	0.06%	\$1,709,302
164	Allianz Global Risks US Ins Co	0.06%	\$1,706,951
165	Radian Guar Inc	0.06%	\$1,651,841
166	Canal Ins Co	0.06%	\$1,647,494
167	Ohio Farmers Ins Co	0.06%	\$1,630,114
168	XL Specialty Ins Co	0.06%	\$1,580,083
169	Argonaut Ins Co	0.06%	\$1,578,131
170	Great Northern Ins Co	0.06%	\$1,569,005
171	American Cas Co Of Reading PA	0.06%	\$1,556,189
172	XL Ins Amer Inc	0.06%	\$1,552,425
173	Guideone Specialty Mut Ins Co	0.06%	\$1,536,943
174	American Security Ins Co	0.06%	\$1,514,343
175	Hanover Ins Co	0.06%	\$1,507,173
176	Aegis Security Ins Co	0.05%	\$1,448,689
177	Catlin Ins Co	0.05%	\$1,413,278
178	Wright Natl Flood Ins Co	0.05%	\$1,403,763
179	Medical Protective Co	0.05%	\$1,373,368
180	Rural Comm Ins Co	0.05%	\$1,372,352
181	Heritage Ind Co	0.05%	\$1,369,978
182	Ohio Security Ins Co	0.05%	\$1,345,780
183	Empire Fire & Marine Ins Co	0.05%	\$1,336,701
184	Caterpillar Ins Co	0.05%	\$1,322,045
185	General Ins Co Of Amer	0.05%	\$1,319,774
186	Universal Underwriters Ins Co	0.05%	\$1,295,950
187	Greenwich Ins Co	0.05%	\$1,283,038
188	Great Amer Alliance Ins Co	0.05%	\$1,262,381
189	Pennsylvania Lumbermens Mut Ins	0.05%	\$1,258,740
190	State Natl Ins Co Inc	0.05%	\$1,250,358
191	AIG Prop Cas Co	0.05%	\$1,248,678
192	Berkshire Hathaway Homestate Ins Co	0.04%	\$1,227,824
193	Sompo Japan Ins Co of Amer	0.04%	\$1,197,203
194	First Liberty Ins Corp AGCS Marine Ins Co	0.04%	\$1,179,637
195		0.04%	\$1,178,308
196	Essentia Ins Co	0.04%	\$1,162,087
197	Everest Natl Ins Co	0.04%	\$1,161,774
198	Nova Cas Co Rider Ins Co	0.04%	\$1,155,885
199		0.04%	\$1,133,354
200	Navigators Ins Co	0.04%	\$1,125,114
201	Tokio Marine Amer Ins Co	0.04%	\$1,111,091
202	St Paul Mercury Ins Co	0.04%	\$1,094,873
203	American States Ins Co	0.04%	\$1,089,390
204	American Automobile Ins Co	0.04%	\$1,087,501
205	Axis Ins Co	0.04%	\$1,080,879
206	ProAssurance Ind Co Inc	0.04%	\$1,061,891
207 208	Safety Natl Cas Corp Seneca Ins Co Inc	0.04%	\$1,054,612 \$1,047,063
208	Pennsylvania Manufacturers Assoc Ins	0.04% 0.04%	\$1,047,063 \$1,034,756
210	· · · · · · · · · · · · · · · · · · ·		\$1,034,756 \$1,020,547
Z1U	Jefferson Ins Co	0.04%	\$1,029,547

			Direct
		Percent Of	Premiums
Rank	Company Name	Market	Earned
211	PMI Mortgage Ins Co	0.04%	\$1,026,934
212	Ohio Cas Ins Co	0.04%	\$1,019,821
213	BITCO Gen Ins Corp	0.04%	\$1,014,325
214	Praetorian Ins Co	0.04%	\$981,839
215	Employers Ins of Wausau	0.04%	\$963,750
216	General Star Natl Ins Co	0.03%	\$954,196
217	Lititz Mut Ins Co	0.03%	\$944,752
218	Technology Ins Co Inc	0.03%	\$942,329
219	American Road Ins Co	0.03% 0.03%	\$942,279
220 221	Great Amer Ins Co of NY		\$918,295
222	Aspen Amer Ins Co CSAA Gen Ins Co	0.03% 0.03%	\$912,775 \$001,442
223	Generali Us Branch	0.03%	\$901,442 \$871,571
224	Capson Physicians Ins Co	0.03%	\$865,045
225	Peninsula Ins Co	0.03%	\$853,854
226	North Pointe Ins Co	0.03%	\$818,903
227	Transamerica Cas Ins Co	0.03%	\$815,901
228	Republic Mortgage Ins Co	0.03%	\$811,991
229	Illinois Natl Ins Co	0.03%	\$803,440
230	Permanent Gen Assur Corp	0.03%	\$802,007
231	Continental Ins Co	0.03%	\$793,964
232	US Specialty Ins Co	0.03%	\$782,401
233	National Fire Ins Co Of Hartford	0.03%	\$777,096
234	First Surety Corp	0.03%	\$769,401
235	Triton Ins Co	0.03%	\$756,630
236	International Fidelity Ins Co	0.03%	\$754,123
237	Plaza Ins Co	0.03%	\$746,921
238	Ohio Ind Co	0.03%	\$726,854
239	UPMC HIth Benefits Inc	0.03%	\$722,638
240	Farmington Cas Co	0.03%	\$707,687
241	Selective Ins Co Of The Southeast	0.03%	\$684,335
242	Guarantee Ins Co	0.02%	\$683,748
243	AXA Ins Co	0.02%	\$681,858
244	Hudson Ins Co	0.02%	\$675,930
245	First Colonial Ins Co	0.02%	\$662,683
246	Scottsdale Ind Co	0.02%	\$661,562
247	Motors Ins Corp	0.02%	\$652,061
248	Pennsylvania Manufacturers Ind Co	0.02%	\$641,633
249	Great Divide Ins Co	0.02%	\$636,097
250	Southern States Ins Exch	0.02%	\$627,962
251	Doctors Co An InterIns Exch	0.02%	\$622,948
252	American Natl Gen Ins Co	0.02%	\$618,357
253	White Pine Ins Co	0.02%	\$611,877
254	Valley Forge Ins Co	0.02%	\$605,901
255	Continental Ind Co	0.02%	\$604,481
256	Starnet Ins Co	0.02%	\$600,348
257	Federated Serv Ins Co	0.02%	\$599,533
258	Foremost Signature Ins Co	0.02%	\$597,378
259	Argonaut Midwest Ins Co	0.02%	\$590,787
260	Sparta Ins Co	0.02%	\$583,607
261	Summitpoint Ins Co	0.02%	\$579,319
262	Norguard Ins Co	0.02%	\$557,631
263	AIG Assur Co	0.02%	\$553,135

			Direct
_		Percent Of	Premiums
Rank	Company Name	Market	Earned
264	Podiatry Ins Co Of Amer	0.02%	\$551,564
265	Euler Hermes N Amer Ins Co	0.02%	\$551,515
266	Assured Guar Municipal Corp	0.02%	\$550,296
267	BCS Ins Co	0.02%	\$544,199
268	Coface N Amer Ins Co	0.02%	\$538,967
269	Economy Premier Assur Co	0.02%	\$527,447
270	Transportation Ins Co	0.02%	\$519,173
271	Essent Guar Inc	0.02%	\$509,603
272	American Interstate Ins Co	0.02%	\$502,877
273	Erie Ins Co Of NY	0.02%	\$495,874
274	Pinnaclepoint Ins Co	0.02%	\$491,500
275	Security Natl Ins Co	0.02%	\$486,850
276	Ambac Assur Corp	0.02%	\$483,805
277	Allied World Specialty Ins Co	0.02%	\$477,579
278	North River Ins Co	0.02%	\$474,979
279	Continental Western Ins Co	0.02%	\$459,281
280	Metropolitan Cas Ins Co	0.02%	\$456,815
281	Torus Natl Ins Co	0.02%	\$454,181
282	Protective Ins Co	0.02%	\$453,797
283	National Public Finance Guar Corp	0.02%	\$453,125
284	American Ins Co	0.02%	\$451,485
285	Yosemite Ins Co	0.02%	\$450,082
286	Alterra Amer Ins Co	0.02%	\$430,273
287	St Paul Guardian Ins Co	0.02%	\$422,741
288	CSAA Fire & Cas Ins Co	0.02%	\$421,546
289	Universal Underwriters Of TX Ins	0.02%	\$419,497
290	Hartford Steam Boil Inspec & Ins Co	0.02%	\$415,259
291	United States Surety Co	0.01%	\$409,526
292	Lumbermens Underwriting Alliance	0.01%	\$408,173
293	Gray Ins Co	0.01%	\$406,211
294	Associated Ind Corp	0.01%	\$404,853
295	Mitsui Sumitomo Ins USA Inc	0.01%	\$402,786
296	Mitsui Sumitomo Ins Co of Amer	0.01%	\$397,338
297	Fair Amer Ins & Reins Co	0.01%	\$394,296
298	Markel Amer Ins Co	0.01%	\$391,595
299	California Cas Ind Exch	0.01%	\$386,870
300	MBIA Ins Corp	0.01%	\$386,779
301	American Economy Ins Co	0.01%	\$384,688
302	Pennsylvania Natl Mut Cas Ins Co	0.01%	\$372,761
303	Dealers Assur Co	0.01%	\$369,530
304	Beazley Ins Co Inc	0.01%	\$365,054
305	West Amer Ins Co	0.01%	\$364,838
306	American Family Home Ins Co	0.01%	\$362,986
307	Sentry Ins A Mut Co	0.01%	\$357,740
308	Manufacturers Alliance Ins Co	0.01%	\$354,228
309	Chubb Ind Ins Co	0.01%	\$347,275
310	Virginia Surety Co Inc	0.01%	\$344,999
311	Affiliated Fm Ins Co	0.01%	\$343,540
312	Firemans Fund Ins Co	0.01%	\$341,907
313	Gateway Ins Co	0.01%	\$340,772
314	Great West Cas Co	0.01%	\$337,179
315	First Natl Ins Co Of Amer	0.01%	\$325,557
316	Wausau Underwriters Ins Co	0.01%	\$323,608

			Direct
		Percent Of	Premiums
Rank	Company Name	Market	Earned
317	Stillwater Ins Co	0.01%	\$322,443
318	Occidental Fire & Cas Co Of NC	0.01%	\$316,545
319	Pacific Ind Co	0.01%	\$314,802
320	NCMIC Ins Co	0.01%	\$314,398
321	Merchants Bonding Co a Mut	0.01%	\$313,984
322	New York Marine & Gen Ins Co	0.01%	\$312,404
323	Inland Mut Ins Co	0.01%	\$311,513
324	National Interstate Ins Co	0.01%	\$309,821
325	Stratford Ins Co	0.01%	\$307,119
326	Amex Assur Co	0.01%	\$304,588
327	American Contractors Ind Co	0.01%	\$301,232
328	Old Republic Surety Co	0.01%	\$282,960
329	MIC Prop & Cas Ins Corp	0.01%	\$281,206
330	Nationwide Assur Co	0.01%	\$277,787
331	Star Ins Co	0.01%	\$276,851
332	ARCH Mortgage Ins Co	0.01%	\$274,608
333	Sirius Amer Ins Co	0.01%	\$274,354
334	Motorists Commercial Mut Ins Co	0.01%	\$272,753
335	Hallmark Ins Co	0.01%	\$271,816
336	Transguard Ins Co Of Amer Inc	0.01%	\$264,495
337	Endurance Amer Ins Co	0.01%	\$264,135
338	Riverport Ins Co	0.01%	\$259,993
339	Platte River Ins Co	0.01%	\$256,854
340	National Continental Ins Co	0.01%	\$255,664
341	MutualAid eXchange	0.01%	\$253,438
342	Lyndon Prop Ins Co	0.01%	\$245,107
343	Milbank Ins Co	0.01%	\$244,801
344	Celina Mut Ins Co	0.01%	\$239,999
345	Selective Ins Co Of Amer	0.01%	\$238,590
346	Armed Forces Ins Exch	0.01%	\$232,723
347	Jewelers Mut Ins Co	0.01%	\$228,723
348	Preferred Professional Ins Co	0.01%	\$227,852
349	Crum & Forster Ind Co	0.01%	\$226,053
350	Allied World Natl Assur Co	0.01%	\$225,961
351	Diamond State Ins Co	0.01%	\$224,048
352	Allied Eastern Ind Co	0.01%	\$220,987
353	Allegheny Cas Co	0.01%	\$218,495
354	Amerisure Mut Ins Co	0.01%	\$200,765
355	North Amer Elite Ins Co	0.01%	\$200,691
356	Berkley Ins Co	0.01%	\$193,520
357	Carolina Cas Ins Co	0.01%	\$193,211
358	Toyota Motor Ins Co	0.01%	\$192,499
359	Pharmacists Mut Ins Co	0.01%	\$191,913
360	Amerisure Ins Co	0.01%	\$189,849
361	United States Liab Ins Co	0.01%	\$189,366
362	Assurance Co Of Amer	0.01%	\$188,636
363	Executive Risk Ind Inc	0.01%	\$188,493
364	American Southern Ins Co	0.01%	\$186,035
365	Central States Ind Co Of Omaha	0.01%	\$183,128
366	Lexington Natl Ins Corp	0.01%	\$182,405
367	Berkley Natl Ins Co	0.01%	\$172,018
368	Electric Ins Co	0.01%	\$171,288
369	Vanliner Ins Co	0.01%	\$169,331

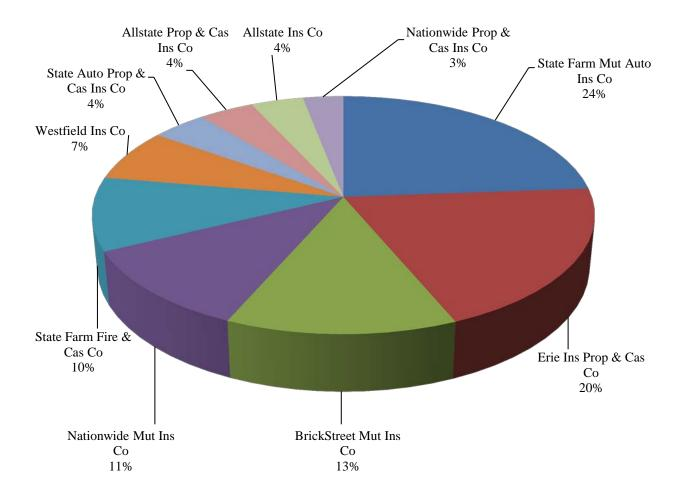
			Direct
		Percent Of	Premiums
Rank	Company Name	Market	Earned
370	Maryland Cas Co	0.01%	\$169,277
371	Camico Mut Ins Co	0.01%	\$165,453
372	Massachusetts Bay Ins Co	0.01%	\$164,137
373	Eastguard Ins Co	0.01%	\$162,326
374	BITCO Natl Ins Co	0.01%	\$162,151
375	Accident Fund Gen Ins Co	0.01%	\$159,874
376	North Amer Specialty Ins Co	0.01%	\$157,685
377	Colony Specialty Ins Co	0.01%	\$157,458
378	Bond Safeguard Ins Co	0.01%	\$155,224 \$153,052
379	Corepointe Ins Co	0.01%	\$153,052
380	Tri State Ins Co Of MN	0.01%	\$148,095
381	Avemco Ins Co	0.01%	\$147,463
382	THE Ins Co	0.01%	\$144,076
383	Old Republic Gen Ins Corp	0.01%	\$143,177
384	Colonial Surety Co	0.01%	\$141,902
385	Securian Cas Co	0.01%	\$137,071
386	National Gen Ins Co	0.00%	\$135,305
387	Aetna Ins Co of CT	0.00%	\$133,366
388	Founders Ins Co	0.00%	\$132,822
389	Repwest Ins Co	0.00%	\$129,960
390	Housing Authority Prop A Mut Co	0.00%	\$127,469
391 392	Znat Ins Co	0.00%	\$126,896 \$126,525
	Courtesy Ins Co	0.00%	\$126,535 \$125,670
393 394	Employers Mut Cas Co	0.00%	\$125,670 \$121,720
394 395	National Surety Corp Northstone Ins Co	0.00% 0.00%	\$121,729 \$120,378
393 396	General Cas Co Of WI	0.00%	\$120,378 \$119,001
397	Berkley Regional Ins Co	0.00%	\$117,835
398	Suretec Ins Co	0.00%	\$117,425
399	Diamond Ins Co	0.00%	\$117,003
400	Eastern Alliance Ins Co	0.00%	\$115,571
401	Lancer Ins Co	0.00%	\$114,103
402	Sentry Cas Co	0.00%	\$111,500
403	Housing Enterprise Ins Co Inc	0.00%	\$108,350
404	Independent Mut Fire Ins Co	0.00%	\$104,559
405	Ironshore Ind Inc	0.00%	\$102,833
406	Benchmark Ins Co	0.00%	\$99,404
407	American Reliable Ins Co	0.00%	\$99,083
408	Memic Ind Co	0.00%	\$98,933
409	First Guard Ins Co	0.00%	\$96,848
410	Seaworthy Ins Co	0.00%	\$96,397
411	Firemens Ins Co Of Washington DC	0.00%	\$92,418
412	Accident Fund Ins Co of Amer	0.00%	\$90,645
413	Tower Ins Co Of NY	0.00%	\$89,076
414	Bankers Standard Ins Co	0.00%	\$87,528
415	American Home Assur Co	0.00%	\$85,069
416	Harco Natl Ins Co	0.00%	\$84,788
417	American Pet Ins Co	0.00%	\$84,368
418	Farmland Mut Ins Co	0.00%	\$84,327
419	Capitol Ind Corp	0.00%	\$78,759
420	Merastar Ins Co	0.00%	\$76,220
421	Knightbrook Ins Co	0.00%	\$76,179

			Direct
		Percent Of	Premiums
Rank	Company Name	Market	Earned
422	Maxum Cas Ins Co	0.00%	\$75,592
423	Tower Natl Ins Co	0.00%	\$71,354 \$71,321
424	Verlan Fire Ins Co MD	0.00%	\$71,321
425	American Southern Home Ins Co	0.00%	\$70,942
426	Privilege Underwriters Recp Exch	0.00%	\$70,073
427	Hiscox Ins Co Inc	0.00%	\$69,047
428	Cherokee Guar Co Inc a RRG	0.00%	\$64,598
429	Independence Amer Ins Co	0.00%	\$64,285
430	Midwest Employers Cas Co	0.00%	\$63,481
431	Safety First Ins Co	0.00%	\$63,227 \$50,033
432	Automobile Ins Co Of Hartford CT	0.00%	\$59,032 \$57,813
433 434	Progressive Paloverde Ins Co	0.00%	\$57,813 \$56,126
434	Federated Rural Electric Ins Exch Zenith Ins Co	0.00%	\$56,126 \$55,550
435		0.00% 0.00%	\$55,550 \$52,191
430	Stonington Ins Co General Reins Corp	0.00%	\$53,181 \$52,507
437	Washington Intl Ins Co	0.00%	\$51,830
438	Argonaut Great Central Ins Co	0.00%	\$49,773
440	National Ind Co	0.00%	\$49,183
441	NGM Ins Co	0.00%	\$48,779
442	Colonial Amer Cas & Surety Co	0.00%	\$48,662
443	Medmarc Cas Ins Co	0.00%	\$46,539
444	Amco Ins Co	0.00%	\$45,449
445	Zale Ind Co	0.00%	\$42,699
446	Allied World Ins Co	0.00%	\$42,425
447	ACIG Ins Co	0.00%	\$41,193
448	Companion Commercial Ins Co	0.00%	\$40,318
449	United WI Ins Co	0.00%	\$38,309
450	Cherokee Ins Co	0.00%	\$36,926
451	Contractors Bonding & Ins Co	0.00%	\$36,889
452	Infinity Ins Co	0.00%	\$36,153
453	Developers Surety & Ind Co	0.00%	\$35,662
454	Northern Ins Co Of NY	0.00%	\$34,243
455	St Paul Protective Ins Co	0.00%	\$33,361
456	Guarantee Co Of N Amer USA	0.00%	\$31,552
457	Southwest Marine & Gen Ins Co	0.00%	\$31,505
458	ARCOA RRG Inc	0.00%	\$31,314
459	NAU Country Ins Co	0.00%	\$30,262
460	Castlepoint Natl Ins Co	0.00%	\$28,190
461	United Cas Ins Co Of Amer	0.00%	\$27,303
462	General Security Natl Ins Co	0.00%	\$26,926
463	RLI Ind Co	0.00%	\$25,450
464	United States Fidelity & Guar Co	0.00%	\$25,137
465	Acstar Ins Co	0.00%	\$23,856
466	Bankers Ins Co	0.00%	\$23,795
467	Utica Mut Ins Co	0.00%	\$23,598
468	Genworth Residential Mortgage Ins Co	0.00%	\$23,066
469	Aviation Alliance Ins RRG Inc	0.00%	\$22,427
470	Frank Winston Crum Ins Co	0.00%	\$21,521
471	Southern Ins Co	0.00%	\$20,277
472	AF&L Ins Co	0.00%	\$20,166
473	Granite Re Inc	0.00%	\$19,946
474	Lincoln Gen Ins Co	0.00%	\$19,920

			Direct
D I-	C	Percent Of	Premiums
Rank	Company Name	Market	Earned
475	Eastern Advantage Assur Co	0.00%	\$19,260
476 477	Lyndon Southern Ins Co Indiana Lumbermens Mut Ins Co	0.00% 0.00%	\$18,308
477		0.00%	\$18,223 \$16,754
	Financial Cas & Surety Inc	0.00%	\$16,754 \$16,602
479 480	National Specialty Ins Co	0.00%	\$16,693
480	Procentury Ins Co Agri Gen Ins Co	0.00%	\$15,466 \$14,769
482	Discover Prop & Cas Ins Co	0.00%	\$13,627
483	PACO Assur Co Inc	0.00%	\$13,503
484	Hallmark Natl Ins Co	0.00%	\$13,460
485	Chubb Natl Ins Co	0.00%	\$13,246
486	Wausau Business Ins Co	0.00%	\$13,240 \$12,211
487	CSAA AFFINITY INS CO	0.00%	\$12,184
488	Everest Reins Co	0.00%	\$12,135
489	Fortress Ins Co	0.00%	\$11,812
490	John Deere Ins Co	0.00%	\$10,679
491	Merchants Natl Bonding Inc	0.00%	\$10,658
492	First Amer Prop & Cas Ins Co	0.00%	\$9,380
493	Hanover Amer Ins Co	0.00%	\$9,072
494	Atlantic States Ins Co	0.00%	\$8,877
495	Ace Fire Underwriters Ins Co	0.00%	\$8,732
496	Travelers Prop Cas Ins Co	0.00%	\$8,017
497	National Mortgage Ins Corp	0.00%	\$7,969
498	ADM Ins Co	0.00%	\$7,394
499	Insurance Co Of The West	0.00%	\$7,299
500	Balboa Ins Co	0.00%	\$7,111
501	National Home Ins Co RRG	0.00%	\$7,070
502	AXA Art Ins Corp	0.00%	\$6,338
503	Radian Asset Assur Inc	0.00%	\$6,089
504	Allied Prop & Cas Ins Co	0.00%	\$5,740
505	Terrafirma RRG LLC	0.00%	\$5,704
506	Pacific Specialty Ins Co	0.00%	\$5,672
507	Berkshire Hathaway Specialty Ins Co	0.00%	\$5,474
508	SeaBright Ins Co	0.00%	\$5,404
509	Allmerica Fin Benefit Ins Co	0.00%	\$5,022
510	Regent Ins Co	0.00%	\$4,748
511	Trans Pacific Ins Co	0.00%	\$4,672
512	Pacific Employers Ins Co	0.00%	\$4,509
513	Advantage Workers Comp Ins Co	0.00%	\$4,271
514	Spirit Commercial Auto RRG Inc	0.00%	\$3,997
515	Casualty Underwriters Ins Co	0.00%	\$3,967
516	United Fire & Cas Co	0.00%	\$3,950
517	Depositors Ins Co	0.00%	\$3,910
518	AXIS Reins Co	0.00%	\$3,824
519	Assured Guar Corp	0.00%	\$3,790
520	Catlin Ind Co	0.00%	\$3,660
521	American Commerce Ins Co	0.00%	\$3,580
522	21st Century Premier Ins Co	0.00%	\$2,875
523	Universal Fire & Cas Ins Co	0.00%	\$2,789
524	Academic Medical Professionals Ins E	0.00%	\$2,471
525	IDS Prop Cas Ins Co	0.00%	\$2,311
526	American Hallmark Ins Co Of TX	0.00%	\$2,282
527	Great Amer Spirit Ins Co	0.00%	\$2,184

			Direct
		Percent Of	Premiums
Rank	Company Name	Market	Earned
528	TNUS Ins Co	0.00%	\$2,044
529	Triumphe Cas Co	0.00%	\$1,948
530	Atain Ins Co	0.00%	\$1,730
531	Continental Heritage Ins Co	0.00%	\$1,664
532	Freedom Specialty Ins Co	0.00%	\$1,416
533	Deerfield Ins Co	0.00%	\$1,306
534	Accident Fund Natl Ins Co	0.00%	\$1,274
535	OBI Natl Ins Co	0.00%	\$1,246
536	Peninsula Ind Co	0.00%	\$1,165
537	American Surety Co	0.00%	\$1,110
538	AmeriGuard RRG Inc	0.00%	\$1,034
539	Harleysville Worcester Ins Co	0.00%	\$1,004
540	Accredited Surety & Cas Co Inc	0.00%	\$979
541	National Farmers Union Prop & Cas	0.00%	\$959
542	United Farm Family Ins Co	0.00%	\$865
543	Bedivere Ins Co	0.00%	\$833
544	NASW RRG Inc	0.00%	\$636
545	Stillwater Prop & Cas Ins Co	0.00%	\$621
546	Samsung Fire & Marine Ins Co Ltd	0.00%	\$553
547	American Sentinel Ins Co	0.00%	\$425
548	Integon Natl Ins Co	0.00%	\$330
549	Mico Ins Co	0.00%	\$316
550	United Guar Mortgage Ind Co	0.00%	\$315
551	Old United Cas Co	0.00%	\$276
552	Chicago Ins Co	0.00%	\$205
553	Peerless Ins Co	0.00%	\$184
554	Work First Cas Co	0.00%	\$169
555	Citizens Ins Co Of Amer	0.00%	\$166
556	Insurance Co of N Amer	0.00%	\$149
557	ARCH Mortgage Assur Co	0.00%	\$118
558	Acadia Ins Co	0.00%	\$42
559	Oakwood Ins Co	0.00%	\$36
560	OneBeacon Amer Ins Co	0.00%	\$16
561	Fidelity & Guar Ins Underwriters Inc	0.00%	\$9
562	Employers Fire Ins Co	0.00%	(\$42)
563	Response Worldwide Ins Co	0.00%	(\$183)
564	Imperial Fire & Cas Ins Co	0.00%	(\$323)
565	Century Surety Co	0.00%	(\$377)
566	Fidelity & Guar Ins Co	0.00%	(\$51,340)
	Total for Top 10 Insurers	46.39%	\$1,269,412,123
	Total for All Other Insurers	53.61%	\$1,466,735,292
	Total for All Insurers	100.00%	\$2,736,147,415

Property TotalsGraph Reflects Top 10 Insurers' Percentage of Market



2014 West Virginia Life, Accident & Health Market Share Report

Annuities

ъ.		Percent of	Direct Premiums
Rank	Company Name	Market	Earned
1	Jackson Natl Life Ins Co Teachers Ins & Ann Assoc Of Amer	7.91%	\$97,537,260
2		7.49% 6.68%	\$92,381,761
3	Forethought Life Ins Co Pruco Life Ins Co	5.24%	\$82,443,593
4 5		4.73%	\$64,700,318 \$58,350,031
	New York Life Ins & Ann Corp Lincoln Natl Life Ins Co	4.75%	\$58,359,031
6 7	American Gen Life Ins Co	4.24%	\$56,097,232
7	Allianz Life Ins Co Of N Amer	4.24%	\$52,334,698
8			\$51,802,604
9 10	Northwestern Mut Life Ins Co AXA Equitable Life Ins Co	3.01% 2.99%	\$37,117,021 \$36,895,394
10	Prudential Ins Co Of Amer	2.52%	
12	Symetra Life Ins Co	2.51%	\$31,052,386 \$30,993,823
13	Voya Retirement Ins & Ann Co	2.31%	\$29,492,439
13	Variable Ann Life Ins Co	2.23%	
15	MetLife Ins Co USA	2.23%	\$27,460,339 \$26,730,329
16	Great Amer Life Ins Co	2.17%	\$20,730,329
17	Pacific Life Ins Co	2.00%	\$23,317,424
18	Transamerica Life Ins Co	2.00% 1.76%	\$24,690,803
19	RiverSource Life Ins Co	1.68%	\$21,099,218
20	State Farm Life Ins Co	1.47%	\$18,143,714
21	Metropolitan Life Ins Co	1.47%	\$16,624,023
22	American Equity Invest Life Ins Co	1.34%	\$16,506,516
23	Delaware Life Ins Co	1.21%	\$14,987,743
24	Fidelity & Guar Life Ins Co	1.16%	\$14,278,176
25	Security Benefit Life Ins Co	1.02%	\$12,540,068
26	Massachusetts Mut Life Ins Co	0.95%	\$12,340,008
27	Athene Ann & Life Co	0.84%	\$10,374,523
28	Equitrust Life Ins Co	0.81%	\$9,953,617
29	Guggenheim Life & Ann Co	0.79%	\$9,763,586
30	American Natl Ins Co	0.76%	\$9,353,089
31	National Western Life Ins Co	0.72%	\$8,851,351
32	Great W Life & Ann Ins Co	0.70%	\$8,635,059
33	Protective Life Ins Co	0.68%	\$8,448,305
34	Voya Ins & Ann Co	0.65%	\$7,975,709
35	Midland Natl Life Ins Co	0.63%	\$7,813,421
36	Modern Woodmen Of Amer	0.62%	\$7,643,182
37	North Amer Co Life & Hlth Ins	0.62%	\$7,616,286
38	Sentry Life Ins Co	0.62%	\$7,587,333
39	Nationwide Life Ins Co	0.60%	\$7,416,635
40	Jefferson Natl Life Ins Co	0.59%	\$7,322,665
41	Guardian Ins & Ann Co Inc	0.58%	\$7,211,894
42	Woodmen World Life Ins Soc	0.58%	\$7,191,717
43	Genworth Life & Ann Ins Co	0.58%	\$7,137,453
44	Ohio Natl Life Ins Co	0.55%	\$6,810,776
45	Genworth Life Ins Co	0.55%	\$6,754,499
46	CMFG Life Ins Co	0.53%	\$6,516,663
47	Bankers Life & Cas Co	0.47%	\$5,860,001
48	Reliance Standard Life Ins Co	0.43%	\$5,300,332
	Tithunes Sumana Line 1115 Co	0.1370	Ψ5,500,552

Annuities continued

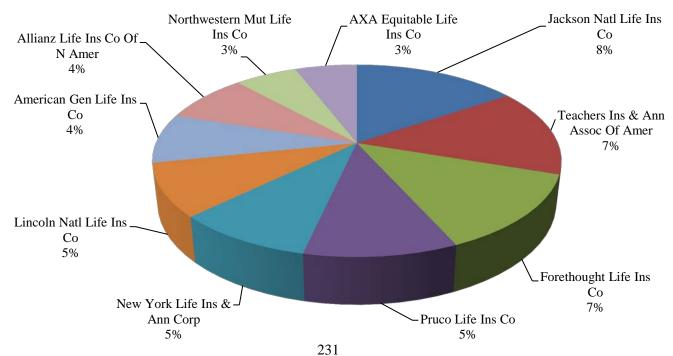
			Direct
	a	Percent of	Premiums
Rank	Company Name	Market	Earned
49	Commonwealth Ann & Life Ins Co	0.43%	\$5,279,537
50	Thrivent Financial For Lutherans	0.41%	\$5,072,206
51	Fidelity Investments Life Ins Co	0.41%	\$5,018,812
52	Western Southern Life Assur Co	0.37%	\$4,505,109
53	Horace Mann Life Ins Co	0.36%	\$4,480,443
54	Athene Annuity & Life Assur Co	0.35%	\$4,339,354
55	Principal Life Ins Co	0.30%	\$3,739,642
56	American United Life Ins Co	0.29%	\$3,573,857
57	Reliastar Life Ins Co	0.26%	\$3,167,604
58	Ameritas Life Ins Corp	0.24%	\$3,013,574
59	Erie Family Life Ins Co	0.24%	\$3,011,705
60	Farm Family Life Ins Co	0.21%	\$2,601,110
61	PHL Variable Ins Co	0.21%	\$2,538,823
62	TIAA Cref Life Ins Co	0.19%	\$2,395,747
63	USAA Life Ins Co	0.19%	\$2,314,925
64	United Of Omaha Life Ins Co	0.19%	\$2,288,521
65	National Slovak Society Of The USA	0.17%	\$2,089,600
66	Hartford Life & Ann Ins Co	0.16%	\$1,928,273
67	Minnesota Life Ins Co	0.15%	\$1,851,137
68	State Life Ins Co	0.14%	\$1,715,288
69 5 0	First Investors Life Ins Co	0.13%	\$1,608,459
70	ELCO Mut Life & Ann	0.13%	\$1,567,971
71	Hartford Life Ins Co	0.12%	\$1,457,742
72	Transamerica Premier Life Ins Co	0.11%	\$1,320,246
73	GBU Financial Life	0.11%	\$1,315,999
74	Liberty Bankers Life Ins Co	0.09%	\$1,155,392
75	Motorists Life Ins Co	0.09%	\$1,123,673
76	Lafayette Life Ins Co	0.09%	\$1,108,551
77	Liberty Natl Life Ins Co	0.09%	\$1,075,242
78	Integrity Life Ins Co	0.08%	\$1,027,708
79	Life Ins Co Of The Southwest	0.07%	\$916,186
80	Standard Ins Co	0.07%	\$809,723
81	John Hancock Life Ins Co USA	0.06%	\$754,928
82	William Penn Assn	0.05%	\$651,762
83	CM Life Ins Co	0.05%	\$573,864
84	Eagle Life Ins Co	0.05%	\$562,378
85	Americo Fin Life & Ann Ins Co	0.04%	\$534,682
86	Croatian Fraternal Union Of Amer	0.04%	\$489,984
87	Sagicor Life Ins Co	0.04%	\$438,415
88	Royal Neighbors Of Amer	0.04%	\$437,849
89	American Fidelity Assur Co	0.03%	\$419,312
90	Allstate Life Ins Co	0.03%	\$407,496
91	United Amer Ins Co	0.03%	\$404,405
92	Greek Catholic Union Of The USA	0.03%	\$360,404
93	Transamerica Financial Life Ins Co	0.02%	\$273,692
94	Annuity Investors Life Ins Co	0.02%	\$242,993
95	New England Life Ins Co	0.02%	\$240,235
96	Liberty Life Assur Co Of Boston	0.02%	\$236,841
97	ISDA fraternal Assoc	0.02%	\$217,073
98	Kansas City Life Ins Co	0.02%	\$215,987
99	Prudential Ann Life Assur Corp	0.01%	\$178,480
100	Homesteaders Life Co	0.01%	\$175,075
101	Funeral Directors Life Ins Co	0.01%	\$146,982

Annuities continued

			Direct
Donk	Company Nama	Percent of Market	Premiums Earned
Rank 102	Company Name Mony Life Ins Co Of Amer	0.01%	\$141,393
102	Manhattan Life Ins Co	0.01%	\$132,083
103	Polish Roman Catholic Union Of Amer	0.01%	\$130,000
104	Members Life Ins Co	0.01%	\$130,000
105	AAA Life Ins Co	0.01%	\$120,000
100	Country Investors Life Assur Co	0.01%	\$120,000
107	Nationwide Life & Ann Ins Co	0.01%	\$107,725
109	Cincinnati Life Ins Co	0.01%	\$89,218
110	Colorado Bankers Life Ins Co	0.01%	\$74,745
111	Union Security Ins Co	0.00%	\$53,279
112	Lincoln Benefit Life Co	0.00%	\$49,491
113	Unified Life Ins Co	0.00%	\$44,604
114	First Cath Slovak Ladies Assn USA	0.00%	\$44,200
115	Standard Life & Accident Ins Co	0.00%	\$37,898
116	Degree Of Honor Protective Assn	0.00%	\$34,840
117	Occidental Life Ins Co Of NC	0.00%	\$34,439
118	National Guardian Life Ins Co	0.00%	\$34,145
119	Prudential Retirement Ins & Ann Co	0.00%	\$29,709
120	American Memorial Life Ins Co	0.00%	\$28,930
121	Investors Heritage Life Ins Co	0.00%	\$28,335
122	Golden Rule Ins Co	0.00%	\$27,617
123	Columbus Life Ins Co	0.00%	\$27,533
124	New York Life Ins Co	0.00%	\$25,854
125	Time Ins Co	0.00%	\$23,846
126	First Cath Slovak Union Of US & CN	0.00%	\$22,500
127	Baltimore Life Ins Co	0.00%	\$20,819
128	Serb Natl Federation	0.00%	\$20,096
129	Madison Natl Life Ins Co Inc	0.00%	\$19,569
130	Thrivent Life Ins Co	0.00%	\$18,686
131	Loyal Christian Benefit Assn	0.00%	\$16,170
132	Federated Life Ins Co	0.00%	\$14,900
133	Washington Natl Ins Co	0.00%	\$14,820
134	American Fidelity Life Ins Co	0.00%	\$14,327
135	Farmers New World Life Ins Co	0.00%	\$13,670
136	Athene Ann & Life Assur Co of NY	0.00%	\$10,500
137	Continental Gen Ins Co	0.00%	\$8,592
138	Church Life Ins Corp	0.00%	\$8,309
139	Union Labor Life Ins Co	0.00%	\$7,460
140	Assurity Life Ins Co	0.00%	\$7,458
141	American Heritage Life Ins Co	0.00%	\$7,270
142	Everence Assn Inc	0.00%	\$7,000
143	Harleysville Life Ins Co	0.00%	\$6,500
144	Ohio Natl Life Assur Corp	0.00%	\$6,400
145	Polish Natl Alliance Us Of Na	0.00%	\$5,950
146	Primerica Life Ins Co	0.00%	\$5,941
147	United Life Ins Co	0.00%	\$5,595
148	Universal Guar Life Ins Co	0.00%	\$5,452
149	Ohio State Life Ins Co	0.00%	\$4,476
150	American Amicable Life Ins Co Of TX	0.00%	\$4,139
151	Lincoln Heritage Life Ins Co	0.00%	\$3,968
152	Zurich Amer Life Ins Co	0.00%	\$3,797
153	Mony Life Ins Co	0.00%	\$2,692
154	Columbian Mut Life Ins Co	0.00%	\$2,100
		2.22,2	,

Annuities continued

		Percent of	Direct Premiums
Rank	Company Name	Market	Earned
155	Fidelity Security Life Ins Co	0.00%	\$2,023
156	Trustmark Ins Co	0.00%	\$1,540
157	Mid West Natl Life Ins Co Of TN	0.00%	\$1,314
158	LifeSecure Ins Co	0.00%	\$1,232
159	Metropolitan Tower Life Ins Co	0.00%	\$1,200
160	Bankers Fidelity Life Ins Co	0.00%	\$1,200
161	Chesapeake Life Ins Co	0.00%	\$1,125
162	CICA Life Ins Co of Amer	0.00%	\$1,040
163	Shenandoah Life Ins Co	0.00%	\$1,020
164	Trans World Assur Co	0.00%	\$960
165	United Fidelity Life Ins Co	0.00%	\$878
166	Loyal Amer Life Ins Co	0.00%	\$842
167	Womans Life Ins Society	0.00%	\$750
168	Slovene Natl Benefit Society	0.00%	\$700
169	MTL Ins Co	0.00%	\$680
170	Central Reserve Life Ins Co	0.00%	\$600
171	Beneficial Life Ins Co	0.00%	\$600
172	Great Southern Life Ins Co	0.00%	\$600
173	Independent Order Of Foresters Us Br	0.00%	\$500
174	American Bankers Life Assur Co Of FL	0.00%	\$320
175	Guarantee Trust Life Ins Co	0.00%	\$117
176	United Teacher Assoc Ins Co	0.00%	\$96
177	Aetna Life Ins Co	0.00%	(\$14,427)
	Total for Top 10 Insurers	51.04%	\$629,668,912
	Total for All Other Insurers	48.96%	\$604,017,215
	Total for All Insurers	100.00%	\$1,233,686,127

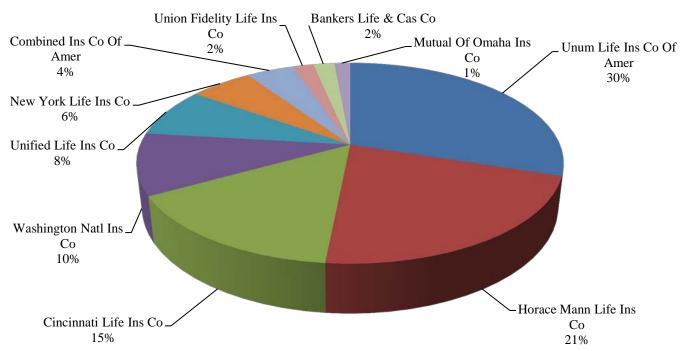


Collectively Renewable A&H

D:----

			Direct
		Percent Of	Premiums
Rank	Company Name	Market	Earned
1	Unum Life Ins Co Of Amer	29.66%	\$43,691
2	Horace Mann Life Ins Co	21.39%	\$31,502
3	Cincinnati Life Ins Co	15.22%	\$22,424
4	Washington Natl Ins Co	9.87%	\$14,532
5	Unified Life Ins Co	7.86%	\$11,578
6	New York Life Ins Co	5.59%	\$8,233
7	Combined Ins Co Of Amer	4.25%	\$6,265
8	Union Fidelity Life Ins Co	1.89%	\$2,782
9	Bankers Life & Cas Co	1.88%	\$2,775
10	Mutual Of Omaha Ins Co	1.42%	\$2,090
11	Philadelphia Amer Life Ins Co	0.56%	\$818
12	Primerica Life Ins Co	0.47%	\$694
13	Boston Mut Life Ins Co	0.43%	\$627
14	National Cas Co	0.32%	\$465
15	MAPFRE Life Ins Co	0.26%	\$381
16	Central Reserve Life Ins Co	0.18%	\$261
17	Standard Life & Accident Ins Co	0.14%	\$211
18	Professional Ins Co	0.08%	\$117
19	Commercial Travelers Mut Ins Co	0.06%	\$85
20	American Pioneer Life Ins Co	0.04%	\$65
21	Loyal Amer Life Ins Co	0.03%	\$46
22	Trustmark Ins Co	0.01%	\$12
23	Continental Gen Ins Co	-1.60%	(\$2,353)
	Total for Top 10 Insurers	99.03%	\$145,872
	Total for All Other Insurers	0.97%	\$1,429
	Total for All Insurers	100.00%	\$147,301

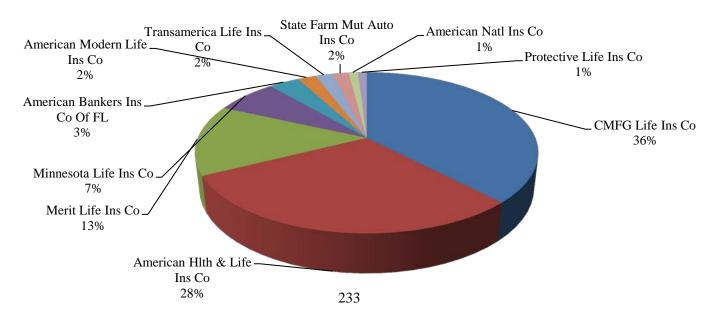
Collectively Renewable A&H



Credit A&H

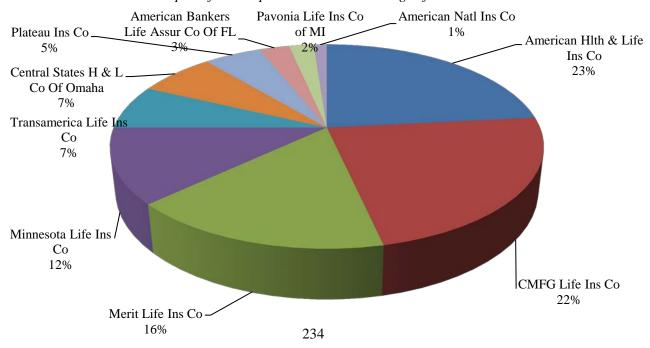
Rank	Company Name	Percent Of Market	Direct Premiums Earned
1	CMFG Life Ins Co	35.81%	\$1,861,131
2	American Hlth & Life Ins Co	28.20%	\$1,465,434
3	Merit Life Ins Co	13.44%	\$698,300
4	Minnesota Life Ins Co	6.57%	\$341,685
5	American Bankers Ins Co Of FL	3.25%	\$168,927
6	American Modern Life Ins Co	1.94%	\$100,704
7	Transamerica Life Ins Co	1.86%	\$96,445
8	State Farm Mut Auto Ins Co	1.70%	\$88,543
9	American Natl Ins Co	1.01%	\$52,650
10	Protective Life Ins Co	0.93%	\$48,446
11	American Bankers Life Assur Co Of FL	0.77%	\$40,142
12	Plateau Ins Co	0.64%	\$33,406
13	Individual Assur Co Life Hlth & Acc	0.56%	\$29,020
14	American Security Ins Co	0.47%	\$24,281
15	Central States Ind Co Of Omaha	0.44%	\$23,082
16	Transamerica Premier Life Ins Co	0.43%	\$22,090
17	American Republic Ins Co	0.42%	\$21,838
18	Stonebridge Life Ins Co	0.35%	\$18,263
19	Pavonia Life Ins Co of MI	0.33%	\$16,979
20	Zale Life Ins Co	0.26%	\$13,624
21	Central States H & L Co Of Omaha	0.25%	\$13,038
22	American United Life Ins Co	0.12%	\$6,107
23	Life Of The South Ins Co	0.10%	\$5,359
24	Guarantee Trust Life Ins Co	0.09%	\$4,876
25	Investors Heritage Life Ins Co	0.05%	\$2,563
26	Securian Life Ins Co	0.00%	\$25
27	Resource Life Ins Co	0.00%	\$12
	Total for Top 10 Insurers	94.71%	\$4,922,265
	Total for All Other Insurers	5.29%	\$274,705
	Total for All Insurers	100.00%	\$5,196,970

Credit A&H
Graph Reflects Top 10 Insurers' Percentage of Market



Credit Life

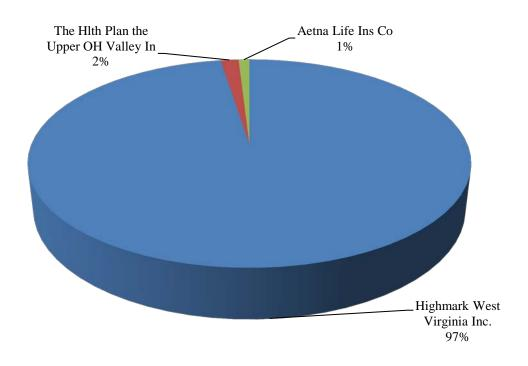
			Direct
		Percent Of	Premiums
Rank	Company Name	Market	Earned
1	American Hlth & Life Ins Co	22.54%	\$1,260,145
2	CMFG Life Ins Co	22.35%	\$1,249,758
3	Merit Life Ins Co	16.00%	\$894,661
4	Minnesota Life Ins Co	11.53%	\$644,806
5	Transamerica Life Ins Co	6.74%	\$376,883
6	Central States H & L Co Of Omaha	6.62%	\$370,306
7	Plateau Ins Co	4.93%	\$275,526
8	American Bankers Life Assur Co Of FL	2.59%	\$144,769
9	Pavonia Life Ins Co of MI	2.10%	\$117,567
10	American Natl Ins Co	1.14%	\$63,656
11	Life Of The South Ins Co	1.00%	\$55,882
12	Protective Life Ins Co	0.85%	\$47,342
13	American Republic Ins Co	0.38%	\$21,292
14	Transamerica Premier Life Ins Co	0.36%	\$19,898
15	Guarantee Trust Life Ins Co	0.33%	\$18,259
16	Investors Heritage Life Ins Co	0.29%	\$16,428
17	Stonebridge Life Ins Co	0.27%	\$15,284
18	American Gen Life Ins Co	0.16%	\$9,136
19	Individual Assur Co Life Hlth & Acc	0.15%	\$8,410
20	Zale Life Ins Co	0.08%	\$4,438
21	Renaissance Life & Hlth Ins Co of Am	0.01%	\$806
22	Centurion Life Ins Co	0.01%	\$775
23	Securian Life Ins Co	0.00%	\$6
24	American United Life Ins Co	-0.10%	(\$5,466)
25	American Modern Life Ins Co	-0.34%	(\$19,096)
	Total for Top 10 Insurers	96.54%	\$5,398,077
	Total for All Other Insurers	3.46%	\$193,394
	Total for All Insurers	100.00%	\$5,591,471



Federal Employees Health Benefits Program Premium

Rank	Company Name	Percent Of Market	Direct Premiums Earned
1	Highmark West Virginia Inc.	97.50%	\$309,475,910
2	The Hlth Plan the Upper OH Valley In	1.56%	\$4,943,614
3	Aetna Life Ins Co	0.94%	\$2,991,851
	Total for Top 10 Insurers	100.00%	\$317,411,375
	Total for All Other Insurers		
	Total for All Insurers	100.00%	\$317,411,375

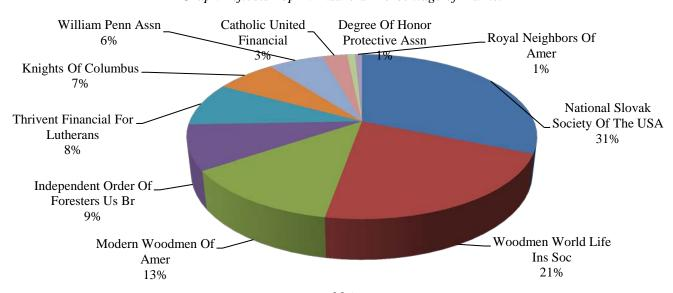
Federal Employees Health Benefits Program Premium



Fraternal Life Insurance

Rank	Company Name	Percent Of Market	Direct Premiums Earned
1	National Slovak Society Of The USA	30.87%	\$6,298,450
2	Woodmen World Life Ins Soc	21.38%	\$4,361,601
3	Modern Woodmen Of Amer	12.64%	\$2,577,732
4	Independent Order Of Foresters Us Br	8.72%	\$1,778,029
5	Thrivent Financial For Lutherans	8.42%	\$1,717,923
6	Knights Of Columbus	6.57%	\$1,340,371
7	William Penn Assn	6.01%	\$1,225,704
8	Catholic United Financial	2.72%	\$554,955
9	Degree Of Honor Protective Assn	0.86%	\$174,693
10	Royal Neighbors Of Amer	0.75%	\$154,002
11	Woodmen World Assur Life Assn	0.28%	\$56,202
12	Womans Life Ins Society	0.16%	\$32,843
13	Western Catholic Union	0.14%	\$28,400
14	Slovene Natl Benefit Society	0.12%	\$24,854
15	Croatian Fraternal Union Of Amer	0.09%	\$17,838
16	Greek Catholic Union Of The USA	0.06%	\$11,844
17	Order of United Commercial Travelers	0.04%	\$8,789
18	Polish Natl Alliance Us Of Na	0.04%	\$7,377
19	Catholic Financial Life	0.03%	\$5,755
20	First Cath Slovak Union Of US & CN	0.03%	\$5,392
21	ISDA fraternal Assoc	0.02%	\$4,723
22	First Cath Slovak Ladies Assn USA	0.02%	\$3,808
23	Loyal Christian Benefit Assn	0.02%	\$3,753
24	GBU Financial Life	0.01%	\$2,902
25	Serb Natl Federation	0.01%	\$1,262
26	Everence Assn Inc	0.01%	\$1,215
27	Polish Roman Catholic Union Of Amer	0.00%	\$211
	Total for Top 10 Insurers	98.94%	\$20,183,460
	Total for All Other Insurers	1.06%	\$217,168
	Total for All Insurers	100.00%	\$20,400,628

Fraternal Life Insurance



Group A&H

			Direct
		Percent Of	Premiums
Rank	Company Name	Market	Earned
1	Highmark West Virginia Inc.	46.66%	\$495,987,419
2	United Healthcare Ins Co	11.26%	\$119,651,880
3	The Hlth Plan the Upper OH Valley In	7.29%	\$77,516,980
4	Coventry Hlth & Life Ins Co	4.88%	\$51,863,142
5	Coventry Hlth Care of W VA Inc	4.11%	\$43,704,021
6	Aetna Life Ins Co	2.69%	\$28,564,642
7	Cigna Hlth & Life Ins Co	2.17%	\$23,096,138
8	Metropolitan Life Ins Co	1.86%	\$19,784,518
9	THP Ins Co	1.54%	\$16,347,296
10	Guardian Life Ins Co Of Amer	1.30%	\$13,813,574
11	Golden Rule Ins Co	1.15%	\$12,210,628
12	Ace Amer Ins Co	1.11%	\$11,847,115
13	Unum Life Ins Co Of Amer	0.98%	\$10,367,202
14	Lincoln Natl Life Ins Co	0.87%	\$9,256,642
15	HM Life Ins Co	0.72%	\$7,631,352
16	Life Ins Co Of N Amer	0.55%	\$5,849,432
17	Hartford Life & Accident Ins Co	0.55%	\$5,818,968
18	Prudential Ins Co Of Amer	0.46%	\$4,919,906
19	Standard Ins Co	0.46%	\$4,845,771
20	Fidelity Security Life Ins Co	0.42%	\$4,475,279
21	Washington Natl Ins Co	0.39%	\$4,188,410
22	US Br Sun Life Assur Co of Canada	0.39%	\$4,142,470
23	HCC Life Ins Co	0.36%	\$3,837,418
24	Transamerica Premier Life Ins Co	0.35%	\$3,762,421
25	Companion Life Ins Co	0.35%	\$3,732,169
26	American Fidelity Assur Co	0.34%	\$3,645,218
27	American Heritage Life Ins Co	0.29%	\$3,129,997
28	United States Fire Ins Co	0.28%	\$3,012,601
29	Mutual Of Omaha Ins Co	0.24%	\$2,539,520
30	Principal Life Ins Co	0.24%	\$2,535,063
31	Liberty Life Assur Co Of Boston	0.24%	\$2,525,869
32	Ameritas Life Ins Corp	0.23%	\$2,408,515
33	State Farm Mut Auto Ins Co	0.21%	\$2,251,657
34	Reliastar Life Ins Co	0.20%	\$2,175,991
35	Minnesota Life Ins Co	0.20%	\$2,136,979
36	Transamerica Life Ins Co	0.19%	\$1,989,137
37	Standard Security Life Ins Co Of NY	0.17%	\$1,852,670
38	Union Security Ins Co	0.17%	\$1,798,157
39	Federated Mut Ins Co	0.16%	\$1,721,248
40	Continental Amer Ins Co	0.16%	\$1,720,813
41	Mid West Natl Life Ins Co Of TN	0.15%	\$1,564,907
42	Symetra Life Ins Co	0.14%	\$1,517,533
43	Northwestern Mut Life Ins Co	0.14%	\$1,502,7
44	CMFG Life Ins Co	0.13%	\$1,428,898
45	Standard Life & Accident Ins Co	0.13%	\$1,379,917
46	United Teacher Assoc Ins Co	0.12%	\$1,285,644
47	Stonebridge Life Ins Co	0.12%	\$1,284,154
48	Dearborn Natl Life Ins Co	0.12%	\$1,238,795
49	Trustmark Life Ins Co	0.11%	\$1,210,851
50	National Guardian Life Ins Co	0.11%	\$1,210,142
51	American Family Life Assur Co of Col	0.11%	\$1,207,205
52	United Of Omaha Life Ins Co	0.11%	\$1,193,507
53	National Union Fire Ins Co Of Pitts	0.10%	\$1,089,168

Group A&H continued

			Direct
		Percent Of	Premiums
Rank	Company Name	Market	Earned
54	Time Ins Co	0.10%	\$1,076,647
55	Gerber Life Ins Co	0.10%	\$1,039,148
56	United Amer Ins Co	0.10%	\$1,038,944
57	Reliance Standard Life Ins Co	0.09%	\$1,009,088
58	John Alden Life Ins Co	0.09%	\$998,099
59	Nationwide Life Ins Co	0.09%	\$925,269
60	Boston Mut Life Ins Co	0.09%	\$906,643
61	Madison Natl Life Ins Co Inc	0.08%	\$897,839
62	Optimum Choice Inc	0.08%	\$845,117
63	Freedom Life Ins Co Of Amer	0.08%	\$798,488
64	Union Labor Life Ins Co	0.07%	\$714,948
65	Hartford Life Ins Co	0.06%	\$685,612
66	Citizens Security Life Ins Co	0.06%	\$648,945
67	Genworth Life Ins Co	0.06%	\$637,958
68	John Hancock Life Ins Co USA	0.05%	\$548,708
69	United Healthcare Life Ins Co	0.05%	\$527,904
70 71	New York Life Ins Co	0.05%	\$512,563
71	BCS Ins Co	0.05%	\$502,205
72	United States Life Ins Co in the Cit	0.04%	\$466,343
73	Unimerica Ins Co	0.04%	\$420,760
74 7.7	Berkley Life & Hlth Ins Co	0.04%	\$410,805
75 7.5	Trustmark Ins Co	0.04%	\$385,740
76	Catlin Ins Co	0.04%	\$374,664
77 7 0	Security Life Ins Co Of Amer	0.03%	\$365,118
78 70	Sun Life & Hlth Ins Co	0.03%	\$346,921
79	Colonial Life & Accident Ins Co	0.03%	\$345,415
80	Pan Amer Life Ins Co	0.03%	\$340,319
81	AAA Life Ins Co	0.03%	\$301,015
82	Great W Life & Ann Ins Co	0.03%	\$296,579
83	Physicians Mut Ins Co	0.03%	\$283,905
84	American United Life Ins Co	0.03%	\$283,773
85	Sirius Amer Ins Co	0.03%	\$274,354
86	Unified Life Ins Co	0.02%	\$235,368
87	Connecticut Gen Life Ins Co	0.02%	\$212,998
88	American Natl Life Ins Co Of TX	0.02%	\$204,390
89	Combined Ins Co Of Amer	0.02%	\$204,239
90	Reliastar Life Ins Co Of NY	0.02%	\$176,857 \$170,178
91	Wesco Ins Co	0.02%	\$170,178
92	American Gen Life Ins Co	0.02%	\$164,001
93	Allstate Life Ins Co	0.01%	\$158,336
94 95	Amex Assur Co	0.01%	\$154,140 \$137,087
	Bankers Life & Cas Co American Income Life Ins Co	0.01%	\$137,087
96 97	Kanawha Ins Co	0.01%	\$134,076 \$124,302
	Guarantee Trust Life Ins Co	0.01%	
98 99		0.01% 0.01%	\$122,271 \$116,111
99 100	Kansas City Life Ins Co First Hlth Life & Hlth Ins Co	0.01%	\$110,111 \$110,157
100	Medical Benefits Mut Life Ins Co	0.01%	\$110,137 \$102,550
101	American Medical & Life Ins Co	0.01%	\$102,330 \$97,751
102	Paul Revere Life Ins Co	0.01%	\$97,731 \$97,574
103	Federal Ins Co	0.01%	\$97,374 \$91,654
104	QBE Ins Corp	0.01%	\$83,859
105	Horace Mann Life Ins Co	0.01%	\$78,089
100	HOTACE MAIN LITE HIS CO	0.0170	\$70,009

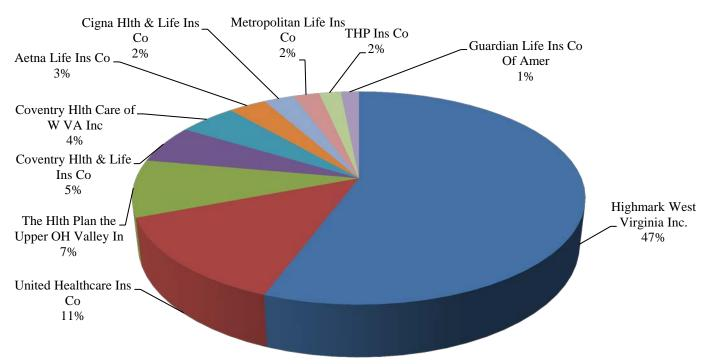
Group A&H continued

			Direct
D 1		Percent Of	Premiums
Rank	Company Name	Market	Earned
107	American Bankers Life Assur Co Of FL	0.01%	\$73,965
108	John Hancock Life & Hlth Ins Co	0.01%	\$64,617
109	Axis Ins Co	0.01%	\$63,605
110	Pavonia Life Ins Co of MI	0.01%	\$59,850 \$50,340
111	Athene Annuity & Life Assur Co	0.01%	\$59,349
112	Union Fidelity Life Ins Co	0.01%	\$56,044
113	Provident Life & Accident Ins Co	0.01%	\$55,106 \$51,120
114	Starmount Life Ins Co	0.00%	\$51,128
115	Zurich Amer Ins Co	0.00%	\$47,958 \$46,753
116	Arch Ins Co	0.00%	\$46,753
117	American Public Life Ins Co	0.00%	\$41,461 \$40,271
118	Securian Life Ins Co	0.00% 0.00%	\$40,271 \$25,225
119 120	Lincoln Life & Ann Co of NY	0.00%	\$35,225
120	Beazley Ins Co Inc Continental Life Ins Co Brentwood	0.00%	\$29,483 \$27,686
121	Continental Gen Ins Co	0.00%	\$24,514
123	Starr Ind & Liab Co	0.00%	\$23,996
123		0.00%	\$23,996 \$22,628
124	Atlantic Specialty Ins Co American Republic Ins Co	0.00%	\$22,313
125	American Republic his Co American Alt Ins Corp	0.00%	\$21,646
120	Mutual Of Amer Life Ins Co	0.00%	\$20,181
127	Sentry Life Ins Co	0.00%	\$16,550
128	American Bankers Ins Co Of FL	0.00%	\$16,494
130	Bankers Fidelity Life Ins Co	0.00%	\$15,578
130	Oxford Life Ins Co	0.00%	\$15,076
131	National Cas Co	0.00%	\$13,005
132	Transamerica Financial Life Ins Co	0.00%	\$12,585
134	CSAA AFFINITY INS CO	0.00%	\$12,184
135	Loyal Amer Life Ins Co	0.00%	\$11,597
136	Independence Amer Ins Co	0.00%	\$11,280
137	Colorado Bankers Life Ins Co	0.00%	\$10,195
138	Harleysville Life Ins Co	0.00%	\$10,177
139	Unicare Life & Hlth Ins Co	0.00%	\$9,091
140	Celtic Ins Co	0.00%	\$8,003
141	American Pioneer Life Ins Co	0.00%	\$7,960
142	4 Ever Life Ins Co	0.00%	\$7,472
143	American Hlth & Life Ins Co	0.00%	\$6,701
144	Central United Life Ins Co	0.00%	\$6,259
145	Sears Life Ins Co	0.00%	\$4,984
146	RiverSource Life Ins Co	0.00%	\$4,351
147	Sentry Ins A Mut Co	0.00%	\$4,286
148	Markel Ins Co	0.00%	\$3,396
149	Central States H & L Co Of Omaha	0.00%	\$3,334
150	Senior Hlth Ins Co of PA	0.00%	\$3,002
151	Globe Life & Accident Ins Co	0.00%	\$2,987
152	National Hlth Ins Co	0.00%	\$2,967
153	Allianz Life Ins Co Of N Amer	0.00%	\$2,793
154	Mony Life Ins Co	0.00%	\$2,272
155	EPIC Life Ins Co	0.00%	\$1,813
156	MAPFRE Life Ins Co	0.00%	\$1,623
157	Great Southern Life Ins Co	0.00%	\$1,522
158	Baltimore Life Ins Co	0.00%	\$1,508
159	Starnet Ins Co	0.00%	\$1,465
		0.00,0	÷ - , . 35

Group A&H continued

		Percent Of	Direct Premiums
Rank	Company Name	Market	Earned
160	Nationwide Mut Ins Co	0.00%	\$1,328
161	Illinois Mut Life Ins Co	0.00%	\$1,298
162	Commercial Travelers Mut Ins Co	0.00%	\$1,279
163	Medamerica Ins Co	0.00%	\$1,044
164	National Benefit Life Ins Co	0.00%	\$1,004
165	USAA Life Ins Co	0.00%	\$964
166	Philadelphia Amer Life Ins Co	0.00%	\$802
167	Manhattan Life Ins Co	0.00%	\$657
168	American Underwriters Life Ins Co	0.00%	\$619
169	Fidelity Life Assn A Legal Reserve L	0.00%	\$532
170	Anthem Life Ins Co	0.00%	\$459
171	American Sentinel Ins Co	0.00%	\$425
172	MetLife Ins Co USA	0.00%	\$419
173	Colonial Penn Life Ins Co	0.00%	\$254
174	21st Century Premier Ins Co	0.00%	\$197
175	Government Employees Ins Co	0.00%	\$181
176	Medico Ins Co	0.00%	\$89
177	Continental Cas Co	0.00%	(\$32,056)
	Total for Top 10 Insurers	83.75%	\$890,329,610
	Total for All Other Insurers	16.25%	\$172,727,648
	Total for All Insurers	100.00%	\$1,063,057,258

Group A&H
Graph Reflects Top 10 Insurers' Percentage of Market



Group Life

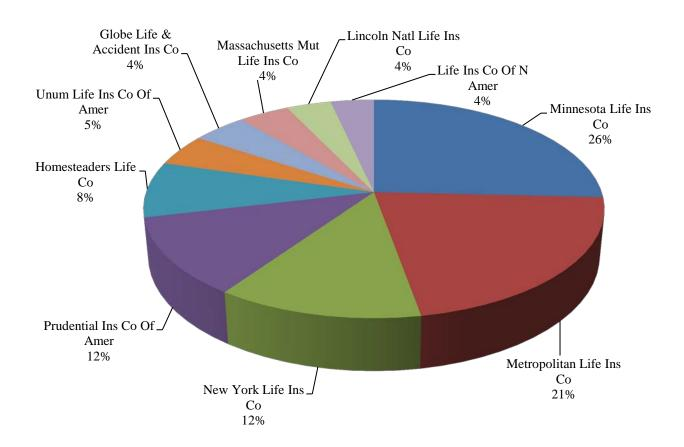
			Direct
		Percent Of	Premiums
Rank	Company Name	Market	Earned
1	Minnesota Life Ins Co	18.98%	\$31,221,998
2	Metropolitan Life Ins Co	15.80%	\$25,993,087
3	New York Life Ins Co	9.23%	\$15,183,258
4	Prudential Ins Co Of Amer	8.56%	\$14,087,371
5	Homesteaders Life Co	6.07%	\$9,992,380
6	Unum Life Ins Co Of Amer	3.47%	\$5,702,148
7	Globe Life & Accident Ins Co	3.26%	\$5,365,602
8	Massachusetts Mut Life Ins Co	3.08%	\$5,064,445
9	Lincoln Natl Life Ins Co	2.67%	\$4,393,481
10	Life Ins Co Of N Amer	2.60%	\$4,272,548
11	Hartford Life & Accident Ins Co	2.57%	\$4,234,937
12	Guardian Life Ins Co Of Amer	1.87%	\$3,074,826
13	National Guardian Life Ins Co	1.56%	\$2,568,941
14	CMFG Life Ins Co	1.55%	\$2,553,753
15	Dearborn Natl Life Ins Co	1.29%	\$2,117,682
16	US Br Sun Life Assur Co of Canada	1.24%	\$2,047,287
17	Forethought Life Ins Co	1.24%	\$2,046,789
18	American Memorial Life Ins Co	0.95%	\$1,555,281
19	Great Western Ins Co	0.94%	\$1,543,051
20	Liberty Life Assur Co Of Boston	0.84%	\$1,389,014
21	United Of Omaha Life Ins Co	0.83%	\$1,363,157
22	Reliastar Life Ins Co	0.82%	\$1,343,710
23	Union Security Ins Co	0.74%	\$1,212,529
24	Principal Life Ins Co	0.64%	\$1,051,500
25	Standard Ins Co	0.60%	\$992,638
26	Stonebridge Life Ins Co	0.56%	\$925,870
27	American Gen Life Ins Co	0.53%	\$878,104
28	Trustmark Ins Co	0.46%	\$754,091
29	Connecticut Gen Life Ins Co	0.45%	\$739,894
30	AAA Life Ins Co	0.44%	\$729,238
31	United States Life Ins Co in the Cit	0.40%	\$654,075
32	Aetna Life Ins Co	0.39%	\$644,101
33	American United Life Ins Co	0.32%	\$526,081
34	Transamerica Premier Life Ins Co	0.29%	\$470,519
35	Boston Mut Life Ins Co	0.29%	\$470,257
36	5 Star Life Ins Co	0.27%	\$452,064
37	Physicians Life Ins Co	0.27%	\$438,368
38	Great W Life & Ann Ins Co	0.26%	\$433,118
39	State Farm Life Ins Co	0.24%	\$402,301
40	Union Labor Life Ins Co	0.24%	\$386,961
41	Reliance Standard Life Ins Co	0.21%	\$342,853
42	Companion Life Ins Co	0.20%	\$324,313
43	Symetra Life Ins Co	0.20%	\$323,634
44	Transamerica Life Ins Co	0.19%	\$316,769
45	Sun Life & Hlth Ins Co	0.16%	\$256,117
46	United Healthcare Ins Co	0.12%	\$192,552
47	Pavonia Life Ins Co of MI	0.11%	\$183,588
48	Continental Amer Ins Co	0.10%	\$162,263
49	American Heritage Life Ins Co	0.10%	\$157,763
50	Liberty Natl Life Ins Co	0.10%	\$147,626
51	Unity Financial Life Ins Co	0.09%	\$140,270
52	Erie Family Life Ins Co	0.08%	\$136,918
53	Securian Life Ins Co	0.08%	\$125,828
54	Unimerica Ins Co	0.07%	\$119,432
J 1		0.07/0	Ψ117, 732

			Direct
		Percent Of	Premiums
Rank	Company Name	Market	Earned
55	Jackson Natl Life Ins Co	0.07%	\$117,693
56	Union Fidelity Life Ins Co	0.06%	\$95,589
57	Kanawha Ins Co	0.06%	\$92,347
58	Humana Ins Co	0.05%	\$90,096
59	Allstate Life Ins Co	0.05%	\$89,501
60	Voya Retirement Ins & Ann Co	0.05%	\$83,010
61	Athene Annuity & Life Assur Co	0.05%	\$78,809
62	4 Ever Life Ins Co	0.05%	\$74,150
63	Provident Life & Accident Ins Co	0.04%	\$71,015
64	Hartford Life Ins Co	0.04%	\$70,835
65	Kansas City Life Ins Co	0.04%	\$67,119
66	Church Life Ins Corp	0.04%	\$67,067
67	Sentry Life Ins Co	0.04%	\$65,450
68	HCC Life Ins Co	0.04%	\$65,190
69	Security Life Ins Co Of Amer	0.04%	\$64,484
70	Settlers Life Ins Co	0.04%	\$62,068
71	American Equity Invest Life Ins Co	0.04%	\$59,620
72	Merit Life Ins Co	0.03%	\$54,213
73	American Family Life Assur Co of Col	0.03%	\$50,870
74	Sears Life Ins Co	0.03%	\$47,476
75	Colonial Life & Accident Ins Co	0.03%	\$47,262
76	Combined Ins Co Of Amer	0.03%	\$46,423
77	American Bankers Life Assur Co Of FL	0.03%	\$43,714
78	Colonial Penn Life Ins Co	0.03%	\$42,266
79	Americo Fin Life & Ann Ins Co	0.02%	\$38,555
80	Unicare Life & Hlth Ins Co	0.02%	\$36,888
81	Anthem Life Ins Co	0.02%	\$35,703
82	Lincoln Life & Ann Co of NY	0.02%	\$31,189
83	Mutual Of Amer Life Ins Co	0.02%	\$31,037
84	Gerber Life Ins Co	0.02%	\$30,355
85	Citizens Security Life Ins Co	0.02%	\$24,894
86	American Income Life Ins Co	0.01%	\$19,056
87	Golden Rule Ins Co	0.01%	\$18,893
88	Mony Life Ins Co Of Amer	0.01%	\$18,046
89	TIAA Cref Life Ins Co	0.01%	\$17,780
90	Trustmark Life Ins Co	0.01%	\$17,489
91	Washington Natl Ins Co	0.01%	\$17,216
92	Protective Life Ins Co	0.01%	\$17,184
93	Fidelity Security Life Ins Co	0.01%	\$16,493
94	Federated Life Ins Co	0.01%	\$15,993
95	Universal Guar Life Ins Co	0.01%	\$15,787
96	Investors Heritage Life Ins Co	0.01%	\$14,633
97	Nationwide Life Ins Co	0.01%	\$14,563
98	Time Ins Co	0.01%	\$14,081
99	Allianz Life Ins Co Of N Amer	0.01%	\$12,679
100	John Alden Life Ins Co	0.01%	\$12,465
101	Fidelity Life Assn A Legal Reserve L	0.01%	\$11,965
102	Reliastar Life Ins Co Of NY	0.01%	\$11,509
103	American Amicable Life Ins Co Of TX	0.01%	\$11,504
104	Harleysville Life Ins Co	0.01%	\$10,606
105	USAble Life	0.01%	\$10,314
106	Mid West Natl Life Ins Co Of TN	0.01%	\$9,973
107	Individual Assur Co Life Hlth & Acc	0.01%	\$9,813
108	Athene Ann & Life Co	0.01%	\$8,684
109	North Amer Co Life & Hlth Ins	0.01%	\$8,520
	Croup Life continue		. ,

Group Life continued

		Percent Of	Direct Premiums
Rank	Company Name	Market	Earned
110	Phoenix Life Ins Co	0.00%	\$8,207
111	Medical Benefits Mut Life Ins Co	0.00%	\$8,172
112	American Natl Ins Co	0.00%	\$8,102
113	Consumers Life Ins Co	0.00%	\$6,343
114	United Healthcare Life Ins Co	0.00%	\$6,069
115	Cigna Hlth & Life Ins Co	0.00%	\$4,169
116	Horace Mann Life Ins Co	0.00%	\$3,958
117	Pan Amer Life Ins Co	0.00%	\$3,401
118	Mony Life Ins Co	0.00%	\$3,170
119	Lincoln Benefit Life Co	0.00%	\$3,102
120	Standard Security Life Ins Co Of NY	0.00%	\$2,425
121	HM Life Ins Co	0.00%	\$2,351
122	Guarantee Trust Life Ins Co	0.00%	\$2,273
123	Monitor Life Ins Co Of NY	0.00%	\$2,205
124	Transamerica Financial Life Ins Co	0.00%	\$1,878
125	Provident Amer Life & Hlth Ins Co	0.00%	\$1,791
126	EPIC Life Ins Co	0.00%	\$1,707
127	Midland Natl Life Ins Co	0.00%	\$1,274
128	Loyal Amer Life Ins Co	0.00%	\$1,141
129	Ameritas Life Ins Corp	0.00%	\$1,130
130	National Benefit Life Ins Co	0.00%	\$1,042
131	John Hancock Life Ins Co USA	0.00%	\$1,042
132	Baltimore Life Ins Co	0.00%	\$1,028
133	Aurora Natl Life Assur Co	0.00%	\$1,003
134	Vantis Life Ins Co	0.00%	\$891
135	Madison Natl Life Ins Co Inc	0.00%	\$820
136	National Hlth Ins Co	0.00%	\$768
137	Shenandoah Life Ins Co	0.00%	\$725
138	First Penn Pacific Life Ins Co	0.00%	\$702
139	Pioneer Amer Ins Co	0.00%	\$696
140	First Hlth Life & Hlth Ins Co	0.00%	\$665
141	Manhattan Life Ins Co	0.00%	\$628
142	Guardian Ins & Ann Co Inc	0.00%	\$613
143	Western United Life Assur Co	0.00%	\$581
144	Paul Revere Life Ins Co	0.00%	\$576
145	Columbian Life Ins Co	0.00%	\$500
146	Genworth Life & Ann Ins Co	0.00%	\$342
147	Members Life Ins Co	0.00%	\$318
148	Lafayette Life Ins Co	0.00%	\$221
149	Penn Ins & Ann Co	0.00%	\$124
150	Continental Assur Co	0.00%	\$81
151	Pioneer Security Life Ins Co	0.00%	\$72
152	Celtic Ins Co	0.00%	\$8
153	Government Personnel Mut Life Ins Co	0.00%	(\$1,740)
	Total for Top 10 Insurers	73.72%	\$121,276,318
	Total for All Other Insurers	26.28%	\$43,224,771
	Total for All Insurers	100.00%	\$164,501,089

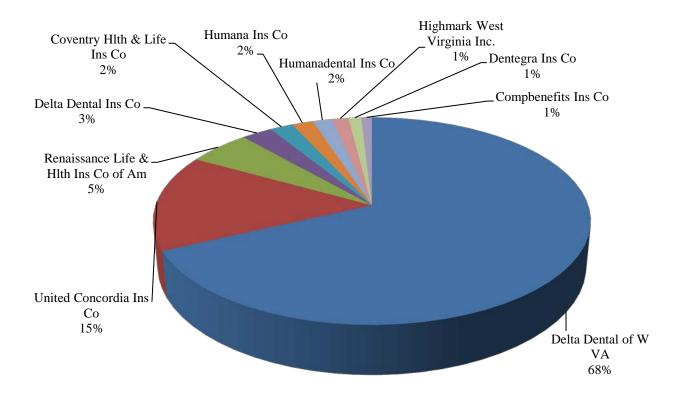
Group LifeGraph Reflects Top 10 Insurers' Percentage of Market



Health Insurers Reporting Dental Only

			Direct
		Percent Of	Premiums
Rank	Company Name	Market	Earned
1	Delta Dental of W VA	68.04%	\$23,388,665
2	United Concordia Ins Co	15.03%	\$5,166,310
3	Renaissance Life & Hlth Ins Co of Am	5.40%	\$1,855,159
4	Delta Dental Ins Co	2.63%	\$903,706
5	Coventry Hlth & Life Ins Co	2.00%	\$687,608
6	Humana Ins Co	1.81%	\$621,741
7	Humana Dental Ins Co.	1.68%	\$578,174
8	Highmark West Virginia Inc.	1.41%	\$484,538
9	Dentegra Ins Co	1.09%	\$373,383
10	Compbenefits Ins Co	0.90%	\$310,003
11	Pennsylvania Life Ins Co	0.02%	\$5,387
12	Health Care Serv Corp A Mut Legal Re	0.00%	\$228
	Total for Top 10 Insurers	99.98%	\$34,369,287
	Total for All Other Insurers	0.02%	\$5,615
	Total for All Insurers	100.00%	\$34,374,902

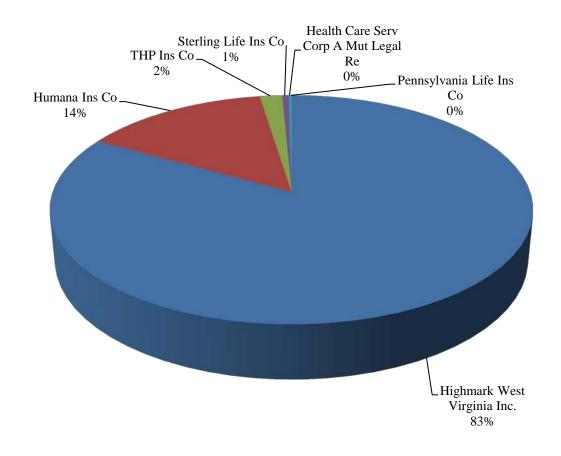
Health Insurers Reporting Dental Only



Health Insurers Reporting Medicare Supplement

Rank	Company Name	Percent Of Market	Direct Premiums Earned
1	Highmark West Virginia Inc.	83.17%	\$17,438,994
2	Humana Ins Co	14.36%	\$3,010,493
3	THP Ins Co	1.73%	\$363,484
4	Sterling Life Ins Co	0.51%	\$105,912
5	Health Care Serv Corp A Mut Legal Re	0.23%	\$48,717
6	Pennsylvania Life Ins Co	0.00%	\$5
	Total for Top 10 Insurers	100.00%	\$20,967,605
	Total for All Other Insurers		
	Total for All Insurers	100.00%	\$20,967,605

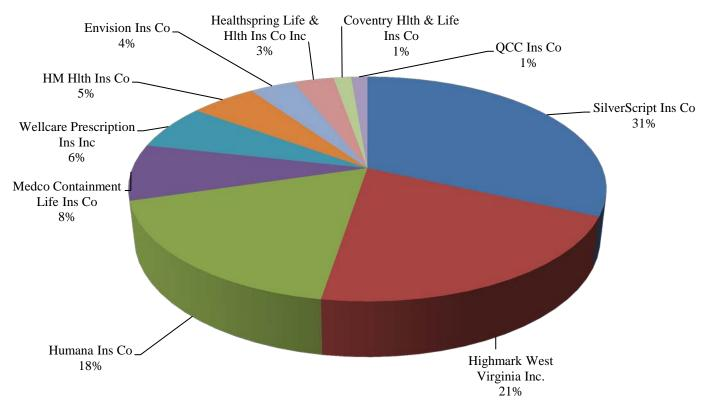
Health Insurers Reporting Medicare Supplement



Health Insurers Reporting Other

			Direct
		Percent Of	Premiums
Rank	Company Name	Market	Earned
1	SilverScript Ins Co	31.38%	\$43,449,139
2	Highmark West Virginia Inc.	20.53%	\$28,421,956
3	Humana Ins Co	17.56%	\$24,309,769
4	Medco Containment Life Ins Co	8.00%	\$11,076,808
5	Wellcare Prescription Ins Inc	6.45%	\$8,925,436
6	HM Hlth Ins Co	5.28%	\$7,308,716
7	Envision Ins Co	3.61%	\$4,999,110
8	Healthspring Life & Hlth Ins Co Inc	3.21%	\$4,444,528
9	Coventry Hlth & Life Ins Co	1.40%	\$1,941,394
10	QCC Ins Co	1.30%	\$1,806,186
11	Avalon Ins Co	0.71%	\$984,244
12	THP Ins Co	0.38%	\$527,956
13	Sterling Life Ins Co	0.17%	\$241,148
14	Pennsylvania Life Ins Co	0.03%	\$39,034
15	AmFirst Ins Co	0.00%	\$1,608
16	Humana Dental Ins Co	0.00%	\$493
17	Accendo Ins Co	-0.01%	(\$19,458)
	Total for Top 10 Insurers	98.72%	\$136,683,042
	Total for All Other Insurers	1.28%	\$1,775,025
	Total for All Insurers	100.00%	\$138,458,067

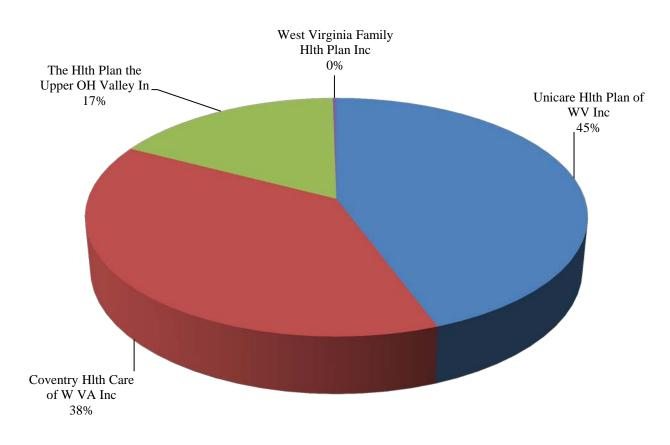
Health Insurers Reporting Other



Health Insurers Reporting Title XIX Medicaid

Rank	Company Name	Percent Of Market	Direct Premiums Earned
1	Unicare Hlth Plan of WV Inc	44.33%	\$275,467,103
2	Coventry Hlth Care of W VA Inc	38.29%	\$237,908,177
3	The Hlth Plan the Upper OH Valley In	17.11%	\$106,299,315
4	West Virginia Family Hlth Plan Inc	0.27%	\$1,698,059
	Total for Top 10 Insurers	100.00%	\$621,372,654
	Total for All Other Insurers		
	Total for All Insurers	100.00%	\$621,372,654

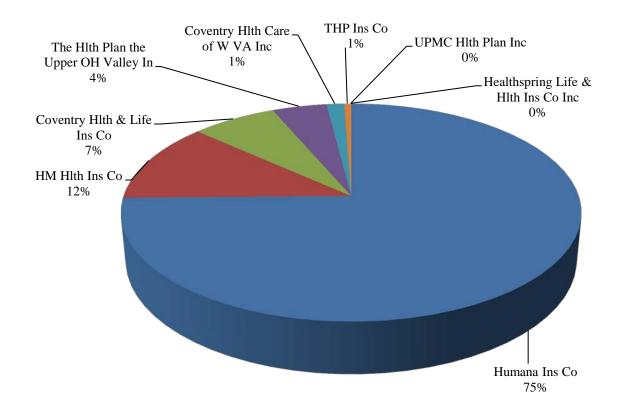
Health Insurers Reporting Title XIX Medicaid



Health Insurers Reporting Title XVIII Medicare

Rank	Company Name	Percent Of Market	Direct Premiums Earned
1	Humana Ins Co	74.74%	\$809,390,985
2	HM Hlth Ins Co	11.90%	\$128,828,177
3	Coventry Hlth & Life Ins Co	6.92%	\$74,982,655
4	The Hlth Plan the Upper OH Valley In	4.44%	\$48,034,418
5	Coventry Hlth Care of W VA Inc	1.43%	\$15,460,340
6	THP Ins Co	0.58%	\$6,233,091
7	UPMC Hlth Plan Inc	0.01%	\$58,696
8	Healthspring Life & Hlth Ins Co Inc	0.00%	(\$6,456)
	Total for Top 10 Insurers	100.00%	\$1,082,981,906
	Total for All Other Insurers		
	Total for All Insurers	100.00%	\$1,082,981,906

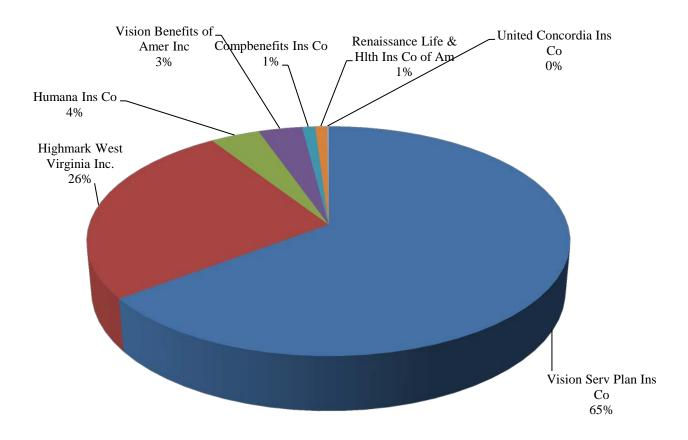
Health Insurers Reporting Title XVIII Medicare



Health Insurers Reporting Vision Only

Rank	Company Name	Percent Of Market	Direct Premiums Earned
1	Vision Serv Plan Ins Co	64.72%	\$5,166,109
2	Highmark West Virginia Inc.	26.08%	\$2,081,690
3	Humana Ins Co	3.80%	\$303,233
4	Vision Benefits of Amer Inc	3.37%	\$268,903
5	Compbenefits Ins Co	1.01%	\$80,402
6	Renaissance Life & Hlth Ins Co of Am	0.93%	\$73,929
7	United Concordia Ins Co	0.10%	\$8,178
	Total for Top 10 Insurers	100.00%	\$7,982,444
	Total for All Insurers	100.00%	\$7,982,444

Health Insurers Reporting Vision Only



Individual A&H Type Policies

			Direct
		Percent Of	Premiums
Rank	Company Name	Market	Earned
1	Highmark West Virginia Inc.	43.31%	\$138,529,215
2	American Family Life Assur Co of Col	6.79%	\$21,730,782
3	United Of Omaha Life Ins Co	3.58%	\$11,449,893
4	Bankers Life & Cas Co	2.91%	\$9,305,734
5	Continental Life Ins Co Brentwood	2.71%	\$8,653,674
6	Washington Natl Ins Co	2.69%	\$8,608,582
7	Combined Ins Co Of Amer	2.58%	\$8,237,668
8	Northwestern Mut Life Ins Co	2.32%	\$7,412,319
9	Genworth Life Ins Co	2.23%	\$7,144,773
10	State Farm Mut Auto Ins Co	1.98%	\$6,345,122
11	Colonial Life & Accident Ins Co	1.52%	\$4,846,493
12	Time Ins Co	1.42%	\$4,535,258
13	Northwestern Long Term Care Ins Co	1.30%	\$4,148,798
14	Omaha Ins Co	1.26%	\$4,039,080
15	Mutual Of Omaha Ins Co	1.16%	\$3,698,769
16	Bankers Fidelity Life Ins Co	1.15%	\$3,681,530
17	Colonial Penn Life Ins Co	1.01%	\$3,239,950
18	Provident Life & Accident Ins Co	0.93%	\$2,963,339
19	United Amer Ins Co	0.89%	\$2,835,495
20	Metropolitan Life Ins Co	0.88%	\$2,806,242
21	United World Life Ins Co	0.86%	\$2,754,336
22	Family Heritage Life Ins Co Of Amer	0.78%	\$2,488,775
23	American Fidelity Assur Co	0.73%	\$2,329,350
24	John Hancock Life Ins Co USA	0.63%	\$2,004,519
25	Order of United Commercial Travelers	0.58%	\$1,850,325
26	American Retirement Life Ins Co	0.52%	\$1,657,447
27	Massachusetts Mut Life Ins Co	0.49%	\$1,555,579
28	American Heritage Life Ins Co	0.47%	\$1,503,216
29	Berkshire Life Ins Co of Amer	0.46%	\$1,471,354
30	RiverSource Life Ins Co	0.42%	\$1,338,422
31	American Gen Life Ins Co	0.42%	\$1,334,967
32	Western & Southern Life Ins Co	0.41%	\$1,304,803
33	Transamerica Premier Life Ins Co	0.40%	\$1,270,052
34	Medico Ins Co	0.40%	\$1,267,206
35	Woodmen World Assur Life Assn	0.38%	\$1,211,675
36	United Teacher Assoc Ins Co	0.33%	\$1,050,675
37	American Income Life Ins Co	0.32%	\$1,021,127
38	Royal Neighbors Of Amer	0.28%	\$884,547
39	New York Life Ins Co	0.28%	\$884,521
40	Continental Gen Ins Co	0.27%	\$860,002
41	Unified Life Ins Co	0.26%	\$837,652
42	Forethought Life Ins Co	0.24%	\$765,504
43	Unum Life Ins Co Of Amer	0.24%	\$765,488
44	Loyal Amer Life Ins Co	0.24%	\$758,572
45	Gerber Life Ins Co	0.24%	\$756,783
46	USAA Life Ins Co	0.23%	\$750,218
47	American Alt Ins Corp	0.22%	\$716,629
48	Standard Life & Accident Ins Co	0.22%	\$707,394
49	Family Life Ins Co	0.22%	\$700,369
50	Physicians Mut Ins Co	0.21%	\$659,898
51	Paul Revere Life Ins Co	0.20%	\$647,824
52	Coventry Hlth Care of W VA Inc	0.20%	\$628,938
53	John Alden Life Ins Co	0.19%	\$597,563

Individual A&H Type Policies continued

			Direct
ъ.		Percent Of	Premiums
Rank	Company Name	Market	Earned
54	Nationwide Life Ins Co	0.19%	\$596,275
55 56	Equitable Life & Cas Ins Co	0.18%	\$566,589 \$542,100
56 57	Continental Cas Co	0.17%	\$543,199
57	Principal Life Ins Co	0.17%	\$539,211
58	Prudential Ins Co Of Amer	0.16%	\$519,810
59 60	National Teachers Assoc Life Ins Co Golden Rule Ins Co	0.15%	\$493,945
		0.15%	\$491,939
61	Constitution Life Ins Co	0.15%	\$481,653
62	Stonebridge Life Ins Co	0.13%	\$423,901
63	Thrivent Financial For Lutherans	0.13%	\$409,516
64 65	HCC Life Ins Co	0.12%	\$393,942
65	Transamerica Life Ins Co	0.12%	\$388,258
66 67	Allianz Life Ins Co Of N Amer	0.12%	\$375,050
	Lincoln Heritage Life Ins Co Merit Life Ins Co	0.12%	\$369,353
68		0.11%	\$348,679
69 70	Senior HIth Ins Co of PA	0.11%	\$343,240
70	Assurity Life Ins Co	0.11%	\$341,963
71	AXA Equitable Life Ins Co	0.11%	\$338,901
72 73	Chesapeake Life Ins Co	0.10%	\$335,180
73	MetLife Ins Co USA	0.10%	\$307,927
74 75	Standard Ins Co	0.09%	\$287,504
75 76	Guarantee Trust Life Ins Co	0.08%	\$271,252
76	Ohio Natl Life Assur Corp	0.08%	\$271,212
77	Sears Life Ins Co	0.08%	\$245,983
78 70	Athene Annuity & Life Assur Co	0.07%	\$238,609
79	Jackson Natl Life Ins Co	0.07%	\$235,465
80	Globe Life & Accident Ins Co	0.07%	\$229,703
81	Aetna Life Ins Co	0.07%	\$222,786
82	Ameritas Life Ins Corp	0.07%	\$218,721
83	Central United Life Ins Co	0.06%	\$203,045
84	Guardian Life Ins Co Of Amer	0.06%	\$199,505
85	Boston Mut Life Ins Co	0.06%	\$191,222
86	Teachers Ins & Ann Assoc Of Amer	0.06%	\$183,565
87	Kanawha Ins Co	0.05%	\$175,769
88	Protective Life Ins Co	0.05%	\$170,864
89	The Hith Plan the Upper OH Valley In	0.05%	\$152,551
90	Central States Ind Co Of Omaha	0.04%	\$140,803
91	Mony Life Ins Co	0.04%	\$139,669
92	Woodmen World Life Ins Soc	0.04%	\$138,776
93 94	Sterling Investors Life Ins Co	0.04%	\$132,934
	Ohio Natl Life Ins Co	0.04%	\$129,029
95	Union Security Ins Co	0.04%	\$128,962
96 07	Illinois Mut Life Ins Co	0.04%	\$127,795
97	Farm Family Life Ins Co	0.04%	\$122,266
98	Provident Amer Life & Hlth Ins Co	0.04%	\$122,049
99 100	Knights Of Columbus	0.04%	\$121,359
100	Lincoln Benefit Life Co	0.03%	\$106,444
101	Lincoln Natl Life Ins Co	0.03%	\$97,210
102	Professional Ins Co	0.03%	\$94,488
103	United Natl Life Ins Co Of Amer	0.03%	\$92,629 \$88,242
104	Liberty Natl Life Ins Co	0.03%	\$88,242
105	Freedom Life Ins Co Of Amer	0.03%	\$86,993
106	Conseco Life Ins Co	0.03%	\$85,919

Individual A&H Type Policies continued

			Direct
		Percent Of	Premiums
Rank	Company Name	Market	Earned
107	Shenandoah Life Ins Co	0.03%	\$83,057
108	Manhattan Life Ins Co	0.03%	\$82,190
109	Minnesota Life Ins Co	0.03%	\$81,089
110	Medamerica Ins Co	0.02%	\$79,177
111	Connecticut Gen Life Ins Co	0.02%	\$77,269
112	Genworth Life & Ann Ins Co	0.02%	\$76,716
113	American Republic Ins Co	0.02%	\$74,926
114	Federated Life Ins Co	0.02%	\$74,460
115	Marquette Natl Life Ins Co	0.02%	\$69,037
116	Government Personnel Mut Life Ins Co	0.02%	\$66,534
117	Centre Life Ins Co	0.02%	\$65,596
118	TIAA Cref Life Ins Co	0.02%	\$65,008
119	Cincinnati Life Ins Co	0.02%	\$54,254 \$51,765
120	Trustmark Ins Co	0.02%	\$51,765
121	John Hancock Life & Hlth Ins Co	0.02%	\$51,457
122	State Mut Ins Co	0.01%	\$47,614
123	American Continental Ins Co	0.01%	\$43,030
124 125	Independent Order Of Foresters Us Br	0.01% 0.01%	\$39,990 \$20,156
	National Union Fire Ins Co Of Pitts		\$39,156 \$37,883
126 127	Celtic Ins Co	0.01% 0.01%	
127	National Life Ins Co Pan Amer Life Ins Co	0.01%	\$36,590 \$34,783
128	Country Life Ins Co	0.01%	\$34,763 \$34,157
130	UPMC HIth Benefits Inc	0.01%	\$32,342
130	Markel Ins Co	0.01%	\$31,637
131	CMFG Life Ins Co	0.01%	\$31,525
133	Medico Corp Life Ins Co	0.01%	\$31,181
134	Central States H & L Co Of Omaha	0.01%	\$30,320
135	American Pioneer Life Ins Co	0.01%	\$29,026
136	Unicare Life & Hlth Ins Co	0.01%	\$28,118
137	American Natl Ins Co	0.01%	\$25,844
138	National Guardian Life Ins Co	0.01%	\$24,773
139	United Ins Co Of Amer	0.01%	\$23,920
140	Baltimore Life Ins Co	0.01%	\$23,329
141	Cigna Hlth & Life Ins Co	0.01%	\$23,167
142	American Progressive L&H Ins Of NY	0.01%	\$22,005
143	State Life Ins Co	0.01%	\$21,902
144	Everence Assn Inc	0.01%	\$20,937
145	Health Care Serv Corp A Mut Legal Re	0.01%	\$20,898
146	AF&L Ins Co	0.01%	\$20,166
147	Monarch Life Ins Co	0.01%	\$19,647
148	US Business of Canada Life Assur Co	0.01%	\$19,640
149	Life Ins Co Of N Amer	0.01%	\$18,717
150	LifeSecure Ins Co	0.01%	\$18,182
151	New Era Life Ins Co	0.01%	\$17,210
152	Mid West Natl Life Ins Co Of TN	0.01%	\$17,135
153	Pacificare Life & Hlth Ins Co	0.01%	\$16,234
154	Central Reserve Life Ins Co	0.01%	\$16,033
155	Reliastar Life Ins Co Of NY	0.00%	\$15,954
156	Reserve Natl Ins Co	0.00%	\$14,139
157	Philadelphia Amer Life Ins Co	0.00%	\$13,854
158	Union Fidelity Life Ins Co	0.00%	\$13,222
159	Lafayette Life Ins Co	0.00%	\$12,855

Individual A&H Type Policies continued

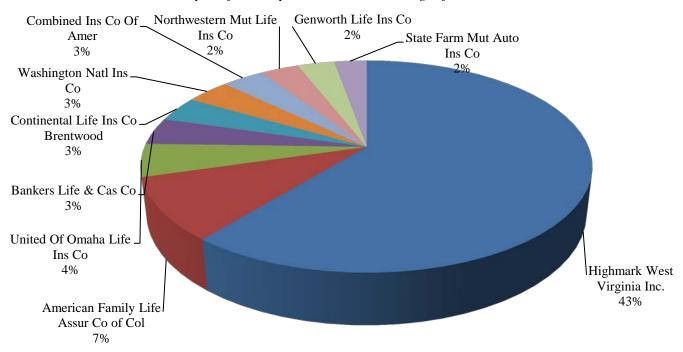
			Direct
		Percent Of	Premiums
Rank	Company Name	Market	Earned
160	United Security Assur Co Of PA	0.00%	\$12,280
161	Starmount Life Ins Co	0.00%	\$10,246
162	Symetra Life Ins Co	0.00%	\$9,630
163	New England Life Ins Co	0.00%	\$9,382
164	General Amer Life Ins Co	0.00%	\$8,827
165	Old Republic Ins Co	0.00%	\$7,936
166	Universal Guar Life Ins Co	0.00%	\$7,780
167	Erie Family Life Ins Co	0.00%	\$7,774
168	American Bankers Ins Co Of FL	0.00%	\$7,486
169	Travelers Ind Co	0.00%	\$7,460
170	Standard Security Life Ins Co Of NY	0.00%	\$7,250
171	United Healthcare Life Ins Co	0.00%	\$7,051
172	Great Amer Life Ins Co	0.00%	\$6,717
173	Jefferson Natl Life Ins Co	0.00%	\$6,586
174	Citizens Security Life Ins Co	0.00%	\$6,401
175	Physicians Life Ins Co	0.00%	\$5,855
176	Colorado Bankers Life Ins Co	0.00%	\$5,663
177	US Br Great West Life Assur Co	0.00%	\$5,406
178	Security Life Ins Co Of Amer	0.00%	\$5,314
179	Oxford Life Ins Co	0.00%	\$4,241
180	Penn Mut Life Ins Co	0.00%	\$4,041
181	Ability Ins Co	0.00%	\$3,934
182	American Labor Life Ins Co	0.00%	\$3,923
183	Hartford Life & Ann Ins Co	0.00%	\$3,760
184	Christian Fidelity Life Ins Co	0.00%	\$3,730
185	Athene Ann & Life Co	0.00%	\$3,194
186	American Republic Corp Ins Co	0.00%	\$3,062
187	Horace Mann Life Ins Co	0.00%	\$2,732
188	Nationwide Life & Ann Ins Co	0.00%	\$2,686
189	21st Century Premier Ins Co	0.00%	\$2,678
190	Fidelity Security Life Ins Co	0.00%	\$2,636
191	Federal Ins Co	0.00%	\$2,629
192	American Public Life Ins Co	0.00%	\$2,517
193	AAA Life Ins Co	0.00%	\$2,478
194	American United Life Ins Co	0.00%	\$2,390
195	Kansas City Life Ins Co	0.00%	\$1,952
196	Union Labor Life Ins Co	0.00%	\$1,782
197	Old Amer Ins Co	0.00%	\$1,726
198	Allstate Life Ins Co	0.00%	\$1,698
199	MTL Ins Co	0.00%	\$1,647
200	Companion Life Ins Co	0.00%	\$1,393
201	American Home Assur Co	0.00%	\$1,307
202	Modern Woodmen Of Amer	0.00%	\$853
203	Reliastar Life Ins Co	0.00%	\$706
204	Columbus Life Ins Co	0.00%	\$701
205	Transamerica Financial Life Ins Co	0.00%	\$674
206	Croatian Fraternal Union Of Amer	0.00%	\$571
207	Phoenix Life Ins Co	0.00%	\$539
208	Commercial Travelers Mut Ins Co	0.00%	\$488
209	Reliance Standard Life Ins Co	0.00%	\$469
210	United States Life Ins Co in the Cit	0.00%	\$394
211	Farmers New World Life Ins Co	0.00%	\$333

Individual A&H Type Policies continued

			Direct
		Percent Of	Premiums
Rank	Company Name	Market	Earned
212	Primerica Life Ins Co	0.00%	\$308
213	Security Life Of Denver Ins Co	0.00%	\$224
214	Teachers Protective Mut Life Ins Co	0.00%	\$214
215	Liberty Life Assur Co Of Boston	0.00%	\$160
216	First Investors Life Ins Co	0.00%	\$157
217	Voya Ins & Ann Co	0.00%	\$137
218	Banner Life Ins Co	0.00%	\$113
219	Transamerica Cas Ins Co	0.00%	\$108
220	Slovene Natl Benefit Society	0.00%	\$95
221	Old Republic Life Ins Co	0.00%	\$91
222	CICA Life Ins Co of Amer	0.00%	\$78
223	Life Ins Co Of The Southwest	0.00%	\$40
224	Oakwood Ins Co	0.00%	\$36
225	IA Amer Life Ins Co	0.00%	\$31
226	National Hlth Ins Co	0.00%	\$16
227	Federal Life Ins Co	0.00%	\$8
228	Columbian Mut Life Ins Co	0.00%	\$1
229	Sagicor Life Ins Co	0.00%	\$1
230	Commonwealth Ann & Life Ins Co	0.00%	(\$111)
231	National Cas Co	0.00%	(\$10,921)
	Total for Top 10 Insurers	71.11%	\$227,417,762
	Total for All Other Insurers	28.89%	\$92,415,882
	Total for All Insurers	100.00%	\$319,833,644

Individual A&H Type Policies

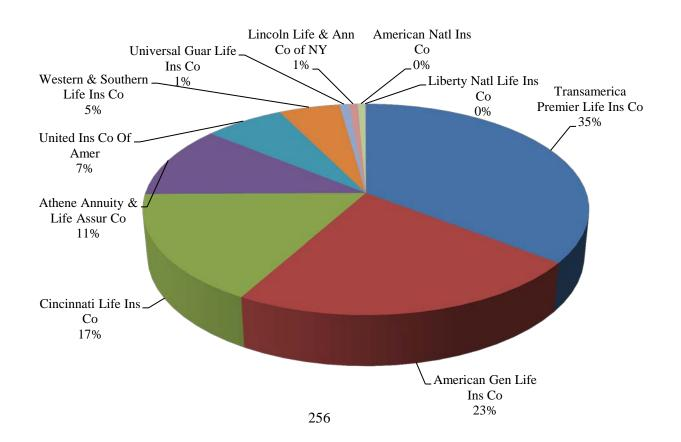
Graph Reflects Top 10 Insurers' Percentage of Market



Industrial Life

			Direct
		Percent Of	Premiums
Rank	Company Name	Market	Earned
1	Transamerica Premier Life Ins Co	35.74%	\$25,951
2	American Gen Life Ins Co	22.79%	\$16,549
3	Cincinnati Life Ins Co	16.84%	\$12,223
4	Athene Annuity & Life Assur Co	11.17%	\$8,108
5	United Ins Co Of Amer	6.77%	\$4,914
6	Western & Southern Life Ins Co	5.18%	\$3,763
7	Universal Guar Life Ins Co	0.79%	\$573
8	Lincoln Life & Ann Co of NY	0.74%	\$540
9	American Natl Ins Co	0.61%	\$441
10	Liberty Natl Life Ins Co	0.08%	\$61
11	Jackson Natl Life Ins Co	0.07%	\$50
12	National Guardian Life Ins Co	0.02%	\$14
13	Citizens Security Life Ins Co	0.01%	\$5
14	Union Security Ins Co	0.00%	\$3
15	Baltimore Life Ins Co	-0.82%	(\$592)
	Total for Top 10 Insurers	100.72%	\$73,123
	Total for All Other Insurers	-0.72%	(\$520)
	Total for All Insurers	100.00%	\$72,603

Industrial Life
Graph Reflects Top 10 Insurers' Percentage of Market



Long Term Care

			Direct
		Percent Of	Premiums
Rank	Company Name	Market	Earned
1	Transamerica Premier Life Ins Co	25.76%	\$3,967,584,264
2	Genworth Life Ins Co	15.64%	\$2,408,544,164
3	John Hancock Life Ins Co USA	9.92%	\$1,527,460,666
4	Metropolitan Life Ins Co	5.15%	\$792,897,231
5	John Hancock Life & Hlth Ins Co	4.02%	\$618,813,319
6	Unum Life Ins Co Of Amer	3.43%	\$528,791,716
7	Continental Cas Co	3.29%	\$507,208,230
8	Northwestern Long Term Care Ins Co	3.25%	\$501,243,874
9	Bankers Life & Cas Co	3.08%	\$474,661,714
10	Transamerica Life Ins Co	2.95%	\$454,153,049
11	Prudential Ins Co Of Amer	2.45%	\$377,830,817
12	New York Life Ins Co	1.59%	\$244,328,154
13	Mutual Of Omaha Ins Co	1.50%	\$230,778,945
14	MetLife Ins Co USA	1.46%	\$225,273,427
15	RiverSource Life Ins Co	1.37%	\$211,356,774
16	Massachusetts Mut Life Ins Co	1.36%	\$208,821,277
17	State Farm Mut Auto Ins Co	1.33%	\$205,396,414
18	Thrivent Financial For Lutherans	1.28%	\$196,506,546
19	Allianz Life Ins Co Of N Amer	1.21%	\$186,617,596
20	Senior Hlth Ins Co of PA	0.96%	\$148,032,183
21	Medamerica Ins Co	0.57%	\$87,529,443
22	Union Security Ins Co	0.54%	\$83,396,991
23	United Of Omaha Life Ins Co	0.50%	\$77,139,874
24	Ability Ins Co Lincoln Benefit Life Co	0.49%	\$75,466,398 \$73,664,875
25 26	Berkshire Life Ins Co of Amer	0.48%	\$73,664,875
27		0.43% 0.42%	\$65,690,132
28	United Teacher Assoc Ins Co	0.42%	\$64,898,956
28 29	Time Ins Co	0.41%	\$63,362,094 \$62,429,832
30	Equitable Life & Cas Ins Co	0.41%	
31	Knights Of Columbus Physicians Mut Ins Co	0.33%	\$54,519,174 \$51,492,964
32	CMFG Life Ins Co	0.33%	\$47,731,684
33	Kanawha Ins Co	0.31%	\$47,731,084
33 34	Aetna Life Ins Co	0.29%	\$43,843,704 \$44,340,726
35	Provident Life & Accident Ins Co	0.25%	\$38,259,584
36	Country Life Ins Co	0.23%	\$30,239,384
37	Guarantee Trust Life Ins Co	0.21%	\$29,647,002
38	United Security Assur Co Of PA	0.19%	\$29,446,428
39	American Family Life Assur Co of Col	0.19%	\$27,991,143
40	Continental Gen Ins Co	0.18%	\$27,474,422
41	State Life Ins Co	0.17%	\$26,053,928
42	American Fidelity Assur Co	0.17%	\$23,106,129
43	AF&L Ins Co	0.15%	\$22,858,600
44	Jackson Natl Life Ins Co	0.15%	\$22,373,747
45	American Gen Life Ins Co	0.14%	\$20,858,055
46	Washington Natl Ins Co	0.11%	\$17,550,000
47	LifeSecure Ins Co	0.11%	\$17,143,118
48	Teachers Ins & Ann Assoc Of Amer	0.11%	\$17,143,118
49	John Alden Life Ins Co	0.07%	\$11,273,609
50	American Heritage Life Ins Co	0.06%	\$8,869,528
51	Stonebridge Life Ins Co	0.06%	\$8,508,090
52	United Amer Ins Co	0.05%	\$8,266,841
53	American Republic Ins Co	0.05%	\$7,045,672
55	American republic ins Co	0.03/0	Ψ1,073,012

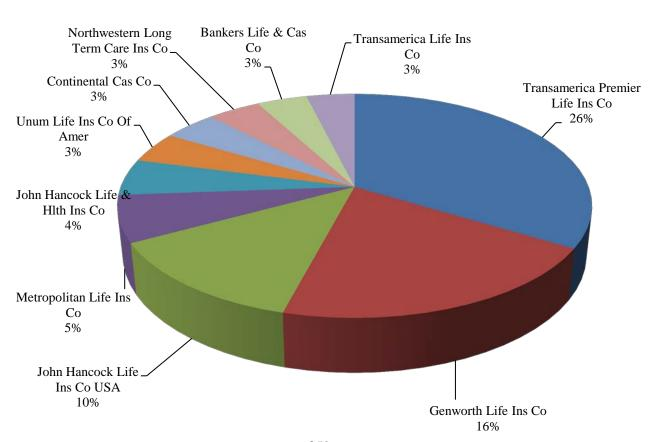
Long Term Care continued

			Direct
		Percent Of	Premiums
Rank	Company Name	Market	Earned
54	Pennsylvania Life Ins Co	0.04%	\$6,651,174
55	TIAA Cref Life Ins Co	0.04%	\$6,565,408
56	Genworth Life & Ann Ins Co	0.04%	\$6,244,034
57	Farmers New World Life Ins Co	0.04%	\$6,224,454
58	Teachers Protective Mut Life Ins Co	0.04%	\$6,168,501
59	Transamerica Financial Life Ins Co	0.04%	\$5,592,987
60	American Pioneer Life Ins Co	0.04%	\$5,505,669
61	Principal Life Ins Co	0.03%	\$4,719,493
62	Forethought Life Ins Co	0.03%	\$4,288,525
63	Lincoln Natl Life Ins Co	0.03%	\$4,108,921
64	American Progressive L&H Ins Of NY	0.03%	\$3,950,623
65	Medico Ins Co	0.02%	\$3,057,119
66	Hartford Life Ins Co	0.02%	\$2,925,404
67	Assurity Life Ins Co	0.02%	\$2,829,016
68	Health Care Serv Corp A Mut Legal Re	0.02%	\$2,725,608
69 - 3	Cincinnati Life Ins Co	0.02%	\$2,679,651
70	Woodmen World Life Ins Soc	0.02%	\$2,617,803
71	Great Amer Life Ins Co	0.02%	\$2,600,503
72	Minnesota Life Ins Co	0.02%	\$2,536,694
73	Allstate Life Ins Co	0.01%	\$2,242,444
74	Standard Life & Accident Ins Co	0.01%	\$2,211,203
75 7.5	Central States H & L Co Of Omaha	0.01%	\$1,530,178
76	Combined Ins Co Of Amer	0.01%	\$1,338,060
77 7 0	United States Life Ins Co in the Cit	0.01%	\$1,302,102
78 70	Fidelity Life Assn A Legal Reserve L	0.01%	\$1,229,107
79	Reserve Natl Ins Co	0.01%	\$1,204,126
80	Sentry Ins A Mut Co	0.01%	\$1,133,385
81	Constitution Life Ins Co	0.01%	\$1,033,033
82	Continental Life Ins Co Brentwood	0.01%	\$855,270
83	Christian Fidelity Life Ins Co	0.00%	\$622,575
84	Madison Natl Life Ins Co Inc	0.00%	\$571,774
85	Central United Life Ins Co	0.00%	\$522,043
86	Sentry Life Ins Co	0.00%	\$480,177
87	Union Labor Life Ins Co	0.00%	\$278,576
88	American United Life Ins Co	0.00%	\$241,972
89	Highmark Cas Ins Co	0.00%	\$150,280
90	Manhattan Natl Life Ins Co	0.00%	\$150,086
91	State Mut Ins Co	0.00%	\$142,489
92	Nationwide Life & Ann Ins Co	0.00%	\$138,242
93	Voya Retirement Ins & Ann Co	0.00%	\$110,915
94	Dearborn Natl Life Ins Co	0.00%	\$102,112
95	Sterling Life Ins Co	0.00%	\$102,051
96	Baltimore Life Ins Co	0.00%	\$101,991
97	Reliastar Life Ins Co	0.00%	\$90,958
98	Longevity Ins Co	0.00%	\$90,679
99	Mid West Natl Life Ins Co Of TN	0.00%	\$88,612
100	Unicare Life & Hlth Ins Co	0.00%	\$88,537
101	Old Amer Ins Co	0.00%	\$79,618
102	Trustmark Ins Co	0.00%	\$76,233
103	Loyal Amer Life Ins Co	0.00%	\$75,883
104	Gerber Life Ins Co	0.00%	\$66,194
105	Colonial Penn Life Ins Co	0.00%	\$62,596 \$50,425
106	Primerica Life Ins Co	0.00%	\$59,425

Long Term Care continued

Rank	Company Name	Percent Of Market	Direct Premiums Earned
107	New Era Life Ins Co	0.00%	\$39,547
108	American Hlth & Life Ins Co	0.00%	\$35,018
109	HM Life Ins Co	0.00%	\$33,535
110	United Natl Life Ins Co Of Amer	0.00%	\$22,858
111	Sagicor Life Ins Co	0.00%	\$19,610
112	Colonial Life & Accident Ins Co	0.00%	\$19,365
113	First Penn Pacific Life Ins Co	0.00%	\$18,030
114	Conseco Life Ins Co	0.00%	\$14,043
115	Bankers Fidelity Life Ins Co	0.00%	\$11,033
116	Philadelphia Amer Life Ins Co	0.00%	\$9,855
117	XL Life Ins & Ann Co	0.00%	\$8,302
118	Pioneer Mut Life Ins Co	0.00%	\$7,213
119	Mony Life Ins Co	0.00%	\$4,040
120	West Coast Life Ins Co	0.00%	\$3,158
121	Order of United Commercial Travelers	0.00%	\$2,103
122	Genesis Ins Co	-0.02%	(\$3,548,013)
	Total for Top 10 Insurers	76.48%	\$11,781,358,227
	Total for All Other Insurers	23.52%	\$3,622,418,040
	Total for All Insurers	100.00%	\$15,403,776,267

Long Term Care
Graph Reflects Top 10 Insurers' Percentage of Market



Ordinary Life

			Direct
		Percent Of	Premiums
Rank	Company Name	Market	Earned
1	Northwestern Mut Life Ins Co	11.00%	\$48,360,123
2	State Farm Life Ins Co	6.79%	\$29,833,598
3	Transamerica Premier Life Ins Co	3.99%	\$17,558,185
4	American Gen Life Ins Co	3.56%	\$15,671,916
5	Lincoln Natl Life Ins Co	3.46%	\$15,204,420
6	John Hancock Life Ins Co USA	2.72%	\$11,977,020
7	New York Life Ins Co	2.63%	\$11,570,435
8	Massachusetts Mut Life Ins Co	2.49%	\$10,963,239
9	United Of Omaha Life Ins Co	2.47%	\$10,847,266
10	American Income Life Ins Co	2.22%	\$9,758,341
11	Pruco Life Ins Co	1.90%	\$8,365,584
12	Metropolitan Life Ins Co	1.87%	\$8,228,956
13	Hartford Life & Ann Ins Co	1.84%	\$8,096,245
14	Prudential Ins Co Of Amer	1.82%	\$7,995,974
15	Erie Family Life Ins Co	1.65%	\$7,265,155
16	Transamerica Life Ins Co	1.65%	\$7,261,928
17	AXA Equitable Life Ins Co	1.62%	\$7,116,034
18	Great W Life & Ann Ins Co	1.61%	\$7,078,332
19	Nationwide Life & Ann Ins Co	1.61%	\$7,076,903
20	MetLife Ins Co USA	1.40%	\$6,173,808
21	Bankers Life & Cas Co	1.40%	\$6,144,378
22	Guardian Life Ins Co Of Amer	1.40%	\$6,142,131
23	Genworth Life & Ann Ins Co	1.16%	\$5,106,800
24	Nationwide Life Ins Co	1.15%	\$5,051,497
25	Protective Life Ins Co	1.11%	\$4,861,426
26	Western & Southern Life Ins Co	1.08%	\$4,731,578
27	Primerica Life Ins Co	1.08%	\$4,729,765
28	TIAA Cref Life Ins Co	0.95%	\$4,169,074
29	Western Southern Life Assur Co	0.95%	\$4,163,572
30	Midland Natl Life Ins Co	0.89%	\$3,895,230
31	Lincoln Benefit Life Co	0.88%	\$3,873,674
32	Minnesota Life Ins Co	0.87%	\$3,838,452
33	Pacific Life Ins Co	0.82%	\$3,614,362
34	Farm Family Life Ins Co	0.80%	\$3,527,657
35	Globe Life & Accident Ins Co	0.74%	\$3,270,069
36	Ameritas Life Ins Corp	0.74%	\$3,240,688
37	New York Life Ins & Ann Corp	0.70%	\$3,079,651
38	Liberty Life Assur Co Of Boston	0.68%	\$2,992,230
39	Lincoln Heritage Life Ins Co	0.68%	\$2,982,769
40	RiverSource Life Ins Co	0.65%	\$2,872,054
41	Gerber Life Ins Co	0.61%	\$2,690,030
42	Reliastar Life Ins Co	0.59%	\$2,612,216
43	Penn Mut Life Ins Co	0.57%	\$2,520,475
44	Cincinnati Life Ins Co	0.56%	\$2,473,187
45	Provident Life & Accident Ins Co	0.56%	\$2,452,903
46	Jackson Natl Life Ins Co	0.53%	\$2,315,884
47	Combined Ins Co Of Amer	0.51%	\$2,237,533
48	Colonial Penn Life Ins Co	0.51%	\$2,237,420
49 50	Motorists Life Ins Co	0.47%	\$2,087,244
50 51	USAA Life Ins Co	0.47%	\$2,086,088
51 52	North Amer Co Life & Hlth Ins	0.47%	\$2,053,454
52 53	Physicians Life Ins Co	0.46%	\$2,029,248
53	New England Life Ins Co	0.46%	\$2,028,148

Rank Company Name Market Earned 54 Banner Life Ins Co 0.46% \$2,009,673 55 Horace Man Life Ins Co 0.45% \$1,992,238 56 American Nafl Ins Co 0.44% \$1,861,079 57 Colonial Life & Accident Ins Co 0.41% \$1,790,590 58 Allstate Life Ins Co 0.41% \$1,790,590 60 Teachers Ins & Ann Assoc Of Amer 0.37% \$1,646,673 61 Old Amer Ins Co 0.35% \$1,527,982 62 American Family Life Assur Co of Col 0.35% \$1,527,982 63 Lafayette Life Ins Co 0.32% \$1,417,221 64 Athene Annuity & Life Assur Co 0.32% \$1,406,173 65 Gemorth Life Ins Co 0.31% \$1,354,549 66 CMFG Life Ins Co 0.31% \$1,354,549 67 Washington Nutl Ins Co 0.31% \$1,327,046 68 Athene Ann & Elic Co 0.33% \$1,327,046 68 Athene Annui & Life Ins Co 0.29%<				Direct
54 Banner Life Ins Co 0.46% \$2,009,673 55 Horace Man Life Ins Co 0.45% \$1,92,238 56 American Natl Ins Co 0.42% \$1,861,079 57 Colonial Life & Accident Ins Co 0.41% \$1,790,390 58 Allstate Life Ins Co 0.41% \$1,790,590 60 Teachers Ins & Ann Assoc Of Amer 0.37% \$1,646,673 61 Old Amer Ins Co 0.36% \$1,595,594 62 American Family Life Assur Co of Col 0.35% \$1,527,982 63 Lafayette Life Ins Co 0.32% \$1,417,221 64 Athene Annuity & Life Assur Co 0.32% \$1,406,173 65 Genworth Life Ins Co 0.31% \$1,364,377 66 CMFG Life Ins Co 0.31% \$1,361,654 68 Athene Ann & Life Co 0.31% \$1,327,046 69 General Amer Life Ins Co 0.29% \$1,278,313 70 Principal Life Ins Co 0.29% \$1,238,783 71 Mony Life Ins Co Of Amer				
55 Horace Mam Life Ins Co 0.45% \$1,992,238 56 American Natl Ins Co 0.42% \$1,861,079 57 Colonial Life & Accident Ins Co 0.41% \$1,796,818 58 Allstate Life Ins Co 0.43% \$1,688,531 60 Deston Mut Life Ins Co 0.35% \$1,646,673 61 Old Amer Ins Co 0.36% \$1,595,594 62 American Family Life Assur Co of Col 0.35% \$1,527,982 63 Lafayette Life Ins Co 0.32% \$1,417,221 64 Athene Annuity & Life Assur Co 0.32% \$1,406,173 65 Genworth Life Ins Co 0.32% \$1,406,173 66 CMFG Life Ins Co 0.31% \$1,364,377 67 Washington Natl Ins Co 0.31% \$1,364,377 68 Athene Anna E Life Co 0.30% \$1,327,046 68 Athene Anna E Life Co 0.29% \$1,278,313 70 Principal Life Ins Co 0.29% \$1,233,704 68 Athene Anna E Life Co 0.29%<				
56 American Natl Ins Co 0.42% \$1.861,079 57 Colonial Life Ins Co 0.41% \$1.796,818 58 Allstate Life Ins Co 0.41% \$1.790,590 59 Boston Mut Life Ins Co 0.33% \$1.686,573 60 Teachers Ins & Ann Assoc Of Amer 0.37% \$1.646,673 61 Old Amer Ins Co 0.36% \$1.595,594 62 American Family Life Assur Co of Col 0.35% \$1.527,982 63 Lafayette Life Ins Co 0.32% \$1.407,211 64 Athene Annuity & Life Assur Co 0.32% \$1.406,173 65 Genworth Life Ins Co 0.32% \$1.385,459 66 CMFG Life Ins Co 0.31% \$1.364,377 67 Washington Natl Ins Co 0.31% \$1.364,377 68 Athene Ann & Life Co 0.30% \$1.327,046 69 General Amer Life Ins Co 0.29% \$1.278,313 70 Principal Life Ins Co 0.29% \$1.238,379 71 Mony Life Ins Co Of Amer 0.				
57 Colonial Life & Accident Ins Co 0.41% \$1,790,590 59 Boston Mut Life Ins Co 0.3% \$1,790,590 59 Boston Mut Life Ins Co 0.3% \$1,688,531 60 Teachers Ins & Ann Assoc Of Amer 0.3% \$1,688,531 61 Old Amer Ins Co 0.30% \$1,595,594 62 American Family Life Assur Co of Col 0.35% \$1,417,221 63 Lafayette Life Ins Co 0.32% \$1,406,173 65 Genworth Life Ins Co 0.32% \$1,406,173 66 CMFG Life Ins Co 0.31% \$1,364,377 67 Washington Natl Ins Co 0.31% \$1,364,377 68 Athene Anne Life Ins Co 0.29% \$1,278,313 69 General Amer Life Ins Co 0.29% \$1,278,313 70 Principal Life Ins Co 0.29% \$1,278,313 71 Mony Life Ins Co Of Amer 0.28% \$1,238,797 72 Moin Sal Life Ins Co 0.25% \$1,102,837 73 West Coast Life Ins Co <				
58 Allstate Life Ins Co 0.41% \$1,790,590 59 Boston Mut Life Ins Co 0.38% \$1,688,531 60 Teachers Ins & Ann Assoc Of Amer 0.37% \$1,646,673 61 Old Amer Ins Co 0.35% \$1,525,594 62 American Family Life Assur Co of Col 0.35% \$1,472,21 64 Athene Annuity & Life Assur Co 0.32% \$1,406,173 65 Genworth Life Ins Co 0.32% \$1,385,459 66 CMFG Life Ins Co 0.31% \$1,364,377 67 Washington Natl Ins Co 0.31% \$1,364,377 68 Athene Ann & Life Co 0.30% \$1,223,7046 69 General Amer Life Ins Co 0.29% \$1,238,733 70 Principal Life Ins Co 0.29% \$1,238,733 71 Mony Life Ins Co O Amer 0.28% \$1,238,733 72 Ohio Natl Life Assur Corp 0.27% \$1,166,389 73 West Coast Life Ins Co 0.26% \$1,141,032 74 Texas Life Ins Co				
59 Boston Mut Life Ins Co 0.38% \$1,686,831 60 Teachers Ins & Ann Assoc Of Amer 0.37% \$1,646,673 61 Old Amer Ins Co 0.36% \$1,595,594 62 American Family Life Assur Co of Col 0.35% \$1,292,7982 63 Lafayette Life Ins Co 0.32% \$1,406,173 65 Genworth Life Ins Co 0.32% \$1,364,377 66 CMFG Life Ins Co 0.31% \$1,364,377 67 Washington Natl Ins Co 0.31% \$1,364,377 68 Athene Ann & Life Co 0.30% \$1,237,946 69 General Amer Life Ins Co 0.29% \$1,278,813 70 Principal Life Ins Co 0.29% \$1,278,813 71 Mony Life Ins Co Of Amer 0.28% \$1,238,973 72 Ohio Natl Life Assur Cor 0.26% \$1,140,828 73 West Coast Life Ins Co 0.25% \$1,102,837 74 Texas Life Ins Co 0.25% \$1,002,837 75 US Br Sun Life Assur Cor Cof Canada				
60 Teachers Ins & Ann Assoc Of Amer 0.37% \$1,646,673 61 Old Amer Ins Co 0.36% \$1,595,594 62 American Family Life Assur Co 0.32% \$1,417,221 64 Athene Annuity & Life Assur Co 0.32% \$1,406,173 65 Genworth Life Ins Co 0.32% \$1,385,459 66 CMFG Life Ins Co 0.31% \$1,364,377 67 Washington Natl Ins Co 0.31% \$1,364,377 68 Athene Ann & Life Co 0.30% \$1,237,046 69 General Amer Life Ins Co 0.29% \$1,278,313 70 Principal Life Ins Co 0.29% \$1,238,783 71 Mony Life Ins Co Of Amer 0.28% \$1,238,783 72 Ohio Natl Life Ins Co 0.26% \$1,141,032 73 West Coast Life Ins Co 0.26% \$1,141,032 74 Texas Life Ins Co 0.25% \$1,008,878 75 US Br Sun Life Assur Co of Canada 0.23% \$1,008,878 76 Ohio Natl Life Ins Co <t< td=""><td></td><td></td><td></td><td></td></t<>				
61 Old Amer Ins Co 0.36% \$1,595,594 62 American Family Life Assur Co 0.32% \$1,417,221 63 Lafayette Life Ins Co 0.32% \$1,406,173 65 Genworth Life Ins Co 0.32% \$1,306,173 66 CMFG Life Ins Co 0.31% \$1,364,437 67 Washington Natl Ins Co 0.31% \$1,361,654 68 Athene Ann & Life Co 0.30% \$1,278,813 69 General Amer Life Ins Co 0.29% \$1,278,813 70 Principal Life Ins Co 0.29% \$1,278,813 71 Mony Life Ins Co Of Amer 0.28% \$1,238,783 72 Ohio Natl Life Assur Corp 0.27% \$1,166,389 73 West Coast Life Ins Co 0.25% \$1,102,837 74 Texas Life Ins Co 0.25% \$1,102,837 75 US Br. Sun Life Assur Co of Canada 0.23% \$1,008,878 76 Ohio Natl Life Ins Co 0.23% \$1,008,878 77 Shenandoah Life Ins Co 0.23%				
62 American Family Life Assur Co of Col 0.35% \$1,472,21 64 Athene Annuity & Life Assur Co 0.32% \$1,406,173 65 Genworth Life Ins Co 0.32% \$1,386,459 66 CMFG Life Ins Co 0.31% \$1,364,457 67 Washington Natl Ins Co 0.31% \$1,361,654 68 Athene Ann & Life Co 0.29% \$1,278,313 69 General Amer Life Ins Co 0.29% \$1,278,313 70 Principal Life Ins Co 0.29% \$1,278,313 71 Mony Life Ins Co Of Amer 0.28% \$1,238,973 72 Ohio Natl Life Assur Corp 0.27% \$1,166,389 73 West Coast Life Ins Co 0.26% \$1,114,1032 74 Texas Life Ins Co 0.25% \$1,102,837 75 US Br Sun Life Assur Co of Canada 0.23% \$1,004,878 76 Ohio Natl Life Ins Co 0.23% \$1,000,878 77 Shenadosh Life Ins Co 0.23% \$1,000,878 78 American Fidelity Assur Co				
63 Lafayette Life Ins Co 0.32% \$1,417,221 64 Athene Annuity & Life Assur Co 0.32% \$1,486,173 65 Genworth Life Ins Co 0.33% \$1,388,459 66 CMFG Life Ins Co 0.31% \$1,364,377 67 Washington Natl Ins Co 0.30% \$1,327,046 68 Athene Ann & Life Co 0.29% \$1,278,313 69 General Amer Life Ins Co 0.29% \$1,278,313 70 Principal Life Ins Co 0.29% \$1,253,597 71 Mony Life Ins Co Of Amer 0.28% \$1,238,783 72 Ohio Natl Life Assur Corp 0.27% \$1,166,389 73 West Coast Life Ins Co 0.26% \$1,141,032 74 Texas Life Ins Co 0.25% \$1,102,837 75 US Br Sun Life Assur Co of Canada 0.23% \$1,000,878 76 Ohio Natl Life Ins Co 0.23% \$1,000,874 77 Shenandoah Life Ins Co 0.23% \$1,000,874 78 American Fidelity Assur Co 0				
64 Althene Annuity & Life Assur Co 0.32% \$1,385,459 65 Genworth Life Ins Co 0.31% \$1,385,459 66 CMFG Life Ins Co 0.31% \$1,361,654 67 Washington Natl Ins Co 0.30% \$1,327,654 68 Athene Ann & Life Co 0.30% \$1,278,513 70 Principal Life Ins Co 0.29% \$1,278,513 70 Principal Life Ins Co 0.29% \$1,238,783 71 Mony Life Ins Co O Amer 0.28% \$1,238,783 72 Ohio Natl Life Assur Corp 0.27% \$1,163,89 73 West Coast Life Ins Co 0.25% \$1,114,83 74 Texas Life Ins Co 0.25% \$1,104,83 75 US Br Sun Life Assur Co of Canada 0.23% \$1,004,83 76 Ohio Natl Life Ins Co 0.23% \$1,004,83 77 Shenandoah Life Ins Co 0.23% \$1,000,878 78 American Fidelity Assur Co 0.23% \$1,000,878 79 Symetra Life Ins Co 0.23%		•		
65 Genworth Life Ins Co 0.32% \$1,385,459 66 CMFG Life Ins Co 0.31% \$1,361,654 67 Washington Natl Ins Co 0.31% \$1,361,654 68 Athene Ann & Life Co 0.29% \$1,278,313 70 Principal Life Ins Co 0.29% \$1,253,597 71 Mony Life Ins Co Of Amer 0.28% \$1,238,783 72 Ohio Natl Life Assur Corp 0.27% \$1,166,389 73 West Coast Life Ins Co 0.26% \$1,141,032 74 Texas Life Ins Co 0.25% \$1,102,837 75 US Br Sun Life Assur Co of Canada 0.23% \$1,004,783 76 Ohio Natl Life Ins Co 0.23% \$1,000,574 78 American Fidelity Assur Co 0.23% \$1,000,574 78 American Fidelity Assur Co 0.23% \$992,129 79 Symetra Life Ins Co 0.20% \$888,221 80 State Life Ins Co 0.20% \$887,249 81 Baltimore Life Ins Co 0.18% <t< td=""><td></td><td>•</td><td></td><td></td></t<>		•		
66 CMFG Life Ins Co 0.31% \$1,364,377 67 Washington Natl Ins Co 0.31% \$1,327,046 68 Athene Ann & Life Co 0.30% \$1,327,046 69 General Amer Life Ins Co 0.29% \$1,278,313 70 Principal Life Ins Co 0.29% \$1,253,597 71 Mony Life Ins Co Of Amer 0.28% \$1,238,783 72 Ohio Natl Life Assur Corp 0.26% \$1,141,032 73 West Coast Life Ins Co 0.26% \$1,141,032 74 Texas Life Ins Co 0.25% \$1,102,837 75 US Br Sun Life Assur Co of Canada 0.23% \$1,008,878 76 Ohio Natl Life Ins Co 0.23% \$1,008,878 77 Shenandoah Life Ins Co 0.23% \$1,000,878 78 American Fidelity Assur Co 0.23% \$1,000,574 78 American Fidelity Assur Co 0.23% \$1,000,574 81 Baltimore Life Ins Co 0.20% \$888,221 80 State Life Ins Co 0.18%				
67 Washington Natl Ins Co 0.31% \$1,321,046 68 Athene Ann & Life Co 0.30% \$1,237,046 69 General Amer Life Ins Co 0.29% \$1,278,313 70 Principal Life Ins Co 0.29% \$1,253,597 71 Mony Life Ins Co Of Amer 0.28% \$1,238,783 72 Ohio Natl Life Assur Corp 0.27% \$1,166,389 73 West Coast Life Ins Co 0.26% \$1,141,032 74 Texas Life Ins Co 0.25% \$1,102,837 75 US Br Sun Life Assur Co of Canada 0.23% \$1,001,878 76 Ohio Natl Life Ins Co 0.23% \$1,000,574 78 American Fidelity Assur Co 0.23% \$1,000,574 78 American Fidelity Assur Co 0.23% \$1,000,574 78 American Fidelity Assur Co 0.23% \$1,000,574 80 State Life Ins Co 0.20% \$887,249 81 Baltimore Life Ins Co 0.20% \$887,249 82 Metropolitan Tower Life Ins Co				
68 Athene Ann & Life Co 0.30% \$1,327,046 69 General Amer Life Ins Co 0.29% \$1,278,313 70 Principal Life Ins Co 0.29% \$1,253,597 71 Mony Life Ins Co Of Amer 0.28% \$1,238,783 72 Ohio Natl Life Assur Corp 0.27% \$1,166,389 73 West Coast Life Ins Co 0.25% \$1,141,032 74 Texas Life Ins Co 0.25% \$1,101,2837 75 US Br Sun Life Assur Co of Canada 0.23% \$1,004,783 76 Ohio Natl Life Ins Co 0.23% \$1,008,787 78 American Fidelity Assur Co 0.23% \$1,000,574 78 American Fidelity Assur Co 0.23% \$992,129 79 Symetra Life Ins Co 0.20% \$888,221 80 State Life Ins Co 0.20% \$882,221 81 Baltimore Life Ins Co 0.18% \$808,837 82 Metropolitan Tower Life Ins Co 0.17% \$756,906 83 Fidelity & Guar Life Ins Co 0				
69 General Amer Life Ins Co 0.29% \$1,278,313 70 Principal Life Ins Co 0.29% \$1,233,597 71 Mony Life Ins Co of Amer 0.28% \$1,238,783 72 Ohio Natl Life Assur Corp 0.27% \$1,166,389 73 West Coast Life Ins Co 0.26% \$1,141,032 74 Texas Life Ins Co 0.25% \$1,102,837 75 US Br Sun Life Assur Co of Canada 0.23% \$1,004,783 76 Ohio Natl Life Ins Co 0.23% \$1,008,878 77 Shenandoah Life Ins Co 0.23% \$1,008,878 78 American Fidelity Assur Co 0.23% \$1,008,878 79 Symetra Life Ins Co 0.20% \$888,221 80 State Life Ins Co 0.20% \$872,749 81 Baltimore Life Ins Co 0.18% \$808,837 82 Metropolitan Tower Life Ins Co 0.17% \$744,783 84 Allianz Life Ins Co Of N Amer 0.17% \$740,087 85 CM Life Ins Co Of N Amer				
70 Principal Life Ins Co 0.29% \$1,235,597 71 Mony Life Ins Co Of Amer 0.28% \$1,238,783 72 Ohio Natl Life Assur Corp 0.26% \$1,166,389 73 West Coast Life Ins Co 0.25% \$1,102,837 74 Texas Life Ins Co 0.25% \$1,012,837 75 US Br Sun Life Assur Co of Canada 0.23% \$1,014,783 76 Ohio Natl Life Ins Co 0.23% \$1,000,574 78 American Fidelity Assur Co 0.23% \$992,129 79 Symetra Life Ins Co 0.20% \$882,21 80 State Life Ins Co 0.20% \$882,21 80 State Life Ins Co 0.18% \$808,837 81 Baltimore Life Ins Co 0.18% \$808,837 82 Metropolitan Tower Life Ins Co 0.17% \$744,783 84 Allianz Life Ins Co 0.16% \$69,820 85 CM Life Ins Co 0.16% \$698,250 87 Principal Natl Life Ins Co 0.16% \$682,252<				
71 Mony Life Ins Co Of Amer 0.28% \$1,238,783 72 Ohio Natl Life Assur Corp 0.27% \$1,166,389 73 West Coast Life Ins Co 0.26% \$1,141,032 74 Texas Life Ins Co 0.25% \$1,012,837 75 US Br Sun Life Assur Co of Canada 0.23% \$1,004,878 76 Ohio Natl Life Ins Co 0.23% \$1,000,574 78 American Fidelity Assur Co 0.23% \$992,129 79 Symetra Life Ins Co 0.20% \$882,212 80 State Life Ins Co 0.20% \$8872,749 81 Baltimore Life Ins Co 0.18% \$808,837 82 Metropolitan Tower Life Ins Co 0.17% \$756,906 83 Fidelity & Guar Life Ins Co 0.17% \$744,783 84 Allianz Life Ins Co Of N Amer 0.17% \$740,087 85 CM Life Ins Co 0.16% \$693,820 87 Principal Nat Life Ins Co 0.16% \$684,593 88 American Heritage Life Ins Co 0.1				
72 Ohio Natl Life Assur Corp 0.27% \$1,166,389 73 West Coast Life Ins Co 0.26% \$1,141,032 74 Texas Life Ins Co 0.25% \$1,102,837 75 US Br Sun Life Assur Co of Canada 0.23% \$1,008,878 76 Ohio Natl Life Ins Co 0.23% \$1,000,574 78 American Fidelity Assur Co 0.23% \$992,129 79 Symetra Life Ins Co 0.20% \$882,221 80 State Life Ins Co 0.20% \$872,749 81 Baltimore Life Ins Co 0.18% \$808,837 82 Metropolitan Tower Life Ins Co 0.17% \$756,906 83 Fidelity & Guar Life Ins Co 0.17% \$744,783 84 Allianz Life Ins Co Of N Amer 0.17% \$744,783 85 CM Life Ins Co Of N Amer 0.16% \$699,820 87 Principal Natl Life Ins Co O.16% \$684,593 88 American Heritage Life Ins Co O.16% \$684,593 89 United Amer Ins Co O.15% \$673,384 <				
73 West Coast Life Ins Co 0.26% \$1,141,032 74 Texas Life Ins Co 0.25% \$1,102,837 75 US Br Sun Life Assur Co of Canada 0.23% \$1,014,783 76 Ohio Natl Life Ins Co 0.23% \$1,000,574 77 Shenandoah Life Ins Co 0.23% \$1,000,574 78 American Fidelity Assur Co 0.23% \$992,129 79 Symetra Life Ins Co 0.20% \$882,21 80 State Life Ins Co 0.20% \$872,749 81 Baltimore Life Ins Co 0.18% \$808,837 82 Metropolitan Tower Life Ins Co 0.17% \$736,906 83 Fidelity & Guar Life Ins Co 0.17% \$736,906 84 Allianz Life Ins Co Of N Amer 0.17% \$744,783 85 CM Life Ins Co Of N Amer 0.16% \$709,351 86 Settlers Life Ins Co Of N Amer 0.16% \$684,593 87 Principal Natl Life Ins Co Of 1.6% \$682,252 89 United Amer Ins Co Of 1.6% \$683,252 <td></td> <td></td> <td></td> <td>\$1,238,783</td>				\$1,238,783
74 Texas Life Ins Co 0.25% \$1,102,837 75 US Br Sun Life Assur Co of Canada 0.23% \$1,014,783 76 Ohio Natl Life Ins Co 0.23% \$1,008,878 77 Shenandoah Life Ins Co 0.23% \$1,000,574 78 American Fidelity Assur Co 0.23% \$992,129 79 Symetra Life Ins Co 0.20% \$882,221 80 State Life Ins Co 0.20% \$872,749 81 Baltimore Life Ins Co 0.18% \$808,837 82 Metropolitan Tower Life Ins Co 0.17% \$756,906 83 Fidelity & Guar Life Ins Co 0.17% \$744,783 84 Allianz Life Ins Co 0.16% \$709,351 85 CM Life Ins Co 0.16% \$699,820 87 Principal Natl Life Ins Co 0.16% \$684,593 88 American Heritage Life Ins Co 0.16% \$682,252 89 United Amer Ins Co 0.15% \$673,384 90 MTL Ins Co 0.15% \$672,675		Ohio Natl Life Assur Corp		
75 US Br Sun Life Assur Co of Canada 0.23% \$1,014,783 76 Ohio Natl Life Ins Co 0.23% \$1,008,878 77 Shenandoah Life Ins Co 0.23% \$1,008,774 78 American Fidelity Assur Co 0.23% \$992,129 79 Symetra Life Ins Co 0.20% \$882,21 80 State Life Ins Co 0.18% \$808,837 81 Baltimore Life Ins Co 0.18% \$808,837 82 Metropolitan Tower Life Ins Co 0.17% \$756,906 83 Fidelity & Guar Life Ins Co 0.17% \$740,087 84 Allianz Life Ins Co 0.16% \$709,351 85 CM Life Ins Co 0.16% \$709,351 86 Settlers Life Ins Co 0.16% \$684,593 87 Principal Natl Life Ins Co 0.16% \$684,593 88 American Heritage Life Ins Co 0.15% \$673,384 90 MTL Ins Co 0.15% \$672,675 91 National Guardian Life Ins Co 0.15% \$643		West Coast Life Ins Co		
76 Ohio Natl Life Ins Co 0.23% \$1,008,878 77 Shenandoah Life Ins Co 0.23% \$1,000,574 78 American Fidelity Assur Co 0.23% \$992,129 79 Symetra Life Ins Co 0.20% \$888,221 80 State Life Ins Co 0.20% \$872,749 81 Baltimore Life Ins Co 0.17% \$756,906 82 Metropolitan Tower Life Ins Co 0.17% \$756,906 83 Fidelity & Guar Life Ins Co 0.17% \$744,783 84 Allianz Life Ins Co 0.16% \$790,351 85 CM Life Ins Co 0.16% \$799,820 87 Principal Natl Life Ins Co 0.16% \$682,593 88 American Heritage Life Ins Co 0.16% \$682,252 89 United Amer Ins Co 0.15% \$673,384 90 MTL Ins Co 0.15% \$673,384 91 National Guardian Life Ins Co 0.15% \$673,384 92 Fidelity Life Assn A Legal Reserve L 0.14% \$599				
77 Shenandoah Life Ins Co 0.23% \$1,000,574 78 American Fidelity Assur Co 0.23% \$992,129 79 Symetra Life Ins Co 0.20% \$888,221 80 State Life Ins Co 0.20% \$872,749 81 Baltimore Life Ins Co 0.18% \$808,837 82 Metropolitan Tower Life Ins Co 0.17% \$756,906 83 Fidelity & Guar Life Ins Co 0.17% \$744,783 84 Allianz Life Ins Co Of N Amer 0.17% \$740,087 85 CM Life Ins Co 0.16% \$709,351 86 Settlers Life Ins Co 0.16% \$699,820 87 Principal Natl Life Ins Co 0.16% \$684,593 88 American Heritage Life Ins Co 0.16% \$682,252 89 United Amer Ins Co 0.15% \$673,384 90 MTL Ins Co 0.15% \$673,384 90 MTL Ins Co 0.15% \$673,384 90 MTL Ins Co 0.15% \$672,675 <		US Br Sun Life Assur Co of Canada		\$1,014,783
78 American Fidelity Assur Co 0.23% \$992,129 79 Symetra Life Ins Co 0.20% \$888,221 80 State Life Ins Co 0.20% \$872,749 81 Baltimore Life Ins Co 0.18% \$808,837 82 Metropolitan Tower Life Ins Co 0.17% \$756,906 83 Fidelity & Guar Life Ins Co 0.17% \$744,783 84 Allianz Life Ins Co Of N Amer 0.17% \$740,087 85 CM Life Ins Co 0.16% \$709,351 86 Settlers Life Ins Co 0.16% \$699,820 87 Principal Natl Life Ins Co 0.16% \$684,593 88 American Heritage Life Ins Co 0.16% \$682,252 89 United Amer Ins Co 0.15% \$673,334 90 MTL Ins Co 0.15% \$673,334 91 National Guardian Life Ins Co 0.15% \$673,334 92 Fidelity Life Assn A Legal Reserve L 0.14% \$607,467 93 Phoenix Life Ins Co 0.14% \$5		Ohio Natl Life Ins Co		
79 Symetra Life Ins Co 0.20% \$888,221 80 State Life Ins Co 0.20% \$872,749 81 Baltimore Life Ins Co 0.18% \$808,837 82 Metropolitan Tower Life Ins Co 0.17% \$756,906 83 Fidelity & Guar Life Ins Co 0.17% \$744,783 84 Allianz Life Ins Co Of N Amer 0.17% \$740,087 85 CM Life Ins Co 0.16% \$709,351 86 Settlers Life Ins Co 0.16% \$699,220 87 Principal Natl Life Ins Co 0.16% \$684,593 88 American Heritage Life Ins Co 0.16% \$682,252 89 United Amer Ins Co 0.15% \$673,384 90 MTL Ins Co 0.15% \$673,334 90 MTL Ins Co 0.15% \$674,675 91 National Guardian Life Ins Co 0.15% \$674,336 92 Fidelity Life Assn A Legal Reserve L 0.14% \$599,719 94 Life Ins Co o The Southwest 0.13% \$589,040 </td <td></td> <td>Shenandoah Life Ins Co</td> <td>0.23%</td> <td>\$1,000,574</td>		Shenandoah Life Ins Co	0.23%	\$1,000,574
80 State Life Ins Co 0.20% \$872,749 81 Baltimore Life Ins Co 0.18% \$808,837 82 Metropolitan Tower Life Ins Co 0.17% \$756,906 83 Fidelity & Guar Life Ins Co 0.17% \$744,783 84 Allianz Life Ins Co Of N Amer 0.17% \$740,087 85 CM Life Ins Co 0.16% \$709,351 86 Settlers Life Ins Co 0.16% \$699,820 87 Principal Natl Life Ins Co 0.16% \$684,593 88 American Heritage Life Ins Co 0.16% \$682,252 89 United Amer Ins Co 0.15% \$673,384 90 MTL Ins Co 0.15% \$673,384 90 MTL Ins Co 0.15% \$672,675 91 National Guardian Life Ins Co 0.15% \$673,384 92 Fidelity Life Assn A Legal Reserve L 0.14% \$509,719 93 Phoenix Life Ins Co 0.14% \$599,719 94 Life Ins Co Of The Southwest 0.13% \$581,113<	78	American Fidelity Assur Co	0.23%	\$992,129
81 Baltimore Life Ins Co 0.18% \$808,837 82 Metropolitan Tower Life Ins Co 0.17% \$756,906 83 Fidelity & Guar Life Ins Co 0.17% \$744,783 84 Allianz Life Ins Co Of N Amer 0.17% \$740,087 85 CM Life Ins Co 0.16% \$709,351 86 Settlers Life Ins Co 0.16% \$699,820 87 Principal Natl Life Ins Co 0.16% \$684,593 88 American Heritage Life Ins Co 0.16% \$682,252 89 United Amer Ins Co 0.15% \$673,384 90 MTL Ins Co 0.15% \$672,675 91 National Guardian Life Ins Co 0.15% \$643,336 92 Fidelity Life Assn A Legal Reserve L 0.14% \$509,719 94 Life Ins Co 0.14% \$599,719 94 Life Ins Co Of The Southwest 0.13% \$581,113 96 Universal Guar Life Ins Co 0.13% \$579,428 97 Assurity Life Ins Co 0.13% <t< td=""><td></td><td>Symetra Life Ins Co</td><td></td><td></td></t<>		Symetra Life Ins Co		
82 Metropolitan Tower Life Ins Co 0.17% \$756,906 83 Fidelity & Guar Life Ins Co 0.17% \$744,783 84 Allianz Life Ins Co Of N Amer 0.17% \$740,087 85 CM Life Ins Co 0.16% \$709,351 86 Settlers Life Ins Co 0.16% \$689,820 87 Principal Natl Life Ins Co 0.16% \$684,593 88 American Heritage Life Ins Co 0.16% \$682,252 89 United Amer Ins Co 0.15% \$673,384 90 MTL Ins Co 0.14% \$697,467 93 Phoenix Life Ins Co 0.14% \$599,719 94 Life Ins Co Of The Southwest 0.13% \$581,113 96 Universal Guar Life Ins Co 0.13% \$579,428 97 Assurity Life Ins Co 0.13% \$579,428 98			0.20%	\$872,749
83 Fidelity & Guar Life Ins Co 0.17% \$744,783 84 Allianz Life Ins Co Of N Amer 0.17% \$740,087 85 CM Life Ins Co 0.16% \$709,351 86 Settlers Life Ins Co 0.16% \$699,820 87 Principal Natl Life Ins Co 0.16% \$684,593 88 American Heritage Life Ins Co 0.16% \$682,252 89 United Amer Ins Co 0.15% \$673,384 90 MTL Ins Co 0.15% \$672,675 91 National Guardian Life Ins Co 0.15% \$643,336 92 Fidelity Life Assn A Legal Reserve L 0.14% \$607,467 93 Phoenix Life Ins Co 0.14% \$599,719 94 Life Ins Co Of The Southwest 0.13% \$589,040 95 Mony Life Ins Co 0.13% \$581,113 96 Universal Guar Life Ins Co 0.13% \$574,696 98 Merit Life Ins Co 0.13% \$573,428 97 Assurity Life Ins Co 0.12% \$547,510			0.18%	\$808,837
84 Allianz Life Ins Co Of N Amer 0.17% \$740,087 85 CM Life Ins Co 0.16% \$709,351 86 Settlers Life Ins Co 0.16% \$699,820 87 Principal Natl Life Ins Co 0.16% \$682,252 88 American Heritage Life Ins Co 0.16% \$682,252 89 United Amer Ins Co 0.15% \$673,384 90 MTL Ins Co 0.15% \$672,675 91 National Guardian Life Ins Co 0.15% \$643,336 92 Fidelity Life Assn A Legal Reserve L 0.14% \$607,467 93 Phoenix Life Ins Co 0.14% \$599,719 94 Life Ins Co Of The Southwest 0.13% \$589,040 95 Mony Life Ins Co 0.13% \$581,113 96 Universal Guar Life Ins Co 0.13% \$574,696 98 Merit Life Ins Co 0.13% \$573,390 99 Columbian Life Ins Co 0.12% \$545,317 101 American United Life Ins Co 0.12% \$545,317 101 American United Life Ins Co 0.12% <t< td=""><td></td><td>Metropolitan Tower Life Ins Co</td><td>0.17%</td><td>\$756,906</td></t<>		Metropolitan Tower Life Ins Co	0.17%	\$756,906
85 CM Life Ins Co 0.16% \$709,351 86 Settlers Life Ins Co 0.16% \$699,820 87 Principal Natl Life Ins Co 0.16% \$684,593 88 American Heritage Life Ins Co 0.16% \$682,252 89 United Amer Ins Co 0.15% \$673,384 90 MTL Ins Co 0.15% \$672,675 91 National Guardian Life Ins Co 0.15% \$643,336 92 Fidelity Life Assn A Legal Reserve L 0.14% \$607,467 93 Phoenix Life Ins Co 0.14% \$599,719 94 Life Ins Co Of The Southwest 0.13% \$589,040 95 Mony Life Ins Co 0.13% \$581,113 96 Universal Guar Life Ins Co 0.13% \$579,428 97 Assurity Life Ins Co 0.13% \$579,428 98 Merit Life Ins Co 0.13% \$553,390 99 Columbian Life Ins Co 0.12% \$545,317 101 American United Life Ins Co 0.12% \$542,483	83	Fidelity & Guar Life Ins Co	0.17%	\$744,783
86 Settlers Life Ins Co 0.16% \$699,820 87 Principal Natl Life Ins Co 0.16% \$684,593 88 American Heritage Life Ins Co 0.16% \$682,252 89 United Amer Ins Co 0.15% \$673,384 90 MTL Ins Co 0.15% \$672,675 91 National Guardian Life Ins Co 0.15% \$643,336 92 Fidelity Life Assn A Legal Reserve L 0.14% \$607,467 93 Phoenix Life Ins Co 0.14% \$599,719 94 Life Ins Co Of The Southwest 0.13% \$589,040 95 Mony Life Ins Co 0.13% \$581,113 96 Universal Guar Life Ins Co 0.13% \$579,428 97 Assurity Life Ins Co 0.13% \$579,428 98 Merit Life Ins Co 0.13% \$574,696 98 Merit Life Ins Co 0.12% \$547,510 100 Security Life Of Denver Ins Co 0.12% \$545,317 101 American United Life Ins Co 0.12% \$5			0.17%	\$740,087
87 Principal Natl Life Ins Co 0.16% \$684,593 88 American Heritage Life Ins Co 0.16% \$682,252 89 United Amer Ins Co 0.15% \$673,384 90 MTL Ins Co 0.15% \$672,675 91 National Guardian Life Ins Co 0.15% \$643,336 92 Fidelity Life Assn A Legal Reserve L 0.14% \$607,467 93 Phoenix Life Ins Co 0.14% \$599,719 94 Life Ins Co Of The Southwest 0.13% \$589,040 95 Mony Life Ins Co 0.13% \$581,113 96 Universal Guar Life Ins Co 0.13% \$579,428 97 Assurity Life Ins Co 0.13% \$574,696 98 Merit Life Ins Co 0.13% \$553,390 99 Columbian Life Ins Co 0.12% \$547,510 100 Security Life Of Denver Ins Co 0.12% \$545,317 101 American United Life Ins Co 0.12% \$540,194 103 National Life Ins Co 0.12% <	85	CM Life Ins Co	0.16%	\$709,351
88 American Heritage Life Ins Co 0.16% \$682,252 89 United Amer Ins Co 0.15% \$673,384 90 MTL Ins Co 0.15% \$672,675 91 National Guardian Life Ins Co 0.15% \$643,336 92 Fidelity Life Assn A Legal Reserve L 0.14% \$607,467 93 Phoenix Life Ins Co 0.14% \$599,719 94 Life Ins Co Of The Southwest 0.13% \$589,040 95 Mony Life Ins Co 0.13% \$581,113 96 Universal Guar Life Ins Co 0.13% \$579,428 97 Assurity Life Ins Co 0.13% \$574,696 98 Merit Life Ins Co 0.13% \$553,390 99 Columbian Life Ins Co 0.12% \$545,317 101 American United Life Ins Co 0.12% \$545,317 101 American United Life Ins Co 0.12% \$542,483 102 Kansas City Life Ins Co 0.12% \$540,194 103 National Life Ins Co 0.12% \$520,165 104 First Investors Life Ins Co 0.12%	86	Settlers Life Ins Co	0.16%	\$699,820
89 United Amer Ins Co 0.15% \$673,384 90 MTL Ins Co 0.15% \$672,675 91 National Guardian Life Ins Co 0.15% \$643,336 92 Fidelity Life Assn A Legal Reserve L 0.14% \$607,467 93 Phoenix Life Ins Co 0.14% \$599,719 94 Life Ins Co Of The Southwest 0.13% \$589,040 95 Mony Life Ins Co 0.13% \$581,113 96 Universal Guar Life Ins Co 0.13% \$579,428 97 Assurity Life Ins Co 0.13% \$574,696 98 Merit Life Ins Co 0.13% \$553,390 99 Columbian Life Ins Co 0.12% \$547,510 100 Security Life Of Denver Ins Co 0.12% \$545,317 101 American United Life Ins Co 0.12% \$542,483 102 Kansas City Life Ins Co 0.12% \$540,194 103 National Life Ins Co 0.12% \$521,206 104 First Investors Life Ins Co 0.12% \$520,165 105 Americo Fin Life & Ann Ins Co 0.11%	87	Principal Natl Life Ins Co	0.16%	\$684,593
90 MTL Ins Co 0.15% \$672,675 91 National Guardian Life Ins Co 0.15% \$643,336 92 Fidelity Life Assn A Legal Reserve L 0.14% \$607,467 93 Phoenix Life Ins Co 0.14% \$599,719 94 Life Ins Co Of The Southwest 0.13% \$589,040 95 Mony Life Ins Co 0.13% \$581,113 96 Universal Guar Life Ins Co 0.13% \$579,428 97 Assurity Life Ins Co 0.13% \$574,696 98 Merit Life Ins Co 0.13% \$553,390 99 Columbian Life Ins Co 0.12% \$547,510 100 Security Life Of Denver Ins Co 0.12% \$545,317 101 American United Life Ins Co 0.12% \$540,194 103 National Life Ins Co 0.12% \$521,206 104 First Investors Life Ins Co 0.12% \$520,165 105 Americo Fin Life & Ann Ins Co 0.11% \$500,795	88	American Heritage Life Ins Co	0.16%	\$682,252
91 National Guardian Life Ins Co 0.15% \$643,336 92 Fidelity Life Assn A Legal Reserve L 0.14% \$607,467 93 Phoenix Life Ins Co 0.14% \$599,719 94 Life Ins Co Of The Southwest 0.13% \$589,040 95 Mony Life Ins Co 0.13% \$581,113 96 Universal Guar Life Ins Co 0.13% \$574,696 97 Assurity Life Ins Co 0.13% \$574,696 98 Merit Life Ins Co 0.13% \$553,390 99 Columbian Life Ins Co 0.12% \$547,510 100 Security Life Of Denver Ins Co 0.12% \$542,483 102 Kansas City Life Ins Co 0.12% \$540,194 103 National Life Ins Co 0.12% \$521,206 104 First Investors Life Ins Co 0.12% \$520,165 105 Americo Fin Life & Ann Ins Co 0.11% \$500,795	89	United Amer Ins Co	0.15%	\$673,384
92 Fidelity Life Assn A Legal Reserve L 0.14% \$607,467 93 Phoenix Life Ins Co 0.14% \$599,719 94 Life Ins Co Of The Southwest 0.13% \$589,040 95 Mony Life Ins Co 0.13% \$581,113 96 Universal Guar Life Ins Co 0.13% \$579,428 97 Assurity Life Ins Co 0.13% \$574,696 98 Merit Life Ins Co 0.13% \$553,390 99 Columbian Life Ins Co 0.12% \$547,510 100 Security Life Of Denver Ins Co 0.12% \$545,317 101 American United Life Ins Co 0.12% \$542,483 102 Kansas City Life Ins Co 0.12% \$540,194 103 National Life Ins Co 0.12% \$521,206 104 First Investors Life Ins Co 0.12% \$520,165 105 Americo Fin Life & Ann Ins Co 0.11% \$500,795	90	MTL Ins Co	0.15%	\$672,675
93 Phoenix Life Ins Co 0.14% \$599,719 94 Life Ins Co Of The Southwest 0.13% \$589,040 95 Mony Life Ins Co 0.13% \$581,113 96 Universal Guar Life Ins Co 0.13% \$579,428 97 Assurity Life Ins Co 0.13% \$574,696 98 Merit Life Ins Co 0.13% \$553,390 99 Columbian Life Ins Co 0.12% \$547,510 100 Security Life Of Denver Ins Co 0.12% \$545,317 101 American United Life Ins Co 0.12% \$542,483 102 Kansas City Life Ins Co 0.12% \$540,194 103 National Life Ins Co 0.12% \$521,206 104 First Investors Life Ins Co 0.12% \$520,165 105 Americo Fin Life & Ann Ins Co 0.11% \$500,795	91	National Guardian Life Ins Co	0.15%	\$643,336
94 Life Ins Co Of The Southwest 0.13% \$589,040 95 Mony Life Ins Co 0.13% \$581,113 96 Universal Guar Life Ins Co 0.13% \$579,428 97 Assurity Life Ins Co 0.13% \$574,696 98 Merit Life Ins Co 0.13% \$553,390 99 Columbian Life Ins Co 0.12% \$547,510 100 Security Life Of Denver Ins Co 0.12% \$545,317 101 American United Life Ins Co 0.12% \$542,483 102 Kansas City Life Ins Co 0.12% \$540,194 103 National Life Ins Co 0.12% \$521,206 104 First Investors Life Ins Co 0.12% \$520,165 105 Americo Fin Life & Ann Ins Co 0.11% \$500,795	92	Fidelity Life Assn A Legal Reserve L	0.14%	\$607,467
95 Mony Life Ins Co 0.13% \$581,113 96 Universal Guar Life Ins Co 0.13% \$579,428 97 Assurity Life Ins Co 0.13% \$574,696 98 Merit Life Ins Co 0.13% \$553,390 99 Columbian Life Ins Co 0.12% \$547,510 100 Security Life Of Denver Ins Co 0.12% \$545,317 101 American United Life Ins Co 0.12% \$542,483 102 Kansas City Life Ins Co 0.12% \$540,194 103 National Life Ins Co 0.12% \$521,206 104 First Investors Life Ins Co 0.12% \$520,165 105 Americo Fin Life & Ann Ins Co 0.11% \$500,795	93	Phoenix Life Ins Co	0.14%	\$599,719
96 Universal Guar Life Ins Co 0.13% \$579,428 97 Assurity Life Ins Co 0.13% \$574,696 98 Merit Life Ins Co 0.13% \$553,390 99 Columbian Life Ins Co 0.12% \$547,510 100 Security Life Of Denver Ins Co 0.12% \$545,317 101 American United Life Ins Co 0.12% \$542,483 102 Kansas City Life Ins Co 0.12% \$540,194 103 National Life Ins Co 0.12% \$521,206 104 First Investors Life Ins Co 0.12% \$520,165 105 Americo Fin Life & Ann Ins Co 0.11% \$500,795	94	Life Ins Co Of The Southwest	0.13%	\$589,040
97 Assurity Life Ins Co 0.13% \$574,696 98 Merit Life Ins Co 0.13% \$553,390 99 Columbian Life Ins Co 0.12% \$547,510 100 Security Life Of Denver Ins Co 0.12% \$545,317 101 American United Life Ins Co 0.12% \$542,483 102 Kansas City Life Ins Co 0.12% \$540,194 103 National Life Ins Co 0.12% \$521,206 104 First Investors Life Ins Co 0.12% \$520,165 105 Americo Fin Life & Ann Ins Co 0.11% \$500,795	95	Mony Life Ins Co	0.13%	\$581,113
98 Merit Life Ins Co 0.13% \$553,390 99 Columbian Life Ins Co 0.12% \$547,510 100 Security Life Of Denver Ins Co 0.12% \$545,317 101 American United Life Ins Co 0.12% \$542,483 102 Kansas City Life Ins Co 0.12% \$540,194 103 National Life Ins Co 0.12% \$521,206 104 First Investors Life Ins Co 0.12% \$520,165 105 Americo Fin Life & Ann Ins Co 0.11% \$500,795	96	Universal Guar Life Ins Co	0.13%	\$579,428
99 Columbian Life Ins Co 0.12% \$547,510 100 Security Life Of Denver Ins Co 0.12% \$545,317 101 American United Life Ins Co 0.12% \$542,483 102 Kansas City Life Ins Co 0.12% \$540,194 103 National Life Ins Co 0.12% \$521,206 104 First Investors Life Ins Co 0.12% \$520,165 105 Americo Fin Life & Ann Ins Co 0.11% \$500,795	97	Assurity Life Ins Co	0.13%	\$574,696
100 Security Life Of Denver Ins Co 0.12% \$545,317 101 American United Life Ins Co 0.12% \$542,483 102 Kansas City Life Ins Co 0.12% \$540,194 103 National Life Ins Co 0.12% \$521,206 104 First Investors Life Ins Co 0.12% \$520,165 105 Americo Fin Life & Ann Ins Co 0.11% \$500,795	98	Merit Life Ins Co	0.13%	\$553,390
101 American United Life Ins Co 0.12% \$542,483 102 Kansas City Life Ins Co 0.12% \$540,194 103 National Life Ins Co 0.12% \$521,206 104 First Investors Life Ins Co 0.12% \$520,165 105 Americo Fin Life & Ann Ins Co 0.11% \$500,795	99	Columbian Life Ins Co	0.12%	\$547,510
102 Kansas City Life Ins Co 0.12% \$540,194 103 National Life Ins Co 0.12% \$521,206 104 First Investors Life Ins Co 0.12% \$520,165 105 Americo Fin Life & Ann Ins Co 0.11% \$500,795	100	Security Life Of Denver Ins Co	0.12%	\$545,317
102 Kansas City Life Ins Co 0.12% \$540,194 103 National Life Ins Co 0.12% \$521,206 104 First Investors Life Ins Co 0.12% \$520,165 105 Americo Fin Life & Ann Ins Co 0.11% \$500,795	101	•		
103 National Life Ins Co 0.12% \$521,206 104 First Investors Life Ins Co 0.12% \$520,165 105 Americo Fin Life & Ann Ins Co 0.11% \$500,795	102	Kansas City Life Ins Co	0.12%	\$540,194
105 Americo Fin Life & Ann Ins Co 0.11% \$500,795	103	· ·	0.12%	
105 Americo Fin Life & Ann Ins Co 0.11% \$500,795				
	105	Americo Fin Life & Ann Ins Co	0.11%	
	106	Stonebridge Life Ins Co	0.11%	

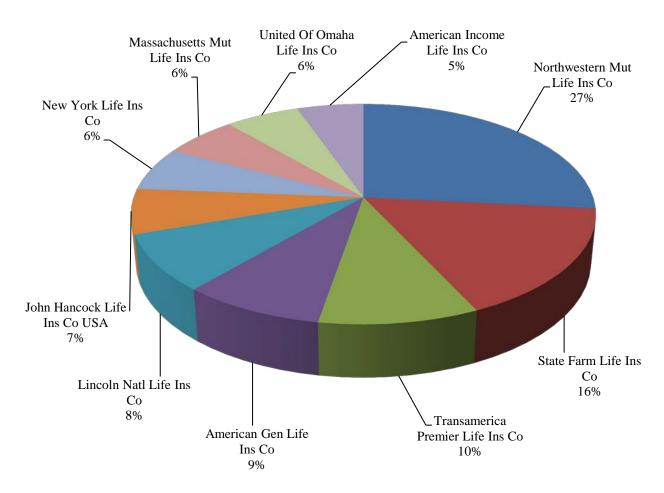
			Direct
	a	Percent Of	Premiums
Rank	Company Name	Market	Earned
107	Pioneer Amer Ins Co	0.11%	\$495,687
108	US Financial Life Ins Co	0.11%	\$493,997
109	PHL Variable Ins Co	0.11%	\$489,471
110	United Natl Life Ins Co Of Amer	0.11%	\$489,100
111	Time Ins Co	0.11%	\$488,803
112	Federated Life Ins Co	0.11%	\$476,580
113	AAA Life Ins Co	0.10%	\$447,833
114	Country Life Ins Co	0.10%	\$441,218
115	Conseco Life Ins Co	0.09%	\$399,354
116	Standard Life & Accident Ins Co	0.09%	\$379,857
117	Liberty Natl Life Ins Co	0.08%	\$336,184
118	Ohio State Life Ins Co	0.08%	\$331,954
119	Union Security Ins Co	0.07%	\$325,130
120	Chesapeake Life Ins Co	0.07%	\$314,756
121	Government Personnel Mut Life Ins Co	0.07%	\$304,675
122	Bankers Fidelity Life Ins Co	0.07%	\$295,722
123	Golden Rule Ins Co	0.07%	\$285,893
124	Voya Retirement Ins & Ann Co	0.06%	\$284,329
125	United Home Life Ins Co	0.06%	\$284,300
126	US Business of Canada Life Assur Co	0.06%	\$282,949
127	Hartford Life Ins Co	0.06%	\$271,146
128	Occidental Life Ins Co Of NC	0.06%	\$256,390
129	Reliastar Life Ins Co Of NY	0.06%	\$253,097
130	Sagicor Life Ins Co	0.06%	\$251,519
131	The Savings Bank Life Ins Co Of MA	0.06%	\$246,858
132	American Continental Ins Co	0.06%	\$245,296
133	5 Star Life Ins Co	0.05%	\$231,985
134	Garden State Life Ins Co	0.05%	\$229,820
135	Investors Heritage Life Ins Co	0.05%	\$224,568
136	Equitrust Life Ins Co	0.05%	\$220,148
137	Starmount Life Ins Co	0.05%	\$218,001
138	MML Bay State Life Ins Co	0.05%	\$204,919
139	Columbus Life Ins Co	0.05%	\$204,764
140	Continental Gen Ins Co	0.04%	\$194,706
141	First Penn Pacific Life Ins Co	0.04%	\$192,726
142	United Ins Co Of Amer	0.04%	\$189,517
143	Columbian Mut Life Ins Co	0.04%	\$174,274
144	AXA Equitable Life & Ann Co	0.04%	\$172,505
145	Farmers New World Life Ins Co	0.04%	\$164,286
146	Connecticut Gen Life Ins Co	0.04%	\$163,438
147	Guarantee Trust Life Ins Co	0.04%	\$161,499
148	Great Amer Life Ins Co	0.04%	\$160,593
149	Forethought Life Ins Co	0.04%	\$158,932
150	Investors Life Ins Co N Amer	0.04%	\$157,276
151	Sears Life Ins Co	0.03%	\$152,251
152	Pavonia Life Ins Co of MI	0.03%	\$145,680
153	Loyal Amer Life Ins Co	0.03%	\$141,406
154	Aetna Life Ins Co	0.03%	\$141,314
155	Colorado Bankers Life Ins Co	0.03%	\$140,445
156	American Amicable Life Ins Co Of TX	0.03%	\$136,805
157	National Western Life Ins Co	0.03%	\$136,711
158	Senior Life Ins Co	0.03%	\$134,576
159	United Teacher Assoc Ins Co	0.03%	\$133,433

			Direct
		Percent Of	Premiums
Rank	Company Name	Market	Earned
160	Illinois Mut Life Ins Co	0.03%	\$132,047
161	Kanawha Ins Co	0.03%	\$131,043
162	Family Life Ins Co	0.03%	\$130,201
163	NY Life Ins Co Of AZ	0.03%	\$120,119
164	Pan Amer Assur Co	0.02%	\$102,210
165	Great Southern Life Ins Co	0.02%	\$101,057
166	Constitution Life Ins Co	0.02%	\$100,604
167	National Benefit Life Ins Co	0.02%	\$100,482
168	Liberty Bankers Life Ins Co	0.02%	\$98,231
169	Athene Ann & Life Assur Co of NY	0.02%	\$95,483
170	Commonwealth Ann & Life Ins Co	0.02%	\$94,357
171	Amica Life Ins Co	0.02%	\$91,576
172	Trustmark Ins Co	0.02%	\$90,495
173	Equitable Life & Cas Ins Co	0.02%	\$85,958
174	Security Mut Life Ins Co Of NY	0.02%	\$77,974 \$75,535
175	Surety Life Ins Co	0.02%	\$75,535
176	Reserve Natl Ins Co	0.02%	\$75,221
177	American Memorial Life Ins Co	0.02%	\$70,813
178	Security Life Ins Co Of Amer	0.02%	\$69,113
179	Unified Life Ins Co	0.02%	\$68,008
180	Jefferson Natl Life Ins Co	0.02%	\$65,961
181	Universal Underwriters Life Ins Co	0.01%	\$64,933
182	Madison Natl Life Ins Co Inc	0.01%	\$63,941
183	Union Fidelity Life Ins Co	0.01%	\$57,824
184	Unity Financial Life Ins Co	0.01%	\$56,139
185	Security Benefit Life Ins Co	0.01%	\$55,616
186	Wilton Reassur Life Co of NY	0.01%	\$54,848
187	Penn Ins & Ann Co	0.01%	\$52,668
188	Mid West Natl Life Ins Co Of TN	0.01%	\$52,659
189	Hartford Life & Accident Ins Co	0.01%	\$47,498
190	Manhattan Natl Life Ins Co	0.01%	\$47,316
191	United States Life Ins Co in the Cit	0.01%	\$47,273
192	American Republic Ins Co	0.01%	\$46,584
193	Harleysville Life Ins Co	0.01%	\$42,160
194	Dearborn Natl Life Ins Co	0.01%	\$40,180
195	Voya Ins & Ann Co	0.01%	\$40,117
196 197	Funeral Directors Life Ins Co Landmark Life Ins Co	0.01%	\$39,667 \$36,730
		0.01%	\$36,729
198	Manhattan Life Ins Co	0.01%	\$36,560 \$35,878
199	Family Heritage Life Ins Co Of Amer	0.01%	\$35,878
200	Unum Life Ins Co Of Amer	0.01%	\$34,931
201	Continental Life Ins Co Brentwood	0.01%	\$34,798
202	American Family Life Ins Co	0.01%	\$34,316
203	Paul Revere Variable Ann Ins Co	0.01%	\$34,019
204	Sentry Life Ins Co	0.01%	\$32,650
205	Transamerica Financial Life Ins Co	0.01%	\$32,583
206	Pioneer Security Life Ins Co	0.01%	\$32,267
207	LifeSecure Ins Co	0.01%	\$31,479
208	Continental Assur Co	0.01%	\$30,572
209	Vantis Life Ins Co	0.01%	\$29,809 \$28,068
210	State Mut Ins Co	0.01%	\$28,068 \$28,034
211	Pan Amer Life Ins Co	0.01%	\$28,034 \$27,712
212	Homesteaders Life Co	0.01%	\$27,712

			Direct
		Percent Of	Premiums
Rank	Company Name	Market	Earned
213	Life Ins Co Of N Amer	0.01%	\$27,661
214	Freedom Life Ins Co Of Amer	0.01%	\$27,346
215	American Fidelity Life Ins Co	0.01%	\$26,442
216	Guardian Ins & Ann Co Inc	0.01%	\$25,746
217	Phoenix Life & Ann Co	0.01%	\$25,210
218	Citizens Security Life Ins Co	0.01%	\$24,909
219	American Bankers Life Assur Co Of FL	0.01%	\$23,618
220 221	Old Republic Life Ins Co Trans World Assur Co	0.01% 0.01%	\$23,016 \$22,286
222	Fidelity Investments Life Ins Co	0.00%	\$22,280 \$21,344
223	American Equity Invest Life Ins Co	0.00%	\$20,849
223	United Life Ins Co	0.00%	\$20,210
225	Sunset Life Ins Co Of Amer	0.00%	\$18,586
226	Standard Ins Co	0.00%	\$18,067
227	Paul Revere Life Ins Co	0.00%	\$17,868
228	Pennsylvania Life Ins Co	0.00%	\$17,746
229	EMC Natl Life Co	0.00%	\$17,529
230	United Fidelity Life Ins Co	0.00%	\$17,037
231	Pioneer Mut Life Ins Co	0.00%	\$16,592
232	Beneficial Life Ins Co	0.00%	\$15,981
233	First Allmerica Fin Life Ins Co	0.00%	\$15,250
234	American Natl Life Ins Co Of TX	0.00%	\$15,215
235	Lincoln Life & Ann Co of NY	0.00%	\$12,751
236	Sterling Investors Life Ins Co	0.00%	\$11,688
237	American Hlth & Life Ins Co	0.00%	\$11,073
238	United World Life Ins Co	0.00%	\$10,852
239	Reliance Standard Life Ins Co	0.00%	\$10,714
240	Humana Dental Ins Co	0.00%	\$10,684
241	John Alden Life Ins Co	0.00%	\$10,363
242	Central Reserve Life Ins Co	0.00%	\$10,307
243	Transamerica Advisors Life Ins Co	0.00%	\$10,000
244	Midwestern United Life Ins Co	0.00%	\$9,812
245	American Pioneer Life Ins Co	0.00%	\$9,729
246	Provident Amer Life & Hlth Ins Co	0.00%	\$8,662
247	Central United Life Ins Co	0.00%	\$8,403
248	Pharmacists Life Ins Co	0.00%	\$7,881
249	Integrity Life Ins Co	0.00%	\$7,193
250	Medico Ins Co	0.00%	\$7,156
251	Delaware Life Ins Co	0.00%	\$7,006
252	Mutual Of Amer Life Ins Co	0.00%	\$6,908
253	Federal Life Ins Co	0.00%	\$6,832
254	Aurora Natl Life Assur Co	0.00%	\$6,752
255	Monarch Life Ins Co	0.00%	\$5,650
256	Oxford Life Ins Co	0.00%	\$5,085
257	Securian Life Ins Co	0.00%	\$4,829
258	Catamaran Ins of Ohio Inc	0.00%	\$4,556
259	Guggenheim Life & Ann Co	0.00%	\$4,539
260	CSI Life Ins Co	0.00%	\$4,534
261	US Br Great West Life Assur Co	0.00%	\$4,421
262	Industrial Alliance Ins & Fin Serv I	0.00%	\$3,850
263	Heritage Union Life Ins Co	0.00%	\$3,575
264	Berkshire Life Ins Co of Amer	0.00%	\$3,414
265	Pacific Life & Ann Co	0.00%	\$3,166

			Direct
		Percent Of	Premiums
Rank	Company Name	Market	Earned
266	Zurich Amer Life Ins Co	0.00%	\$2,867
267	Protective Life & Annuity Ins Co	0.00%	\$2,827
268	American Progressive L&H Ins Of NY	0.00%	\$2,524
269	Union Labor Life Ins Co	0.00%	\$2,319
270	S USA Life Ins Co Inc	0.00%	\$2,282
271	Anthem Life Ins Co	0.00%	\$2,133
272	Idealife Ins Co	0.00%	\$2,133
273	CICA Life Ins Co of Amer	0.00%	\$1,980
274	Compbenefits Ins Co	0.00%	\$1,917
275	Professional Ins Co	0.00%	\$1,861
276	Country Investors Life Assur Co	0.00%	\$1,614
277	Fidelity Security Life Ins Co	0.00%	\$1,471
278	Delaware Amer Life Ins Co	0.00%	\$1,434
279	National Teachers Assoc Life Ins Co	0.00%	\$1,329
280	Central States H & L Co Of Omaha	0.00%	\$1,316
281	IA Amer Life Ins Co	0.00%	\$1,188
282	Cigna Hlth & Life Ins Co	0.00%	\$1,170
283	American Retirement Life Ins Co	0.00%	\$751
284	Members Life Ins Co	0.00%	\$740
285	Family Benefit Life Ins Co	0.00%	\$723
286	Central Security Life Ins Co	0.00%	\$603
287	LifeShield Natl Ins Co	0.00%	\$595
288	Teachers Protective Mut Life Ins Co	0.00%	\$531
289	Reliable Life Ins Co	0.00%	\$439
290	Monitor Life Ins Co Of NY	0.00%	\$435
291	Standard Security Life Ins Co Of NY	0.00%	\$378
292	Philadelphia Financial Life Assur Co	0.00%	\$367
293	Church Life Ins Corp	0.00%	\$352
294	Longevity Ins Co	0.00%	\$333
295	Berkley Life & Hlth Ins Co	0.00%	\$327
296	ELCO Mut Life & Ann	0.00%	\$292
297	Companion Life Ins Co	0.00%	\$245
298	Thrivent Life Ins Co	0.00%	\$236
299	American Public Life Ins Co	0.00%	\$141
300	Christian Fidelity Life Ins Co	0.00%	\$57
	Total for Top 10 Insurers	41.34%	\$181,744,543
	Total for All Other Insurers	58.66%	\$257,912,789
	Total for All Insurers	100.00%	\$439,657,332

Ordinary Life
Graph Reflects Top 10 Insurers' Percentage of Market



Admitted Assets, Liabilities, Reserved or Surplus Funds for 2014

	Non-Do	mestic I	Fraternal Insurers		
NAIC CODE	Company Name	State of DOM	Admitted Assets	Liabilities	Surplus
56030	Catholic Financial Life	WI	1,350,071,147	1,304,077,496	45,993,651
57053	Catholic United Financial	MN	833,711,435	807,338,248	26,373,187
56634	Croatian Fraternal Union Of Amer	PA	436,474,040	403,336,119	33,137,921
57088	Degree Of Honor Protective Assn	MN	211,772,995	205,784,009	5,988,986
57991	Everence Assn Inc	IN	410,152,546	316,819,076	93,333,471
56332	First Cath Slovak Ladies Assn USA	ОН	781,260,866	688,716,869	92,544,021
56340	First Cath Slovak Union Of US & CN	ОН	351,426,549	327,276,867	24,149,682
56685	GBU Financial Life	PA	1,630,593,394	1,525,255,262	105,338,132
56693	Greek Catholic Union Of The USA	PA	1,196,636,848	1,124,811,418	71,825,430
58068	Independent Order Of Foresters Us Br	NY	2,911,783,932	2,805,341,987	106,441,945
56707	ISDA fraternal Assoc	PA	71,528,666	64,842,117	6,686,549
58033	Knights Of Columbus	CT	21,461,707,706	19,564,403,028	1,897,304,678
56758	Loyal Christian Benefit Assn	PA	181,113,227	175,764,080	5,349,147
57541	Modern Woodmen Of Amer	IL	14,131,105,296	12,652,058,759	1,479,046,536
56782	National Slovak Society Of The USA	PA	801,926,321	773,707,691	28,218,630
56383	Order of United Commercial Travelers	ОН	19,931,492	10,319,057	9,612,436
57622	Polish Natl Alliance Us Of Na	IL	432,834,622	416,914,234	15,920,388
57630	Polish Roman Catholic Union Of Amer	IL	204,120,608	197,001,980	7,118,628
57649	Polish Womens Alliance Of Amer	IL	54,749,783	55,385,378	-635,595
57657	Royal Neighbors Of Amer	IL	904,386,925	695,325,203	209,061,723
56936	Serb Natl Federation	PA	41,141,315	38,854,268	2,287,047
57673	Slovene Natl Benefit Society	PA	203,299,193	197,790,247	5,508,945
56014	Thrivent Financial For Lutherans	WI	76,994,356,207	70,501,770,040	6,492,586,166
56006	Travelers Protective Assn Of Amer	MO	15,506,510	2,166,170	13,340,340
57711	Western Catholic Union	IL	184,016,157	171,992,593	12,023,564
57010	William Penn Assn	PA	354,819,752	328,982,153	25,837,598
56170	Womans Life Ins Society	MI	196,904,906	174,492,996	22,411,910
56499	Woodmen World Assur Life Assn	CO	58,706,586	46,267,316	12,439,269
57320	Woodmen World Life Ins Soc	NE	10,439,989,589	9,343,085,118	1,096,904,471
To	otals Non-Domestic Fraternal Insurer(s	3)	136,866,028,613	124,919,879,779	11,946,148,856

Grand Totals of All Fraternal Insurers								
Totals for Domestic Fraternal Insurer	0	0	0	0				
Totals for Non-Domestic Fraternal Insurers	29	136,866,028,613	124,919,879,779	11,946,148,856				
Grand Totals for All Fraternal Insurers	29	136,866,028,613	124,919,879,779	11,946,148,856				

	Domestic Health Insurers										
NAIC CODE	Company Name	Bus. Type	of Light		Liabilities	Liabilities Net Worth					
95408	Coventry Hlth Care of W VA Inc	HEALTH	WV	96,792,566	39,374,935	57,417,631	297,701,476				
12329	Delta Dental of W VA	HEALTH	WV	10,173,832	4,341,173	5,832,659	23,400,517				
54828	Highmark West Virginia Inc.	HEALTH	WV	598,132,028	290,017,773	308,114,255	985,352,572				
95677	The Hlth Plan the Upper OH Valley In	HEALTH	WV	259,939,460	65,107,052	194,832,404	236,946,878				
60016	THP Ins Co	Life	WV	34,801,882	15,924,984	18,876,896	23,471,827				
11810	Unicare Hlth Plan of WV Inc	HEALTH	WV	82,954,427	23,004,994	59,949,433	275,467,103				
15020	West Virginia Family Hlth Plan Inc	HEALTH	WV	5,388,589	1,810,983	3,577,606	1,698,059				
	Totals Domestic Health Insure	1,088,182,784	439,581,894	648,600,884	1,844,038,432						

		Non-D	omestic He	alth Insurers			
NAIC CODE	Company Name	Bus. Type	State of Dom	Admitted Assets	Liabilitites	Net Worth	Premiums Written
63444	Accendo Ins Co	Life	UT	15,817,216	7,009,102	8,808,114	0
95109	Aetna Hlth Inc PA Corp	HEALTH	PA	858,725,518	411,970,299	446,755,219	0
72052	Aetna Hlth Ins Co	Life	PA	59,122,912	20,263,735	38,859,177	0
84697	American Specialty Hlth Ins Co	Life	IL	8,119,190	590,628	7,528,562	0
60250	AmFirst Ins Co	Life	OK	41,452,630	6,483,889	34,968,741	1,608
12151	Arcadian Hlth Plan Inc	HEALTH	WA	69,112,690	11,234,631	57,878,059	0
12358	Avalon Ins Co	Life	PA	33,891,368	20,112,724	13,778,644	984,244
71013	Bankers Reserve Life Ins Co Of WI	Life	WI	468,762,090	200,730,026	268,032,064	0
60984	Compbenefits Ins Co	Life	TX	47,292,249	8,277,552	39,014,697	390,405
81973	Coventry Hlth & Life Ins Co	Life	MO	1,616,312,328	912,072,240	704,240,085	129,474,799
81396	Delta Dental Ins Co	Life	DE	188,265,625	93,089,142	95,176,483	917,559
73474	Dentegra Ins Co	Life	DE	48,027,217	11,053,150	36,974,067	382,812
88595	Emphesys Ins Co	Life	TX	4,431,801	92,238	4,339,563	0
12747	Envision Ins Co	Life	OH	515,036,057	477,390,360	37,645,697	4,999,110
60025	Express Scripts Ins Co	Life	AZ	270,827,346	186,836,860	83,990,486	0
70670	Health Care Serv Corp A Mut Legal Re	Life	IL	17,829,420,895	7,887,174,434	9,942,246,461	69,843
12902	Healthspring Life & Hlth Ins Co Inc	Life	TX	581,094,615	253,232,446	327,862,169	4,438,072
10131	Highmark Select Resources Inc	Life	PA	3,595,719	2,284	3,593,435	0
71768	HM Hlth Ins Co	Life	PA	304,819,410	276,547,081	28,272,329	136,136,893
60052	Humana Benefit Plan of IL Inc	Life	IL	88,521,925	26,668,701	61,853,224	0
73288	Humana Ins Co	Life	WI	6,237,012,936	2,929,513,208	3,307,499,728	837,651,199
70580	Humana Dental Ins Co	Life	WI	150,649,004	55,485,338	95,163,666	565,183
66753	Liberty Union Life Assur Co	Life	MI	14,122,233	9,409,368	4,712,865	0
60321	Mamsi Life & Hlth Ins Co	Life	MD	25,691,867	8,464,071	17,227,796	0
63762	Medco Containment Life Ins Co	Life	PA	1,180,772,137	870,579,241	310,192,896	11,076,808
29076	Medical Mut Of OH	P&C	OH	1,766,909,245	487,007,434	1,279,901,811	0
94587	Members Hlth Ins Co	Life	AZ	33,068,897	1,129,347	31,939,550	0

	Non-Domestic Health Insurers continued										
NAIC CODE	Company Name	Bus. Type	State of Dom	Admitted Assets	Liabilities	Net Worth	Premiums Written				
85286	OneNation Ins Co	Life	IN	13,286,148	341,000	12,945,148	0				
96940	Optimum Choice Inc	HEALTH	MD	83,694,157	29,588,536	54,105,621	845,647				
78611	HCSC Ins Serv Co	Life	IL	464,948,837	215,222,904	249,725,933	0				
67660	Pennsylvania Life Ins Co	Life	PA	478,018,471	47,179,581	430,838,890	-100,023				
93688	QCC Ins Co	Life	PA	1,100,750,509	604,748,390	496,002,119	1,806,186				
61700	Renaissance Life & Hlth Ins Co of Am	Life	IN	68,623,437	17,264,943	51,358,494	1,929,088				
63541	Seechange Hlth Ins Co	Life	CA	8,041,038	24,520,399	-16,479,361	0				
71420	Sierra Hlth & Life Ins Co Inc	Life	NV	170,074,073	94,489,263	75,584,810	0				
12575	SilverScript Ins Co	Life	TN	2,764,215,754	2,316,137,741	448,078,013	43,574,538				
80055	Smart Ins Co	Life	AZ	44,753,024	818,013	43,935,011	0				
77399	Sterling Life Ins Co	Life	IL	110,465,300	60,825,370	49,639,930	344,554				
85766	United Concordia Ins Co	Life	AZ	61,342,157	23,499,834	37,842,323	5,174,488				
95216	UPMC Hith Plan Inc	HEALTH	PA	376,209,164	226,516,213	149,692,951	2				
53953	Vision Benefits of Amer Inc	HEALTH	PA	49,023,470	7,122,646	41,900,824	268,903				
39616	Vision Serv Plan Ins Co	P&C	CT	203,931,329	79,178,878	124,752,451	5,166,109				
64467	Wellcare Hlth Ins of KY Inc	Life	KY	522,623,243	310,914,056	211,709,187	0				
10155	Wellcare Prescription Ins Inc	Life	FL	822,182,837	713,183,655	108,999,182	8,925,436				
	Totals Non-Domestic Health Inst	39,803,058,068	19,943,970,951	19,859,087,114	1,195,023,463						

	Company Count	Admitted Assets	Liabilitites	Net Worth	Premiums Written
Totals for Domestic Health Insurers	7	1,088,182,784	439,581,894	648,600,884	1,844,038,432
Totals for Non-Domestic Health Insurers	44	39,803,058,068	19,943,970,951	19,859,087,114	1,195,023,463
Grand Totals for All Health Insurers	51	40,891,240,852	20,383,552,845	20,507,687,998	3,039,061,895

Organizations, Life = Life, Accident and Health, P&C = Property and Casualty

	Non-Domestic Life Insurers										
NAIC CODE	Company Name	State of DOM	Admitted Assets	Liabilities	Common Capital Stock	Preferred Capital Stock	Surplus				
80985	4 Ever Life Ins Co	IL	198,537,762	106,272,512	2,500,000	0	89,765,250				
77879	5 Star Life Ins Co	LA	268,587,888	227,793,496	2,500,050	0	38,294,342				
71854	AAA Life Ins Co	MI	575,090,689	452,388,585	2,500,000	0	120,202,103				
71471	Ability Ins Co	NE	957,998,490	925,135,374	2,500,000	0	30,363,116				
62200	Accordia Life & Ann Co	IA	7,754,848,161	7,258,103,918	2,500,000	0	494,244,243				
60348	Ace Life Ins Co	CT	37,365,647	30,146,471	2,500,000	0	4,719,176				
78700	Aetna Hlth & Life Ins Co	CT	2,254,618,361	1,934,881,375	2,500,000	0	317,236,987				
60054	Aetna Life Ins Co	CT	22,795,394,563	18,923,493,871	62,765,560	0	3,809,135,132				
82406	All Savers Ins Co	IN	61,591,282	30,445,392	2,500,000	0	28,645,890				
69604	Allianz Life & Ann Co	MN	17,642,728	4,995,498	2,500,000	0	10,147,230				
90611	Allianz Life Ins Co Of N Amer	MN	116,205,628,297	110,950,448,016	20,000,000	18,903,484	5,216,276,797				
70866	Allstate Assur Co	IL	12,192,804	1,452,359	3,000,000	0	7,740,445				
60186	Allstate Life Ins Co	IL	34,120,938,338	31,408,683,049	5,402,600	0	2,706,852,689				
60216	Amalgamated Life Ins Co	NY	111,781,088	60,781,898	2,500,000	0	48,499,190				
68594	American Amicable Life Ins Co Of TX	TX	285,928,362	192,521,660	3,158,420	0	90,248,282				
60275	American Bankers Life Assur Co Of FL	FL	489,614,860	433,698,312	4,472,341	0	51,444,207				
12321	American Continental Ins Co	TN	177,247,515	90,888,543	1,500,000	0	84,858,972				
92738	American Equity Invest Life Ins Co	IA	36,129,668,298	33,957,213,592	2,500,000	0	2,169,954,706				
60380	American Family Life Assur Co of Col	NE	100,966,070,689	90,126,951,437	3,879,605	0	10,835,239,647				
60399	American Family Life Ins Co	WI	5,230,458,673	4,341,848,892	2,500,000	0	886,109,781				
60410	American Fidelity Assur Co	OK	4,958,979,797	4,578,606,502	2,500,000	0	377,873,295				
60429	American Fidelity Life Ins Co	FL	433,113,521	364,967,871	2,500,000	0	65,645,650				
69337	American Fin Security Life Ins Co	MO	6,727,672	1,392,162	1,500,000	0	3,835,510				
60488	American Gen Life Ins Co	TX	161,875,759,132	152,709,015,447	6,000,000	850,000	9,159,893,685				
60534	American Heritage Life Ins Co	FL	1,799,723,020	1,446,467,236	3,311,316	0	349,944,468				
60518	American Hlth & Life Ins Co	TX	912,753,300	724,136,823	3,000,000	0	185,616,477				
60577	American Income Life Ins Co	IN	2,898,631,113	2,669,768,131	11,680,107	0	217,182,875				
89427	American Labor Life Ins Co	AZ	8,711,986	2,132,195	1,500,000	0	5,079,792				
81213	American Maturity Life Ins Co	CT	61,674,434	14,404,361	2,500,000	0	44,770,073				
81418	American Medical & Life Ins Co	NY	5,741,979	7,843,489	2,000,000	0	(4,101,511)				
67989	American Memorial Life Ins Co	SD	2,655,547,582	2,543,114,446	2,500,000	0	109,933,136				
65811	American Modern Life Ins Co	OH	47,789,370	19,863,218	2,500,000	0	25,426,152				
60739	American Natl Ins Co	TX	18,112,985,349	15,233,831,008	30,832,449	0	2,848,321,892				
71773	American Natl Life Ins Co Of TX	TX	136,259,315	99,508,589	3,000,000	0	33,750,726				
91785	American Phoenix Life & Reassur Co	CT	18,305,469	2,589,327	5,000,000	0	10,716,142				
60763	American Pioneer Life Ins Co	FL	94,249,970	87,652,596	2,517,055	0	4,080,319				
80624	American Progressive L&H Ins Of NY	NY	227,682,737	111,289,840	2,500,050	0	113,892,846				
60801	American Public Life Ins Co	OK	83,209,412	61,583,935	2,642,200	0	18,983,277				
67679	American Republic Corp Ins Co	NE	25,436,009	16,967,536	1,500,000	0	6,968,473				
60836	American Republic Ins Co	IA	802,461,386	334,400,094	5,000,000	0	463,061,292				
88366	American Retirement Life Ins Co	OH	55,701,547	24,690,202	2,500,000	0	28,511,345				
92649	American Underwriters Life Ins Co	AZ	79,491,072	69,056,441	1,011,669	0	9,422,962				
60895	American United Life Ins Co	IN	23,401,515,600	22,384,506,344	5,000,000	0	1,012,009,256				
61999	Americo Fin Life & Ann Ins Co	TX	3,921,857,768	3,463,158,911	2,638,308	0	456,060,549				
61301	Ameritas Life Ins Corp	NE	16,822,004,590	15,198,546,412	2,500,000	0	1,620,958,178				
72222	Amica Life Ins Co	RI	1,196,382,593	936,068,945	5,000,000	0	255,313,648				
93661	Annuity Investors Life Ins Co	ОН	2,994,759,275	2,767,668,799	2,500,000	0	224,590,476				
61069	Anthem Life Ins Co	IN	582,363,060	473,225,028	3,267,547	0	105,870,485				
71439	Assurity Life Ins Co	NE	2,463,612,964	2,163,065,748	2,500,000	0	298,047,225				
68039	Athene Ann & Life Assur Co of NY	NY	3,382,915,134	3,214,768,038	2,500,875	0	165,646,221				
61689	Athene Ann & Life Co	IA	44,405,332,951	43,365,306,514	10,000,000	0	1,030,026,437				
61492	Athene Annuity & Life Assur Co	DE	11,159,891,851	10,005,803,074	2,500,000	0	1,151,588,777				
74900	Aurigen Reins Co of Amer	AR	25,984,291	3,894,992	2,500,000	0	19,589,299				
61182	Aurora Natl Life Assur Co	CA	3,061,578,704	2,740,480,660	3,000,000	0	318,098,044				
68365	AXA Corp Solutions Life Reins Co	DE	490,894,696	71,426,280	3,269,000	0	416,199,416				

	Non-Domestic Life Insurers continued											
NAIC CODE	Company Name	State of DOM	Admitted Assets	Liabilities	Common Capital Stock	Preferred Capital Stock	Surplus					
62880	AXA Equitable Life & Ann Co	CO	468,631,368	447,678,504	2,500,000	0	18,452,864					
62944	AXA Equitable Life Ins Co	NY	165,941,801,748	160,771,788,444	2,500,000	0	5,167,513,304					
61212	Baltimore Life Ins Co	MD	1,140,445,883	1,065,703,989	2,500,000	0	72,241,894					
61239	Bankers Fidelity Life Ins Co	GA	139,087,086	105,082,657	2,500,000	0	31,504,429					
61263	Bankers Life & Cas Co	IL	16,590,665,198	15,397,588,608	10,000,000	0	1,183,076,590					
81043	Bankers Life Ins Co	FL	345,740,944	322,709,400	3,000,000	0	20,031,541					
94250	Banner Life Ins Co	MD	1,818,562,008	1,449,475,225	2,800,000	664,557	365,622,226					
61395	Beneficial Life Ins Co	UT	2,910,594,426	2,356,958,691	2,500,000	0	551,135,735					
64890	Berkley Life & Hlth Ins Co	IA	197,606,088	91,608,657	2,500,002	0	103,497,429					
62345	Berkshire Hathaway Life Ins Co NE	NE	14,786,448,315	11,503,186,536	3,000,000	0	3,280,261,779					
71714	Berkshire Life Ins Co of Amer	MA	3,377,311,135	3,107,848,633	3,198,000	0	266,264,502					
61476	Boston Mut Life Ins Co	MA	1,245,223,950	1,099,913,578	0	0	145,310,372					
61581	Capitol Life Ins Co	TX	214,383,035	192,695,293	3,080,000	0	18,607,742					
69647	Catamaran Ins of Ohio Inc	OH	47,865,352	26,651,495	2,727,274	0	18,486,583					
80799	Celtic Ins Co	IL	136,599,483	107,238,824	2,500,000	0	26,860,659					
61727	Central Reserve Life Ins Co	OH	25,755,074	2,097,913	2,500,000	0	21,157,161					
61735	Central Security Life Ins Co	TX	71,872,310	64,483,014	2,000,000	0	5,389,295					
61751	Central States H & L Co Of Omaha	NE	414,730,492	295,148,795	0	0	119,581,697					
61883	Central United Life Ins Co	AR	305,059,546	228,268,706	2,500,000	200,000	74,090,840					
80896	Centre Life Ins Co	MA	1,926,095,952	1,828,136,570	2,500,000	0	95,459,378					
62383	Centurion Life Ins Co	IA	1,259,284,336	1,008,053,627	2,500,000	0	248,730,709					
61808	Charter Natl Life Ins Co	IL	132,679,484	121,002,226	3,410,000	0	8,267,258					
61832	Chesapeake Life Ins Co	OK	75,099,170	31,964,166	2,668,000	0	40,467,004					
61859	Christian Fidelity Life Ins Co	TX	71,222,816	42,672,003	2,520,000	0	26,030,813					
61875	Church Life Ins Corp	NY	287,478,662	235,781,098	6,000,000	0	45,697,564					
71463	CICA Life Ins Co of Amer	CO	773,303,848	731,320,237	3,150,000	0	38,833,611					
67369	Cigna Hlth & Life Ins Co	CT	6,204,475,323	3,404,804,103	2,520,000	0	2,797,151,220					
76236	Cincinnati Life Ins Co	OH	3,915,974,595	3,692,520,568	3,000,000	0	220,454,028					
61921	Citizens Security Life Ins Co	KY	22,066,384	9,256,778	1,500,724	0	11,308,882					
93432	CM Life Ins Co	CT	8,792,464,583	7,487,710,675	2,500,000	0	1,302,253,908					
62626	CMFG Life Ins Co	IA	15,490,072,587	13,857,195,918	7,500,000	0	1,625,376,670					
62049	Colonial Life & Accident Ins Co	SC	2,921,975,114	2,354,916,768	15,076,209	0	551,982,138					
62065	Colonial Penn Life Ins Co	PA	742,844,382	669,588,639	2,500,000	0	70,755,743					
84786	Colorado Bankers Life Ins Co	CO	284,191,759	250,297,062	2,500,000	0	31,394,697					
76023	Columbian Life Ins Co	IL	314,519,899	276,608,830	2,512,125	0	35,398,945					
62103	Columbian Mut Life Ins Co	NY	1,326,349,017	1,247,159,563	0	0	79,189,454					
99937	Columbus Life Ins Co	ОН	3,337,259,451	3,114,629,083	10,000,000	0	212,630,368					
62146	Combined Ins Co Of Amer	IL	1,378,320,774	1,243,960,988	28,338,567	0	106,021,219					
81426	Commercial Travelers Mut Ins Co	NY	18,038,670	12,096,750	0	0	5,941,920					
84824	Commonwealth Ann & Life Ins Co	MA	10,497,030,311	8,851,048,741	2,526,000	0	1,643,455,570					
77828	Companion Life Ins Co	SC	284,897,238	135,873,450	2,500,000	0	146,523,788					
62308	Connecticut Gen Life Ins Co	CT	17,768,919,754	14,295,618,338	29,891,610	0	3,443,409,806					
65900	Conseco Life Ins Co	IN	3,732,015,328	3,506,671,100	4,178,222	0	221,166,006					
62359	Constitution Life Ins Co	TX	316,533,984	279,553,704	2,660,100	0	34,320,180					
62375	Consumers Life Ins Co	ОН	36,448,787	16,726,325	1,600,000	0	18,122,462					
71730	Continental Amer Ins Co	SC	396,955,753	287,305,041	2,500,000	300,000	106,850,712					
62413	Continental Assur Co	IL	2,450,382,232	2,200,075,915	21,830,865	0	228,475,451					
71404	Continental Gen Ins Co	ОН	242,413,932	220,913,797	4,196,559	0	17,303,576					
68500	Continental Life Ins Co Brentwood	TN	277,835,490	121,468,711	2,504,150	0	153,862,629					
78301	Corvesta Life Ins Co	AZ	9,189,420	1,555,944	2,500,000	0	5,133,476					
94218	Country Investors Life Assur Co	IL	286,451,529	108,138,040	3,000,000	0	175,313,489					
62553	Country Life Ins Co	IL	10,697,206,271	9,573,237,948	4,500,000	0	1,119,468,323					
82880	CSI Life Ins Co	NE	17,690,913	3,050,095	3,000,000	0	11,640,817					
			. , ,	- ,	, ,	,	, , ,					

		Non	-Domestic Life Inst	urers continued			
NAIC CODE	Company Name	State of DOM	Admitted Assets	Liabilities	Common Capital Stock	Preferred Capital Stock	Surplus
62634	Delaware Amer Life Ins Co	DE	136,746,424	67,464,680	2,500,000	0	66,781,744
79065	Delaware Life Ins Co	DE	40,699,777,266	39,108,294,573	6,437,000	0	1,585,045,693
97705	Direct Gen Life Ins Co	SC	26,996,546	12,096,046	2,500,000	0	12,400,500
13183	Eagle Life Ins Co	IA	216,379,485	174,103,699	2,500,000	0	39,775,787
84174	ELCO Mut Life & Ann	IL	526,745,537	482,230,788	0	0	44,514,749
62928	EMC Natl Life Co	IA	1,009,848,367	911,001,996	11,666,700	24,000,000	63,179,671
68276	Employers Reassur Corp	KS	10,776,318,555	9,945,927,113	2,550,000	0	827,841,438
64149	EPIC Life Ins Co	WI	61,444,182	30,087,292	2,000,000	0	29,356,890
62952	Equitable Life & Cas Ins Co	UT	295,922,553	254,121,448	2,500,000	0	39,301,105
62510	Equitrust Life Ins Co	IL	14,454,695,663	13,557,662,315	3,000,000	0	894,033,347
70769	Erie Family Life Ins Co	PA	2,096,925,430	1,793,470,395	3,780,400	0	299,674,634
70742	Family Benefit Life Ins Co	MO	66,792,370	55,825,810	1,604,378	0	9,362,182
77968	Family Heritage Life Ins Co Of Amer	OH	775,235,289	707,828,523	2,556,950	0	64,849,816
63053	Family Life Ins Co	TX	146,501,477	110,271,118	5,000,000	0	31,230,359
74004	Family Serv Life Ins Co	TX	372,029,783	339,396,250	2,500,000	0	30,133,533
63126	Farm Family Life Ins Co	NY	1,284,618,237	1,124,079,087	3,000,550	0	157,538,600
63177	Farmers New World Life Ins Co	WA	7,063,723,256	6,566,094,302	6,599,833	0	491,029,121
63223	Federal Life Ins Co	IL	229,695,155	212,408,306	0	0	17,286,849
63258	Federated Life Ins Co	MN	1,526,253,229	1,218,168,699	4,000,000	0	304,084,530
63274 93696	Fidelity & Guar Life Ins Co Fidelity Investments Life Ins Co	IA UT	18,973,194,928	17,761,596,910	3,000,000	0	1,208,598,017
63290	•	IL	24,504,253,713	23,818,439,957	3,000,000	0	682,813,756
71870	Fidelity Life Assn A Legal Reserve L Fidelity Security Life Ins Co		411,863,776 831,653,147	277,162,471 679,796,197	2,500,000		132,201,305
78093	Financial Assur Life Ins Co	MO TX	11,026,313	999,211	2,500,000 1,500,000	3,000,000	146,356,954 8,527,102
69140	First Allmerica Fin Life Ins Co	MA	4,240,478,852	4,024,041,324	5,000,000	0	211,437,518
90328	First Hlth Life & Hlth Ins Co	TX	4,240,478,832	248,989,745	2,500,000	0	223,520,808
63495	First Investors Life Ins Co	NY	1,852,770,484	1,794,070,960	2,538,162	0	56,161,362
67652	First Penn Pacific Life Ins Co	IN	1,741,790,314	1,533,364,076	2,500,000	0	205,926,238
91642	Forethought Life Ins Co	IN	12,583,872,787	11,778,917,351	2,500,000	0	802,455,436
62324	Freedom Life Ins Co Of Amer	TX	59,928,785	34,198,912	1,761,816	0	23,968,057
99775	Funeral Directors Life Ins Co	TX	1,068,899,167	977,001,845	2,500,000	0	89,397,322
63657	Garden State Life Ins Co	TX	121,538,305	66,225,209	2,500,000	0	52,813,096
63665	General Amer Life Ins Co	MO	12,213,417,953	11,346,879,052	3,000,000	0	863,538,901
93521	General Fidelity Life Ins Co	SC	38,203,123	12,388,965	5,000,000	0	20,814,158
86258	General Re Life Corp	CT	3,422,172,719	2,719,658,693	108,750,000	0	593,764,026
73504	Generation Life Ins Co	AZ	32,347,733	1,713,307	2,500,000	0	28,134,427
65536	Genworth Life & Ann Ins Co	VA	24,241,988,787	22,093,819,070	25,651,000	0	2,122,518,717
70025	Genworth Life Ins Co	DE	38,163,215,437	34,938,855,986	4,561,258	300,000	3,219,498,193
70939	Gerber Life Ins Co	NY	2,812,152,435	2,526,829,135	148,500,000	0	136,823,300
91472	Globe Life & Accident Ins Co	NE	3,519,428,649	3,280,028,936	6,027,899	300,000	233,071,814
62286	Golden Rule Ins Co	IN	718,208,451	405,025,824	3,262,704	0	309,919,923
63967	Government Personnel Mut Life Ins Co	TX	837,512,818	725,133,023	0	0	112,379,794
63312	Great Amer Life Ins Co	ОН	22,772,579,798	21,136,547,805	2,512,500	0	1,633,519,493
90212	Great Southern Life Ins Co	TX	224,791,153	181,903,017	2,500,000	0	40,388,136
68322	Great W Life & Ann Ins Co	CO	54,523,476,934	53,522,539,369	7,032,000	0	993,905,565
71480	Great Western Ins Co	UT	900,043,517	833,704,348	2,500,000	0	63,839,171
64211	Guarantee Trust Life Ins Co	IL	433,253,656	370,983,779	0	0	62,269,877
78778	Guardian Ins & Ann Co Inc	DE	15,656,247,058	15,429,062,236	2,500,000	0	224,684,821
64246	Guardian Life Ins Co Of Amer	NY	45,297,378,336	39,605,810,243	0	0	5,691,568,093
83607	Guggenheim Life & Ann Co	DE	12,812,436,818	12,166,479,063	2,750,000	0	643,207,755
88340	Hannover Life Reassur Co of Amer	FL	4,346,698,620	4,134,647,943	2,500,000	0	209,550,677
64327	Harleysville Life Ins Co	PA	415,114,461	381,041,852	1,530,000	0	32,542,609
70815	Hartford Life & Accident Ins Co	CT	9,086,882,540	7,494,547,445	2,500,000	0	1,589,835,095
71153	Hartford Life & Ann Ins Co	CT	47,246,337,570	43,837,440,540	2,500,000	0	3,406,397,030

	Non-Domestic Life Insurers continued											
NAIC CODE	Company Name	State of DOM	Admitted Assets	Liabilities	Common Capital Stock	Preferred Capital Stock	Surplus					
88072	Hartford Life Ins Co	CT	123,444,990,551	117,880,548,350	5,690,000	0	5,558,752,201					
92711	HCC Life Ins Co	IN	923,464,635	369,192,378	2,500,000	0	551,772,257					
66141	Health Net Life Ins Co	CA	624,028,022	260,149,910	2,500,000	0	361,378,112					
92908	HealthMarkets Ins Co	OK	29,179,210	11,302,792	3,000,000	0	14,876,418					
64394	Heritage Life Ins Co	AZ	4,685,944,032	3,658,309,590	2,500,000	0	1,025,134,441					
62421	Heritage Union Life Ins Co	MN	11,749,574	1,294,786	2,500,000	0	7,954,788					
93440	HM Life Ins Co	PA	574,505,906	265,296,664	3,000,000	0	306,209,242					
64505	Homesteaders Life Co	IA	2,500,755,676	2,339,622,461	0	0	161,133,215					
64513	Horace Mann Life Ins Co	IL	7,893,969,654	7,495,316,113	2,500,000	0	396,153,542					
91693	IA Amer Life Ins Co	TX	241,359,293	100,268,849	11,640,370	0	129,450,074					
97764	Idealife Ins Co	CT	20,463,742	5,642,714	2,500,000	0	12,321,028					
64580	Illinois Mut Life Ins Co	IL	1,367,748,178	1,171,442,706	0	0	196,305,472					
64602	Independence Life & Ann Co	DE	2,639,454,147	2,512,955,487	2,500,350	0	123,998,310					
81779	Individual Assur Co Life Hlth & Acc	OK	17,859,431	9,815,362	2,500,000	0	5,544,069					
14406	Industrial Alliance Ins & Fin Serv I	TX	193,736,102	134,095,645	0	0	59,640,457					
74780	Integrity Life Ins Co	OH	6,107,078,432	5,443,290,301	3,000,000	0	660,788,131					
64904	Investors Heritage Life Ins Co	KY	482,821,382	461,953,119	1,500,000	0	19,368,262					
63487	Investors Life Ins Co N Amer	TX	680,739,980	627,412,830	2,550,000	0	50,777,150					
65056	Jackson Natl Life Ins Co	MI	180,834,423,488	176,348,286,221	13,800,000	0	4,472,337,267					
64017	Jefferson Natl Life Ins Co	TX	3,713,998,496	3,674,181,175	5,009,112	0	34,808,209					
65080	John Alden Life Ins Co	WI	313,837,975	278,219,084	2,600,000	0	33,018,891					
93610	John Hancock Life & Hlth Ins Co	MA	10,700,129,491	9,954,373,192	10,955,800	0	734,800,499					
65838	John Hancock Life Ins Co USA	MI	245,892,218,376	240,563,927,760	4,728,939	100,000	5,323,461,677					
65110	Kanawha Ins Co	SC	1,458,809,873	1,336,736,208	4,624,469	0	117,449,196					
65129	Kansas City Life Ins Co	MO	3,402,139,995	3,063,717,952	23,120,850	0	315,301,192					
65242	Lafayette Life Ins Co	ОН	4,067,788,940	3,863,420,643	2,500,000	0	201,868,297					
82252	Landmark Life Ins Co	TX	44,606,741	40,204,179	1,500,000	0	2,902,562					
68543	Liberty Bankers Life Ins Co	OK	1,141,378,966	945,924,219	2,500,000	0	192,954,747					
65315	Liberty Life Assur Co Of Boston	NH	14,628,754,778	13,726,313,892	2,500,000	0	899,940,886					
65331	Liberty Natl Life Ins Co	NE	7,419,550,203	6,841,015,742	41,060,708	1,330,000	536,143,753					
65498	Life Ins Co Of N Amer	PA	7,562,577,546	6,216,541,258	2,500,000	0	1,343,536,288					
65528	Life Ins Co Of The Southwest	TX	13,382,043,080	12,603,064,083	3,000,000	0	775,978,997					
97691	Life Of The South Ins Co	GA	81,700,411	60,585,845	2,500,000	0	18,614,566					
91898	Lifecare Assur Co	AZ	1,945,578,814	1,838,505,887	2,500,000	0	104,572,929					
77720	LifeSecure Ins Co	MI	226,861,672	206,494,944	2,500,017	0	17,866,711					
99724	LifeShield Natl Ins Co	OK	67,842,004	44,567,573	2,500,000	0	20,774,431					
65595	Lincoln Benefit Life Co	NE	12,651,250,363	11,932,235,777	2,500,000	0	716,514,586					
65927	Lincoln Heritage Life Ins Co	IL	805,208,480	696,193,316	2,500,000	0	106,515,164					
62057	Lincoln Life & Ann Co of NY	NY	12,840,172,369	12,187,628,988	2,640,000	0	649,903,381					
65676	Lincoln Natl Life Ins Co	IN	213,625,079,308	206,098,741,203	25,000,000	0	7,501,338,105					
76694	London Life Reins Co	PA	316,205,050	259,575,660	14,000,000	0	42,629,390					
68446	Longevity Ins Co	TX	8,553,613	1,011,968	2,792,306	0	4,749,339					
65722	Loyal Amer Life Ins Co	ОН	249,349,234	175,805,143	5,640,000	0	67,904,091					
65781	Madison Natl Life Ins Co Inc	WI	496,738,368	415,204,287	3,600,000	0	77,934,081					
65870	Manhattan Life Ins Co	NY	362,391,250	321,424,262	6,683,248	0	34,283,740					
67083	Manhattan Natl Life Ins Co	ОН	176,927,574	163,792,310	2,500,000	0	10,635,264					
85561	MAPFRE Life Ins Co	DE	26,010,533	3,231,892	2,500,000	0	20,278,641					
71072	Marquette Natl Life Ins Co	TX	6,728,466	1,133,835	2,500,000	0	3,094,631					
65935	Massachusetts Mut Life Ins Co	MA	197,189,089,372	182,957,763,321	2,500,000	0	14,231,326,051					
69515	Medamerica Ins Co	PA	859,386,440	816,194,257	9,764,892	0	33,427,291					
	Medical Benefits Mut Life Ins Co	OH	19,380,645	8,177,035	9,704,892	0	11,203,610					
7/1222	Medical Delicitis Mult Life IIIs CO			3,047,711	5,446,696	0	18,963,493					
74322	Medico Corn Life Inc Co	NIE	///15/01111									
74322 79987 31119	Medico Corp Life Ins Co Medico Ins Co	NE NE	27,457,900 69,133,931	38,194,993	5,000,000	0	25,938,938					

	Non-Domestic Life Insurers continued										
NAIC CODE	Company Name	State of DOM	Admitted Assets	Liabilities	Common Capital Stock	Preferred Capital Stock	Surplus				
65951	Merit Life Ins Co	IN	588,178,042	416,794,956	2,500,000	0	168,883,086				
87726	MetLife Ins Co USA	DE	174,605,977,568	168,564,450,103	75,000,000	0	5,966,527,465				
65978	Metropolitan Life Ins Co	NY	391,924,845,165	379,916,948,582	4,944,667	0	12,002,951,916				
97136	Metropolitan Tower Life Ins Co	DE	4,999,226,927	4,232,027,343	2,500,000	0	764,699,584				
66087	Mid West Natl Life Ins Co Of TN	TX	291,780,077	201,157,258	2,500,000	0	88,122,819				
66044	Midland Natl Life Ins Co	IA	41,138,735,763	38,344,688,895	2,549,439	0	2,791,497,429				
66109	Midwestern United Life Ins Co	IN	236,542,256	111,782,165	2,500,000	0	122,260,091				
66168	Minnesota Life Ins Co	MN	35,716,004,025	33,115,584,301	5,000,000	0	2,595,419,724				
70416	MML Bay State Life Ins Co	CT	4,670,965,245	4,459,271,547	2,500,200	0	209,193,498				
66265	Monarch Life Ins Co	MA	725,091,252	720,277,915	6,007,730	0	(1,194,393)				
81442	Monitor Life Ins Co Of NY	NY	23,802,134	13,486,400	2,500,000	0	7,815,734				
66370	Mony Life Ins Co	NY	7,674,481,936	7,183,834,445	2,500,000	0	488,147,491				
78077	Mony Life Ins Co Of Amer	AZ	2,830,558,476	2,445,679,116	2,500,000	0	382,379,360				
66311	Motorists Life Ins Co	ОН	523,588,518	467,229,522	1,200,000	0	55,158,996				
66427	MTL Ins Co	IL	1,927,955,280	1,795,933,496	2,500,000	0	129,521,784				
66346	Munich Amer Reassur Co	GA	7,289,466,048	6,551,581,778	6,000,000	0	731,884,270				
88668	Mutual Of Amer Life Ins Co	NY	17,790,884,082	16,793,164,684	0	0	997,719,398				
71412	Mutual Of Omaha Ins Co	NE	6,426,766,074	3,631,108,856	0	0	2,795,657,218				
61409	National Benefit Life Ins Co	NY	481,623,158	309,688,446	2,500,000	0	169,434,712				
66583	National Guardian Life Ins Co	WI	2,948,271,841	2,698,138,560	0	0	250,133,281				
82538	National Hlth Ins Co	TX	13,737,124	2,201,398	2,270,963	230,000	9,034,763				
66680	National Life Ins Co	VT	9,209,944,765	7,668,789,330	2,500,000	0	1,538,655,435				
87963	National Teachers Assoc Life Ins Co	TX	422,858,061	341,914,628	2,500,000	0	78,443,433				
66850	National Western Life Ins Co	CO	10,262,747,688	9,077,105,010	3,636,166	0	1,182,006,512				
92657	Nationwide Life & Ann Ins Co	ОН	7,896,735,000	7,206,112,429	2,640,000	0	687,982,571				
66869	Nationwide Life Ins Co	ОН	128,585,070,175	124,177,092,002	3,814,779	0	4,404,163,394				
91626	New England Life Ins Co	MA	11,179,519,199	10,504,281,672	2,500,000	0	672,737,527				
78743	New Era Life Ins Co	TX	402,468,586	336,297,781	2,500,000	0	63,670,805				
69698	New Era Life Ins Co Of Midwest	TX	83,609,425	71,922,786	2,500,000	0	9,186,639				
91596	New York Life Ins & Ann Corp	DE	126,837,329,332	119,168,826,114	25,000,000	0	7,643,503,218				
66915	New York Life Ins Co	NY	146,267,047,744	127,661,055,161	0	0	18,605,992,583				
81264	Nippon Life Ins Co Of Amer	IA	216,430,578	75,330,901	3,600,000	0	137,499,677				
66974	North Amer Co Life & Hlth Ins	IA	16,970,038,184	15,793,325,928	2,500,000	0	1,174,212,256				
	Northwestern Long Term Care Ins Co	WI	161,441,477	84,261,005	2,500,000	0	74,680,472				
67091	Northwestern Mut Life Ins Co	WI	230,003,964,120	210,948,836,393	0	0	19,055,127,727				
81353	NY Life Ins Co Of AZ	AZ	199,780,662	120,133,159	2,500,000	0	77,147,503				
67148	Occidental Life Ins Co Of NC	TX	261,386,126	224,492,503	2,500,000	0	34,393,623				
89206	Ohio Natl Life Assur Corp	OH	3,605,811,636	3,309,791,442	9,600,005	0	286,420,185				
67172	Ohio Natl Life Ins Co	OH	27,449,336,934	26,352,263,142	10,000,000	0	1,087,073,789				
67180	Ohio State Life Ins Co	TX	13,765,198	3,288,903	2,500,000	0	7,976,295				
67199	Old Amer Ins Co	MO	250,085,459	227,259,694	3,036,850	963,150	18,825,769				
67261	Old Republic Life Ins Co	IL	125,093,454	94,521,819	2,500,000	0	28,071,635				
76007	Old United Life Ins Co	AZ	91,393,882	45,139,693	2,500,000	0	43,754,189				
13100	Omaha Ins Co	NE NE	43,811,355	22,711,381	2,000,000	0	19,099,974				
88099	Optimum Re Ins Co	TX	132,735,052	103,579,968	2,500,000	0	26,655,084				
76112	Oxford Life Ins Co	AZ	1,197,512,867	1,039,001,361	2,500,000	0	156,011,506				
97268	Pacific Life & Ann Co	AZ	6,151,140,522	5,638,550,825	2,900,000	0	509,689,697				
67466	Pacific Life Ins Co	NE NE	112,503,492,765	105,331,940,612	30,000,000	0	7,141,552,153				
70785	Pacificare Life & Hlth Ins Co	IN	204,827,926	11,557,289	3,000,000	0	190,270,637				
93459	Pan Amer Assur Co	LA	22,391,666	5,283,022	2,500,000	0	14,608,644				
67539	Pan Amer Assur Co Pan Amer Life Ins Co		1,345,435,957	1,107,936,670	5,000,000	0	232,499,288				
60003	Park Avenue Life Ins Co	LA DE	305,282,167	229,592,404	2,500,000	0	73,189,763				
71099	Park Avenue Life ins Co Parker Centennial Assur Co	WI	89,420,686	43,380,061	2,500,000	0	43,540,626				
67598											
0/398	Paul Revere Life Ins Co	MA	4,145,126,886	3,867,095,696	9,800,000	0	268,231,190				

Name		Non-Domestic Life Insurers continued												
9377 Pavonts Life Inc Co of MI MI 445918819 323,053,939 2,500,000 0 77,783,05 93267 Ponto Inc. Ann. Co DE 3254,0644 238,746,2214 2550,000 0 41,734,225 67644 Ponto Mit Life Inc Co PA 17,270,765,700 15,470,050,170 0 0 1,799,776,541 97647 Pilamonists Life Inc Co TX 220,1964 186,974,066 3,000,000 0 30,244,658 67627 Pilafolphia Amer Life Inc Co TX 220,1964 186,974,066 3,000,000 0 30,244,658 67627 Pilafolphia Insurial Life Assur Co PA 49,103,977,714 4,890,267,242 2,774,999 0 17,353,473 67638 Pilafolphia Tamurial Life Assur Co PA 49,103,977,714 4,890,267,242 2,774,999 0 17,353,473 67638 Pilafolphia Tamurial Life Assur Co PA 49,103,977,714 4,890,267,242 2,774,999 0 17,353,473 67638 Pilafolphia Tamurial Life Inc Co NY 1,229,494,913 12,691,612,533 1,0000,000 0 599,197,589 67781 Pilomia Life Inc Co NY 1,229,494,913 12,691,612,533 1,0000,000 0 599,197,589 67814 Pilomia Life Inc Co NY 1,229,494,913 12,691,612,533 1,0000,000 0 599,197,589 67815 Pilogial Martin Inc Co NE 2,005,15,000 1,000,423,900 2,000,400 0 17,746,23 67816 Pilomer Amer Inc Co TX 58,900,380 39,345,763 2,500,000 0 35,344,516 67911 Pilomer Amer Inc Co TX 58,900,380 39,345,763 2,500,000 0 35,344,516 67912 Pilomer Amer Inc Co TX 58,900,380 39,345,763 2,500,000 0 35,344,516 67914 Pilomer Amer Inc Co TX 132,186,379 22,505,610 2,500,000 0 35,344,516 67915 Pilomer Security Life Inc Co TX 312,186,379 22,505,610 2,500,000 0 35,344,516 67916 Pilomer Security Life Inc Co TX 132,186,379 22,505,610 2,500,000 0 4,599,686 67917 Pilomer Security Life Inc Co TX 132,186,379 22,505,600 0 4,599,686 67919 Pilomerica Life Inc Co TX 132,186,379 22,505,600 0 4,599,686 67910 Pilomerica Life Inc Co TX 14,247,257 56,434,490 2,500,000 0 4,599,686 67911 Pilome	CODE		of DOM	Assets		Capital Stock	Capital Stock	•						
9330 Pom line & Aun Co														
6/764 Penn Mul Life Its Co														
90027 Permissists Life Ins Co						2,500,000								
67794 Philadelphia Ameri Life Ins Co						-								
6022 Philadelphia Floracial Life Assur Co								1 1						
93734 PHC. Variable Its Co CT		1												
93744 Phoenix Life Ins Co		_		1 1 1		1 1								
67814 Phoenix Life Ins Co														
Principal Life Ins Co								1 1						
80578 Physicians Mut Ins Co														
67873 Proneer Amer Ins Co TX 58,920,386 39,345,763 2,500,000 0 17,074,623 67911 Proneer Mut Life Ins Co ND 511,371,779 473,026,029 3,000,000 0 33,345,150 67946 Proneer Security Life Ins Co TX 132,186,759 22,505,616 2,500,000 0 107,180,963 97152 Plateau Ins Co TN 26,233,556 14,204,0492 2,500,000 0 9,549,064 65919 Primeries Life Ins Co MA 1,279,436,962 780,445,342 2,500,000 0 466,491,620 661271 Principal Life Ins Co IA 154,073,617,247 149,871,496,642 2,500,000 0 496,491,620 67171 Principal Life Ins Co IA 154,073,617,247 149,871,496,642 2,500,000 0 41,99,620,604 71161 Principal Natl Life Ins Co IA 141,247,957 56,434,690 2,500,000 0 33,341,798 88536 Protective Life Ins Co TX 108,916,752 72,998,774 2,500,000 0 33,419,988 88536 Protective Life & Annuity Ins Co AL 2,093,743,896 1,110,302,454 2,500,000 0 33,473,9068 67903 Provident Amer Life & Hith Ins Co OH 16,644,210 2,055,091 2,500,000 0 34,935,906,836 67903 Provident Life & Academit Ins Co TX 8,272,289,793 73,733,879,816 5,500,000 0 0 12,089,119 Provident Life & Academit Ins Co TX 8,272,289,793 73,733,8750 43,501,205 0 676,457,838 8636 Protective Life Ins Co TX 8,272,289,793 73,733,8750 43,501,205 0 676,457,838 8636 Protective Life Ins Co TX 8,272,289,793 73,733,8750 43,501,205 0 676,457,838 8636 Protective Life Ins Co TX 8,272,289,793 73,733,8750 43,501,205 0 676,457,838 8630 Prodential Ann Life & Assur Corp AZ 47,706,642,857 47,100,902,370 2,500,000 0 2,633,935,000 68318 Relimate Life Ins Co MO 21,903,600 10,418,105,1180 2,500,000 0 0 6,633,943,600 86331 Relimate Life Ins Co MO 21,903,600 8,402,511 40,000,000 0 0 8,787,849 6381 Relimate Suifame Su		-					-							
67911 Pioneer Mut Life Ins Co		•												
67946 Pioneer Security Life Ins Co														
97152 Piateau Ins Co				, ,										
65919 Primerica Life Ins Co	67946	Pioneer Security Life Ins Co	TX	132,186,579	22,505,616	2,500,000	0							
61271 Principal Life Ins Co	97152		TN	26,253,556	· ·	2,500,000	0	, ,						
Tile	65919	Primerica Life Ins Co	MA	1,279,436,962			0							
68047 Professional Ins Co TX 108,916,752 72,998,774 2,500,000 0 33,417,978 88356 Protective Life in Co TN 41,231,735,899 37,732,829,816 2,500,000 2,000 180,939,442 68136 Protective Life in Sc O TN 41,231,735,899 37,732,829,816 2,500,000 0 3,493,906,983 67903 Provident Life & Hilb Ins Co OH 16,644,210 2,055,091 2,500,000 0 12,089,119 68195 Provident Life & Accident Ins Co AZ 10,634,997,899,793 7,577,307,507 43,501,205 0 676,457,838 79227 Prudential Rine Co AZ 47,706,642,857 47,100,902,370 2,500,000 0 26,339,93,500 86630 Prudential Rimenem Ins & Ann Co CT 7,874,949,229 77,944,830,318 25,000,000 0 10,328,477,148 893629 Prudential Rimenem Ins & Ann Co CT 7,887,799,229 77,944,830,318 25,000,000 0 9,30,18,911 68357 Reliable Life Ins Co MO	61271	Principal Life Ins Co	IA	154,073,617,247	149,871,496,642	2,500,000	0	4,199,620,604						
88556 Protective Life & Annuity Ins Co AL 2,093,743,896 1,910,302,454 2,500,000 2,000 180,339,442 68136 Protective Life Ins Co TN 41,231,735,899 37,732,829,816 5,000,000 0 3,493,006,083 67030 Provident Amer Life & Hith Ins Co OH 16,644,210 2,055,091 2,500,000 0 12,089,119 68195 Provident Life & Accident Ins Co TN 8,297,289,793 7,577,330,750 43,501,205 0 676,457,838 79227 Pruce Life Ins Co AZ 106,837,998,680 104,181,501,80 2,500,000 0 2,653,995,500 86630 Prudential Ins Co Of Amer NJ 309,101,912,391 298,770,935,243 2,500,000 0 103,284,477,148 93624 Prudential Retirement Ins & Ann Co CT 7,8877,499,229 77,944,830,318 2,500,000 0 930,168,911 68357 Reliable Life Ins Co MO 21,190,360 8,402,511 4,000,000 0 8,787,349 683837 Reliable Life Ins Co MN<		Principal Natl Life Ins Co	IA	141,247,957		2,500,000	0	82,313,267						
68136 Protective Life Ins Co TN 41,231,735,899 37,732,829,816 5,000,000 0 3,493,906,083 67903 Provident Life & Hilth Ins Co OH 16,644,210 2,055,091 2,500,000 0 12,089,118 68195 Provident Life & Accident Ins Co TN 8,372,289,793 7,577,330,750 43,501,205 0 6645,788 79227 Pruce Life Ins Co AZ 106,837,998,680 104,181,505,180 2,500,000 0 2,653,993,500 86303 Prudential Rotice Co of Amer NJ 309,101,912,391 298,770,935,243 2,500,000 0 103,324,771,48 93629 Prudential Rotice Co of Amer NJ 309,101,912,391 299,770,935,243 2,500,000 0 930,168,911 68331 Reliabe Life Ins Co MO 21,190,360 8,402,511 4,000,000 0 8,787,849 68381 Reliance Standard Life Ins Co IL 7,583,752,327 6,870,420,542 6,003,113 5,000,000 0 3,732,873 67103 Reliastar Life Ins Co	68047	Professional Ins Co	TX	108,916,752	72,998,774	2,500,000	0	33,417,978						
67903 Provident Amer Life & Hith Ins Co	88536	Protective Life & Annuity Ins Co	AL	2,093,743,896	1,910,302,454	2,500,000	2,000	180,939,442						
Refiser Frovident Life & Accident Ins Co	68136	Protective Life Ins Co	TN	41,231,735,899	37,732,829,816	5,000,000	0	3,493,906,083						
Pruce Life Ins Co	67903	Provident Amer Life & Hlth Ins Co	OH	16,644,210	2,055,091	2,500,000	0	12,089,119						
86630 Prudential Ann Life Assur Corp AZ 47,706,642,857 47,100,902,370 2,500,000 0 603,240,487 68241 Prudential Ins Co Of Amer NJ 309,101,912,391 298,770,935,243 2,500,000 0 10,328,477,148 93629 Prudential Retirement Ins & Ann Co CT 78,877,499,229 77,944,830,211 4,000,000 0 930,168,911 68387 Reliable Life Ins Co MO 21,190,360 8,402,511 4,000,000 0 8,787,849 68381 Reliance Standard Life Ins Co IL 7,583,752,327 6,870,420,542 6,003,113 50,000,000 657,328,672 67105 Reliastar Life Ins Co Off NY NY 3,201,620,470 2,902,869,562 2,755,726 0 295,995,182 68462 Reserve Natl Ins Co IL 8,828,262 3,147,249 2,500,000 0 4,396,691 61506 Resource Life Ins Co IL 8,828,262 3,147,249 2,500,000 0 1,525,801,434 65005 RiverSource Life Ins Co MN 104	68195	Provident Life & Accident Ins Co	TN	8,297,289,793	7,577,330,750	43,501,205	0	676,457,838						
Research Prudential Ins Co Of Amer NJ 309,101,912,391 298,770,935,243 2,500,000 0 10,328,477,148 93629 Prudential Retirement Ins & Ann Co CT 78,877,499,229 77,944,830,318 2,500,000 0 930,168,911 68357 Reliable Life Ins Co MO 21,190,360 8,402,511 4,000,000 0 8,787,849 68381 Reliance Standard Life Ins Co IL 7,583,752,327 6,870,420,542 6,003,113 50,000,000 657,328,672 67105 Reliastar Life Ins Co MN 21,468,698,792 19,523,991,291 2,500,000 100,000 1,942,107,501 61360 Reliastar Life Ins Co OK 118,152,919 67,183,728 2,572,500 0 295,995,182 68462 Reserve Nat Ins Co OK 118,152,919 67,183,728 2,572,500 0 48,396,691 61506 Resource Life Ins Co IL 8,828,262 3,147,249 2,500,000 0 3,181,013 93572 RGA Reins Co MO 24,178,419,690 22,650,118,256 2,500,000 0 3,329,337,975 60183 S USA Life Ins Co Inc AZ 13,576,181 5,529,027 3,511,000 0 4,436,154 60445 Sagicor Life Ins Co TX 1,214,894,898 1,140,644,940 2,500,000 0 71,749,958 64688 SCOR Global Life Amer Reins Co DE 1,479,982,450 1,328,257,127 2,677,500 0 149,047,824 87017 Scor Global Life Amer Reins Co DE 1,479,982,450 1,328,257,127 2,677,500 0 149,047,824 87017 Scor Global Life Amer Reins Co DE 1,735,057,328 1,565,194,382 3,600,000 0 17,237,937 93742 Securina Life Ins Co TX 49,435,453 29,697,516 2,500,000 0 17,237,937 93742 Securina Life Ins Co KS 24,987,372,794 23,685,916,711 7,000,130 0 1,294,435,935 68721 Security Enferic Life Ins Co KS 24,987,372,794 23,685,916,711 7,000,130 0 1,294,435,935 68721 Security Life Of Denver Ins Co CO 14,228,256,535 13,099,466,444 2,880,000 0 17,250,999 76622 Senior Hith Ins Co of PA PA 2,906,965,242 2,826,959,318 2,500,005 5,000,000 72,505,919 76622 Senior Hith Ins Co FL 7,952,596 205,041 2,500,000 0 5,247,555 68958 Shelterpoint In	79227	Pruco Life Ins Co	AZ	106,837,998,680	104,181,505,180	2,500,000	0	2,653,993,500						
Prudential Retirement Ins & Ann Co	86630	Prudential Ann Life Assur Corp	AZ	47,706,642,857	47,100,902,370	2,500,000	0	603,240,487						
68357 Reliable Life Ins Co MO 21,190,360 8,402,511 4,000,000 0 8,787,849 68381 Reliance Standard Life Ins Co IL 7,583,752,327 6,870,420,542 6,003,113 50,000,000 657,328,672 67105 Reliastar Life Ins Co MN 21,468,698,792 19,523,991,291 2,500,000 100,000 1,942,107,501 61360 Reliastar Life Ins Co MN 21,468,698,792 19,523,991,291 2,500,000 100,000 1,942,107,501 63462 Reserve Natl Ins Co OK III,1852,919 67,183,728 2,572,500 0 48,396,691 61506 Resource Life Ins Co IL 8,828,262 3,147,249 2,500,000 0 3,181,013 93572 RGA Reins Co MO 24,178,419,690 22,650,118,256 2,500,000 0 1,525,801,434 60055 RiverSource Life Ins Co MN 104,762,556,052 101,430,218,077 3,000,000 0 1,732,803,3795 60183 SUSA Life Ins Co Inc AZ 13,576,181 <	68241	Prudential Ins Co Of Amer	NJ	309,101,912,391	298,770,935,243	2,500,000	0	10,328,477,148						
68381 Reliance Standard Life Ins Co IL 7,583,752,327 6,870,420,542 6,003,113 50,000,000 657,328,672 67105 Reliastar Life Ins Co MN 21,468,698,792 19,523,991,291 2,500,000 100,000 1,942,107,501 61360 Reliastar Life Ins Co Of NY NY 3,201,620,470 2,902,869,562 2,755,726 0 295,995,182 68462 Reserve Natl Ins Co OK 11,118,152,919 67,183,728 2,572,500 0 48,396,691 61506 Resource Life Ins Co IL 8,828,262 3,147,249 2,500,000 0 3,181,013 93572 RGA Reins Co MO 24,178,419,690 22,650,118,256 2,500,000 0 1,525,801,434 65005 RiverSource Life Ins Co Inc AZ 13,356,650 101,430,218,077 3,000,000 0 3,329,337,975 60145 Sagicor Life Ins Co TX 1,214,894,898 1,140,644,940 2,500,000 0 71,749,958 64688 SCOR Global Life Re Ins Co of DE DE 1,479,982,	93629	Prudential Retirement Ins & Ann Co	CT	78,877,499,229	77,944,830,318	2,500,000	0	930,168,911						
67105 Reliastar Life Ins Co MN 21,468,698,792 19,523,991,291 2,500,000 100,000 1,942,107,501 61360 Reliastar Life Ins Co Of NY NY 3,201,620,470 2,902,869,562 2,755,726 0 295,995,182 68462 Reserve Natl Ins Co OK 118,152,919 67,183,728 2,572,500 0 48,396,691 61506 Resource Life Ins Co IL 8,828,262 3,147,249 2,500,000 0 3,181,013 93572 RGA Reins Co MO 24,178,419,690 22,650,118,256 2,500,000 0 1,525,801,434 65005 RiverSource Life Ins Co MN 104,762,556,052 101,430,218,077 3,000,000 0 3,329,337,975 60183 S USA Life Ins Co Inc AZ 13,576,181 5,629,027 3,511,000 0 4,436,154 60445 Sagicor Life Ins Co TX 1,214,894,898 1,140,644,940 2,500,000 0 71,749,958 64688 SCOR Global Life Amer Reins Co DE 1,479,982,450 1,328,27,	68357	Reliable Life Ins Co	MO	21,190,360	8,402,511	4,000,000	0	8,787,849						
61360 Reliastar Life Ins Co Of NY NY 3,201,620,470 2,902,869,562 2,755,726 0 295,995,182 68462 Reserve Natl Ins Co OK 118,152,919 67,183,728 2,572,500 0 48,396,691 61506 Resource Life Ins Co IL 8,828,262 3,147,249 2,500,000 0 3,181,013 93572 RGA Reins Co MO 24,178,419,690 22,650,118,256 2,500,000 0 1,525,801,434 65005 RiverSource Life Ins Co MN 104,762,556,052 101,430,218,077 3,000,000 0 3,329,337,975 60183 S USA Life Ins Co Inc AZ 13,576,181 5,629,027 3,511,000 0 4,436,154 60445 Sagicor Life Ins Co TX 1,214,894,898 1,140,644,940 2,500,000 0 71,749,958 64688 SCOR Global Life Amer Reins Co DE 1,479,982,450 1,328,257,127 2,677,500 0 149,047,824 87072 Scottish Re Us Inc DE 1,735,057,328 1,565,194,382	68381	Reliance Standard Life Ins Co	IL	7,583,752,327	6,870,420,542	6,003,113	50,000,000	657,328,672						
68462 Reserve Natl Ins Co OK 118,152,919 67,183,728 2,572,500 0 48,396,691 61506 Resource Life Ins Co IL 8,828,262 3,147,249 2,500,000 0 3,181,013 93572 RGA Reins Co MO 24,178,419,690 22,650,118,256 2,500,000 0 1,525,801,434 65005 RiverSource Life Ins Co MN 104,762,556,052 101,430,218,077 3,000,000 0 3,329,337,975 60183 S USA Life Ins Co Inc AZ 13,576,181 5,629,027 3,511,000 0 4,436,154 60445 Sagicor Life Ins Co TX 1,214,894,898 1,140,644,940 2,500,000 0 71,749,958 64688 SCOR Global Life Amer Reins Co DE 1,479,982,450 1,328,257,127 2,677,500 0 149,047,824 87017 Scor Global Life Re Ins Co of DE DE 456,492,606 409,981,558 5,002,500 0 41,508,548 87572 Scottish Re Us Inc DE 1,735,057,328 1,565,194,382	67105	Reliastar Life Ins Co	MN	21,468,698,792	19,523,991,291	2,500,000	100,000	1,942,107,501						
61506 Resource Life Ins Co IL 8,828,262 3,147,249 2,500,000 0 3,181,013 93572 RGA Reins Co MO 24,178,419,690 22,650,118,256 2,500,000 0 1,525,801,434 65005 RiverSource Life Ins Co MN 104,762,556,052 101,430,218,077 3,000,000 0 3,329,337,975 60183 S USA Life Ins Co Inc AZ 13,576,181 5,629,027 3,511,000 0 4,436,154 60445 Sagicor Life Ins Co TX 1,214,894,898 1,140,644,940 2,500,000 0 71,749,958 64688 SCOR Global Life Ren Reins Co DE 1,479,945,845 1,328,257,127 2,677,500 0 149,047,824 87017 Scor Global Life Re Ins Co of DE DE 456,492,606 409,981,558 5,002,500 0 145,085,48 87572 Scottish Re Us Inc DE 1,735,057,338 1,565,194,382 3,600,000 0 162,620,946 69914 Sears Life Ins Co TX 49,435,453 29,697,516	61360	Reliastar Life Ins Co Of NY	NY	3,201,620,470	2,902,869,562	2,755,726	0	295,995,182						
93572 RGA Reins Co MO 24,178,419,690 22,650,118,256 2,500,000 0 1,525,801,434 65005 RiverSource Life Ins Co MN 104,762,556,052 101,430,218,077 3,000,000 0 3,329,337,975 60183 S USA Life Ins Co Inc AZ 13,576,181 5,629,027 3,511,000 0 4,436,154 60445 Sagicor Life Ins Co TX 1,214,894,898 1,140,644,940 2,500,000 0 71,749,958 64688 SCOR Global Life Amer Reins Co DE 1,479,982,450 1,328,257,127 2,677,500 0 149,047,824 87017 Scor Global Life Re Ins Co of DE DE 456,492,606 409,981,558 5,002,500 0 415,08,548 8772 Scottish Re Us Inc DE 1,735,057,328 1,565,194,382 3,600,000 0 162,629,46 69914 Sears Life Ins Co TX 49,435,453 29,697,516 2,500,000 0 17,237,937 93742 Securitis Financial Life Ins Co NC 5,743,860 106,265 <td>68462</td> <td>Reserve Natl Ins Co</td> <td>OK</td> <td>118,152,919</td> <td>67,183,728</td> <td>2,572,500</td> <td>0</td> <td>48,396,691</td>	68462	Reserve Natl Ins Co	OK	118,152,919	67,183,728	2,572,500	0	48,396,691						
65005 RiverSource Life Ins Co MN 104,762,556,052 101,430,218,077 3,000,000 0 3,329,337,975 60183 S USA Life Ins Co Inc AZ 13,576,181 5,629,027 3,511,000 0 4,436,154 60445 Sagicor Life Ins Co TX 1,214,894,898 1,140,644,940 2,500,000 0 71,749,958 64688 SCOR Global Life Amer Reins Co DE 1,479,982,450 1,328,257,127 2,677,500 0 149,047,824 87017 Scor Global Life Re Ins Co of DE DE 456,492,606 409,981,558 5,002,500 0 41,508,548 87572 Scottish Re Us Inc DE 1,735,057,328 1,565,194,382 3,600,000 0 166,262,946 69914 Sears Life Ins Co TX 49,435,453 29,697,516 2,500,000 0 17,237,937 93742 Securita Life Ins Co NC 5,743,860 106,265 2,000,000 0 199,559,818 94072 Security Benefit Life Ins Co KS 24,987,372,794 23,685,916,7	61506	Resource Life Ins Co	IL	8,828,262	3,147,249	2,500,000	0	3,181,013						
60183 S USA Life Ins Co Inc AZ 13,576,181 5,629,027 3,511,000 0 4,436,154 60445 Sagicor Life Ins Co TX 1,214,894,898 1,140,644,940 2,500,000 0 71,749,958 64688 SCOR Global Life Amer Reins Co DE 1,479,982,450 1,328,257,127 2,677,500 0 149,047,824 87017 Scor Global Life Re Ins Co of DE DE 456,492,606 409,981,558 5,002,500 0 41,508,548 87572 Scottish Re Us Inc DE 1,735,057,328 1,565,194,382 3,600,000 0 166,262,946 69914 Sears Life Ins Co TX 49,435,453 29,697,516 2,500,000 0 17,237,937 93742 Securita Life Ins Co MN 325,440,185 123,380,367 2,500,000 0 199,559,818 94072 Security Einenfit Life Ins Co KS 24,987,372,794 23,685,916,711 7,000,130 0 1,294,455,953 68751 Security Life Ins Co Of Amer MN 72,704,144 52,453	93572	RGA Reins Co	MO	24,178,419,690	22,650,118,256	2,500,000	0	1,525,801,434						
60445 Sagicor Life Ins Co TX 1,214,894,898 1,140,644,940 2,500,000 0 71,749,958 64688 SCOR Global Life Amer Reins Co DE 1,479,982,450 1,328,257,127 2,677,500 0 149,047,824 87017 Scor Global Life Re Ins Co of DE DE 456,492,606 409,981,558 5,002,500 0 41,508,548 87572 Scottish Re Us Inc DE 1,735,057,328 1,565,194,382 3,600,000 0 166,262,946 69914 Sears Life Ins Co TX 49,435,453 29,697,516 2,500,000 0 17,237,937 93742 Securian Life Ins Co MN 325,440,185 123,380,367 2,500,000 0 199,559,818 94072 Security Benefit Life Ins Co NC 5,743,860 106,265 2,000,000 0 1,294,455,953 68751 Security Life Ins Co Of Amer MN 72,704,144 52,453,147 2,500,000 0 17,750,998 68713 Security Life Of Denver Ins Co CO 14,228,256,535 13,0	65005	RiverSource Life Ins Co	MN	104,762,556,052	101,430,218,077	3,000,000	0	3,329,337,975						
64688 SCOR Global Life Amer Reins Co DE 1,479,982,450 1,328,257,127 2,677,500 0 149,047,824 87017 Scor Global Life Re Ins Co of DE DE 456,492,606 409,981,558 5,002,500 0 41,508,548 87572 Scottish Re Us Inc DE 1,735,057,328 1,565,194,382 3,600,000 0 166,262,946 69914 Sears Life Ins Co TX 49,435,453 29,697,516 2,500,000 0 17,237,937 93742 Securian Life Ins Co MN 325,440,185 123,380,367 2,500,000 0 199,559,818 94072 Security Benefit Life Ins Co NC 5,743,860 106,265 2,000,000 0 3,637,595 6875 Security Benefit Life Ins Co KS 24,987,372,794 23,685,916,711 7,000,130 0 1,294,455,953 68721 Security Life Ins Co Of Amer MN 72,704,144 52,453,147 2,500,000 0 1,7750,998 68713 Security Life Of Denver Ins Co CO 14,228,256,535	60183	S USA Life Ins Co Inc	AZ	13,576,181	5,629,027	3,511,000	0	4,436,154						
87017 Scor Global Life Re Ins Co of DE DE 456,492,606 409,981,558 5,002,500 0 41,508,548 87572 Scottish Re Us Inc DE 1,735,057,328 1,565,194,382 3,600,000 0 166,262,946 69914 Sears Life Ins Co TX 49,435,453 29,697,516 2,500,000 0 17,237,937 93742 Securian Life Ins Co MN 325,440,185 123,380,367 2,500,000 0 199,559,818 94072 Security Benefit Life Ins Co NC 5,743,860 106,265 2,000,000 0 3,637,595 68675 Security Benefit Life Ins Co KS 24,987,372,794 23,685,916,711 7,000,130 0 1,294,455,953 68721 Security Life Ins Co Of Amer MN 72,704,144 52,453,147 2,500,000 0 17,750,998 68713 Security Mut Life Ins Co Of NY NY 2,672,043,579 2,533,428,909 0 0 138,614,670 76325 Senior Hith Ins Co of PA PA 2,906,965,242 2,826,959	60445	Sagicor Life Ins Co	TX	1,214,894,898	1,140,644,940	2,500,000	0	71,749,958						
87572 Scottish Re Us Inc DE 1,735,057,328 1,565,194,382 3,600,000 0 166,262,946 69914 Sears Life Ins Co TX 49,435,453 29,697,516 2,500,000 0 17,237,937 93742 Securian Life Ins Co MN 325,440,185 123,380,367 2,500,000 0 199,559,818 94072 Securitas Financial Life Ins Co NC 5,743,860 106,265 2,000,000 0 3,637,595 68675 Security Benefit Life Ins Co KS 24,987,372,794 23,685,916,711 7,000,130 0 1,294,455,953 68721 Security Life Ins Co Of Amer MN 72,704,144 52,453,147 2,500,000 0 17,750,998 68713 Security Mut Life Ins Co Of NY NY 2,672,043,579 2,533,428,909 0 0 138,614,670 76325 Senior Hith Ins Co of PA PA 2,906,965,242 2,826,959,318 2,500,005 5,000,000 72,505,919 78662 Senior Life Ins Co GA 47,410,720 35,684,518<	64688	SCOR Global Life Amer Reins Co	DE	1,479,982,450	1,328,257,127	2,677,500	0	149,047,824						
69914 Sears Life Ins Co TX 49,435,453 29,697,516 2,500,000 0 17,237,937 93742 Securian Life Ins Co MN 325,440,185 123,380,367 2,500,000 0 199,559,818 94072 Securitas Financial Life Ins Co NC 5,743,860 106,265 2,000,000 0 3,637,595 68675 Security Benefit Life Ins Co KS 24,987,372,794 23,685,916,711 7,000,130 0 1,294,455,953 68721 Security Life Ins Co Of Amer MN 72,704,144 52,453,147 2,500,000 0 17,750,998 68713 Security Life Of Denver Ins Co CO 14,228,256,535 13,099,466,444 2,880,000 0 1,125,910,091 68772 Security Mut Life Ins Co Of NY NY 2,672,043,579 2,533,428,909 0 0 138,614,670 76325 Senior Hlth Ins Co of PA PA 2,906,965,242 2,826,959,318 2,500,005 5,000,000 72,505,919 78662 Senior Life Ins Co GA 47,410,720	87017	Scor Global Life Re Ins Co of DE	DE	456,492,606	409,981,558	5,002,500	0	41,508,548						
93742 Securian Life Ins Co MN 325,440,185 123,380,367 2,500,000 0 199,559,818 94072 Securitas Financial Life Ins Co NC 5,743,860 106,265 2,000,000 0 3,637,595 68675 Security Benefit Life Ins Co KS 24,987,372,794 23,685,916,711 7,000,130 0 1,294,455,953 68721 Security Life Ins Co Of Amer MN 72,704,144 52,453,147 2,500,000 0 17,750,998 68713 Security Life Of Denver Ins Co CO 14,228,256,535 13,099,466,444 2,880,000 0 1,125,910,091 68772 Security Mut Life Ins Co Of NY NY 2,672,043,579 2,533,428,909 0 0 0 138,614,670 76325 Senior Hlth Ins Co of PA PA 2,906,965,242 2,826,959,318 2,500,005 5,000,000 72,505,919 78662 Senior Life Ins Co GA 47,410,720 35,684,518 2,506,451 0 9,219,751 68810 Sentry Life Ins Co WI 5,33	87572	Scottish Re Us Inc	DE	1,735,057,328	1,565,194,382	3,600,000	0	166,262,946						
94072 Securitas Financial Life Ins Co NC 5,743,860 106,265 2,000,000 0 3,637,595 68675 Security Benefit Life Ins Co KS 24,987,372,794 23,685,916,711 7,000,130 0 1,294,455,953 68721 Security Life Ins Co Of Amer MN 72,704,144 52,453,147 2,500,000 0 17,750,998 68713 Security Life Of Denver Ins Co CO 14,228,256,535 13,099,466,444 2,880,000 0 1,125,910,091 68772 Security Mut Life Ins Co Of NY NY 2,672,043,579 2,533,428,909 0 0 0 138,614,670 76325 Senior Hlth Ins Co of PA PA 2,906,965,242 2,826,959,318 2,500,005 5,000,000 72,505,919 78662 Senior Life Ins Co GA 47,410,720 35,684,518 2,506,451 0 9,219,751 68810 Sentry Life Ins Co WI 5,333,589,502 5,062,200,142 3,161,780 0 268,227,580 97241 Settlers Life Ins Co FL	69914	Sears Life Ins Co	TX	49,435,453	29,697,516	2,500,000	0	17,237,937						
68675 Security Benefit Life Ins Co KS 24,987,372,794 23,685,916,711 7,000,130 0 1,294,455,953 68721 Security Life Ins Co Of Amer MN 72,704,144 52,453,147 2,500,000 0 17,750,998 68713 Security Life Of Denver Ins Co CO 14,228,256,535 13,099,466,444 2,880,000 0 1,125,910,091 68772 Security Mut Life Ins Co Of NY NY 2,672,043,579 2,533,428,909 0 0 0 138,614,670 76325 Senior Hlth Ins Co of PA PA 2,906,965,242 2,826,959,318 2,500,005 5,000,000 72,505,919 78662 Senior Life Ins Co GA 47,410,720 35,684,518 2,506,451 0 9,219,751 68810 Sentry Life Ins Co WI 5,333,589,502 5,062,200,142 3,161,780 0 268,227,580 97241 Settlers Life Ins Co WI 394,243,255 341,667,581 27,013,030 0 25,562,644 89958 Shelterpoint Ins Co FL 7,95	93742	Securian Life Ins Co	MN	325,440,185	123,380,367	2,500,000	0	199,559,818						
68721 Security Life Ins Co Of Amer MN 72,704,144 52,453,147 2,500,000 0 17,750,998 68713 Security Life Of Denver Ins Co CO 14,228,256,535 13,099,466,444 2,880,000 0 1,125,910,091 68772 Security Mut Life Ins Co Of NY NY 2,672,043,579 2,533,428,909 0 0 0 138,614,670 76325 Senior Hlth Ins Co of PA PA 2,906,965,242 2,826,959,318 2,500,005 5,000,000 72,505,919 78662 Senior Life Ins Co GA 47,410,720 35,684,518 2,506,451 0 9,219,751 68810 Sentry Life Ins Co WI 5,333,589,502 5,062,200,142 3,161,780 0 268,227,580 97241 Settlers Life Ins Co WI 394,243,255 341,667,581 27,013,030 0 25,562,644 89958 Shelterpoint Ins Co FL 7,952,596 205,041 2,500,000 0 5,247,555	94072	Securitas Financial Life Ins Co	NC	5,743,860	106,265	2,000,000	0	3,637,595						
68713 Security Life Of Denver Ins Co CO 14,228,256,535 13,099,466,444 2,880,000 0 1,125,910,091 68772 Security Mut Life Ins Co Of NY NY 2,672,043,579 2,533,428,909 0 0 138,614,670 76325 Senior Hlth Ins Co of PA PA 2,906,965,242 2,826,959,318 2,500,005 5,000,000 72,505,919 78662 Senior Life Ins Co GA 47,410,720 35,684,518 2,506,451 0 9,219,751 68810 Sentry Life Ins Co WI 5,333,589,502 5,062,200,142 3,161,780 0 268,227,580 97241 Settlers Life Ins Co WI 394,243,255 341,667,581 27,013,030 0 25,562,644 89958 Shelterpoint Ins Co FL 7,952,596 205,041 2,500,000 0 5,247,555	68675	Security Benefit Life Ins Co	KS	24,987,372,794	23,685,916,711	7,000,130	0	1,294,455,953						
68772 Security Mut Life Ins Co Of NY NY 2,672,043,579 2,533,428,909 0 0 138,614,670 76325 Senior Hlth Ins Co of PA PA 2,906,965,242 2,826,959,318 2,500,005 5,000,000 72,505,919 78662 Senior Life Ins Co GA 47,410,720 35,684,518 2,506,451 0 9,219,751 68810 Sentry Life Ins Co WI 5,333,589,502 5,062,200,142 3,161,780 0 268,227,580 97241 Settlers Life Ins Co WI 394,243,255 341,667,581 27,013,030 0 25,562,644 89958 Shelterpoint Ins Co FL 7,952,596 205,041 2,500,000 0 5,247,555	68721	Security Life Ins Co Of Amer	MN	72,704,144	52,453,147	2,500,000	0	17,750,998						
76325 Senior HIth Ins Co of PA PA 2,906,965,242 2,826,959,318 2,500,005 5,000,000 72,505,919 78662 Senior Life Ins Co GA 47,410,720 35,684,518 2,506,451 0 9,219,751 68810 Sentry Life Ins Co WI 5,333,589,502 5,062,200,142 3,161,780 0 268,227,580 97241 Settlers Life Ins Co WI 394,243,255 341,667,581 27,013,030 0 25,562,644 89958 Shelterpoint Ins Co FL 7,952,596 205,041 2,500,000 0 5,247,555	68713	Security Life Of Denver Ins Co	СО	14,228,256,535	13,099,466,444	2,880,000	0	1,125,910,091						
78662 Senior Life Ins Co GA 47,410,720 35,684,518 2,506,451 0 9,219,751 68810 Sentry Life Ins Co WI 5,333,589,502 5,062,200,142 3,161,780 0 268,227,580 97241 Settlers Life Ins Co WI 394,243,255 341,667,581 27,013,030 0 25,562,644 89958 Shelterpoint Ins Co FL 7,952,596 205,041 2,500,000 0 5,247,555	68772	Security Mut Life Ins Co Of NY	NY	2,672,043,579	2,533,428,909	0	0	138,614,670						
78662 Senior Life Ins Co GA 47,410,720 35,684,518 2,506,451 0 9,219,751 68810 Sentry Life Ins Co WI 5,333,589,502 5,062,200,142 3,161,780 0 268,227,580 97241 Settlers Life Ins Co WI 394,243,255 341,667,581 27,013,030 0 25,562,644 89958 Shelterpoint Ins Co FL 7,952,596 205,041 2,500,000 0 5,247,555	76325	Senior Hlth Ins Co of PA	PA	2,906,965,242	2,826,959,318	2,500,005	5,000,000	72,505,919						
68810 Sentry Life Ins Co WI 5,333,589,502 5,062,200,142 3,161,780 0 268,227,580 97241 Settlers Life Ins Co WI 394,243,255 341,667,581 27,013,030 0 25,562,644 89958 Shelterpoint Ins Co FL 7,952,596 205,041 2,500,000 0 5,247,555	78662	Senior Life Ins Co	GA	47,410,720		2,506,451	0	9,219,751						
97241 Settlers Life Ins Co WI 394,243,255 341,667,581 27,013,030 0 25,562,644 89958 Shelterpoint Ins Co FL 7,952,596 205,041 2,500,000 0 5,247,555	68810	Sentry Life Ins Co	WI	5,333,589,502			0	268,227,580						
89958 Shelterpoint Ins Co FL 7,952,596 205,041 2,500,000 0 5,247,555	97241	Settlers Life Ins Co	WI	394,243,255	341,667,581	27,013,030	0	25,562,644						
68845 Shenandoah Life Ins Co VA 1,204,439,048 1,118,984,546 2,500,000 0 82,954,502	89958	Shelterpoint Ins Co	FL	7,952,596	205,041	2,500,000	0	5,247,555						
	68845	Shenandoah Life Ins Co	VA	1,204,439,048	1,118,984,546	2,500,000	0	82,954,502						

		Non	n-Domestic Life Inst	urers continued			
NAIC CODE	Company Name	State of DOM	Admitted Assets	Liabilities	Common Capital Stock	Preferred Capital Stock	Surplus
69019	Standard Ins Co	OR	20,361,117,513	19,209,332,932	423,838,694	0	727,945,887
86355	Standard Life & Accident Ins Co	TX	530,176,673	271,092,750	3,000,000	0	256,083,923
69078	Standard Security Life Ins Co Of NY	NY	252,408,335	135,883,814	2,586,845	0	113,937,676
68985	Starmount Life Ins Co	LA	59,129,619	34,122,394	3,000,000	0	22,007,225
94498	State Farm Hlth Ins Co	IL	8,390,703	23,098	2,500,000	0	5,867,604
69108	State Farm Life Ins Co	IL	63,530,488,452	54,529,382,761	3,000,000	0	8,998,105,691
69116	State Life Ins Co	IN	5,522,202,232	5,168,039,608	3,000,000	0	351,162,624
69132	State Mut Ins Co	GA	292,459,963	258,559,113	0	0	33,900,850
89184	Sterling Investors Life Ins Co	GA	15,271,110	8,977,774	2,500,000	0	3,793,336
65021	Stonebridge Life Ins Co	VT	1,711,257,368	1,560,810,068	2,500,000	0	147,947,300
80926	Sun Life & Hlth Ins Co	CT	371,841,185	196,348,977	17,940,000	0	157,552,208
69272	Sunset Life Ins Co Of Amer	MO	354,148,522	322,112,631	5,320,000	0	26,715,894
69310	Surety Life Ins Co	NE	16,941,100	713,004	2,500,000	0	13,728,096
82627	Swiss Re Life & Hlth Amer Inc	CT	11,247,500,270	9,786,525,410	4,000,000	0	1,456,974,859
68608	Symetra Life Ins Co	IA	29,151,723,813	27,073,388,512	5,000,000	0	2,073,335,301
90581	Symetra Natl Life Ins Co	IA	16,936,532	6,981,198	2,500,000	0	7,455,334
84549	Symphonix Hlth Ins Inc	IL	64,923,539	57,354,085	2,500,000	0	5,069,454
69345	Teachers Ins & Ann Assoc Of Amer	NY	262,634,190,313	228,714,246,336	2,500,000	0	33,917,443,977
69353	Teachers Protective Mut Life Ins Co	PA	57,103,961	53,572,716	0	0	3,531,245
69396	Texas Life Ins Co	TX	1,016,569,505	947,622,039	3,177,360	0	65,770,106
70435	The Savings Bank Life Ins Co Of MA	MA	2,795,576,924	2,538,776,359	2,700,708	0	254,099,857
97721	Thrivent Life Ins Co	MN	3,500,428,807	3,340,775,510	5,000,000	0	154,653,297
60142	TIAA Cref Life Ins Co	NY	9,803,159,467	9,448,584,288	2,500,000	0	352,075,179
69477	Time Ins Co	WI	991,019,739	601,298,030	2,500,000	0	387,221,709
69566	Trans World Assur Co	CA	350,116,629	268,728,464	2,500,002	0	78,888,162
79022	Transamerica Advisors Life Ins Co	AR	9,692,474,317	8,780,384,399	2,500,000	0	909,589,918
70688	Transamerica Financial Life Ins Co	NY	31,099,279,951	30,141,583,288	2,142,750	459,810	955,094,103
86231	Transamerica Life Ins Co	IA	124,486,492,983	118,651,156,316	6,761,900	1,596,540	5,826,978,227
66281	Transamerica Premier Life Ins Co	IA	42,248,242,420	40,473,537,559	10,137,150	0	1,764,567,711
92525	TruAssure Ins Co	IL	7,382,845	321,131	2,835,000	0	4,226,714
61425	Trustmark Ins Co	IL	1,393,483,997	1,105,809,949	2,500,000	0	285,174,048
62863	Trustmark Life Ins Co	IL	353,189,337	190,552,387	2,500,000	0	160,136,950
67423	UBS Life Ins Co USA	CA	43,282,938	4,033,387	2,500,000	0	36,749,551
86371	Ullico Life Ins Co	TX	11,736,283	240,257	5,682,300	0	5,813,726
80314	Unicare Life & Hlth Ins Co	IN	413,315,992	349,488,941	3,000,000	0	60,827,051
11121	Unified Life Ins Co	TX	183,540,213	158,616,082	1,750,000	750,000	22,424,131
91529	Unimerica Ins Co	WI	415,039,544	227,204,857	2,600,000	0	185,234,687
62596	Union Fidelity Life Ins Co	KS	19,673,708,526	19,155,280,168	2,903,775	0	515,524,582
69744	Union Labor Life Ins Co	MD	3,337,533,949	3,261,148,297	3,578,700	0	72,806,952
70408	Union Security Ins Co	KS	4,937,110,191	4,521,390,048	5,000,000	0	410,720,143
92916	United Amer Ins Co	NE	1,694,915,509	1,516,495,425	3,000,000	0	175,420,084
65269	United Benefit Life Ins Co	OH	3,050,412	54,113	1,500,000	0	1,496,299
87645	United Fidelity Life Ins Co	TX	779,567,911	315,321,125	4,000,000	0	460,246,786
69922	United Home Life Ins Co	IN	78,259,191	58,782,304	2,503,247	0	16,973,640
69930	United Ins Co Of Amer	IL	3,644,802,345	3,205,401,572	10,152,088	0	429,248,685
69973	United Life Ins Co	IA	1,635,363,969	1,479,696,473	5,265,000	0	150,402,496
92703	United Natl Life Ins Co Of Amer	IL	16,145,596	12,139,282	1,000,000	0	3,006,315
69868	United Of Omaha Life Ins Co	NE	18,786,688,405	17,363,965,214	9,000,000	0	1,413,723,191
42129	United Security Assur Co Of PA	PA	151,298,206	140,620,485	2,500,000	0	8,177,721
70106	United States Life Ins Co in the Cit	NY	27,985,441,605	25,984,607,379	3,961,316	0	1,996,872,910
63479	United States Life ins Co in the Cit United Teacher Assoc Ins Co	TX	1,018,098,765	961,960,787	2,500,005	0	53,637,973
72850	United World Life Ins Co	NE	1,018,098,765	70,058,873	2,530,000	0	46,840,535
72830	United Healthcare Ins Co	CT	15,113,367,649	9,517,539,233	3,000,000	0	5,592,828,416
97179	United Healthcare Life Ins Co	WI	132,599,648	9,517,539,233	6,000,000		35,438,073
9/1/9	Omieu neamicare Life ins Co	WI	132,399,648	91,101,5/5	0,000,000	0	33,438,073

	Non-Domestic Life Insurers continued												
NAIC CODE	Company Name	State of DOM	Admitted Assets	Liabilities	Common Capital Stock	Preferred Capital Stock	Surplus						
63819	Unity Financial Life Ins Co	OH	190,111,762	178,631,893	2,524,500	0	8,955,369						
70130	Universal Guar Life Ins Co	OH	343,178,800	302,032,114	2,000,000	0	39,146,686						
70173	Universal Underwriters Life Ins Co	KS	160,613,987	137,442,560	2,500,000	0	20,671,427						
62235	Unum Life Ins Co Of Amer	ME	19,701,372,348	18,155,241,114	5,000,000	0	1,541,131,234						
80705	US Br Great West Life Assur Co	MI	77,558,369	59,205,957	0	0	18,352,412						
80802	US Br Sun Life Assur Co of Canada	MI	17,090,507,612	16,150,213,386	0	0	940,294,226						
80659	US Business of Canada Life Assur Co	MI	4,425,111,975	4,288,899,943	0	0	136,212,032						
84530	US Financial Life Ins Co	OH	642,942,359	540,763,382	4,050,000	0	98,128,977						
69663	USAA Life Ins Co	TX	21,985,395,139	19,844,668,007	2,500,000	95,000,000	2,043,227,132						
94358	USAble Life	AR	446,030,490	251,747,357	4,925,000	0	189,358,133						
68632	Vantis Life Ins Co	CT	874,350,771	804,792,997	3,187,628	0	66,370,146						
70238	Variable Ann Life Ins Co	TX	77,095,194,647	73,477,118,550	3,575,000	0	3,614,501,097						
80942	Voya Ins & Ann Co	IA	66,778,843,977	64,659,433,958	2,500,000	0	2,116,910,019						
86509	Voya Retirement Ins & Ann Co	CT	89,253,482,555	87,245,595,289	2,750,000	0	2,005,137,266						
70319	Washington Natl Ins Co	IN	4,775,251,768	4,448,263,396	25,036,850	0	301,951,522						
70335	West Coast Life Ins Co	NE	4,810,067,779	4,397,800,652	5,000,000	0	407,267,127						
70483	Western & Southern Life Ins Co	OH	9,918,275,587	5,624,065,714	1,000,000	0	4,293,209,873						
92622	Western Southern Life Assur Co	OH	13,146,952,405	12,095,608,479	2,500,000	0	1,048,843,926						
85189	Western United Life Assur Co	WA	990,678,290	928,875,685	2,500,000	0	59,302,605						
66133	Wilton Reassur Co	MN	3,095,513,352	2,252,915,557	1,000,030	0	841,597,787						
60704	Wilton Reassur Life Co of NY	NY	910,837,663	804,278,633	2,502,500	0	104,056,524						
88080	XL Life Ins & Ann Co	IL	15,136,552	6,340	5,000,000	0	10,130,212						
71323	Zale Life Ins Co	AZ	11,673,328	2,242,950	2,500,000	0	6,930,378						
90557	Zurich Amer Life Ins Co	IL	12,689,297,745	12,542,356,851	2,500,000	0	144,440,894						
Totals Non	-Domestic Life Insurer(s)		6,125,382,563,123	5,741,096,829,456	2,448,046,562	204,049,541	381,633,637,581						

Grand Totals for All Life Insurers											
Company Name	Count	Admitted Assets	Liabilities	Common Capital Stock	Preferred Capital Stock	Surplus					
Totals for Domestic Life Insurers	0	0	0	0	0	0					
Totals for Non-Domestic Life Insurers	403	6,125,382,563,123	5,741,096,829,456	2,448,046,562	204,049,541	381,633,637,581					
Grand Totals for All Life Insurers	403	6,125,382,563,123	5,741,096,829,456	2,448,046,562	204,049,541	381,633,637,581					

	Domestic Property Insurers										
NAIC CODE	Company Name	State of DOM	Admitted Assets	Liabilities	Common Capital Stock	Preferred Capital Stock	Surplus				
12372	BrickStreet Mut Ins Co	wv	1,886,936,851	1,228,063,613	0	0	658,873,238				
12611	Farmers & Mechanics Fire & Cas Ins I	WV	10,234,909	6,427,026	1,600,000	0	3,807,883				
15342	Farmers Home Fire Insurance Company	WV	4,365,652	19,820	0	0	4,345,832				
36315	Farmers Mech Mut Fire Ins Of WV	WV	59,642,694	17,083,943	0	0	42,558,751				
40070	Farmers Mut Ins Co	WV	14,375,805	5,096,584	0	0	9,279,221				
38504	First Surety Corp	WV	10,252,584	4,404,004	1,000,000	0	5,848,580				
14281	Inland Mut Ins Co	WV	6,646,723	590,535	0	0	6,056,188				
14656	Municipal Mut Ins Co	WV	33,497,570	11,517,235	0	0	21,980,335				
11057	Mutual Protective Association of WV	WV	1,944,140	198,648	0	0	1,745,492				
10904	Pan Handle Farmers Mut Ins Co Of WV	WV	4,549,219	2,262,090	0	0	2,287,129				
11056	Patrons Mutual Fire Insurance Company	WV	665,132	541	0	0	664,591				
11055	Peoples Mutual Fire Insurance Company	WV	1,223,986	108,959	0	0	1,115,027				
15137	Pinnaclepoint Ins Co	WV	54,604,506	44,365,408	1,200,000	0	10,239,098				
15415	Safe Ins Co	WV	10,067,796	2,364,361	0	0	7,703,435				
15136	Summitpoint Ins Co	WV	64,276,338	54,016,458	1,200,000	0	10,259,880				
15431	West Virginia Farmers Mut Ins Assoc	WV	6,923,729	1,823,661	0	0	5,100,068				
11972	West Virginia Mut Ins Co	WV	173,211,449	74,773,948	0	0	98,437,501				
10911	West Virginia Natl Auto Ins Co	WV	10,237,534	5,704,739	1,001,000	0	4,532,795				
11003	W Va Ins Co	WV	48,078,877	8,558,628	0	0	39,520,249				
	Totals Domestic Property Insurer(s) 2,401,735,494 1,467,380,201 6,001,000 0 934,355,293										

		Non-Do	omestic Propert	y Insurers			
NAIC CODE	Company Name	State of DOM	Admitted Assets	Liabilities	Common Capital Stock	Preferred Capital Stock	Surplus
25232	21st Century Advantage Ins Co	MN	28,826,132	469,971	4,200,000	0	28,356,160
44245	21st Century Assur Co	DE	69,282,675	1,062,854	5,000,000	0	68,219,821
36404	21st Century Cas Co	CA	12,386,413	436,803	3,300,000	0	11,949,610
34789	21st Century Centennial Ins Co	PA	574,071,755	11,318,358	4,200,000	0	562,753,398
12963	21st Century Ins Co	CA	895,405,798	14,785,754	3,000,000	0	880,620,044
10245	21st Century Ins Co Of the SW	TX	5,426,383	0	2,500,000	0	5,426,383
32220	21st Century N Amer Ins Co	NY	577,638,236	32,616,304	5,000,000	0	545,021,933
36587	21st Century Natl Ins Co	NY	24,336,526	549,472	6,000,000	0	23,787,054
23795	21st Century Pacific Ins Co	CO	44,344,824	1,120,628	3,000,000	0	43,224,196
20796	21st Century Premier Ins Co	PA	275,700,295	5,056,839	4,200,000	0	270,643,456
23833	21st Century Security Ins Co	PA	196,367,240	4,500,748	3,000,000	0	191,866,492
22896	Aca Fin Guar Corp	MD	370,865,469	303,963,343	15,000,000	0	66,902,126
12934	Academic Medical Professionals Ins E	VT	3,074,578	896,915	0	0	2,177,663
31325	Acadia Ins Co	NH	153,271,937	101,984,725	5,000,000	0	51,287,212
10807	ACCC Ins Co	TX	314,179,611	247,850,567	5,150,000	0	66,329,044
10349	Acceptance Cas Ins Co	NE	71,503,259	22,076,756	3,000,000	0	49,426,503
12304	Accident Fund Gen Ins Co	MI	172,817,199	113,532,056	3,000,000	0	59,285,143
10166	Accident Fund Ins Co of Amer	MI	2,387,026,798	1,636,090,648	3,000,000	0	750,936,150
12305	Accident Fund Natl Ins Co	MI	189,976,458	129,042,545	3,000,000	0	60,933,913
26379	Accredited Surety & Cas Co Inc	FL	24,347,094	3,470,217	3,060,000	0	20,876,877
22667	Ace Amer Ins Co	PA	12,150,666,209	9,157,758,998	5,000,000	0	2,992,907,211
20702	Ace Fire Underwriters Ins Co	PA	100,108,832	27,083,861	4,250,000	0	73,024,971
20699	Ace Prop & Cas Ins Co	PA	7,360,749,029	5,296,323,459	10,000,000	0	2,064,425,570
19984	ACIG Ins Co	IL	412,616,200	294,875,570	4,000,000	0	117,740,630
22950	Acstar Ins Co	IL	60,506,600	32,455,122	3,500,000	0	28,051,478
14184	Acuity A Mut Ins Co	WI	3,100,956,368	1,777,556,672	0	0	1,323,399,696
33987	ADM Ins Co	AZ	482,728,643	459,942,142	5,000,000	0	22,786,500
44318	Admiral Ind Co	DE	54,320,732	14,507,108	3,506,250	0	39,813,624
40517	Advantage Workers Comp Ins Co	IN	107,859,928	57,057,333	3,000,000	0	50,802,595

	Non-Domestic Property Insurers continued										
NAIC CODE	Company Name	State of DOM	Admitted Assets	Liabilities	Common Capital Stock	Preferred Capital Stock	Surplus				
33898	Aegis Security Ins Co	PA	101,270,992	47,870,227	4,200,000	0	53,400,765				
36153	Aetna Ins Co of CT	CT	15,774,357	647,034	3,000,000	0	15,127,323				
35963 10014	AF&L Ins Co Affiliated Fm Ins Co	PA RI	155,381,087 2,528,717,670	155,379,471 1,131,067,901	3,750,000 4,000,000	7,250,000	1,616 1,397,649,769				
42609	Affirmative Ins Co	IL	188,142,900	163,878,043	2,500,000	0	24,264,857				
22837	AGCS Marine Ins Co	IL	328,306,416	163,715,848	4,200,000	0	164,590,567				
42757	Agri Gen Ins Co	IA	188,222,552	1,220,554	16,837,810	0	187,001,998				
40258	AIG Assur Co	PA	33,184,342	1,250,672	3,000,000	0	31,933,670				
19402 34886	AIG Prop Cas Co AIOI Nissay Dowa Ins Co Of Amer	PA NY	5,025,917,295 102,362,908	3,438,785,517 41,557,946	5,000,000 5,000,000	0	1,587,131,778 60,804,962				
19399	AIU Ins Co	NY	234,596,960	325,933	5,627,800	0	234,271,027				
10957	Alamance Ins Co	IL	488,090,233	118,598,698	3,500,000	0	369,491,535				
24899	Alea North America Ins Co	NY	145,812,539	48,131,621	6,130,634	0	97,680,918				
13285	Allegheny Cas Co	PA	37,646,377	14,611,762	1,500,000	3,200,000	23,034,615				
35300	Allianz Global Risks US Ins Co	IL	3,322,664,851	2,563,583,921	29,148,900	0	759,080,930				
11242	Allied Eastern Ind Co Allied Ins Co of Amer	PA OH	61,922,465	47,202,592	2,501,250	0	14,719,873				
10127 42579	Allied Ins Co of Amer Allied Prop & Cas Ins Co	IA	13,978,147 357,918,666	57,918 298,877,589	9,000,000	0	13,920,229 59,041,077				
22730	Allied World Ins Co	NH	1,727,155,179	634,229,637	5,000,000	0	1,092,925,542				
10690	Allied World Natl Assur Co	NH	270,261,736	140,605,100	10,000,000	0	129,656,632				
16624	Allied World Specialty Ins Co	DE	752,009,860	354,614,343	3,500,000	0	397,395,510				
10212	Allmerica Fin Alliance Ins Co	NH	19,422,774	15,961	5,000,000	0	19,406,813				
41840	Allmerica Fin Benefit Ins Co	MI	34,667,673	28,423	4,200,000	0	34,639,250				
29688 19240	Allstate Fire & Cas Ins Co Allstate Ind Co	IL IL	175,306,065 144,973,774	1,438,186 3,498,484	7,000,000 4,200,000	0	173,867,879 141,475,290				
19240	Allstate Ind Co Allstate Ins Co	IL	43,246,270,304	26,980,707,561	3,903,300	0	16,265,562,743				
36455	Allstate Northbrook Ind Co	IL	39,697,773	197,671	4,200,000	0	39,500,103				
17230	Allstate Prop & Cas Ins Co	IL	215,540,942	9,585,096	4,200,000	0	205,955,846				
37907	Allstate Vehicle & Prop Ins Co	IL	24,311,712	748,832	4,375,000	0	23,562,880				
32450	ALPS Prop & Cas Ins Co	MT	100,731,326	64,584,144	5,000,000	0	36,147,182				
21296 10829	Alterra Amer Ins Co Alterra Reins USA Inc	DE DE	246,466,179	81,018,812 742,260,384	9,000,000 5,000,000	0	165,447,367 749,372,014				
18708	Ambac Assur Corp	WI	1,491,632,398 4,464,307,527	4,364,307,527	82,000,000	26,411,000	100,000,000				
19100	Amco Ins Co	IA	1,001,016,327	793,036,984	3,000,000	0	207,979,343				
12548	American Agri Business Ins Co	TX	725,792,178	697,336,745	2,700,000	0	28,455,433				
10103	American Agricultural Ins Co	IN	1,105,115,297	579,425,576	31,881,000	31,129,000	525,689,721				
19720	American Alt Ins Corp	DE	526,391,380	357,470,046	5,120,000	0	168,921,334				
21849 10111	American Automobile Ins Co American Bankers Ins Co Of FL	MO FL	189,186,573 1,967,504,415	24,868,503 1,403,566,495	3,500,000 5,083,164	0	164,318,070 563,937,920				
20427	American Cas Co Of Reading PA	PA	146,336,202	44,319	4,200,000	0	146,291,883				
10391	American Centennial Ins Co	DE	50,169,388	37,707,775	6,000,000	0	12,461,613				
19941	American Commerce Ins Co	OH	310,456,683	206,772,475	3,226,140	0	103,684,208				
45934	American Compensation Ins Co	MN	69,455,445	16,768,674	3,500,000	0	52,686,771				
10216	American Contractors Ind Co	CA	312,092,071	225,889,692	2,100,000	0	86,202,379				
19690 37990	American Economy Ins Co	IN	73,789,878 40,932,765	7,081,901	5,000,000	0	66,707,977				
10819	American Empire Ins Co American Equity Specialty Ins Co	OH CT	77,096,048	20,497,936 48,548,457	3,100,000 3,500,000	0	20,434,830 28,547,591				
23450	American Family Home Ins Co	FL	532,605,794	376,945,354	4,200,000	0	155,660,440				
24066	American Fire & Cas Co	NH	40,756,664	1,729,802	3,500,001	0	39,026,862				
26247	American Guar & Liab Ins	NY	263,514,735	82,577,646	5,000,027	0	180,937,089				
43494	American Hallmark Ins Co Of TX	TX	344,057,908	222,781,194	4,000,000	0	121,276,714				
39152	American Hithcare Ind Co	DE	103,957,446	82,786,217	10,367,800	0	21,171,230				
19380 21857	American Home Assur Co American Ins Co	NY OH	26,376,943,831 323,726,213	19,129,040,400 34,026,054	28,815,918 10,501,770	0	7,247,903,431 289,700,159				
31895	American Interstate Ins Co	NE NE	1,185,591,641	807,849,633	3,001,000	0	377,742,008				
15911	American Mining Ins Co	IA	35,726,908	10,789,199	3,600,000	1,150,000	24,937,709				
23469	American Modern Home Ins Co	OH	1,286,171,803	905,710,700	5,000,000	0	380,461,103				
42722	American Modern Prop & Cas Ins Co	OH	21,184,279	4,895,467	5,000,000	0	16,288,812				
38652	American Modern Select Ins Co	OH	288,491,912	243,612,843	3,000,000	0	44,879,069				
39942 28401	American Natl Gen Ins Co American Natl Prop & Cas Co	MO MO	101,710,382 1,218,493,924	40,888,901 621,562,749	2,500,000 4,200,000	0	60,821,481 596,931,175				
12190	American Pet Ins Co	NY	38,917,013	15,255,824	4,800,000	0	23,661,189				
19615	American Reliable Ins Co	AZ	312,690,762	241,494,324	4,200,000	0	71,196,438				
19631	American Road Ins Co	MI	556,896,758	310,308,085	3,000,000	0	246,588,673				
39969	American Safety Cas Ins Co	OK	185,477,639	36,854,209	2,000,000	0	148,623,430				
42978	American Security Ins Co	DE	1,915,801,260	1,254,294,461	5,052,500	0	661,506,799				

	Non-Domestic Property Insurers continued									
NAIC CODE	Company Name	State of DOM	Admitted Assets	Liabilities	Common Capital Stock	Preferred Capital Stock	Surplus			
19992	American Select Ins Co	OH	230,527,200	130,389,516	3,000,000	0	100,137,684			
17965	American Sentinel Ins Co	PA	30,164,540	14,507,736 97,451,636	3,000,000	0	15,656,804			
42897 41998	American Serv Ins Co Inc American Southern Home Ins Co	IL FL	129,174,083 146,569,180	107,863,678	3,000,004 3,500,000	0	31,722,447 38,705,502			
10235	American Southern Ins Co	KS	108,543,072	69,531,526	3,000,000	0	39,011,546			
19704	American States Ins Co	IN	144,241,669	20,250,832	5,000,000	0	123,990,837			
37214	American States Preferred Ins Co	IN	22,220,935	723,843	5,000,000	0	21,497,092			
19623 31380	American Summit Ins Co American Surety Co	TX IN	45,545,995 14,979,897	16,582,416 4,147,697	2,500,000 2,000,000	0	28,963,579 10,832,200			
40142	American Surety Co American Zurich Ins Co	IL	264,457,506	106,992,567	5,000,000	0	157,464,939			
12171	AmeriGuard RRG Inc	VT	11,745,546	4,492,709	1,020,000	0	7,252,837			
12504	Ameriprise Ins Co	WI	46,977,974	1,841,362	8,000,000	0	45,136,613			
19488	Amerisure Ins Co	MI	752,182,243	527,674,318	12,500,000	0	224,507,925			
23396	Amerisure Mut Ins Co Amerisure Partners Ins Co	MI	2,069,743,432	1,226,736,303	5,000,000	0	843,007,129			
11050 27928	Amerisure Partners ins Co Amex Assur Co	MI IL	75,124,419 280,226,874	52,316,579 91,391,256	5,000,000 4,597,875	0	22,807,840 188,835,622			
42390	Amguard Ins Co	PA	419,651,716	309,692,970	5,328,000	0	109,958,746			
19976	Amica Mut Ins Co	RI	5,061,654,429	2,301,898,943	0	0	2,759,755,486			
15954	AmTrust Ins Co of KS Inc	KS	50,125,469	30,821,785	4,000,022	0	19,303,684			
10984	Ansur Amer Ins	MI	99,956,845	64,331,787	15,000,000	0	35,625,058			
30830 11150	Arch Ind Ins Co Arch Ins Co	MO MO	33,518,519 3,200,859,275	9,150,652 2,422,491,339	5,000,000 5,000,000	0	24,367,867 778,367,936			
29114	ARCH Mortgage Assur Co	WI	12,881,021	262,728	2,000,000	0	12,618,293			
18732	Arch Mortgage Guar Co	WI	50,579,613	1,459,819	3,000,000	0	49,119,794			
40266	ARCH Mortgage Ins Co	WI	399,604,496	247,122,247	2,750,000	0	152,482,249			
10348	Arch Reins Co	DE	1,736,857,781	632,905,670	5,000,000	0	1,103,952,111			
13177	ARCOA RRG Inc	NV	11,849,450	7,674,201	1,049	0	4,175,249			
19860 19801	Argonaut Great Central Ins Co Argonaut Ins Co	IL IL	49,432,932 1,280,403,500	24,597,574 889,638,529	4,318,130 4,500,000	0	24,835,358 390,764,971			
19828	Argonaut Midwest Ins Co	IL	31,893,673	15,740,759	3,750,000	0	16,152,915			
41459	Armed Forces Ins Exch	KS	136,390,541	65,653,912	0	0	70,736,629			
24678	Arrowood Ind Co	DE	1,473,661,724	1,224,614,182	5,000,000	0	249,047,542			
43460	Aspen Amer Ins Co	TX	502,270,089	239,456,878	4,200,000	0	262,813,211			
21865	Associated Ind Corp	CA DE	95,308,190	11,078,819	3,500,000 2,500,000	0	84,229,371			
11240 19305	Association Ins Co Assurance Co Of Amer	NY	111,705,696 24,431,675	78,436,914 3,954,086	5,000,000	0	33,268,782 20,477,588			
11558	AssuranceAmerica Ins Co	SC	49,989,523	37,621,388	2,500,000	0	12,368,135			
30180	Assured Guar Corp	MD	2,539,243,653	1,453,105,381	15,000,480	0	1,086,138,272			
18287	Assured Guar Municipal Corp	NY	5,961,221,953	3,694,371,523	15,000,000	0	2,266,850,430			
29033	Atain Ins Co	TX	72,628,687	26,886,010	4,500,000	0	45,742,677			
20931	Atlanta Intl Ins Co Atlantic Specialty Ins Co	NY NY	44,550,393 2,550,903,113	24,640,024 1,829,388,399	3,001,981 9,000,027	0	19,910,369 721,514,714			
22586	Atlantic States Ins Co	PA	636,417,699	445,222,390	4,230,000	0	191,195,309			
25422	Atradius Trade Credit Ins Co	MD	116,266,336	52,034,652	6,000,000	0	64,231,684			
11983	Auto Club Prop Cas Ins Co	MI	81,150,619	52,584,107	2,500,000	0	28,566,512			
19062	Automobile Ins Co Of Hartford CT	CT	1,013,208,296	692,425,939	6,000,000	0	320,782,357			
34460 10367	Autoone Ins Co Avemco Ins Co	NY MD	44,144,451 109,546,041	30,334,654 32,958,468	3,015,920 3,003,000	0	13,809,797 76,587,573			
13791	Avenco ins Co Aviation Alliance Ins RRG Inc	MT	3,761,799	2,055,739	3,003,000	307,125	1,706,060			
29530	AXA Art Ins Corp	NY	44,433,171	9,895,350	3,000,000	0	34,537,820			
33022	AXA Ins Co	NY	254,302,377	142,178,569	5,000,000	0	112,123,808			
37273	Axis Ins Co	IL	1,483,774,009	905,626,479	4,968,600	0	578,147,530			
20370	AXIS Reins Co	NY	2,872,772,623	2,007,887,467	5,000,000	0	864,885,156			
15610 24813	AXIS Specialty Ins Co Balboa Ins Co	CT CA	75,416,117 243,612,524	17,123,251 44,217,453	4,000,200 4,250,000	0	58,292,866 199,395,071			
33162	Bankers Ins Co	FL	162,666,764	93,562,781	4,500,000	0	69,103,983			
18279	Bankers Standard Ins Co	PA	434,558,457	293,292,895	3,500,000	0	141,265,562			
38245	BCS Ins Co	OH	279,607,832	122,418,148	3,000,000	0	157,189,684			
37540	Beazley Ins Co Inc	CT	266,409,572	144,152,131	4,200,000	0	122,257,441			
21970 41394	Bedivere Ins Co Benchmark Ins Co	PA KS	295,214,862 172,943,327	165,193,114	4,200,000	0	130,021,748			
32603	Berkley Ins Co	DE	16,934,115,493	115,566,928 11,496,925,117	5,005,000	10,000	57,376,399 5,437,190,376			
38911	Berkley Natl Ins Co	IA	86,518,367	36,859,839	5,500,000	0	49,658,528			
29580	Berkley Regional Ins Co	DE	700,390,562	33,819,568	4,000,000	0	666,570,994			
13070	Berkshire Hathaway Assur Corp	NY	2,275,735,509	816,183,510	15,000,000	0	1,459,551,999			
20044	Berkshire Hathaway Homestate Ins Co	NE	2,008,135,254	848,620,818	4,000,000	0	1,159,514,436			

	No	n-Domes	tic Property In	surers continue	rd		
NAIC CODE	Company Name	State of DOM	Admitted Assets	Liabilities	Common Capital Stock	Preferred Capital Stock	Surplus
22276	Berkshire Hathaway Specialty Ins Co	NE	3,521,608,096	287,464,815	5,000,000	0	3,234,143,281
20095	BITCO Gen Ins Corp	IL	810,940,020	522,442,751	8,000,000	0	288,497,269
20109 12311	BITCO Natl Ins Co Bloomington Compensation Ins Co	IL MN	471,687,803 16,284,598	318,608,929 2,640,705	5,000,000 2,500,001	0	153,078,874 13,643,893
22250	BlueShore Ins Co	CO	48,061,268	31,521,518	2,500,001	0	16,539,750
27081	Bond Safeguard Ins Co	SD	77,556,952	41,992,151	2,500,000	0	35,564,801
30279	Boston Ind Co Inc	SD	7,462,443	2,691,737	1,500,000	0	4,770,706
19658	Bristol W Ins Co	OH	125,209,027	79,796,707	3,000,000	0	45,412,320
13528 14380	Brotherhood Mut Ins Co Build Amer Mut Assur Co	IN NY	469,732,018 475,718,740	280,381,442 26,940,544	0	0	189,350,576 448,778,196
20117	California Cas Ind Exch	CA	557,643,295	238,522,789	0	0	319,120,505
36340	Camico Mut Ins Co	CA	91,796,324	52,604,407	0	0	39,191,917
12260	Campmed Cas & Ind Co Inc	NH	20,335,197	278,192	3,000,000	0	20,057,005
10464	Canal Ins Co	SC	818,759,661	371,548,109	15,000,000	0	447,211,552
10472	Capitol Ind Corp	WI	462,393,090	240,517,610	4,201,416	0	221,875,480
19348 10510	Capson Physicians Ins Co Carolina Cas Ins Co	TX IA	23,324,677 181,825,888	17,395,731 86,271,465	2,500,000 3,686,551	0	5,928,946 95,554,423
40134	Castlepoint Natl Ins Co	CA	409.186.273	373,277,585	4,200,000	0	35,908,688
26697	Casualty Underwriters Ins Co	UT	4,316,428	37,779	2,000,000	0	4,278,649
11255	Caterpillar Ins Co	MO	660,672,370	388,745,616	3,500,000	0	271,926,754
24503	Catlin Ind Co	DE	105,288,909	28,392,016	4,200,000	0	76,896,893
19518	Catlin Ins Co	TX	230,321,433	166,640,727	5,000,000	0	63,680,706
20176	Celina Mut Ins Co CEM Ins Co	OH	67,368,157	40,409,847	1.750.000	0	26,958,310
10891 11499	CEM Ins Co Censtat Cas Co	IL NE	32,741,693 19,115,719	23,120,464 2,628,753	1,750,000 3,500,000	0	9,621,229 16,486,966
34274	Central States Ind Co Of Omaha	NE NE	434,991,267	71,242,657	2,600,000	0	363,748,609
34649	Centre Ins Co	DE	148,741,012	109,887,066	5,000,000	0	38,853,946
42765	Centurion Cas Co	IA	142,948,252	898,565	2,600,000	0	142,049,687
20710	Century Ind Co	PA	917,381,869	892,381,869	4,250,000	0	25,000,000
26905	Century Natl Ins Co	CA	593,149,605	208,134,945	5,000,000	0	385,014,660
36951	Century Surety Co CGB Ins Co	OH IN	615,734,827	429,020,651	3,000,000	0	186,714,176
11445 25615	Charter Oak Fire Ins Co	CT	375,967,818 926,061,791	288,315,439 672,413,442	5,000,000 4,200,000	0	87,652,379 253,648,349
14388	Cherokee Guar Co Inc a RRG	AZ	12,572,230	10,524,473	1,500,000	0	2,047,757
10642	Cherokee Ins Co	MI	424,944,853	266,014,588	3,000,000	0	158,930,265
22810	Chicago Ins Co	IL	112,747,991	58,518,422	3,600,000	0	54,229,569
12777	Chubb Ind Ins Co	NY	351,113,116	210,450,872	3,500,000	0	140,662,244
10052	Chubb Natl Ins Co	IN	303,851,367	163,195,532	4,500,000	0	140,655,835
10669 18767	Church Ins Co Church Mut Ins Co	NY WI	25,301,389 1,453,567,001	10,036,175 916,906,477	12,790,500	0	15,265,214 536,660,525
25771	CIFG Assur N Amer Inc	NY	785,915,609	168,719,892	18,053,196	0	617,195,717
22004	CIM Ins Corp	MI	18,416,703	1,160,380	2,500,000	0	17,256,323
28665	Cincinnati Cas Co	OH	371,768,778	41,548,185	3,750,000	0	330,220,593
10677	Cincinnati Ins Co	OH	11,017,151,254	6,544,940,815	3,586,355	0	4,472,210,439
11839	Circle Star Ins Co RRG	VT	2,861,013	1,032,067	1,000	0	1,828,946
31534 20532	Citizens Ins Co Of Amer Clarendon Natl Ins Co	MI IL	1,501,022,384	867,377,511 344,637,016	3,400,000	0	633,644,873
25070	Clarendon Nati his Co Clearwater Ins Co	DE	585,390,061 1,201,310,011	864,003,805	4,800,000 8,396,058	0	240,753,045 337,306,206
10019	Clearwater Select Ins Co	CT	1,177,667,975	746,087,864	15,318,656	55	431,580,111
33480	Clermont Ins Co	IA	24,248,774	2,438,264	4,200,000	0	21,810,510
31887	Coface N Amer Ins Co	MA	155,207,668	83,263,222	2,600,000	0	71,944,446
36552	Coliseum Reins Co	DE	291,387,741	116,074,891	26,503,260	0	175,312,850
34347	Colonial Amer Cas & Surety Co Colonial Surety Co	MD	23,182,574	1,366,351	5,000,000	0	21,816,223
10758 36927	Colony Specialty Ins Co	PA OH	50,422,375 65,324,235	21,683,875 45,335,316	3,000,000 3,500,000	0	28,738,500 19,988,919
27812	Columbia Ins Co	NE NE	20,054,177,125	5,063,944,750	3,000,000	30,006	14,990,232,371
40371	Columbia Mut Ins Co	MO	368,924,449	200,789,203	0	0	168,135,246
19410	Commerce & Industry Ins Co	NY	4,770,784,966	3,145,864,980	5,125,000	0	1,624,919,986
10220	Commonwealth Ins Co Of Amer	DE	22,225,237	2,656,659	3,000,000	0	19,568,578
11536	Community Hlth Alliance Recip RRG	VT	90,943,413	79,494,361	0	0	11,449,052
10794	Companion Prop & Cas Inc Co	SC	22,091,473	2,926,928	3,000,000	0	19,164,545
12157 21989	Companion Prop & Cas Ins Co Compass Ins Co	SC NY	1,046,157,998 12,018,880	828,119,607 1,758,364	4,200,000 947,420	0	218,038,391 10,260,517
32190	Constitution Ins Co	NY	20,861,748	5,737,132	4,200,002	0	15,124,616
20443	Continental Cas Co	IL	43,309,655,886	32,154,436,631	35,632,565	0	11,155,219,255
			. , ,	. , -,	, ,		. , . ,

	Non-Domestic Property Insurers continued										
NAIC CODE	Company Name	State of DOM	Admitted Assets	Liabilities	Common Capital Stock	Preferred Capital Stock	Surplus				
39551	Continental Heritage Ins Co	FL	7,347,140	400,347	2,000,000	500,040	6,946,793				
28258	Continental Ind Co	IA	156,574,028	90,814,819	4,000,002	0	65,759,209				
35289	Continental Ins Co	PA	1,995,334,145	557,993,041	53,566,360	0	1,437,341,104				
15204 10804	Continental Risk Underwriters RRG In Continental Western Ins Co	NV IA	582,017 166,900,787	27,176 79,210,647	375,000 5,000,000	0	554,841 87,690,140				
37206	Contractors Bonding & Ins Co	IL	198,299,261	86,127,650	3,000,000	0	112,171,611				
10499	Corepointe Ins Co	MI	203,888,978	125,358,119	5,000,000	0	78,530,859				
20990	Country Mut Ins Co	IL	4,255,547,843	2,291,334,560	0	0	1,964,213,283				
26492	Courtesy Ins Co	FL	735,449,537	393,827,254	3,000,000	0	341,622,283				
18961	Crestbrook Ins Co	OH	106,019,481	10,952,644	4,500,000	0	95,066,837				
31348	Crum & Forster Ind Co	DE	45,475,291	30,666,851	3,500,000	0	14,808,440				
11681	CSAA AFFINITY INS CO	PA	205,843,957	54,842,382	3,750,000	0	151,001,575				
10921 37770	CSAA Fire & Cas Ins Co CSAA Gen Ins Co	IN IN	79,227,352 263,961,023	39,631,768 121,755,088	3,415,965 4,200,000	0	39,595,582 142,205,936				
10847	Cumis Ins Society Inc	IA	2,062,800,695	1,347,915,590	5,831,488	0	714,885,105				
21164	Dairyland Ins Co	WI	1,194,949,208	709,694,304	4,012,000	0	485,254,904				
34924	Dakota Truck Underwriters	SD	103,138,635	60,818,293	0	0	42,320,342				
16705	Dealers Assur Co	OH	86,349,464	31,957,840	4,200,990	0	54,391,624				
37184	Deerfield Ins Co	IL	119,638,460	53,063,060	3,500,000	0	66,575,400				
40975	Dentists Ins Co	CA	327,497,198	145,619,250	5,000,000	0	181,877,948				
42587	Depositors Ins Co	IA	282,630,457	245,855,145	3,000,000	0	36,775,312				
12718	Developers Surety & Ind Co	IA	134,652,912	52,409,721	3,000,000	0	82,243,190				
10659	Diamond Ins Co	IL	44,758,370	36,807,937	2,500,000	0	7,950,433				
42048	Diamond State Ins Co Direct Natl Ins Co	IN AR	123,613,652	63,369,954 10,953,558	5,000,000 2,500,000	0	60,243,698				
23736 36463	Discover Prop & Cas Ins Co	CT	17,704,043 141,033,077	76,970,231	6,300,000	0	6,750,485 64,062,846				
34495	Doctors Co An InterIns Exch	CA	3,559,777,673	1,737,908,690	0,300,000	0	1,821,868,983				
13692	Donegal Mut Ins Co	PA	393,744,851	189,392,591	0	0	204,352,260				
33499	Dorinco Reins Co	MI	1,565,932,150	1,031,120,723	5,000,000	0	534,811,427				
13019	Eastern Advantage Assur Co	PA	35,912,351	23,377,209	2,501,250	0	12,535,142				
10724	Eastern Alliance Ins Co	PA	236,525,770	148,977,156	4,200,000	0	87,548,614				
10115	Eastern Dentists Ins Co RRG	VT	52,487,055	30,879,200	0	0	21,607,855				
14702	Eastguard Ins Co	PA	92,661,846	57,253,923	5,000,000	0	35,407,923				
22926	Economy Fire & Cas Co Economy Preferred Ins Co	IL IL	467,921,051	98,609,167	3,000,000	0	369,311,884 10,482,282				
38067 40649	Economy Prenier Assur Co	IL	35,237,236 86,661,561	24,754,954 40,740,178	3,000,000	0	45,921,383				
21261	Electric Ins Co	MA	1,467,197,215	929,642,384	3,500,000	0	537,554,831				
21326	Empire Fire & Marine Ins Co	NE	79,631,868	35,236,315	4,000,000	0	44,395,554				
25402	Employers Assur Co	FL	617,828,914	416,185,394	2,500,000	0	201,643,520				
20648	Employers Fire Ins Co	PA	13,007,803	1,937,342	4,500,000	0	11,070,460				
21458	Employers Ins of Wausau	WI	5,277,707,190	3,884,543,021	5,000,000	0	1,393,164,169				
21415	Employers Mut Cas Co	IA	2,721,407,264	1,506,429,477	0	0	1,214,977,787				
11252	Encompass Home & Auto Ins Co	IL	22,507,132	6,286,139	2,350,000	0	16,220,993				
15130	Encompass Ind Co	IL	29,363,849	4,076,797	3,021,700	0	25,287,052				
10358 10071	Encompass Ins Co Encompass Ins Co Of Amer	IL IL	10,158,379 20,200,792	97,114 187,953	5,000,000 10,000,000	0	10,061,265 20,012,838				
10641	Endurance Amer Ins Co	DE	1,243,856,448	1,002,655,086	6,000,000	0	241,201,362				
11551	Endurance Reins Corp of Amer	DE	1,562,057,491	887,999,511	5,000,000	0	674,057,980				
26263	Erie Ins Co	PA	839,291,213	527,345,726	2,350,000	0	311,945,486				
16233	Erie Ins Co Of NY	NY	94,277,078	66,250,754	2,350,000	0	28,026,325				
26271	Erie Ins Exch	PA	13,344,707,978	6,528,143,073	0	0	6,816,564,905				
26830	Erie Ins Prop & Cas Co	PA	92,100,274	80,286,094	2,350,000	0	11,814,180				
13634	Essent Guar Inc	PA	817,255,685	352,029,946	2,500,000	0	465,225,739				
37915 25712	Essentia Ins Co Esurance Ins Co	MO WI	55,119,774 195,943,522	24,941,257	5,000,000	500,000	30,178,517				
30210	Esurance Ins Co Esurance Prop & Cas Ins Co	WI	195,943,522	17,709,853 86,747,785	3,000,000	500,000	178,233,669 26,444,106				
20516	Euler Hermes N Amer Ins Co	MD	420,771,057	277,513,433	2,500,000	0	143,257,624				
10120	Everest Natl Ins Co	DE	692,002,385	555,921,475	5,000,000	0	136,080,910				
26921	Everest Reins Co	DE	9,616,200,650	6,723,201,971	10,000,000	0	2,892,998,679				
24961	Everspan Fin Guar Corp	WI	220,627,463	2,642,274	15,000,000	0	217,985,189				
35181	Executive Risk Ind Inc	DE	3,024,828,557	1,766,809,138	5,000,000	0	1,258,019,419				
21482	Factory Mut Ins Co	RI	15,070,065,036	4,928,219,299	0	0	10,141,845,737				
35157	Fair Amer Ins & Reins Co	NY	256,920,013	13,863,065	5,000,000	0	243,056,948				
18864	Fairmont Ins Co	CA	27,336,322	11,229,013	8,340,000	0	16,107,309				
25518 24384	Fairmont Premier Ins Co Fairmont Specialty Ins Co	CA CA	144,857,534 152,391,637	17,659,858 56,478,406	3,808,000 3,100,000	0	127,197,676 95,913,231				
ムーナンじサ	1 armon specialty ins Co	CA	134,371,037	20,770,400	3,100,000	U	73,713,231				

Note		Non-Domestic Property Insurers continued										
18803 Farm Family Cen Ins Co		Company Name	of		Liabilities	Capital	Capital	Surplus				
21602 Farment In Exch						, ,						
1488 Famingson Cax Co		,										
13818 Furnland Mut Ins Co												
20281 Federal Ros Co												
11118 Follerated Surul Fleetine Ins Stoch SS 473.444,232 306,259.889 0 0 167,148.352 39040 522,044.538 3000,000 0 1932,672.53 39306 Fidelity & Deposit Co Of MD MD 223,786,523 55,259.807 5,000,000 0 1932,672.53 39306 Fidelity & Carul Ins Co 14 24,363,611 5,262,265 5,000,000 0 19,101.338 7,000,000 0 19,101.338 7,000,000 0 19,101.338 7,000,000 0 10,064,57.39 13,443,000 0 10,064,57.39 13,443,000 0 10,064,57.39 13,000,000 0 10,064,57.39 13,000,000 0 10,064,57.39 13,000,000 0 10,064,57.39 13,000,000 0 10,064,57.39 13,000,000 0 10,064,57.39 13,000,000 0 10,064,57.39 13,000,000 0 10,064,57.39 13,000,000 0 10,064,57.39 13,000,000 0 10,064,57.39 13,000,000 0 10,064,57.39 13,000,000 0 10,064,57.39 13,000,000 0 10,064,57.39 13,000,000 0 10,064,57.39 13,000,000 0 10,064,57.39 13,000,000 0 10,064,57.39 13,000,000 0 10,064,57.39 13,000,000 0 10,064,57.39 13,000,000 0 10,064,57.39 13,000,000 0 1						-						
Federated Serv Ins Co					, -,,-							
19306 Fidelity & Deposit Co Of MD												
53586 Fidelity & Graar Ins Underwriters Inc VI 16.5321/38 54.965.59 13.434.900 0 19.101.345						, ,						
1987 Fidelity & Guar Ins Underwriters Inc												
21075												
15009												
1915 Finial Reins Co							0					
21873 Firemans Burd Ins Co		I.										
1738 Firemens Inc Co Of Washington DC DE 97,037,067 65,393,417 3,500,000 0 31,643,649 37010 61336 First Amer Prop & Cas Ins Co CA 99,324,652 52,788,718 5,000,000 0 46,538,92,674 30511 First Amer Prop & Cas Ins Co FL 333,446,666 194,353,992 2,500,000 0 158,992,674 30511 First Dakota Ind Co DI 540,027,123 28,699,985 1,250,000 0 12,267,138 3000,000 0 406,426,926 30511 First Dakota Ind Co DI 540,000,007 31,379,141 20,000 0 406,426,926 30510 3												
10336 First Acceptance Ins Co Inc												
1971 First Amer Prop & Cas Ins Co												
29980 First Colonial Ins Co		First Amer Prop & Cas Inc Co										
10351 First Dakota Ind Co												
11177 First Fin Ins Co		I.										
33588			IL		133,739,141	2,500,000	0					
24724 First Natl Ins Co Of Amer					, ,	, ,						
33383 First Professionals Ins Co						- , ,						
27626 Firstcomp Ins Co												
35585		I.										
13978 Florists Mut Ins Co								11 951 146				
1185						, ,						
11800						4,800,000						
10801 Fortress Ins Co		Foremost Prop & Cas Ins Co			52,556,360	3,525,000	0	17,667,733				
10985												
Hounders Ins Co												
11600 Frank Winston Crum Ins Co				, ,								
13986 Frankenmuth Mut Ins Co MI												
Preedom Specialty Ins Co					643,676,109							
Residence Resi						3,504,000		12,344,238				
14138 GEICO Advantage Ins Co			TX	1,492,585,851	892,485,021		0					
Hay GEICO Cas Co			_				-					
14139 GEICO Choice Ins Co		č										
35882 GEICO Gen Ins Co		I.		, , ,	, , ,							
22055 GEICO Ind Co MD 6,962,823,404 2,944,541,183 3,000,000 0 4,018,282,221 14137 GEICO Secure Ins Co NE 413,649,077 140,504,989 10,000,000 0 273,144,088 24414 General Cas Co Of WI WI 762,322,232 452,691,221 4,000,000 0 309,631,011 30007 General Fidelity Ins Co SC 431,046,771 72,410,577 7,500,000 0 358,636,194 24732 General Ins Co Of Amer NH 110,892,523 5,831,392 5,000,000 0 105,061,131 22039 General Reins Corp DE 16,157,471,084 4,450,858,912 11,000,000 0 11,706,612,172 39322 General Star Natl Ins Co NY 302,649,348 198,794,004 5,000,000 0 103,855,344 11967 General Star Natl Ins Co DE 244,126,289 59,837,728 4,000,000 0 184,288,561 1231 General Star Natl Ins Co DE 244,126,289 59,837,728 4,00												
14137 GEICO Secure Ins Co				, ,								
24414 General Cas Co Of WI WI 762,322,232 452,691,221 4,000,000 0 309,631,011 30007 General Fidelity Ins Co SC 431,046,771 72,410,577 7,500,000 0 358,636,194 24732 General Ins Co Of Amer NH 110,892,523 5,831,392 5,000,000 0 105,061,131 22039 General Reins Corp DE 16,157,471,084 4,450,858,912 11,000,000 0 11,706,612,172 39322 General Security Natl Ins Co NY 302,649,348 198,794,004 5,000,000 0 103,855,344 11967 General Star Natl Ins Co DE 244,126,289 59,837,728 4,000,000 0 184,288,561 11231 General Us Branch NY 62,869,986 35,487,524 0 0 27,332,461 38962 Genesis Ins Co CT 194,254,720 61,582,134 3,500,000 0 132,672,586 37095 Genworth Mortgage Ins Corp NC 7,374,648 210,536 2,500,000		GEICO Secure Ins Co										
24732 General Ins Co Of Amer NH 110,892,523 5,831,392 5,000,000 0 105,061,131 22039 General Reins Corp DE 16,157,471,084 4,450,858,912 11,000,000 0 11,706,612,172 39322 General Security Natl Ins Co NY 302,649,348 198,794,004 5,000,000 0 103,855,344 11967 General Star Natl Ins Co DE 244,126,289 59,837,728 4,000,000 0 184,288,561 11231 Generali Us Branch NY 62,869,986 35,487,524 0 0 27,382,461 38962 Genesis Ins Co CT 194,254,720 61,582,134 3,500,000 0 132,672,586 37095 Genworth Financial Assur Corp NC 7,374,648 210,536 2,500,000 0 7,164,112 38458 Genworth Mortgage Ins Corp NC 2,696,361,496 1,336,476,044 4,288,747 0 1,359,885,452 16675 Genworth Mortgage Reins Corp NC 13,267,017 2,517,670 2,50		General Cas Co Of WI	WI		452,691,221	4,000,000	0					
22039 General Reins Corp DE 16,157,471,084 4,450,858,912 11,000,000 0 11,706,612,172 39322 General Security Natl Ins Co NY 302,649,348 198,794,004 5,000,000 0 103,855,344 11967 General Star Natl Ins Co DE 244,126,289 59,837,728 4,000,000 0 184,288,561 11231 Generali Us Branch NY 62,869,986 35,487,524 0 0 27,382,461 38962 Genesis Ins Co CT 194,254,720 61,582,134 3,500,000 0 132,672,586 37095 Genworth Financial Assur Corp NC 7,374,648 210,536 2,500,000 0 7,164,112 38458 Genworth Mortgage Ins Corp NC 2,696,361,496 1,336,476,044 4,288,747 0 1,359,885,452 16675 Genworth Mortgage Ins Corp Of NC NC 349,191,233 195,914,815 2,500,000 0 10,749,347 29823 Genworth Mortgage Reins Corp NC 13,267,017 2,517,670		,										
39322 General Security Natl Ins Co NY 302,649,348 198,794,004 5,000,000 0 103,855,344 11967 General Star Natl Ins Co DE 244,126,289 59,837,728 4,000,000 0 184,288,561 11231 Generali Us Branch NY 62,869,986 35,487,524 0 0 27,382,461 38962 Genesis Ins Co CT 194,254,720 61,582,134 3,500,000 0 132,672,586 37095 Genworth Financial Assur Corp NC 7,374,648 210,536 2,500,000 0 7,164,112 38458 Genworth Mortgage Ins Corp NC 2,696,361,496 1,336,476,044 4,288,747 0 1,359,885,452 16675 Genworth Mortgage Ins Corp Of NC NC 349,191,233 195,914,815 2,500,000 0 153,276,418 11049 Genworth Mortgage Reins Corp NC 13,267,017 2,517,670 2,500,000 0 10,749,347 29823 Genworth Residential Mortgage Ins Co NC 219,958,849 134,016,768 </td <td></td> <td></td> <td></td> <td></td> <td></td> <td></td> <td></td> <td></td>												
11967 General Star Natl Ins Co DE 244,126,289 59,837,728 4,000,000 0 184,288,561 11231 Generali Us Branch NY 62,869,986 35,487,524 0 0 27,382,461 38962 Genesis Ins Co CT 194,254,720 61,582,134 3,500,000 0 132,672,586 37095 Genworth Financial Assur Corp NC 7,374,648 210,536 2,500,000 0 7,164,112 38458 Genworth Mortgage Ins Corp NC 2,696,361,496 1,336,476,044 4,288,747 0 1,359,885,452 16675 Genworth Mortgage Ins Corp Of NC NC 349,191,233 195,914,815 2,500,000 0 153,276,418 11049 Genworth Mortgage Reins Corp NC 13,267,017 2,517,670 2,500,000 0 10,749,347 29823 Genworth Residential Mortgage Ins Co NC 219,958,849 134,016,768 3,000,000 0 85,942,081 10799 Geovera Ins Co CA 88,249,361 58,966,290 5												
11231 Generali Us Branch NY 62,869,986 35,487,524 0 0 27,382,461 38962 Genesis Ins Co CT 194,254,720 61,582,134 3,500,000 0 132,672,586 37095 Genworth Financial Assur Corp NC 7,374,648 210,536 2,500,000 0 7,164,112 38458 Genworth Mortgage Ins Corp NC 2,696,361,496 1,336,476,044 4,288,747 0 1,359,885,452 16675 Genworth Mortgage Ins Corp Of NC NC 349,191,233 195,914,815 2,500,000 0 153,276,418 11049 Genworth Mortgage Reins Corp NC 13,267,017 2,517,670 2,500,000 0 10,749,347 29823 Genworth Residential Mortgage Ins Co NC 219,958,849 134,016,768 3,000,000 0 85,942,081 10799 Geovera Ins Co CA 88,249,361 58,966,290 5,000,000 0 29,283,071 21032 Global Reins Corp Of Amer NY 345,891,393 212,188,223												
38962 Genesis Ins Co CT 194,254,720 61,582,134 3,500,000 0 132,672,586 37095 Genworth Financial Assur Corp NC 7,374,648 210,536 2,500,000 0 7,164,112 38458 Genworth Mortgage Ins Corp NC 2,696,361,496 1,336,476,044 4,288,747 0 1,359,885,452 16675 Genworth Mortgage Ins Corp Of NC NC 349,191,233 195,914,815 2,500,000 0 153,276,418 11049 Genworth Mortgage Reins Corp NC 13,267,017 2,517,670 2,500,000 0 10,749,347 29823 Genworth Residential Mortgage Ins Co NC 219,958,849 134,016,768 3,000,000 0 85,942,081 10799 Geovera Ins Co CA 88,249,361 58,966,290 5,000,000 0 29,283,071 21032 Global Reins Corp Of Amer NY 345,891,393 212,188,223 27,895,383 0 133,703,170 22063 Government Employees Ins Co MD 23,472,632,076 10,02						, ,						
37095 Genworth Financial Assur Corp NC 7,374,648 210,536 2,500,000 0 7,164,112 38458 Genworth Mortgage Ins Corp NC 2,696,361,496 1,336,476,044 4,288,747 0 1,359,885,452 16675 Genworth Mortgage Ins Corp Of NC NC 349,191,233 195,914,815 2,500,000 0 153,276,418 11049 Genworth Mortgage Reins Corp NC 13,267,017 2,517,670 2,500,000 0 10,749,347 29823 Genworth Residential Mortgage Ins Co NC 219,958,849 134,016,768 3,000,000 0 85,942,081 10799 Geovera Ins Co CA 88,249,361 58,966,290 5,000,000 0 29,283,071 21032 Global Reins Corp Of Amer NY 345,891,393 212,188,223 27,895,383 0 133,703,170 22063 Government Employees Ins Co MD 23,472,632,076 10,029,664,979 33,436,758 0 13,442,967,097 26310 Granite Re Inc OK 39,107,983 <t< td=""><td></td><td></td><td></td><td></td><td></td><td></td><td></td><td></td></t<>												
38458 Genworth Mortgage Ins Corp NC 2,696,361,496 1,336,476,044 4,288,747 0 1,359,885,452 16675 Genworth Mortgage Ins Corp Of NC NC 349,191,233 195,914,815 2,500,000 0 153,276,418 11049 Genworth Mortgage Reins Corp NC 13,267,017 2,517,670 2,500,000 0 10,749,347 29823 Genworth Residential Mortgage Ins Co NC 219,958,849 134,016,768 3,000,000 0 85,942,081 10799 Geovera Ins Co CA 88,249,361 58,966,290 5,000,000 0 29,283,071 21032 Global Reins Corp Of Amer NY 345,891,393 212,188,223 27,895,383 0 133,703,170 22063 Government Employees Ins Co MD 23,472,632,076 10,029,664,979 33,436,758 0 13,442,967,097 26310 Granite Re Inc OK 39,107,983 20,592,632 2,500,000 0 18,515,351												
11049 Genworth Mortgage Reins Corp NC 13,267,017 2,517,670 2,500,000 0 10,749,347 29823 Genworth Residential Mortgage Ins Co NC 219,958,849 134,016,768 3,000,000 0 85,942,081 10799 Geovera Ins Co CA 88,249,361 58,966,290 5,000,000 0 29,283,071 21032 Global Reins Corp Of Amer NY 345,891,393 212,188,223 27,895,383 0 133,703,170 22063 Government Employees Ins Co MD 23,472,632,076 10,029,664,979 33,436,758 0 13,442,967,097 26310 Granite Re Inc OK 39,107,983 20,592,632 2,500,000 0 18,515,351		Genworth Mortgage Ins Corp		2,696,361,496	1,336,476,044							
29823 Genworth Residential Mortgage Ins Co NC 219,958,849 134,016,768 3,000,000 0 85,942,081 10799 Geovera Ins Co CA 88,249,361 58,966,290 5,000,000 0 29,283,071 21032 Global Reins Corp Of Amer NY 345,891,393 212,188,223 27,895,383 0 133,703,170 22063 Government Employees Ins Co MD 23,472,632,076 10,029,664,979 33,436,758 0 13,442,967,097 26310 Granite Re Inc OK 39,107,983 20,592,632 2,500,000 0 18,515,351												
10799 Geovera Ins Co CA 88,249,361 58,966,290 5,000,000 0 29,283,071 21032 Global Reins Corp Of Amer NY 345,891,393 212,188,223 27,895,383 0 133,703,170 22063 Government Employees Ins Co MD 23,472,632,076 10,029,664,979 33,436,758 0 13,442,967,097 26310 Granite Re Inc OK 39,107,983 20,592,632 2,500,000 0 18,515,351		<u> </u>										
21032 Global Reins Corp Of Amer NY 345,891,393 212,188,223 27,895,383 0 133,703,170 22063 Government Employees Ins Co MD 23,472,632,076 10,029,664,979 33,436,758 0 13,442,967,097 26310 Granite Re Inc OK 39,107,983 20,592,632 2,500,000 0 18,515,351		5 5										
22063 Government Employees Ins Co MD 23,472,632,076 10,029,664,979 33,436,758 0 13,442,967,097 26310 Granite Re Inc OK 39,107,983 20,592,632 2,500,000 0 18,515,351		I.										
26310 Granite Re Inc OK 39,107,983 20,592,632 2,500,000 0 18,515,351												
		ı v										
23809 Granite State Ins Co IL 34,374,358 3,500,166 5,000,000 0 30,874,192												
36307 Gray Ins Co LA 292,565,948 181,103,541 5,000,000 0 111,462,407	36307	Gray Ins Co	LA		181,103,541	5,000,000	0					

Nate		Nor	-Domes	tic Property In	surers continue	rd		
1969 Great Armer Asson Co		Company Name	of		Liabilities	Capital	Capital	Surplus
16991 Great Amer Ins Co								
2015 Size Amer Ins Co of NY								
37733 Great Amer Security Ins Co		I.						
39723 Great Anner Sprint Ins Co				, ,	-			
Section Sect								
20303 Great Northern Iss Co			ND	197,304,770	130,395,590	6,000,000	0	66,909,180
1371 Great West Cas Co		I.						
22187 Greater NY Mait Ins Co						, ,		
22222 Greenwich Ins. Co								
36550 Guarantee Co Co F Amer USA								
13092 Goldrom Mut Ins Co		I.						
15032 Guideone Mut Ins Co								
194071 Hallmark Nart Ins Co		Guideone Mut Ins Co	IA			0	0	
19530 Hallmark Nat Ins Co								
1961 Hamilton Ins Co				,,				
17337 Hamover Fire & Cas Ins Co								
22292 Hanover Ins. Co		I.			- ,			
1414 Harford Mult Ins Co								
23582 Harleyswille Ins Co						- , ,		
35996			MD	370,594,693	176,025,211	0	0	194,569,482
26182								
22357 Hartford Accident & Ind Co					, ,			
1982 Hartford Cas Ins Co								
19682 Hartford Fire In Co								
137478								
11452 Hartford Steam Boil Inspec & Ins Co		I.						
S0104 Hartford Underwriters Ins Co		Hartford Steam Boil Inspec & Ins Co	CT			10,000,000	0	
31550 Haulers Ins Co Inc					, ,			
HDI Gerling Amer Ins Co								
35904 Health Care Ind Inc								
32077 Heritage Cas Ins Co KS 61,663,345 182,965 3,000,000 0 61,480,380 39527 Heritage Ind Co CA 151,512,292 99,876,889 3,000,000 0 51,633,402 35599 Highmark Cas Ins Co PA 438,966,956 272,648,978 2,500,000 0 166,317,978 10200 Hiscox Ins Co Inc IL 149,432,027 94,411,014 4,200,000 0 55,021,013 17221 Homesite Ins Co CT 125,389,674 41,176,374 4,540,000 0 84,213,300 13927 Homesite Ins Co Of The Midwest ND 301,013,770 202,214,342 3,500,200 0 98,799,428 22578 Horace Mann Ins Co IL 444,297,573 258,018,910 3,582,010 0 186,278,663 22756 Horace Mann Prop & Cas Ins Co IL 282,154,786 160,125,529 3,000,000 0 122,029,257 10069 Housing Authority Prop A Mut Co VT 164,675,070 48,587,555 0 0 116,087,515 11206 Housing Enterprise Ins Co Inc VT 66,328,875 35,287,892 20,000,000 0 31,040,984 25054 Hudson Ins Co DE 1,042,651,623 602,476,473 7,500,000 238 440,175,150 23817 Illinois Ins Co IA 35,348,550 12,494,443 3,420,000 0 36,972,053 23817 Illinois Natl Ins Co IA 35,348,550 12,494,443 3,420,000 0 36,972,053 23817 Illinois Natl Ins Co IL 40,115,357 3,143,304 5,000,000 0 36,972,053 23817 Illinois Natl Ins Co IA 80,737,967 39,719,830 3,000,000 0 173,744,795 23817 Imperium Ins Co IX 40,115,357 3,143,304 5,000,000 0 36,972,053 23818 Imperium Ins Co IX 40,115,357 3,143,304 5,000,000 0 37,049,436 24658 Indemnity Ins Co O North Amer PA 404,027,923 292,045,979 4,501,500 0 111,981,944 26581 Independent Mut Fire Ins Co II 43,257,076 6,207,640 0 0 37,049,436 24765 Indemnity Ins Co IN 57,058,706 41,646,767 0 0 0 15,411,938 24268 Independent Mut Fire Ins Co IN 57,058,706 41,646,767 0 0 0 15,411,938 24268 Independent Mut Fire Ins Co IN 57,058,706 41,646,767 0 0 0 15,411,938 24268 Independent M								
39527 Heritage Ind Co								
35599 Highmark Cas Ins Co								
17221 Homesite Ins Co	35599		PA			2,500,000	0	
13927 Homesite Ins Co Of The Midwest ND 301,013,770 202,214,342 3,500,200 0 98,799,428 22578 Horace Mann Ins Co IL 444,297,573 258,018,910 3,582,010 0 186,278,663 22756 Horace Mann Prop & Cas Ins Co IL 282,154,786 160,125,529 3,000,000 0 122,029,257 10069 Housing Authority Prop A Mut Co VT 164,675,070 48,587,555 0 0 0 116,087,515 11206 Housing Enterprise Ins Co Inc VT 66,328,875 35,287,892 20,000,000 0 31,040,984 25054 Hudson Ins Co DE 1,042,651,623 602,476,473 7,500,000 238 440,175,150 29068 IDS Prop Cas Ins Co WI 1,414,322,994 854,378,743 5,000,000 0 559,944,249 35246 Illinois Ins Co IA 35,348,550 12,494,443 3,420,000 0 22,854,107 23817 Illinois Natl Ins Co IL 40,115,357 3,143,304 5,000,000 0 36,972,053 44369 Imperial Fire & Cas Ins Co IL 40,115,357 3,143,304 5,000,000 0 41,018,137 35408 Imperium Ins Co IL 40,148,331 247,003,537 4,200,000 0 41,018,137 425,551 10,469,404 10	10200	Hiscox Ins Co Inc	IL	149,432,027	94,411,014	4,200,000	0	
22578 Horace Mann Ins Co								
22756 Horace Mann Prop & Cas Ins Co		I.						, ,
Housing Authority Prop A Mut Co								
11206 Housing Enterprise Ins Co Inc VT 66,328,875 35,287,892 20,000,000 0 31,040,984 25054 Hudson Ins Co DE 1,042,651,623 602,476,473 7,500,000 238 440,175,150 29068 IDS Prop Cas Ins Co WI 1,414,322,994 854,378,743 5,000,000 0 559,944,249 35246 Illinois Ins Co IA 35,348,550 12,494,443 3,420,000 0 22,854,107 23817 Illinois Natl Ins Co IL 40,115,357 3,143,304 5,000,000 0 36,972,053 44369 Imperial Fire & Cas Ins Co LA 80,737,967 39,719,830 3,000,000 0 41,018,137 35408 Imperium Ins Co TX 420,748,331 247,003,537 4,200,000 0 173,744,795 43575 Indemnity Ins Co Of North Amer PA 404,027,923 292,045,979 4,501,500 0 111,981,944 26581 Independence Amer Ins Co DE 102,871,957 42,704,320 3,000,000 0 60,167,637 29831 Independent Mut Fire Ins Co IL 43,257,076 6,207,640 0 0 37,049,436 124265 Indiana Lumbermens Mut Ins Co IN 57,058,706 41,646,767 0 0 15,411,938 22268 Infinity Ins Co IN 1,991,454,434 1,316,810,003 3,000,000 0 674,644,431 22713 Insurance Co of Namer PA 869,901,272 644,669,188 11,357,109 0 225,232,084 19429 Insurance Co of The State Of PA PA 307,412,533 187,504,227 5,005,500 0 119,908,306 27847 Insurance Co of The West CA 1,613,230,364 955,020,804 4,200,000 0 658,209,560 22772 Integon Ind Corp NC 49,547,317 16,668,143 3,000,000 0 632,09,560 11592 International Fidelity Ins Co NI 210,141,849 126,234,737 1,500,000 0 32,405,167 10749 Intrepid Ins Co MI 33,375,067 4,167,796 10,000,000 0 29,207,271								
25054 Hudson Ins Co DE 1,042,651,623 602,476,473 7,500,000 238 440,175,150		ŭ i			, ,			
29068 IDS Prop Cas Ins Co		<u> </u>						
23817 Illinois Natl Ins Co IL 40,115,357 3,143,304 5,000,000 0 36,972,053 44369 Imperial Fire & Cas Ins Co LA 80,737,967 39,719,830 3,000,000 0 41,018,137 35408 Imperium Ins Co TX 420,748,331 247,003,537 4,200,000 0 173,744,795 43575 Indemnity Ins Co Of North Amer PA 404,027,923 292,045,979 4,501,500 0 111,981,944 26581 Independence Amer Ins Co DE 102,871,957 42,704,320 3,000,000 0 60,167,637 29831 Independent Mut Fire Ins Co IL 43,257,076 6,207,640 0 0 37,049,436 14265 Indiana Lumbermens Mut Ins Co IN 57,058,706 41,646,767 0 0 15,411,938 22268 Infinity Ins Co IN 1,991,454,434 1,316,810,003 3,000,000 0 674,644,431 22713 Insurance Co of N Amer PA 869,901,272 644,669,188 11,357,109	29068	IDS Prop Cas Ins Co	WI		854,378,743	5,000,000	0	559,944,249
44369 Imperial Fire & Cas Ins Co LA 80,737,967 39,719,830 3,000,000 0 41,018,137 35408 Imperium Ins Co TX 420,748,331 247,003,537 4,200,000 0 173,744,795 43575 Indemnity Ins Co Of North Amer PA 404,027,923 292,045,979 4,501,500 0 111,981,944 26581 Independence Amer Ins Co DE 102,871,957 42,704,320 3,000,000 0 60,167,637 29831 Independent Mut Fire Ins Co IL 43,257,076 6,207,640 0 0 37,049,436 14265 Indiana Lumbermens Mut Ins Co IN 57,058,706 41,646,767 0 0 15,411,938 22268 Infinity Ins Co IN 1,991,454,434 1,316,810,003 3,000,000 0 674,644,431 22713 Insurance Co of N Amer PA 869,901,272 644,669,188 11,357,109 0 225,232,084 19429 Insurance Co Of The State Of PA PA 307,412,533 187,504,227 5,00					12,494,443			22,854,107
35408 Imperium Ins Co TX 420,748,331 247,003,537 4,200,000 0 173,744,795 43575 Indemnity Ins Co Of North Amer PA 404,027,923 292,045,979 4,501,500 0 111,981,944 26581 Independence Amer Ins Co DE 102,871,957 42,704,320 3,000,000 0 60,167,637 29831 Independent Mut Fire Ins Co IL 43,257,076 6,207,640 0 0 37,049,436 14265 Indiana Lumbermens Mut Ins Co IN 57,058,706 41,646,767 0 0 15,411,938 22268 Infinity Ins Co IN 1,991,454,434 1,316,810,003 3,000,000 0 674,644,431 22713 Insurance Co of N Amer PA 869,901,272 644,669,188 11,357,109 0 225,232,084 19429 Insurance Co Of The State Of PA PA 307,412,533 187,504,227 5,005,500 0 119,908,306 27742 Integon Ind Corp NC 49,547,317 16,668,143 3,000,000 <td></td> <td></td> <td></td> <td></td> <td></td> <td></td> <td></td> <td></td>								
43575 Indemnity Ins Co Of North Amer PA 404,027,923 292,045,979 4,501,500 0 111,981,944 26581 Independence Amer Ins Co DE 102,871,957 42,704,320 3,000,000 0 60,167,637 29831 Independent Mut Fire Ins Co IL 43,257,076 6,207,640 0 0 37,049,436 14265 Indiana Lumbermens Mut Ins Co IN 57,058,706 41,646,767 0 0 15,411,938 22268 Infinity Ins Co IN 1,991,454,434 1,316,810,003 3,000,000 0 674,644,431 22713 Insurance Co of N Amer PA 869,901,272 644,669,188 11,357,109 0 225,232,084 19429 Insurance Co Of The State Of PA PA 307,412,533 187,504,227 5,005,500 0 119,908,306 27847 Insurance Co Of The West CA 1,613,230,364 955,020,804 4,200,000 0 658,209,560 22772 Integon Ind Corp NC 49,547,317 16,668,143 3,		1				- , ,		
26581 Independence Amer Ins Co DE 102,871,957 42,704,320 3,000,000 0 60,167,637 29831 Independent Mut Fire Ins Co IL 43,257,076 6,207,640 0 0 37,049,436 14265 Indiana Lumbermens Mut Ins Co IN 57,058,706 41,646,767 0 0 15,411,938 22268 Infinity Ins Co IN 1,991,454,434 1,316,810,003 3,000,000 0 674,644,431 22713 Insurance Co of N Amer PA 869,901,272 644,669,188 11,357,109 0 225,232,084 19429 Insurance Co Of The State Of PA PA 307,412,533 187,504,227 5,005,500 0 119,908,306 27847 Insurance Co Of The West CA 1,613,230,364 955,020,804 4,200,000 0 658,209,560 22772 Integon Ind Corp NC 49,547,317 16,668,143 3,000,000 0 32,879,174 29742 Integon Natl Ins Co NC 1,740,969,055 1,408,563,888 3,500,000<		*						
29831 Independent Mut Fire Ins Co IL 43,257,076 6,207,640 0 0 37,049,436 14265 Indiana Lumbermens Mut Ins Co IN 57,058,706 41,646,767 0 0 15,411,938 22268 Infinity Ins Co IN 1,991,454,434 1,316,810,003 3,000,000 0 674,644,431 22713 Insurance Co of N Amer PA 869,901,272 644,669,188 11,357,109 0 225,232,084 19429 Insurance Co Of The State Of PA PA 307,412,533 187,504,227 5,005,500 0 119,908,306 27847 Insurance Co Of The West CA 1,613,230,364 955,020,804 4,200,000 0 658,209,560 22772 Integon Ind Corp NC 49,547,317 16,668,143 3,000,000 0 32,879,174 29742 Integon Natl Ins Co NC 1,740,969,055 1,408,563,888 3,500,000 0 332,405,167 11592 International Fidelity Ins Co NJ 210,141,849 126,234,737 1,5					, ,	, ,		
14265 Indiana Lumbermens Mut Ins Co IN 57,058,706 41,646,767 0 0 15,411,938 22268 Infinity Ins Co IN 1,991,454,434 1,316,810,003 3,000,000 0 674,644,431 22713 Insurance Co of N Amer PA 869,901,272 644,669,188 11,357,109 0 225,232,084 19429 Insurance Co Of The State Of PA PA 307,412,533 187,504,227 5,005,500 0 119,908,306 27847 Insurance Co Of The West CA 1,613,230,364 955,020,804 4,200,000 0 658,209,560 22772 Integon Ind Corp NC 49,547,317 16,668,143 3,000,000 0 32,879,174 29742 Integon Natl Ins Co NC 1,740,969,055 1,408,563,888 3,500,000 0 332,405,167 11592 International Fidelity Ins Co NJ 210,141,849 126,234,737 1,500,000 0 83,907,112 10749 Intrepid Ins Co MI 33,3375,067 4,167,796 10,000								
22713 Insurance Co of N Amer PA 869,901,272 644,669,188 11,357,109 0 225,232,084 19429 Insurance Co Of The State Of PA PA 307,412,533 187,504,227 5,005,500 0 119,908,306 27847 Insurance Co Of The West CA 1,613,230,364 955,020,804 4,200,000 0 658,209,560 22772 Integon Ind Corp NC 49,547,317 16,668,143 3,000,000 0 32,879,174 29742 Integon Natl Ins Co NC 1,740,969,055 1,408,563,888 3,500,000 0 332,405,167 11592 International Fidelity Ins Co NJ 210,141,849 126,234,737 1,500,000 0 83,907,112 10749 Intrepid Ins Co MI 33,375,067 4,167,796 10,000,000 0 29,207,271		*				0		
19429 Insurance Co Of The State Of PA PA 307,412,533 187,504,227 5,005,500 0 119,908,306 27847 Insurance Co Of The West CA 1,613,230,364 955,020,804 4,200,000 0 658,209,560 22772 Integon Ind Corp NC 49,547,317 16,668,143 3,000,000 0 32,879,174 29742 Integon Natl Ins Co NC 1,740,969,055 1,408,563,888 3,500,000 0 332,405,167 11592 International Fidelity Ins Co NJ 210,141,849 126,234,737 1,500,000 0 83,907,112 10749 Intrepid Ins Co MI 33,375,067 4,167,796 10,000,000 0 29,207,271	22268	Infinity Ins Co	IN	1,991,454,434	1,316,810,003		0	674,644,431
27847 Insurance Co Of The West CA 1,613,230,364 955,020,804 4,200,000 0 658,209,560 22772 Integon Ind Corp NC 49,547,317 16,668,143 3,000,000 0 32,879,174 29742 Integon Natl Ins Co NC 1,740,969,055 1,408,563,888 3,500,000 0 332,405,167 11592 International Fidelity Ins Co NJ 210,141,849 126,234,737 1,500,000 0 83,907,112 10749 Intrepid Ins Co MI 33,375,067 4,167,796 10,000,000 0 29,207,271								
22772 Integon Ind Corp NC 49,547,317 16,668,143 3,000,000 0 32,879,174 29742 Integon Natl Ins Co NC 1,740,969,055 1,408,563,888 3,500,000 0 332,405,167 11592 International Fidelity Ins Co NJ 210,141,849 126,234,737 1,500,000 0 83,907,112 10749 Intrepid Ins Co MI 33,375,067 4,167,796 10,000,000 0 29,207,271								
29742 Integon Natl Ins Co NC 1,740,969,055 1,408,563,888 3,500,000 0 332,405,167 11592 International Fidelity Ins Co NJ 210,141,849 126,234,737 1,500,000 0 83,907,112 10749 Intrepid Ins Co MI 33,375,067 4,167,796 10,000,000 0 29,207,271								
11592 International Fidelity Ins Co NJ 210,141,849 126,234,737 1,500,000 0 83,907,112 10749 Intrepid Ins Co MI 33,375,067 4,167,796 10,000,000 0 29,207,271		<u> </u>						
10749 Intrepid Ins Co MI 33,375,067 4,167,796 10,000,000 0 29,207,271		Ü						
		ř						

Nate		No	n-Domes	tic Property In	surers continue	ed .		
14554 Develors Mut Ins. Co		Company Name	of		Liabilities	Capital	Capital	Surplus
1875 1876		I.		, ,		, ,		
1985 Sey Rick Ins Co				, ,	- ,- ,	Ü		
1972 Singhthrook Inc C		I.						
13307 Lexon Ins Co	37109	Landcar Cas Co	UT				0	
1947 Liberty Ins Carp								
19917 Liberty Ins Underwriters Inc		I.				, -, -		
23035 Liberty Mut Fise Tos Co								
13948 Liberty Mut III Ad Intaincis Ins Co								
14456 Liberty Mut Mid Atlante Ins Co								
13855 Lincoin Gen Ins Co				20,401,364		, ,		
3644 I.M. Gen Ins. Co	33855		PA		75,193,081	4,200,000	0	
13360		I.						
32352 LM Prop & Cas Ins Co								
32108 Lumbermens Underwriting Alliance MO 298,282,677 320,785,428 0 0 0 -22,502,751								
1876 1971 1971 1971 1972 1971								
1,005 1,006 Southern Ins Co								
42017 MAG Mut Ins Co								
11054 Maiden Reins N Amer Inc MO 1,216,115,996 926,892,152 4,000,000 0 289,223,844 818,687,970,000 0 61,817,003 89370 Markel Ins Co VA 323,705,948 186,165,299 5,000,100 0 137,5416,649 193,555 Markel Ins Co IL 1,386,875,058 979,658,742 4,200,000 0 407,216,316 19356 Maryland Cas Co MD 161,119,903 12,371,779 4,200,000 0 407,216,316 19356 Maryland Cas Co MD 161,119,903 12,371,779 4,200,000 0 62,726,911 10784 Maxim Cas Ins Co DE 53,385,985 36,314,868 3,500,000 0 62,726,911 12041 MBIA Ins Corp NY 960,166,930 418,673,698 15,000,200 0 275,908,000 541,493,232 23222 Medical Murl Ins Co Of NC NC 475,520,194 254,202,144 1,500,000 0 221,318,050 11843 Medical Protective Co IN 2,699,597,231 1,110,523,139 4,800,000 0 13,890,774,092 22241 Medinarc Cas Ins Co YT 250,991,787 73,830,333 3,000,000 0 172,011,478 33650 Mendota Ins Co MN 124,499,178 87,396,897 2,442,452 0 37,012,806 33650 Mendota Ins Co MN 124,499,178 87,396,897 2,442,452 0 37,012,806 31968 Merastar Ins Co IL 26,473,979 16,963,022 3,000,000 0 172,478,360 31968 Merastar Ins Co RI 20,473,979 16,963,022 3,000,000 0 51,852,671 11955 Merchants Bonding Co a Mut IA 141,935,907 50,188,956 0 0 91,826,971 11955 Merchants Bonding Co a Mut IA 141,935,907 50,188,958 3,000,000 0 53,831,793 34339 Mercopolitan Grip Prop & Cas Ins Co RI 20,473,799 16,963,022 3,000,000 0 53,838,175 11955 Merchants Bonding Co a Mut IA 141,935,907 50,188,956 0 0 91,826,971 11955 Merchants Bonding Co a Mut IA 141,935,907 50,188,958 0 0 0 91,826,971 11955 Merchants Bonding Co a Mut IA 141,935,907 50,188,958 0 0 0 91,826,971 11955 Merchants Bonding Co a Mut IA 141,935,907 50,188,958 0 0 0 91,826,971 11955 Merchants Bonding Co a Mut IA 141,935,907 50,188,						- , ,		
28932 Markel Amer Ins Co	11054		MO			4,000,000	0	
38970 Markel Ins Co								
19356 Maryland Cas Co								
22306 Massachusetts Bay Ins Co NH 62,749,834 22,923 5,000,000 0 62,726,911		I.						
10784 Maxum Cas Ins Co DE 53,385,985 36,314,868 3,500,000 0 17,071,117		-						
12041 MBIA Ins Corp								
32522 Medical Mut Ins Co of NC								
12754 Medicus Ins Co								
22241 Medmarc Cas Ins Co				2,699,597,231		4,800,000	0	
11030 Memic Ind Co		I.						
33650 Mendota Ins Co								
31968								
14494 Merchants Bonding Co a Mut		I.						
11595 Merchants Natl Bonding Inc		I.						
25321 Metropolitan Drt Prop & Cas Ins Co						3,000,000	0	
39950 Metropolitan Gen Ins Co	40169		RI	201,426,790	148,545,086	3,000,000	0	52,881,705
34339 Metropolitan Grp Prop & Cas Ins Co								
Autoropolitan Prop & Cas Ins Co	0,,00			, ,				, ,
40150 MGA Ins Co Inc TX 249,734,898 139,151,837 12,000,000 0 110,583,061 22594 MGIC Assur Corp Gen Account WI 10,548,675 291,534 3,500,000 0 10,257,141 18740 MGIC Ind Corp WI 498,953,867 29,764,838 3,588,000 0 469,189,029 38660 MIC Gen Ins Corp MI 36,402,079 16,602,294 5,000,000 0 19,799,785 38601 MIC Prop & Cas Ins Corp MI 91,330,091 37,375,465 5,000,000 0 53,954,626 40932 Mico Ins Co OH 13,162,719 1,434,728 2,252,000 0 11,727,991 23507 Mid Amer Fire & Cas Co NH 8,206,5555 20,061 2,500,000 0 8,186,494 21687 Middlesx Ins Co CA 3,765,866,595 2,779,425,608 4,800,000 0 986,440,987 44532 Middlesx Ins Co WI 673,093,498 422,042,474 4,200,000 0 251,051,024 44532 Middlesx Mut Assur Co CT 253,619,276 169,477,501 0 0 0 84,141,775 20451 Midstates Reins Corp IL 86,576,308 53,388,305 800,000 200,000 33,188,015 27138 Midvale Ind Co IL 13,128,798 668,519 3,500,000 0 27,062,013 41653 Midwast Employers Cas Co DE 124,041,549 24,699,215 3,531,000 0 99,342,334 23515 Midwestern Ind Co IA 577,691,202 444,747,296 3,000,000 0 132,943,906 26662 Milwaukee Cas Ins Co MN 49,728,138 32,015,565 4,000,000 0 76,837,410 20362 Mitsui Sumitomo Ins Co of Amer NY 900,647,369 568,355,191 5,000,000 0 60,837,008 14613 Montgomery Mut Ins Co MA 51,089,241 1,408,813 0 0 49,680,428 14613 Montgomery Mut Ins Co MA 51,089,241 1,408,813 0 0 49,680,428 14613 Montgomery Mut Ins Co MA 51,089,241 1,408,813 0 0 0 49,680,428 14613 Montgomery Mut Ins Co MA 51,089,241 1,408,813 0 0 0 49,680,428 14613 Montgomery Mut Ins Co MA 51,089,241 1,408,813 0 0 0 49,680,428 14613 Montgomery Mut Ins Co MA 51,089,241 1,408,813 0 0 0 49,680,428 14613 Montgomery Mut Ins Co MA 51,089,241 1,408,813 0 0 0 49,680								
22594 MGIC Assur Corp Gen Account WI 10,548,675 291,534 3,500,000 0 10,257,141 18740 MGIC Ind Corp WI 498,953,867 29,764,838 3,588,000 0 469,189,029 38660 MIC Gen Ins Corp MI 36,402,079 16,602,294 5,000,000 0 19,799,785 38601 MIC Prop & Cas Ins Corp MI 91,330,091 37,375,465 5,000,000 0 53,954,626 40932 Mico Ins Co OH 13,162,719 1,434,728 2,252,000 0 11,727,991 23507 Mid Amer Fire & Cas Co NH 8,206,555 20,061 2,500,000 0 8,186,494 21687 Mid Century Ins Co CA 3,765,866,595 2,779,425,608 4,800,000 0 986,440,987 23434 Middlesex Ins Co WI 673,093,498 422,042,474 4,200,000 0 251,051,024 44532 Middlesex Mut Assur Co CT 253,619,276 169,477,501 0 0 0 84,141,775 20451 Midstates Reins Corp IL 86,576,308 53,388,305 800,000 200,000 33,188,015 27138 Midvale Ind Co IL 13,128,798 668,519 3,500,000 0 12,460,279 23612 Midwest Employers Cas Co DE 124,041,549 24,699,215 3,531,000 0 99,342,334 23515 Midwestern Ind Co NH 27,104,390 42,377 3,500,000 0 27,062,013 41653 Milbank Ins Co IA 577,691,202 444,747,296 3,000,000 0 132,943,906 26662 Milwauke Cas Ins Co MN 161,096,477 84,259,137 0 0 76,837,410 42234 Minnesota Lawyers Mut Ins Co MN 161,096,477 84,259,137 0 0 76,837,410 20362 Mitsui Sumitomo Ins Co of Amer NY 900,647,369 568,355,191 5,000,000 0 332,292,178 22551 Mitsui Sumitomo Ins USA Inc NY 124,122,192 63,285,184 5,000,000 0 49,680,428		1		, , ,	, , ,			
18740 MGIC Ind Corp WI 498,953,867 29,764,838 3,588,000 0 469,189,029 38660 MIC Gen Ins Corp MI 36,402,079 16,602,294 5,000,000 0 19,799,785 38601 MIC Prop & Cas Ins Corp MI 91,330,091 37,375,465 5,000,000 0 53,954,626 40932 Mico Ins Co OH 13,162,719 1,434,728 2,252,000 0 11,727,991 23507 Mid Amer Fire & Cas Co NH 8,206,555 20,061 2,500,000 0 8,186,494 21687 Mid Century Ins Co CA 3,765,866,595 2,779,425,608 4,800,000 0 986,440,987 23434 Middlesex Ins Co WI 673,093,498 422,042,474 4,200,000 0 251,051,024 14532 Middlesex Mut Assur Co CT 253,619,276 169,477,501 0 0 0 84,141,775 20451 Midstates Reins Corp II 86,576,308 53,388,305 800,000 200,000 33,188,015 27138 Midvale Ind Co II 13,128,798 668,519 3,500,000 0 12,460,279 23612 Midwest Employers Cas Co DE 124,041,549 24,699,215 3,531,000 0 99,342,334 23515 Midwestern Ind Co NH 27,104,390 42,377 3,500,000 0 27,062,013 41653 Milbank Ins Co IA 577,691,202 444,747,296 3,000,000 0 132,943,906 26662 Milwauke Cas Ins Co MN 161,096,547 84,259,137 0 0 76,837,410 20362 Mitsui Sumitomo Ins Co of Amer NY 900,647,369 568,355,191 5,000,000 0 332,292,178 22551 Misui Sumitomo Ins USA Inc NY 124,122,192 63,285,184 5,000,000 0 49,680,428 14613 Montgomery Mut Ins Co MA 51,089,241 1,408,813 0 0 49,680,428 14613 Montgomery Mut Ins Co MA 51,089,241 1,408,813 0 0 49,680,428 14613 Montgomery Mut Ins Co MA 51,089,241 1,408,813 0 0 49,680,428 14613 Montgomery Mut Ins Co MA 51,089,241 1,408,813 0 0 49,680,428 14613 Montgomery Mut Ins Co MA 51,089,241 1,408,813 0 0 49,680,428 14613 Montgomery Mut Ins Co MA 51,089,241 1,408,813 0 0 49,680,428 14613 Montgomery Mut Ins Co MA 51,089,241 1,408,813 0 0 49,680,428 14612 MICO MA 4								
38660 MIC Gen Ins Corp MI 36,402,079 16,602,294 5,000,000 0 19,799,785 38601 MIC Prop & Cas Ins Corp MI 91,330,091 37,375,465 5,000,000 0 53,954,626 40932 Mico Ins Co OH 13,162,719 1,434,728 2,252,000 0 11,727,991 23507 Mid Amer Fire & Cas Co NH 8,206,555 20,061 2,500,000 0 8,186,494 21687 Mid Century Ins Co CA 3,765,866,595 2,779,425,608 4,800,000 0 986,440,987 23434 Middlesex Ins Co WI 673,093,498 422,042,474 4,200,000 0 251,051,024 14532 Middlesex Mut Assur Co CT 253,619,276 169,477,501 0 0 84,141,775 20451 Midstates Reins Corp IL 86,576,308 53,388,305 800,000 200,000 33,188,015 27138 Midvate Ind Co IL 13,128,798 668,519 3,500,000 0 99,342,334								
40932 Mico Ins Co OH 13,162,719 1,434,728 2,252,000 0 11,727,991 23507 Mid Amer Fire & Cas Co NH 8,206,555 20,061 2,500,000 0 8,186,494 21687 Mid Century Ins Co CA 3,765,866,595 2,779,425,608 4,800,000 0 986,440,987 23434 Middlesex Ins Co WI 673,093,498 422,042,474 4,200,000 0 251,051,024 14532 Middlesex Mut Assur Co CT 253,619,276 169,477,501 0 0 84,141,775 20451 Midstates Reins Corp IL 86,576,308 53,388,305 800,000 200,000 33,188,015 27138 Midvale Ind Co IL 13,128,798 668,519 3,500,000 0 12,460,279 23612 Midwest Employers Cas Co DE 124,041,549 24,699,215 3,531,000 0 99,342,334 23515 Midwestern Ind Co NH 27,104,390 42,377 3,500,000 0 27,062,013 <			MI					19,799,785
23507 Mid Amer Fire & Cas Co NH 8,206,555 20,061 2,500,000 0 8,186,494 21687 Mid Century Ins Co CA 3,765,866,595 2,779,425,608 4,800,000 0 986,440,987 23434 Middlesex Ins Co WI 673,093,498 422,042,474 4,200,000 0 251,051,024 14532 Middlesex Mut Assur Co CT 253,619,276 169,477,501 0 0 84,141,775 20451 Midstates Reins Corp IL 86,576,308 53,388,305 800,000 200,000 33,188,015 27138 Midvale Ind Co IL 13,128,798 668,519 3,500,000 0 12,460,279 23612 Midwest Employers Cas Co DE 124,041,549 24,699,215 3,531,000 0 99,342,334 23515 Midwestern Ind Co NH 27,104,390 42,377 3,500,000 0 27,062,013 41653 Milbank Ins Co IA 577,691,202 444,747,296 3,000,000 0 17,712,573								
21687 Mid Century Ins Co CA 3,765,866,595 2,779,425,608 4,800,000 0 986,440,987 23434 Middlesex Ins Co WI 673,093,498 422,042,474 4,200,000 0 251,051,024 14532 Middlesex Mut Assur Co CT 253,619,276 169,477,501 0 0 84,141,775 20451 Midstates Reins Corp IL 86,576,308 53,388,305 800,000 200,000 33,188,015 27138 Midvale Ind Co IL 13,128,798 668,519 3,500,000 0 12,460,279 23612 Midwest Employers Cas Co DE 124,041,549 24,699,215 3,531,000 0 99,342,334 23515 Midwestern Ind Co NH 27,104,390 42,377 3,500,000 0 27,062,013 41653 Milbank Ins Co IA 577,691,202 444,747,296 3,000,000 0 132,943,906 26662 Milwaukee Cas Ins Co WI 49,728,138 32,015,565 4,000,000 0 17,712,573								
23434 Middlesex Ins Co WI 673,093,498 422,042,474 4,200,000 0 251,051,024 14532 Middlesex Mut Assur Co CT 253,619,276 169,477,501 0 0 84,141,775 20451 Midstates Reins Corp IL 86,576,308 53,388,305 800,000 200,000 33,188,015 27138 Midvale Ind Co IL 13,128,798 668,519 3,500,000 0 12,460,279 23612 Midwest Employers Cas Co DE 124,041,549 24,699,215 3,531,000 0 99,342,334 23515 Midwestern Ind Co NH 27,104,390 42,377 3,500,000 0 27,062,013 41653 Milbank Ins Co IA 577,691,202 444,747,296 3,000,000 0 132,943,906 26662 Milwaukee Cas Ins Co WI 49,728,138 32,015,565 4,000,000 0 17,712,573 42234 Minnesota Lawyers Mut Ins Co MN 161,096,547 84,259,137 0 0 76,837,410 <td></td> <td></td> <td></td> <td></td> <td></td> <td>, ,</td> <td></td> <td></td>						, ,		
14532 Middlesex Mut Assur Co CT 253,619,276 169,477,501 0 0 84,141,775 20451 Midstates Reins Corp IL 86,576,308 53,388,305 800,000 200,000 33,188,015 27138 Midvale Ind Co IL 13,128,798 668,519 3,500,000 0 12,460,279 23612 Midwest Employers Cas Co DE 124,041,549 24,699,215 3,531,000 0 99,342,334 23515 Midwestern Ind Co NH 27,104,390 42,377 3,500,000 0 27,062,013 41653 Milbank Ins Co IA 577,691,202 444,747,296 3,000,000 0 132,943,906 26662 Milwaukee Cas Ins Co WI 49,728,138 32,015,565 4,000,000 0 17,712,573 42234 Minnesota Lawyers Mut Ins Co MN 161,096,547 84,259,137 0 0 76,837,410 20362 Mitsui Sumitomo Ins Co of Amer NY 900,647,369 568,355,191 5,000,000 0 3								
20451 Midstates Reins Corp IL 86,576,308 53,388,305 800,000 200,000 33,188,015 27138 Midvale Ind Co IL 13,128,798 668,519 3,500,000 0 12,460,279 23612 Midwest Employers Cas Co DE 124,041,549 24,699,215 3,531,000 0 99,342,334 23515 Midwestern Ind Co NH 27,104,390 42,377 3,500,000 0 27,062,013 41653 Milbank Ins Co IA 577,691,202 444,747,296 3,000,000 0 132,943,906 26662 Milwaukee Cas Ins Co WI 49,728,138 32,015,565 4,000,000 0 17,712,573 42234 Minnesota Lawyers Mut Ins Co MN 161,096,547 84,259,137 0 0 76,837,410 20362 Mitsui Sumitomo Ins Co of Amer NY 900,647,369 568,355,191 5,000,000 0 332,292,178 22551 Mitsui Sumitomo Ins USA Inc NY 124,122,192 63,285,184 5,000,000 0								
27138 Midvale Ind Co IL 13,128,798 668,519 3,500,000 0 12,460,279 23612 Midwest Employers Cas Co DE 124,041,549 24,699,215 3,531,000 0 99,342,334 23515 Midwestern Ind Co NH 27,104,390 42,377 3,500,000 0 27,062,013 41653 Milbank Ins Co IA 577,691,202 444,747,296 3,000,000 0 132,943,906 26662 Milwaukee Cas Ins Co WI 49,728,138 32,015,565 4,000,000 0 17,712,573 42234 Minnesota Lawyers Mut Ins Co MN 161,096,547 84,259,137 0 0 76,837,410 20362 Mitsui Sumitomo Ins Co of Amer NY 900,647,369 568,355,191 5,000,000 0 332,292,178 22551 Mitsui Sumitomo Ins USA Inc NY 124,122,192 63,285,184 5,000,000 0 60,837,008 14613 Montgomery Mut Ins Co MA 51,089,241 1,408,813 0 0								
23612 Midwest Employers Cas Co DE 124,041,549 24,699,215 3,531,000 0 99,342,334 23515 Midwestern Ind Co NH 27,104,390 42,377 3,500,000 0 27,062,013 41653 Milbank Ins Co IA 577,691,202 444,747,296 3,000,000 0 132,943,906 26662 Milwaukee Cas Ins Co WI 49,728,138 32,015,565 4,000,000 0 17,712,573 42234 Minnesota Lawyers Mut Ins Co MN 161,096,547 84,259,137 0 0 76,837,410 20362 Mitsui Sumitomo Ins Co of Amer NY 900,647,369 568,355,191 5,000,000 0 332,292,178 22551 Mitsui Sumitomo Ins USA Inc NY 124,122,192 63,285,184 5,000,000 0 60,837,008 14613 Montgomery Mut Ins Co MA 51,089,241 1,408,813 0 0 49,680,428			IL					
41653 Milbank Ins Co IA 577,691,202 444,747,296 3,000,000 0 132,943,906 26662 Milwaukee Cas Ins Co WI 49,728,138 32,015,565 4,000,000 0 17,712,573 42234 Minnesota Lawyers Mut Ins Co MN 161,096,547 84,259,137 0 0 76,837,410 20362 Mitsui Sumitomo Ins Co of Amer NY 900,647,369 568,355,191 5,000,000 0 332,292,178 22551 Mitsui Sumitomo Ins USA Inc NY 124,122,192 63,285,184 5,000,000 0 60,837,008 14613 Montgomery Mut Ins Co MA 51,089,241 1,408,813 0 0 49,680,428	23612	Midwest Employers Cas Co	DE	124,041,549	24,699,215	3,531,000	0	99,342,334
26662 Milwaukee Cas Ins Co WI 49,728,138 32,015,565 4,000,000 0 17,712,573 42234 Minnesota Lawyers Mut Ins Co MN 161,096,547 84,259,137 0 0 76,837,410 20362 Mitsui Sumitomo Ins Co of Amer NY 900,647,369 568,355,191 5,000,000 0 332,292,178 22551 Mitsui Sumitomo Ins USA Inc NY 124,122,192 63,285,184 5,000,000 0 60,837,008 14613 Montgomery Mut Ins Co MA 51,089,241 1,408,813 0 0 49,680,428								
42234 Minnesota Lawyers Mut Ins Co MN 161,096,547 84,259,137 0 0 76,837,410 20362 Mitsui Sumitomo Ins Co of Amer NY 900,647,369 568,355,191 5,000,000 0 332,292,178 22551 Mitsui Sumitomo Ins USA Inc NY 124,122,192 63,285,184 5,000,000 0 60,837,008 14613 Montgomery Mut Ins Co MA 51,089,241 1,408,813 0 0 49,680,428								
20362 Mitsui Sumitomo Ins Co of Amer NY 900,647,369 568,355,191 5,000,000 0 332,292,178 22551 Mitsui Sumitomo Ins USA Inc NY 124,122,192 63,285,184 5,000,000 0 60,837,008 14613 Montgomery Mut Ins Co MA 51,089,241 1,408,813 0 0 49,680,428						, ,		
22551 Mitsui Sumitomo Ins USA Inc NY 124,122,192 63,285,184 5,000,000 0 60,837,008 14613 Montgomery Mut Ins Co MA 51,089,241 1,408,813 0 0 49,680,428		ř						
14613 Montgomery Mut Ins Co MA 51,089,241 1,408,813 0 0 49,680,428								
						, ,		

Non-Domestic Property Insurers continued										
NAIC CODE	Company Name	State of DOM	Admitted Assets	Liabilities	Common Capital Stock	Preferred Capital Stock	Surplus			
16187 Mosaic Ins Co		DE	17,539,765	891,578	4,046,965	0	16,648,187			
	nmercial Mut Ins Co	OH OH	342,864,353	196,630,707	0	0	146,233,647			
14621 Motorists Mu 22012 Motors Ins Co		MI	1,373,884,308 2,458,717,875	816,476,501 1,398,802,600	5,000,000	0	557,407,808 1,059,915,275			
10227 Munich Reins		DE	16,484,839,741	11,230,033,659	8,235,771	0	5,254,806,082			
13559 Municipal As		NY	1,519,753,850	908,219,359	15,000,000	0	611,534,491			
11878 MutualAid eX	Change	KS	25,912,060	9,692,743	0	0	16,219,317			
14366 NASW RRG		DC	2,963,914	1,658,110	0	0	1,305,804			
23663 National Ame		OK	184,685,403	121,372,874	5,000,000	0	63,312,529			
	sted Living RRG Inc	DC	8,534,292	4,387,932	2,528,135	0	4,146,360			
11991 National Cas 10243 National Con	inental Ins Co	WI NY	285,389,372	155,248,382 114,775,825	5,000,000 6,429,106	0	130,140,990 47,794,492			
	ners Union Prop & Cas	WI	162,570,317 156,174,044	115,761,482	4,200,000	0	40,412,561			
	Ins Co Of Hartford	IL	121,108,518	92,689	5,000,000	0	121,015,829			
42447 National Gen		MO	39,297,682	21,807,556	2,500,000	0	17,490,126			
23728 National Gen	Ins Co	MO	58,391,769	30,469,104	2,000,000	2,500,000	27,922,665			
	eral Ins Online Inc	MO	31,280,768	20,403,173	4,000,000	0	10,877,595			
	e Ins Co RRG	CO	33,501,550	22,042,529	1,400,000	0	11,459,021			
20087 National Ind		NE	166,985,400,908	72,987,749,044	5,500,000	0	93,997,651,864			
27944 National Ins A		IN	13,362,344	1,905	0	0	13,360,439			
32620 National Inter 20052 National Liab		OH CT	1,117,627,560 2,229,863,351	832,947,856 1,262,478,267	3,000,000 5,000,000	0	284,679,704			
15474 National Llay	& Fire Ins Co	TX	215,733,840	102,710,359	5,000,000	0	967,385,084 113,023,481			
	gage Ins Corp	WI	261.907.635	38,789,337	2,530,000	0	223,118,298			
	ic Finance Guar Corp	NY	5,142,361,691	2,951,951,703	15,000,000	0	2,190,409,988			
	rity Fire & Cas Co	AL	73,639,965	41,325,956	1,500,000	0	32,314,009			
22608 National Spec	ialty Ins Co	TX	71,118,825	27,861,044	3,500,000	0	43,257,781			
21881 National Sure		IL	161,037,183	32,028,864	3,500,077	0	129,008,319			
	n Fire Ins Co Of Pitts	PA	26,135,779,925	19,455,007,575	4,478,750	0	6,680,772,350			
	ffinity Co of Amer	OH	391,357,349	378,342,381	5,000,000	0	13,014,968			
	gribusiness Ins Co	IA WI	529,070,519	460,263,057	5,689,976	0	68,807,462			
10723 Nationwide A 23760 Nationwide G		OH	153,701,631 242,488,378	93,307,740 220,069,692	3,500,000 2,500,000	0	60,393,891 22,418,686			
	is Co Of Amer	WI	493,399,329	340,631,784	3,375,000	0	152,767,545			
	lut Fire Ins Co	OH	5,733,324,440	3,174,217,590	0	0	2,559,106,850			
23787 Nationwide M		ОН	34,711,194,770	22,573,205,749	0	0	12,137,989,021			
	rop & Cas Ins Co	OH	630,839,189	577,061,867	3,000,000	0	53,777,322			
25240 NAU Country		MN	1,321,064,169	1,076,387,808	3,000,000	0	244,676,361			
42307 Navigators In		NY	2,454,029,605	1,560,083,638	5,000,000	0	893,945,967			
15865 NCMIC Ins C		IA	654,904,780	402,844,072	5,000,000	0	252,060,708			
24171 Netherlands I 21830 New England		NH CT	91,795,527 37,657,885	6,819,835 3,380,093	3,600,000 7,200,000	0	84,975,692			
21830 New England 23841 New Hampsh		IL	314,086,472	147,972,163	5,325,065	0	34,277,792 166,114,309			
12130 New South In		NC	60,345,048	53,454,563	3,000,000	0	6,890,485			
	arine & Gen Ins Co	NY	1,062,939,183	710,297,431	8,827,889	0	352,641,752			
14788 NGM Ins Co		FL	2,314,400,775	1,346,179,032	5,250,000	0	968,221,743			
33200 Norcal Mut Ir		CA	1,359,345,436	717,210,017	0	0	642,135,419			
31470 Norguard Ins		PA	482,712,339	320,321,927	5,250,000	0	162,390,412			
29700 North Amer E		NH	141,450,009	105,731,792	3,500,000	0	35,718,217			
29874 North Amer S 27740 North Pointe	pecialty Ins Co	NH PA	547,290,661 89,259,264	163,069,988 63,625,217	4,800,000 3,500,000	0	384,220,673 25,634,046			
21105 North River I		NJ	945,822,334	681,067,855	4,200,000	0	264,754,479			
19372 Northern Ins		NY	36,932,515	6,572,714	9,762,500	0	30,359,801			
24031 Northland Ca		CT	110,471,579	75,062,427	3,000,000	0	35,409,151			
24015 Northland Ins	Co	CT	1,166,235,049	627,294,687	3,500,000	0	538,940,363			
13045 Northstone In	s Co	PA	52,327,030	41,295,349	1,200,000	0	11,031,681			
42552 Nova Cas Co		NY	99,107,769	7,363,045	4,200,000	0	91,744,724			
39608 Nutmeg Ins C		CT	448,063,414	167,865,993	4,200,000	0	280,197,422			
34630 Oak River Ins 31208 Oakwood Ins		NE TN	571,063,370	379,156,554	3,000,000	0	191,906,816 29,032,580			
14190 OBI Natl Ins		PA	71,215,274 13,060,195	42,182,693 25,786	3,163,338 4,500,000	0	13,034,409			
	re & Cas Co Of NC	NC NC	517,974,786	355,114,176	2,600,000	5,000,000	162,860,610			
23680 Odyssey Rein		CT	7,577,353,738	4,328,689,314	6,982,500	0	3,248,664,424			
35602 Ohio Ins Co		ОН	102,399,353	53,818,132	3,591,990	0	48,581,221			
24074 Ohio Cas Ins		NH	5,408,162,296	3,878,379,246	4,500,000	0	1,529,783,050			
24104 Ohio Farmers	Ins Co	OH	2,595,105,375	692,655,841	0	0	1,902,449,534			

Course	No	n-Domes	tic Property Ins	surers continue	d		
20052 Ohio Security Inc Co	 Company Name	of		Liabilities	Capital	Capital	Surplus
17558 Old Guard Ins Co			, ,				
24147 Old Republic Ins Corp			, ,				, ,
24147							
39424 Old Republic Surety Co							
39090					, ,		
3990	1 7		, ,		, ,		
Domain Ins Co			, ,				
2021							
15385							
30175					, ,		
Pacific Ind Co						0	10,237,052
Pacific Specialty Ins Co						-	
10222 PACO Assur Co Inc							
1835 Partner Reiner Co OT The US							
1835 PartmerRe Amer Ins Co			, ,				
			, , ,				
18139 Peak Prop. & Cas Ins Corp			, ,		, ,		
1833 Pecrless Ind Ins Co					,,		
24198 Pecriess Ins Co							
1998							, ,
14982 Penn Millers Ins Co							
14982 Penn Millers Ins Co							
21962 Pennsylvania Ins Co			, ,	, ,	, ,		
12262 Pennsylvania Manufacturers Assoc Ins PA 83.4044,074 567,974,963 6.116,300 0 266,069,111	Pennsylvania Ins Co			12,597,954	6,300,000	0	
141242 Pennsylvania Manufacturers Ind Co	·						
14990 Pennsylvania Natl Mut Cas Ins Co	·						
37648	 ·						
13714 Pharmaciss Mut Ins Co	,						
B058							
25623	Philadelphia Ind Ins Co				3,599,950	0	
26794 Plans Liab Ins Co	1 1						
10817 Plateau Cas Ins Co				, , ,	, ,		
10357 Platinum Underwriters Reins Inc MD 1,564,653,416 1,033,285,200 5,000,000 0 531,368,216 18619 Platte River Ins Co NE 124,541,152 83,001,429 4,800,000 0 41,539,723 10287 Plaza Ins Co IA 64,793,434 38,520,932 4,500,000 0 26,272,502 10287 PMI Ins Co AZ 96,605,367 31,220,909 2,500,000 0 65,384,458 27251 PMI Mortgage Ins Co AZ 1,315,351,236 2,762,349,582 3,000,000 0 -1,446,998,346 14460 Podiatry Ins Co Of Amer IL 318,805,653 190,082,787 5,000,000 0 128,722,866 1460 Preferred Professional Ins Co PA 996,841,152 731,911,588 8,500,000 0 264,929,564 36234 Preferred Professional Ins Co NE 311,384,981 160,693,835 5,000,000 0 150,691,145 15866 Preserver Ins Co NI 140,075,777 129,998,620 4,850,000 0 160,771,157 42226 Princeton Ins Co NI 665,023,950 204,339,656 4,200,000 0 460,684,294 4226 Princeton Ins Co NI 665,023,950 204,339,656 4,200,000 0 68,680,639 38954 ProAssurance Cas Co MI 1,274,129,972 740,059,136 3,188,145 0 534,070,836 33391 ProAssurance Cas Co MI 1,274,129,972 740,059,136 3,188,145 0 534,070,836 33391 Procentury Ins Co MI 199,246,253 150,536,772 3,601,000 0 48,709,481 34312 Producers Agriculture Ins Co IA 21,284,686 12,143,618 3,000,000 0 55,983,540 11127 Professionals Direct Ins Co MI 122,417,903 73,581 11,231,581 0 22,344,332 11,231,581 0 22,344,332 11,231,581 0 22,344,332 11,231,581 0 22,344,332 11,231,581 0 22,344,332 11,231,581 0 22,344,332 11,231,581 0 22,344,332 11,231,581 0 22,344,332 11,231,581 0 22,344,332 11,231,581 0 22,344,332 11,231,581 0 22,344,332 11,231,581 0 22,344,332 11,231,581 0 22,344,332 11,231,581 0 22,344,332 11,231,581 0 22,344,332 11,231,581 0 22,344,332 11,231,581 0 22,344,332 11,231,581 0 22,344,332 11,231,581 0 22,344,3				, ,	, ,		
Plate River Ins Co				, ,			, ,
10945 Plaza Ins Co							
27251 PMI Mortgage Ins Co AZ 1,315,351,236 2,762,349,582 3,000,000 0 -1,446,998,346 14460 Podiatry Ins Co Of Amer IL 318,805,653 190,082,787 5,000,000 0 128,722,866 37257 Praetorian Ins Co PA 996,841,152 731,911,588 8,500,000 0 264,929,564 36234 Preferred Professional Ins Co NE 311,384,981 160,693,835 5,000,000 0 150,691,145 15586 Preserver Ins Co NJ 140,075,777 129,998,620 4,850,000 0 10,077,157 42226 Princeton Ins Co NJ 665,023,950 204,339,656 4,200,000 0 460,684,294 4273 Privilege Underwriters Recp Exch FL 219,951,543 151,270,905 0 0 68,680,639 38954 ProAssurance Cas Co MI 1,274,129,972 740,059,136 3,188,145 0 534,070,836 33391 ProAssurance Ind Co Inc AL 1,539,315,245 872,064,963 8,846,							
14460 Podiatry Ins Co Of Amer IL 318,805,653 190,082,787 5,000,000 0 128,722,866 37257 Praetorian Ins Co					, ,		, ,
37257 Praetorian Ins Co PA 996,841,152 731,911,588 8,500,000 0 264,929,564 36234 Preferred Professional Ins Co NE 311,384,981 160,693,835 5,000,000 0 150,691,145 15586 Preserver Ins Co NJ 140,075,777 129,998,620 4,850,000 0 10,077,157 42226 Princeton Ins Co NJ 665,023,950 204,339,656 4,200,000 0 460,684,294 12873 Privilege Underwriters Recp Exch FL 219,951,543 151,270,905 0 0 68,680,639 38954 ProAssurance Cas Co MI 1,274,129,972 740,059,136 3,188,145 0 534,070,836 33391 ProAssurance Ind Co Inc AL 1,539,315,245 872,064,963 8,846,429 0 667,250,282 21903 Procentury Ins Co MI 199,246,253 150,536,772 3,601,000 0 48,709,481 34312 Proflessional Solutions Ins Co IA 21,284,686 12,143,618 3,000,000<	5 5						
Referred Professional Ins Co	, , , , , , , , , , , , , , , , , , ,						
15586 Preserver Ins Co							
42226 Princeton Ins Co NJ 665,023,950 204,339,656 4,200,000 0 460,684,294 12873 Privilege Underwriters Recp Exch FL 219,951,543 151,270,905 0 0 68,680,639 38954 ProAssurance Cas Co MI 1,274,129,972 740,059,136 3,188,145 0 534,070,836 33391 ProAssurance Ind Co Inc AL 1,539,315,245 872,064,963 8,846,429 0 667,250,282 21903 Procentury Ins Co MI 199,246,253 150,536,772 3,601,000 0 48,709,481 34312 Producers Agriculture Ins Co TX 302,171,503 246,187,963 3,000,000 0 55,983,540 11127 Professional Solutions Ins Co IA 21,284,686 12,143,618 3,000,000 0 9,141,068 29017 Professionals Direct Ins Co MI 22,417,903 73,581 11,231,581 0 22,344,322 11851 Progressive Advanced Ins Co OH 355,261,366 208,085,618 <td< td=""><td></td><td></td><td></td><td></td><td>, ,</td><td></td><td></td></td<>					, ,		
Privilege Underwriters Recp Exch FL 219,951,543 151,270,905 0 0 68,680,639 38954 ProAssurance Cas Co MI 1,274,129,972 740,059,136 3,188,145 0 534,070,836 33391 ProAssurance Ind Co Inc AL 1,539,315,245 872,064,963 8,846,429 0 667,250,282 21903 Procentury Ins Co MI 199,246,253 150,536,772 3,601,000 0 48,709,481 34312 Producers Agriculture Ins Co TX 302,171,503 246,187,963 3,000,000 0 55,983,540 11127 Professional Solutions Ins Co IA 21,284,686 12,143,618 3,000,000 0 9,141,068 29017 Professionals Advocate Ins Co MD 129,545,087 28,755,694 4,379,000 0 100,789,393 25585 Professionals Direct Ins Co MI 22,417,903 73,581 11,231,581 0 22,344,322 11851 Progressive Advanced Ins Co OH 355,261,366 208,085,618 3,000,000 0 147,175,748 24260 Progressive Cas Ins Co OH 6,061,656,758 4,450,278,978 3,000,000 0 1,611,377,780 44288 Progressive Choice Ins Co OH 11,154,208 4,522,099 2,650,000 0 6,632,109 42994 Progressive Classic Ins Co OH 8,068,034 45,468 3,000,000 0 98,009,507 12879 Progressive Commercial Cas Co OH 5,180,160,669 3,608,709,705 3,000,480 0 1,571,450,964 24279 Progressive Max Ins Co OH 384,311,350 261,419,045 3,604,824 0 122,892,305 122,892,305							
33391 ProAssurance Ind Co Inc AL 1,539,315,245 872,064,963 8,846,429 0 667,250,282 21903 Procentury Ins Co MI 199,246,253 150,536,772 3,601,000 0 48,709,481 34312 Producers Agriculture Ins Co TX 302,171,503 246,187,963 3,000,000 0 55,983,540 11127 Professional Solutions Ins Co IA 21,284,686 12,143,618 3,000,000 0 9,141,068 29017 Professionals Advocate Ins Co MD 129,545,087 28,755,694 4,379,000 0 100,789,393 25585 Professionals Direct Ins Co MI 22,417,903 73,581 11,231,581 0 22,344,322 11851 Progressive Advanced Ins Co OH 355,261,366 208,085,618 3,000,000 0 147,175,748 24260 Progressive Cas Ins Co OH 6,061,656,758 4,450,278,978 3,000,000 0 1,611,377,780 44288 Progressive Choice Ins Co OH 11,154,208 4,522,09			219,951,543	151,270,905	-		
21903 Procentury Ins Co MI 199,246,253 150,536,772 3,601,000 0 48,709,481 34312 Producers Agriculture Ins Co TX 302,171,503 246,187,963 3,000,000 0 55,983,540 11127 Professional Solutions Ins Co IA 21,284,686 12,143,618 3,000,000 0 9,141,068 29017 Professionals Advocate Ins Co MD 129,545,087 28,755,694 4,379,000 0 100,789,393 25585 Professionals Direct Ins Co MI 22,417,903 73,581 11,231,581 0 22,344,322 11851 Progressive Advanced Ins Co OH 355,261,366 208,085,618 3,000,000 0 147,175,748 24260 Progressive Cas Ins Co OH 6,061,656,758 4,450,278,978 3,000,000 0 1,611,377,780 44288 Progressive Choice Ins Co OH 11,154,208 4,522,099 2,650,000 0 6,632,109 42994 Progressive Classic Ins Co WI 334,832,098 236,822,591							
34312 Producers Agriculture Ins Co TX 302,171,503 246,187,963 3,000,000 0 55,983,540 11127 Professional Solutions Ins Co IA 21,284,686 12,143,618 3,000,000 0 9,141,068 29017 Professionals Advocate Ins Co MD 129,545,087 28,755,694 4,379,000 0 100,789,393 25585 Professionals Direct Ins Co MI 22,417,903 73,581 11,231,581 0 22,344,322 11851 Progressive Advanced Ins Co OH 355,261,366 208,085,618 3,000,000 0 147,175,748 24260 Progressive Cas Ins Co OH 6,061,656,758 4,450,278,978 3,000,000 0 1,611,377,780 44288 Progressive Choice Ins Co OH 11,154,208 4,522,099 2,650,000 0 6,632,109 42994 Progressive Classic Ins Co WI 334,832,098 236,822,591 3,008,000 0 98,009,507 12879 Progressive Direct Ins Co OH 8,068,034 45,46							
11127 Professional Solutions Ins Co IA 21,284,686 12,143,618 3,000,000 0 9,141,068 29017 Professionals Advocate Ins Co MD 129,545,087 28,755,694 4,379,000 0 100,789,393 25585 Professionals Direct Ins Co MI 22,417,903 73,581 11,231,581 0 22,344,322 11851 Progressive Advanced Ins Co OH 355,261,366 208,085,618 3,000,000 0 147,175,748 24260 Progressive Cas Ins Co OH 6,061,656,758 4,450,278,978 3,000,000 0 1,611,377,780 44288 Progressive Choice Ins Co OH 11,154,208 4,522,099 2,650,000 0 6,632,109 42994 Progressive Classic Ins Co WI 334,832,098 236,822,591 3,008,000 0 98,009,507 12879 Progressive Commercial Cas Co OH 8,068,034 45,468 3,000,000 0 8,022,566 16322 Progressive Direct Ins Co OH 5,180,160,669 3,608,70							
29017 Professionals Advocate Ins Co MD 129,545,087 28,755,694 4,379,000 0 100,789,393 25585 Professionals Direct Ins Co MI 22,417,903 73,581 11,231,581 0 22,344,322 11851 Progressive Advanced Ins Co OH 355,261,366 208,085,618 3,000,000 0 147,175,748 24260 Progressive Cas Ins Co OH 6,061,656,758 4,450,278,978 3,000,000 0 1,611,377,780 44288 Progressive Choice Ins Co OH 11,154,208 4,522,099 2,650,000 0 6,632,109 42994 Progressive Classic Ins Co WI 334,832,098 236,822,591 3,008,000 0 98,009,507 12879 Progressive Commercial Cas Co OH 8,068,034 45,468 3,000,000 0 8,022,566 16322 Progressive Direct Ins Co OH 5,180,160,669 3,608,709,705 3,004,480 0 1,571,450,964 24279 Progressive Max Ins Co OH 384,311,350 261,419	č		, ,				
25585 Professionals Direct Ins Co MI 22,417,903 73,581 11,231,581 0 22,344,322 11851 Progressive Advanced Ins Co OH 355,261,366 208,085,618 3,000,000 0 147,175,748 24260 Progressive Cas Ins Co OH 6,061,656,758 4,450,278,978 3,000,000 0 1,611,377,780 44288 Progressive Choice Ins Co OH 11,154,208 4,522,099 2,650,000 0 6,632,109 42994 Progressive Classic Ins Co WI 334,832,098 236,822,591 3,008,000 0 98,009,507 12879 Progressive Commercial Cas Co OH 8,068,034 45,468 3,000,000 0 8,022,566 16322 Progressive Direct Ins Co OH 5,180,160,669 3,608,709,705 3,004,480 0 1,571,450,964 24279 Progressive Max Ins Co OH 384,311,350 261,419,045 3,604,824 0 122,892,305							
24260 Progressive Cas Ins Co OH 6,061,656,758 4,450,278,978 3,000,000 0 1,611,377,780 44288 Progressive Choice Ins Co OH 11,154,208 4,522,099 2,650,000 0 6,632,109 42994 Progressive Classic Ins Co WI 334,832,098 236,822,591 3,008,000 0 98,009,507 12879 Progressive Commercial Cas Co OH 8,068,034 45,468 3,000,000 0 8,022,566 16322 Progressive Direct Ins Co OH 5,180,160,669 3,608,709,705 3,000,480 0 1,571,450,964 24279 Progressive Max Ins Co OH 384,311,350 261,419,045 3,604,824 0 122,892,305	Professionals Direct Ins Co			73,581			
44288 Progressive Choice Ins Co OH 11,154,208 4,522,099 2,650,000 0 6,632,109 42994 Progressive Classic Ins Co WI 334,832,098 236,822,591 3,008,000 0 98,009,507 12879 Progressive Commercial Cas Co OH 8,068,034 45,468 3,000,000 0 8,022,566 16322 Progressive Direct Ins Co OH 5,180,160,669 3,608,709,705 3,000,480 0 1,571,450,964 24279 Progressive Max Ins Co OH 384,311,350 261,419,045 3,604,824 0 122,892,305	Ţ.				, ,		
42994 Progressive Classic Ins Co WI 334,832,098 236,822,591 3,008,000 0 98,009,507 12879 Progressive Commercial Cas Co OH 8,068,034 45,468 3,000,000 0 8,022,566 16322 Progressive Direct Ins Co OH 5,180,160,669 3,608,709,705 3,000,480 0 1,571,450,964 24279 Progressive Max Ins Co OH 384,311,350 261,419,045 3,604,824 0 122,892,305	ŭ						
12879 Progressive Commercial Cas Co OH 8,068,034 45,468 3,000,000 0 8,022,566 16322 Progressive Direct Ins Co OH 5,180,160,669 3,608,709,705 3,000,480 0 1,571,450,964 24279 Progressive Max Ins Co OH 384,311,350 261,419,045 3,604,824 0 122,892,305	ŭ				, ,		
16322 Progressive Direct Ins Co OH 5,180,160,669 3,608,709,705 3,000,480 0 1,571,450,964 24279 Progressive Max Ins Co OH 384,311,350 261,419,045 3,604,824 0 122,892,305	C						
24279 Progressive Max Ins Co OH 384,311,350 261,419,045 3,604,824 0 122,892,305	č						
	ŭ						
	ŭ						

144095		No	n-Domes	tic Property Ins	surers continue	ed .		
144095 Progressive Platform Ins Co		Company Name	of		Liabilities	Capital	Capital	Surplus
197834 Progressive Perciard Ins Co		č		, , ,	, ,	/ /		387,592,923
32786 Progressive Specially Ins Co		8						39,727,402
1940 Property & Cas Ins Co Of Hartford IN 229,082,005 121,723,880 4,200,000 0 107,958.1		č						
10638 Proselect Ins Co								107,958,125
138,812,539 Providence Washington Ins Co	10638		MA	95,484,266	69,901,257		0	25,583,009
15059						. , ,		397,390,737
29807 PXRR Reins Co								36,208,150
39217 QBE Ins Corp								
10219 QBE Reins Corp								681,244,584
\$6250 Radian Asset Assur Inc					349,280,869	30,000,000		826,835,687
33790 Radian Guar Inc		~						18,990,374
30872 Radian Mortgage Assur Inc								
38512 Rampart Ins Co								17,470,787
24449 Regent Ins Co		C C		, ,	,			10,984,406
43753 Republic Ind Co of CA						4,000,000	0	30,505,787
28452 Republic Mortgage Ins Co								503,628,782
S2174 Republic Mortgage Ins Co Of FL FL 26.394,552 18.391,580 2.533,346 0 8.002,9 31275 Republic Mortgage Ins Of NC NC 216,138,476 201,503,579 2.500,000 0 14,634,8 43044 Response Ins Co AZ 306,370,490 150,535,062 3.300,000 0 155,835,4 43044 Response Ins Co IL 26,888,433 3,471,469 5.000,000 0 23,416,9 26050 Response Worldwide Ins Co IL 10,615,410 58,550 3.000,000 0 10,256,8 34509 Rider Ins Co NJ 46,908,017 33,550,350 2.550,000 0 13,337,6 36684 Riverport Ins Co IA 111,994,407 73,538,915 3.500,000 0 33,455,1 32860 RLI Ins Co IL 44,159,474 462,208 42,200,000 0 43,697,1 3056 RLI Ins Co IL 1,706,981,908 857,685,062 10,000,375 0 849,296,8 35505 Rockwood Cas Ins Co PA 237,323,761 157,491,895 3.845,000 0 79,831,8 3939 Rural Comm Ins Co MN 3,758,240,333 3,139,754,097 3,000,000 0 14,661,38,4 39039 Rural Comm Ins Co MN 3,758,240,333 3,139,754,097 3,000,000 0 14,661,38,4 39134 Rural Trust Ins Co TX 12,772,116 1,342,882 2,500,000 0 11,429,2 23132 RVI Amer Ins Co TX 12,772,116 1,342,882 2,500,000 0 10,256,3444 4,800,000 0 14,497,2 24740 Safeco Ins Co Of Amer NH 4,233,251,417 2,954,334,281 5,000,000 0 14,797,0 24749 Safeco Ins Co Of Amer NH 4,233,251,417 2,954,334,281 5,000,000 0 14,797,0 11,215 Safeco Ins Co Of Ins In 14,823,015 2,596 9 3,300,000 0 14,354,4 11123 Safety First Ins Co IL 446,113,529 147,309,494 3,000,000 0 278,804,1 1251 Safetway Ins Co IL 446,113,529 147,309,494 3,000,000 0 14,464,0 15105 Safety Natl Cas Corp MO 4,985,126,645 3,617,497,180 5,000,000 0 278,804,000 0 37,232,1 15563 Saengript Ins Co IL 446,113,807 358,23,550 3,000,000 0 14,466,000 0 3,235,1 15563 Saengript Ins Co IL 446,113,807 358,251,809 3,000,000 0 0 3,235,1 15563 Saengript Ins		1		, ,	, ,	/ /		34,564,989
31275 Republic Mortgage Ins Of NC								
30089 Repwest Ins Co								, ,
43044 Response Ins Co								155,835,428
34509 Rider Ins Co	43044		IL			5,000,000	0	23,416,964
36684 Riverport Ins Co								10,556,850
RLI Ind Co				, ,	, ,			13,357,668
13056 RLI Ins Co								
35505 Rockwood Cas Ins Co						/ /		
RSUI Ind Co								79,831,866
TX		RSUI Ind Co	NH		1,820,655,444		0	1,466,138,444
23132 RVI Amer Ins Co						/ /		618,486,236
24740 Safeco Ins Co Of Amer NH 4,233,251,417 2,954,334,281 5,000,000 0 1,278,917,1 11215 Safeco Ins Co Of IN IN 14,823,015 25,969 3,300,000 0 14,797,0 24759 Safeco Natl Ins Co NH 16,492,945 2,138,533 2,500,000 0 14,354,4 11123 Safety First Ins Co IL 18,167,064 3,523,050 3,000,000 0 14,644,0 15105 Safety Natl Cas Corp MO 4,985,126,645 3,617,497,180 5,000,000 25,000,000 1,367,629,4 12521 Safeway Ins Co IL 446,113,529 147,309,494 3,000,000 0 29,804,0 40460 Sagamore Ins Co IN 156,080,634 31,419,822 7,500,000 0 124,660,8 38300 Samsung Fire & Marine Ins Co Ltd NY 213,638,597 158,421,894 0 0 55,216,7 21911 San Francisco Reins Co CA 98,434,952 23,958,228 3,921,500 0 <								11,429,234
11215				, ,	, ,	/ /		
24759 Safeco Natl Ins Co NH 16,492,945 2,138,533 2,500,000 0 14,354,4 11123 Safety First Ins Co IL 18,167,064 3,523,050 3,000,000 0 14,644,0 15105 Safety Natl Cas Corp MO 4,985,126,645 3,617,497,180 5,000,000 25,000,000 1,367,629,4 12521 Safeway Ins Co IL 446,113,529 147,309,494 3,000,000 0 298,804,0 40460 Sagamore Ins Co IN 156,080,634 31,419,822 7,500,000 0 124,660,8 38300 Samsung Fire & Marine Ins Co Ltd NY 213,638,597 158,421,894 0 0 55,216,7 21911 San Francisco Reins Co CA 98,434,952 23,958,228 3,921,500 0 74,476,7 30058 Scor Reins Co NY 2,269,577,653 1,565,315,459 5,000,000 0 704,262,1 15580 Scottsdale Ind Co OH 72,124,114 34,891,975 3,000,000 0 372,								14.797.046
15105 Safety Natl Cas Corp MO 4,985,126,645 3,617,497,180 5,000,000 25,000,000 1,367,629,44 12521 Safeway Ins Co IL 446,113,529 147,309,494 3,000,000 0 298,804,0 40460 Sagamore Ins Co IN 156,080,634 31,419,822 7,500,000 0 124,660,8 38300 Samsung Fire & Marine Ins Co Ltd NY 213,638,597 158,421,894 0 0 0 55,216,7 21911 San Francisco Reins Co CA 98,434,952 23,958,228 3,921,500 0 74,476,7 30058 Scor Reins Co NY 2,269,577,653 1,565,315,459 5,000,000 0 704,262,1 15580 Scottsdale Ind Co OH 72,124,114 34,891,975 3,000,000 0 37,232,1 15563 SeaBright Ins Co IL 463,113,807 358,281,091 3,500,000 0 104,832,7 37923 Seaworthy Ins Co MD 90,665,281 37,169,309 3,000,000 0 53,495,9 10054 Securian Cas Co MN 193,267,327 90,674,813 3,000,000 0 102,592,5 19879 Security Natl Ins Co DE 701,461,675 577,888,985 4,000,000 0 73,553,9 12572 Selective Ins Co Of Amer NJ 2,044,614,803 1,551,646,868 4,400,000 0 492,967,9 10054 Selective Ins Co Of Amer NJ 2,044,614,803 1,551,646,868 4,400,000 0 492,967,9 12572 Selective Ins Co Of Amer NJ 2,044,614,803 1,551,646,868 4,400,000 0 492,967,9 12572 Selective Ins Co Of Amer NJ 2,044,614,803 1,551,646,868 4,400,000 0 492,967,9 12572 Selective Ins Co Of Amer NJ 2,044,614,803 1,551,646,868 4,400,000 0 492,967,9 12572 Selective Ins Co Of Amer NJ 2,044,614,803 1,551,646,868 4,400,000 0 492,967,9 12572 Selective Ins Co Of Amer NJ 2,044,614,803 1,551,646,868 4,400,000 0 492,967,9 12572 Selective Ins Co Of Amer NJ 2,044,614,803 1,551,646,868 4,400,000 0 492,967,9 12572 Selective Ins Co Of Amer NJ 2,044,614,803 1,551,646,868 4,400,000 0 492,967,9 12572 Selective Ins Co Of Amer NJ 2,044,614,803 1,551,646,868 4,400,000 0 492,967,9								14,354,412
12521 Safeway Ins Co		, and the second						14,644,014
40460 Sagamore Ins Co IN 156,080,634 31,419,822 7,500,000 0 124,660,8 38300 Samsung Fire & Marine Ins Co Ltd NY 213,638,597 158,421,894 0 0 55,216,7 21911 San Francisco Reins Co CA 98,434,952 23,958,228 3,921,500 0 74,476,7 30058 Scor Reins Co NY 2,269,577,653 1,565,315,459 5,000,000 0 704,262,1 15580 Scottsdale Ind Co OH 72,124,114 34,891,975 3,000,000 0 37,232,1 15563 SeaBright Ins Co IL 463,113,807 358,281,091 3,500,000 0 104,832,7 37923 Seaworthy Ins Co MD 90,665,281 37,169,309 3,000,000 0 53,495,9 10054 Securian Cas Co MN 193,267,327 90,674,813 3,000,000 0 102,592,5 19879 Security Natl Ins Co DE 701,461,675 577,888,985 4,000,000 0 123,572,6 <		, ,		, , ,			-,,	1,367,629,465
38300 Samsung Fire & Marine Ins Co Ltd NY 213,638,597 158,421,894 0 0 55,216,70 21911 San Francisco Reins Co CA 98,434,952 23,958,228 3,921,500 0 74,476,70 30058 Scor Reins Co NY 2,269,577,653 1,565,315,459 5,000,000 0 704,262,10 15580 Scottsdale Ind Co OH 72,124,114 34,891,975 3,000,000 0 37,232,10 15563 SeaBright Ins Co IL 463,113,807 358,281,091 3,500,000 0 104,832,70 37923 Seaworthy Ins Co MD 90,665,281 37,169,309 3,000,000 0 53,495,90 10054 Securian Cas Co MN 193,267,327 90,674,813 3,000,000 0 102,592,50 19879 Security Natl Ins Co DE 701,461,675 577,888,985 4,000,000 0 123,572,60 22233 Select Ins Co TX 73,783,192 229,254 3,000,000 0 492,967,9		3			, ,	/ /	-	, ,
21911 San Francisco Reins Co CA 98,434,952 23,958,228 3,921,500 0 74,476,7 30058 Scor Reins Co NY 2,269,577,653 1,565,315,459 5,000,000 0 704,262,1 15580 Scottsdale Ind Co OH 72,124,114 34,891,975 3,000,000 0 37,232,1 15563 SeaBright Ins Co IL 463,113,807 358,281,091 3,500,000 0 104,832,7 37923 Seaworthy Ins Co MD 90,665,281 37,169,309 3,000,000 0 53,495,9 10054 Securian Cas Co MN 193,267,327 90,674,813 3,000,000 0 102,592,5 19879 Security Natl Ins Co DE 701,461,675 577,888,985 4,000,000 0 123,572,6 22233 Select Ins Co TX 73,783,192 229,254 3,000,000 0 73,553,9 12572 Selective Ins Co Of Amer NJ 2,044,614,803 1,551,646,868 4,400,000 0 492,967,9 <td></td> <td></td> <td></td> <td></td> <td></td> <td>. , ,</td> <td></td> <td>55,216,703</td>						. , ,		55,216,703
30058 Scor Reins Co NY 2,269,577,653 1,565,315,459 5,000,000 0 704,262,1 15580 Scottsdale Ind Co OH 72,124,114 34,891,975 3,000,000 0 37,232,1 15563 SeaBright Ins Co IL 463,113,807 358,281,091 3,500,000 0 104,832,7 37923 Seaworthy Ins Co MD 90,665,281 37,169,309 3,000,000 0 53,495,9 10054 Securian Cas Co MN 193,267,327 90,674,813 3,000,000 0 102,592,5 19879 Security Natl Ins Co DE 701,461,675 577,888,985 4,000,000 0 123,572,6 22233 Select Ins Co TX 73,783,192 229,254 3,000,000 0 73,553,9 12572 Selective Ins Co Of Amer NJ 2,044,614,803 1,551,646,868 4,400,000 0 492,967,9		8						74,476,724
15563 SeaBright Ins Co IL 463,113,807 358,281,091 3,500,000 0 104,832,7 37923 Seaworthy Ins Co MD 90,665,281 37,169,309 3,000,000 0 53,495,9 10054 Securian Cas Co MN 193,267,327 90,674,813 3,000,000 0 102,592,5 19879 Security Natl Ins Co DE 701,461,675 577,888,985 4,000,000 0 123,572,6 22233 Select Ins Co TX 73,783,192 229,254 3,000,000 0 73,553,9 12572 Selective Ins Co Of Amer NJ 2,044,614,803 1,551,646,868 4,400,000 0 492,967,9			NY				0	704,262,194
37923 Seaworthy Ins Co MD 90,665,281 37,169,309 3,000,000 0 53,495,9 10054 Securian Cas Co MN 193,267,327 90,674,813 3,000,000 0 102,592,5 19879 Security Natl Ins Co DE 701,461,675 577,888,985 4,000,000 0 123,572,6 22233 Select Ins Co TX 73,783,192 229,254 3,000,000 0 73,553,9 12572 Selective Ins Co Of Amer NJ 2,044,614,803 1,551,646,868 4,400,000 0 492,967,9					, ,			37,232,139
10054 Securian Cas Co MN 193,267,327 90,674,813 3,000,000 0 102,592,5 19879 Security Natl Ins Co DE 701,461,675 577,888,985 4,000,000 0 123,572,6 22233 Select Ins Co TX 73,783,192 229,254 3,000,000 0 73,553,9 12572 Selective Ins Co Of Amer NJ 2,044,614,803 1,551,646,868 4,400,000 0 492,967,9		č						104,832,716
19879 Security Natl Ins Co DE 701,461,675 577,888,985 4,000,000 0 123,572,6 22233 Select Ins Co TX 73,783,192 229,254 3,000,000 0 73,553,9 12572 Selective Ins Co Of Amer NJ 2,044,614,803 1,551,646,868 4,400,000 0 492,967,9		,						102,592,514
22233 Select Ins Co TX 73,783,192 229,254 3,000,000 0 73,553,9 12572 Selective Ins Co Of Amer NJ 2,044,614,803 1,551,646,868 4,400,000 0 492,967,9								123,572,690
		·						73,553,938
1 10250 Salastiva Inc Co Of SC IN 564 220 505 440 222 574 5 000 000 0 115 10 5 0			NJ	, , ,		/ /		492,967,935
	19259	Selective Ins Co Of SC	IN	564,330,505	449,223,674	5,000,000	0	115,106,831
								84,922,660 134,146,796
								152,804,436
								71,447,536
24988 Sentry Ins A Mut Co WI 6,981,318,965 2,816,902,887 0 0 4,164,416,0			WI					4,164,416,078
21180 Sentry Select Ins Co WI 658,607,814 423,480,932 5,000,000 0 235,126,8		Sentry Select Ins Co				, ,		235,126,882
								79,474,099
						, ,		34,672,796
								1,682,712,553 620,587,727
						/ /		598,276,337
19216 Southern Ins Co TX 44,666,846 14,006,928 2,500,000 0 30,659,9			TX			2,500,000		30,659,918
26867 Southern Ins Co Of VA VA 132,755,140 72,693,695 4,230,000 0 60,061,4	26867	Southern Ins Co Of VA	VA		72,693,695	4,230,000	0	60,061,445

National Company Name		Non-Domestic Property Insurers continued										
1870 Southern States in Exch VA 42,999,990 22,659,985 0 0 17,250,000 17,250,0		Company Name	of		Liabilities	Capital	Capital	Surplus				
1294												
2016 3 Sports Ins Co						-						
142077 Spirit Commercial Auto RRG Inc												
24775 S. Paul Fire & Marine Ins Co		1 1										
St. Paul Mercury Ins Co												
19224 St Paul Protective Ins Co												
19970 Standard Fire Ins Co												
1996 Standard Guar Ins Co												
18023 Sar Ins Co												
Size State Auton Prop. & Cas Ins Co												
Section Sect												
25143 State Farm Fire & Cas Co												
Section						-						
Section												
12831 State Natl Ins Co Inc												
Sillware Ins Co												
10340 Stonington Ibs Co					, ,		0	, ,				
40436 Stratford Ins. Co												
10130 SU Ins Co												
1909 Sun Surety Ins Co												
19916 Suretec Ins Co												
24047 Surety Bonding Co Of Amer SD 8,261,232 50,973 2,500,000 0 8,210,259					, ,							
25364 Swiss Reins Amer Corp NY 13,109,146,296 8,849,312,014 10,432,000 0 4,259,834,282 23311 Syncora Guar Inc NY 1,219,531,018 363,534,945 15,000,000 200,000,000,000 855,960,076 2866 THE Ins CO I.L 340,467,638 190,613,925 3,000,000 0 149,853,713 22683 Teachers Ins CO II.L 340,467,638 190,613,925 3,000,000 0 479,436,520 24376 Technology Ins Co Inc NH 1,502,380,648 1,002,341,128 4,500,000 0 479,436,520 24376 Technology Ins Co Inc NH 1,502,380,648 1,002,341,128 0 0 0 479,436,520 24380 The Errafirma RRG I.LC VT 5,527,890 938,754 0 0 0 478,816,531 23280 The Cincinnati Ind Co OH 123,020,536 37,441,282 3,600,000 0 85,579,254 23280 The Cincinnati Ind Co OH 123,020,536 37,441,282 3,600,000 0 63,156,579 25544 Tif Gins Co CA 2,059,933,559 1,400,800 0 5,152,584 23281 Titla Ind Co TX 250,913,009 78,954,872 4,319,951 0 171,988,048 23281 Titla Ind Co TX 250,913,009 78,954,872 4,319,951 0 171,988,137 23291 TNUS Ins Co NY 1,349,243,923 851,924,554 5,000,100 0 497,319,369 25529 Tokio Marine Amer Ins Co NY 1,349,243,923 851,924,554 5,000,100 0 497,319,369 25296 Toxio Natl Ins Co DE 180,238,671 103,097,832 4,200,000 0 77,185,839 24300 Tower Ins Co Of NY NY 480,507,426 346,531,618 3,705,214 0 133,975,808 241238 Tans Pacific Ins Co NY 480,507,426 346,531,618 3,705,214 0 133,975,808 241238 Tans Pacific Ins Co NY 480,507,426 346,531,618 3,705,214 0 133,975,808 241239 Toyota Motor Ins Co IA 452,976,245 241,613,350 3,000,000 0 70,297,811 241886 Tanssueriaci Cas Ins Co OH 314,274,524 341,43,895 5,000,000 0 70,297,811 241886 Tanssueriaci Cas Ins Co OH 314,274,524 341,408,890 6041,655 0 4770,499,417 241886 Tanssueriaci Cas Ins Co CT 1,918,485,444 1,325,202,547 6,000,000 0 6,63,406,109 241												
12866 TH E Ins Co	25364		NY	13,109,146,296	8,849,312,014	10,432,000	0					
22683 Teachers Ins Co		3					200,000,000					
14395 Terrafirma RRG LLC												
14395 Terrafirma RRG LLC												
19513 The Bar Plan Mut Ins Co					, , ,			, ,				
23280 The Cincinnati Ind Co	29513											
25534 TIG Ins Co			OH			3,600,000	0	85,579,254				
Tital Ind Co												
32301 TNUS Ins Co												
10945 Tokio Marine Amer Ins Co					, ,							
Tokio Millennium Re AG (US Branch)												
Torus Natl Ins Co												
43702 Tower Natl Ins Co MA 39,451,688 32,421,947 1,250,000 0 7,029,741 37621 Toyota Motor Ins Co IA 452,976,245 241,613,350 3,000,000 0 211,362,895 41238 Trans Pacific Ins Co NY 68,121,710 18,473,895 5,000,000 0 49,647,815 10952 Transamerica Cas Ins Co OH 314,274,524 183,948,515 8,724,386 0 130,326,009 19453 Transatlantic Reins Co NY 14,574,640,306 9,804,140,889 6,041,655 0 4,770,499,417 28886 Transpuard Ins Co Of Amer Inc IL 245,580,126 117,815,811 5,000,000 0 127,764,315 20494 Transportation Ins Co IL 82,220,451 92,540 4,200,000 0 82,127,911 28188 Travelers Cas & Surety Co CT 16,436,177,879 9,966,707,354 25,000,000 0 70,169,071 19038 Travelers Cas & Surety Co Of Amer CT 4,225,233,665 2,110,576,190		` /				4,200,000	0					
37621 Toyota Motor Ins Co IA 452,976,245 241,613,350 3,000,000 0 211,362,895 41238 Trans Pacific Ins Co NY 68,121,710 18,473,895 5,000,000 0 49,647,815 10952 Transamerica Cas Ins Co OH 314,274,524 183,948,515 8,724,386 0 130,326,009 19453 Transatlantic Reins Co NY 14,574,640,306 9,804,140,889 6,041,655 0 4,770,499,417 28886 Transguard Ins Co Of Amer Inc IL 245,580,126 117,815,811 5,000,000 0 127,764,315 20494 Transportation Ins Co IL 82,220,451 92,540 4,200,000 0 82,127,911 28188 Travelers Cas & Surety Co CT 219,743,467 149,574,396 6,000,000 0 70,169,071 19038 Travelers Cas & Surety Co CT 16,436,177,879 9,966,707,354 25,000,000 0 6,469,470,525 36170 Travelers Cas & Surety Co Of Amer CT 4225,233,665 2,110,5			NY									
41238 Trans Pacific Ins Co NY 68,121,710 18,473,895 5,000,000 0 49,647,815 10952 Transamerica Cas Ins Co OH 314,274,524 183,948,515 8,724,386 0 130,326,009 19453 Transatlantic Reins Co NY 14,574,640,306 9,804,140,889 6,041,655 0 4,770,499,417 28886 Transguard Ins Co Of Amer Inc IL 245,580,126 117,815,811 5,000,000 0 127,764,315 20494 Transportation Ins Co IL 82,220,451 92,540 4,200,000 0 82,127,911 28188 Travelers Cas & Surety Co CT 16,436,177,879 9,966,707,354 25,000,000 0 6,469,470,525 31194 Travelers Cas & Surety Co Of Amer CT 4,225,233,665 2,110,576,190 6,480,000 0 2,114,657,475 36170 Travelers Cas Ins Co Of Amer CT 1,918,485,444 1,352,302,547 6,000,000 0 92,761,432 40282 Travelers Commercial Cas Co CT 327,240,655												
10952 Transamerica Cas Ins Co		· ·										
19453 Transatlantic Reins Co NY 14,574,640,306 9,804,140,889 6,041,655 0 4,770,499,417 28886 Transguard Ins Co Of Amer Inc IL 245,580,126 117,815,811 5,000,000 0 127,764,315 20494 Transportation Ins Co IL 82,220,451 92,540 4,200,000 0 82,127,911 28188 Trave Ins Co CT 219,743,467 149,574,396 6,000,000 0 70,169,071 19038 Travelers Cas & Surety Co CT 16,436,177,879 9,966,707,354 25,000,000 0 6,469,470,525 31194 Travelers Cas & Surety Co Of Amer CT 4,225,233,665 2,110,576,190 6,480,000 0 2,114,657,475 36170 Travelers Cas Co Of CT CT 322,385,866 229,624,434 6,000,000 0 92,761,432 40282 Travelers Commercial Cas Co CT 327,240,655 230,800,815 4,500,000 0 96,439,841 36137 Travelers Comstitution State Ins Co CT 204,192,319		11 11 11 11 11 11 11 11 11 11 11 11 11						, ,				
28886 Transguard Ins Co Of Amer Inc IL 245,580,126 117,815,811 5,000,000 0 127,764,315 20494 Transportation Ins Co IL 82,220,451 92,540 4,200,000 0 82,127,911 28188 Travco Ins Co CT 219,743,467 149,574,396 6,000,000 0 70,169,071 19038 Travelers Cas & Surety Co CT 16,436,177,879 9,966,707,354 25,000,000 0 6,469,470,525 31194 Travelers Cas & Surety Co Of Amer CT 4,225,233,665 2,110,576,190 6,480,000 0 2,114,657,475 36170 Travelers Cas Ins Co Of Amer CT 322,385,866 229,624,434 6,000,000 0 92,761,432 19046 Travelers Cas Ins Co Of Amer CT 1,918,485,444 1,352,302,547 6,000,000 0 96,439,841 40282 Travelers Commercial Cas Co CT 327,240,655 230,800,815 4,500,000 0 96,439,841 36137 Travelers Constitution State Ins Co CT 204,192,319<												
20494 Transportation Ins Co IL 82,220,451 92,540 4,200,000 0 82,127,911 28188 Travo Ins Co CT 219,743,467 149,574,396 6,000,000 0 70,169,071 19038 Travelers Cas & Surety Co CT 16,436,177,879 9,966,707,354 25,000,000 0 6,469,470,525 31194 Travelers Cas & Surety Co Of Amer CT 4,225,233,665 2,110,576,190 6,480,000 0 2,114,657,475 36170 Travelers Cas Co Of CT CT 322,385,866 229,624,434 6,000,000 0 92,761,432 19046 Travelers Cas Ins Co Of Amer CT 1,918,485,444 1,352,302,547 6,000,000 0 96,439,841 40282 Travelers Commercial Cas Co CT 327,240,655 230,800,815 4,500,000 0 96,439,841 36137 Travelers Commercial Ins Co CT 344,667,982 250,319,730 6,000,000 0 94,348,252 41750 Travelers Home & Marine Ins Co CT 410,165,241 <t< td=""><td></td><td></td><td></td><td></td><td></td><td></td><td></td><td></td></t<>												
19038 Travelers Cas & Surety Co CT 16,436,177,879 9,966,707,354 25,000,000 0 6,469,470,525 31194 Travelers Cas & Surety Co Of Amer CT 4,225,233,665 2,110,576,190 6,480,000 0 2,114,657,475 36170 Travelers Cas Co Of CT CT 322,385,866 229,624,434 6,000,000 0 92,761,432 19046 Travelers Cas Ins Co Of Amer CT 1,918,485,444 1,352,302,547 6,000,000 0 96,439,841 40282 Travelers Commercial Cas Co CT 327,240,655 230,800,815 4,500,000 0 96,439,841 36137 Travelers Commercial Ins Co CT 344,667,982 250,319,730 6,000,000 0 94,348,252 41750 Travelers Constitution State Ins Co CT 204,192,319 140,764,509 3,500,000 0 63,427,810 27998 Travelers Home & Marine Ins Co CT 410,165,241 272,871,472 5,000,000 0 137,293,770 25658 Travelers Ind Co CT 63	20494	Transportation Ins Co	IL	82,220,451	92,540	4,200,000						
31194 Travelers Cas & Surety Co Of Amer CT 4,225,233,665 2,110,576,190 6,480,000 0 2,114,657,475 36170 Travelers Cas Co Of CT CT 322,385,866 229,624,434 6,000,000 0 92,761,432 19046 Travelers Cas Ins Co Of Amer CT 1,918,485,444 1,352,302,547 6,000,000 0 566,182,898 40282 Travelers Commercial Cas Co CT 327,240,655 230,800,815 4,500,000 0 96,439,841 36137 Travelers Commercial Ins Co CT 344,667,982 250,319,730 6,000,000 0 94,348,252 41750 Travelers Constitution State Ins Co CT 204,192,319 140,764,509 3,500,000 0 63,427,810 27998 Travelers Home & Marine Ins Co CT 410,165,241 272,871,472 5,000,000 0 137,293,770 25658 Travelers Ind Co CT 635,734,673 432,934,507 5,250,000 0 66,633,406,196 25682 Travelers Ind Co Of CT CT 1,117,795												
36170 Travelers Cas Co Of CT CT 322,385,866 229,624,434 6,000,000 0 92,761,432 19046 Travelers Cas Ins Co Of Amer CT 1,918,485,444 1,352,302,547 6,000,000 0 566,182,898 40282 Travelers Commercial Cas Co CT 327,240,655 230,800,815 4,500,000 0 96,439,841 36137 Travelers Commercial Ins Co CT 344,667,982 250,319,730 6,000,000 0 94,348,252 41750 Travelers Constitution State Ins Co CT 204,192,319 140,764,509 3,500,000 0 63,427,810 27998 Travelers Home & Marine Ins Co CT 410,165,241 272,871,472 5,000,000 0 137,293,770 25658 Travelers Ind Co CT 20,724,465,599 14,091,059,403 10,790,700 0 6,633,406,196 25666 Travelers Ind Co Of Amer CT 635,734,673 432,934,507 5,250,000 0 202,800,166 25682 Travelers Ind Co Of CT CT 1,117,795,981												
19046 Travelers Cas Ins Co Of Amer CT 1,918,485,444 1,352,302,547 6,000,000 0 566,182,898 40282 Travelers Commercial Cas Co CT 327,240,655 230,800,815 4,500,000 0 96,439,841 36137 Travelers Commercial Ins Co CT 344,667,982 250,319,730 6,000,000 0 94,348,252 41750 Travelers Constitution State Ins Co CT 204,192,319 140,764,509 3,500,000 0 63,427,810 27998 Travelers Home & Marine Ins Co CT 410,165,241 272,871,472 5,000,000 0 137,293,770 25658 Travelers Ind Co CT 20,724,465,599 14,091,059,403 10,790,700 0 6,633,406,196 25666 Travelers Ind Co Of Amer CT 635,734,673 432,934,507 5,250,000 0 202,800,166 25682 Travelers Ind Co Of CT CT 1,117,795,981 734,728,684 5,000,000 0 383,067,297 25674 Travelers Prop Cas Co Of Amer CT 933,171,		į										
40282 Travelers Commercial Cas Co CT 327,240,655 230,800,815 4,500,000 0 96,439,841 36137 Travelers Commercial Ins Co CT 344,667,982 250,319,730 6,000,000 0 94,348,252 41750 Travelers Constitution State Ins Co CT 204,192,319 140,764,509 3,500,000 0 63,427,810 27998 Travelers Home & Marine Ins Co CT 410,165,241 272,871,472 5,000,000 0 137,293,770 25658 Travelers Ind Co CT 20,724,465,599 14,091,059,403 10,790,700 0 6,633,406,196 25666 Travelers Ind Co Of Amer CT 635,734,673 432,934,507 5,250,000 0 202,800,166 25682 Travelers Ind Co Of CT CT 1,117,795,981 734,728,684 5,000,000 0 383,067,297 25674 Travelers Prop Cas Co Of Amer CT 933,171,265 428,165,314 5,040,000 0 505,005,950 36161 Travelers Prop Cas Ins Co CT 233,327,383 <td></td> <td></td> <td></td> <td></td> <td></td> <td></td> <td></td> <td></td>												
36137 Travelers Commercial Ins Co CT 344,667,982 250,319,730 6,000,000 0 94,348,252 41750 Travelers Constitution State Ins Co CT 204,192,319 140,764,509 3,500,000 0 63,427,810 27998 Travelers Home & Marine Ins Co CT 410,165,241 272,871,472 5,000,000 0 137,293,770 25658 Travelers Ind Co CT 20,724,465,599 14,091,059,403 10,790,700 0 6,633,406,196 25666 Travelers Ind Co Of Amer CT 635,734,673 432,934,507 5,250,000 0 202,800,166 25682 Travelers Ind Co Of CT CT 1,117,795,981 734,728,684 5,000,000 0 383,067,297 25674 Travelers Prop Cas Co Of Amer CT 933,171,265 428,165,314 5,040,000 0 505,005,950 36161 Travelers Prop Cas Ins Co CT 233,327,383 162,415,930 3,000,000 0 70,911,453												
27998 Travelers Home & Marine Ins Co CT 410,165,241 272,871,472 5,000,000 0 137,293,770 25658 Travelers Ind Co CT 20,724,465,599 14,091,059,403 10,790,700 0 6,633,406,196 25666 Travelers Ind Co Of Amer CT 635,734,673 432,934,507 5,250,000 0 202,800,166 25682 Travelers Ind Co Of CT CT 1,117,795,981 734,728,684 5,000,000 0 383,067,297 25674 Travelers Prop Cas Co Of Amer CT 933,171,265 428,165,314 5,040,000 0 505,005,950 36161 Travelers Prop Cas Ins Co CT 233,327,383 162,415,930 3,000,000 0 70,911,453	36137	Travelers Commercial Ins Co	CT	344,667,982	250,319,730	6,000,000		94,348,252				
25658 Travelers Ind Co CT 20,724,465,599 14,091,059,403 10,790,700 0 6,633,406,196 25666 Travelers Ind Co Of Amer CT 635,734,673 432,934,507 5,250,000 0 202,800,166 25682 Travelers Ind Co Of CT CT 1,117,795,981 734,728,684 5,000,000 0 383,067,297 25674 Travelers Prop Cas Co Of Amer CT 933,171,265 428,165,314 5,040,000 0 505,005,950 36161 Travelers Prop Cas Ins Co CT 233,327,383 162,415,930 3,000,000 0 70,911,453												
25666 Travelers Ind Co Of Amer CT 635,734,673 432,934,507 5,250,000 0 202,800,166 25682 Travelers Ind Co Of CT CT 1,117,795,981 734,728,684 5,000,000 0 383,067,297 25674 Travelers Prop Cas Co Of Amer CT 933,171,265 428,165,314 5,040,000 0 505,005,950 36161 Travelers Prop Cas Ins Co CT 233,327,383 162,415,930 3,000,000 0 70,911,453												
25682 Travelers Ind Co Of CT CT 1,117,795,981 734,728,684 5,000,000 0 383,067,297 25674 Travelers Prop Cas Co Of Amer CT 933,171,265 428,165,314 5,040,000 0 505,005,950 36161 Travelers Prop Cas Ins Co CT 233,327,383 162,415,930 3,000,000 0 70,911,453												
25674 Travelers Prop Cas Co Of Amer CT 933,171,265 428,165,314 5,040,000 0 505,005,950 36161 Travelers Prop Cas Ins Co CT 233,327,383 162,415,930 3,000,000 0 70,911,453												
36161 Travelers Prop Cas Ins Co CT 233,327,383 162,415,930 3,000,000 0 70,911,453												
			CT	233,327,383		3,000,000						
	34894	Trenwick Amer Reins Corp	CT			25,000,000	0					

Hard Trition Insc Co		Non	-Domes	tic Property Ins	surers continue	rd		
Hard Triton Ins Co		Company Name	of		Liabilities	Capital	Capital	Surplus
Triumphic Cas Co						- , ,	-	31,563,250
27120 Truck ins Exch						-,,	-	
27120 Trumbull Ins Co								
19459 Twin City Fire Ins Co							-	
15747 Uniquard Ins. Co								288,908,518
25844 Union las Co	41050	Underwriter for the Professions Ins				7,500,000	0	58,457,158
11142							-	111,297,127
1996 United Farm Family Ins Co						/ /	-	
11770					, ,		-	
13021 United Fire & Cas Co						/ /	-	
1869 United Guar Mortgage Ind Co							-	
16667 United Guar Residential Ins Co of NC								115,140,158
Hand State Fine F	15873	United Guar Residential Ins Co	NC	3,247,682,924	1,863,851,838	5,997,300	0	1,383,831,086
25941 United Serv Automobile Assn TX 30,991,005,190 8,136,627,127 0 0 22,854,378,06 22,8587 United States File Inc Co								432,283,498
25887 United Stutes Fidelity & Guar Co							-	
December 2015 December 201								
25895							-	
10056							-	
Post								
Description				283,777,468				88,832,667
A0703		Unitrin Auto & Home Ins Co		92,587,481	59,187,523		0	33,399,958
32867								9,699,067
13200								
Hills							,	
Hose His Branch His Branc		-						
1018 UPMC Hith Benefits Inc							-	
29599 US Specialty Ins Co						/ /	-	
18600 USAA Gen Ind Co	29599	US Specialty Ins Co	TX				0	577,066,544
25976						/ /	-	4,392,204,252
20508 Valley Forge Ins Co								
21172				, -,, -	, , ,		-	, ,
10815 Verlan Fire Ins Co MD		, ,		, ,				
42889 Victoria Fire & Cas Co OH 170,777,376 112,309,491 2,500,000 0 58,467,885 20397 Vigilant Ins Co NY 502,538,912 210,226,134 4,500,000 0 292,312,778 40827 Viriginia Surety Co Inc IL 1,022,672,656 721,883,548 5,000,000 0 300,789,108 26085 Warner Ins Co IL 11,696,302 87,528 3,000,000 0 11,608,77- 32778 Washington Intl Ins Co NH 104,291,998 29,797,036 4,200,000 0 74,494,965 26069 Wausau Business Ins Co WI 39,677,878 13,039,879 10,900,000 0 64,539,228 25011 Wesco Ins Co DE 1,113,582,513 898,052,435 5,000,000 0 64,539,228 25011 Wesco Ins Co IN 77,516,503 32,348,948 3,100,000 0 45,167,555 24393 West Amer Ins Co IN 77,516,503 32,348,948 3,100,000 0 45,167,555<				, ,		/ /	-	
20397 Vigilant Ins Co							-	58,467,885
40827 Virginia Surety Co Inc IL 1,022,672,656 721,883,548 5,000,000 0 300,789,108 26085 Warner Ins Co II. 11,696,302 87,528 3,000,000 0 11,698,774 32778 Washington Intl Ins Co NH 104,291,998 29,797,036 4,200,000 0 74,494,962 26069 Wausau Business Ins Co WI 39,677,878 13,039,879 10,900,000 0 26,637,995 26042 Wausau Underwriters Ins Co WI 96,128,883 31,589,655 4,500,000 0 26,539,995 25011 Wesco Ins Co DE 1,113,582,513 898,052,435 5,000,000 0 215,530,078 44393 West Amer Ins Co IN 77,516,503 32,348,948 3,100,000 0 45,167,555 10030 Westchester Fire Ins Co PA 2,011,859,711 1,105,801,577 5,000,100 0 906,058,134 27502 Western Surety Co SD 1,998,252,964 630,226,850 4,000,000 0	20397		NY				0	292,312,778
Code Warner Ins Co	16632						0	22,982,506
32778 Washington Intl Ins Co NH 104,291,998 29,797,036 4,200,000 0 74,494,962 26069 Wausau Business Ins Co WI 39,677,878 13,039,879 10,900,000 0 26,637,992 26042 Wausau Underwriters Ins Co WI 96,128,883 31,589,655 4,500,000 0 64,539,228 25011 Wesco Ins Co DE 1,113,582,513 898,052,435 5,000,000 0 215,530,078 44393 West Amer Ins Co IN 77,516,503 32,348,948 3,100,000 0 45,167,555 10030 Westchester Fire Ins Co PA 2,011,859,711 1,105,801,577 5,000,100 0 906,058,134 27502 Western Gen Ins Co CA 54,846,195 32,935,869 3,105,000 7,640,000 21,910,326 13188 Western Surety Co SD 1,998,252,964 630,226,850 4,000,000 0 1,368,026,142 24112 Westfield Ins Co OH 2,536,054,216 1,493,012,840 8,220,000								300,789,108
26069 Wausau Business Ins Co WI 39,677,878 13,039,879 10,900,000 0 26,637,999 26042 Wausau Underwriters Ins Co WI 96,128,883 31,589,655 4,500,000 0 64,539,228 25011 Wesco Ins Co DE 1,113,582,513 898,052,435 5,000,000 0 215,530,078 44393 West Amer Ins Co IN 77,516,503 32,348,948 3,100,000 0 45,167,555 10030 Westchester Fire Ins Co PA 2,011,859,711 1,105,801,577 5,000,100 0 906,058,132 27502 Western Gen Ins Co CA 54,846,195 32,935,869 3,105,000 7,640,000 21,910,326 13188 Western Surety Co SD 1,998,252,964 630,226,850 4,000,000 0 1,368,026,114 24112 Westfield Ins Co OH 2,536,054,216 1,493,012,840 8,220,000 0 1,043,041,376 24120 Westfield Natl Ins Co OH 598,653,135 335,594,420 3,000,000							-	, , .
26042 Wausau Underwriters Ins Co WI 96,128,883 31,589,655 4,500,000 0 64,539,228 25011 Wesco Ins Co DE 1,113,582,513 898,052,435 5,000,000 0 215,530,078 44393 West Amer Ins Co IN 77,516,503 32,348,948 3,100,000 0 45,167,555 10030 Westchester Fire Ins Co PA 2,011,859,711 1,105,801,577 5,000,100 0 906,058,132 27502 Western Gen Ins Co CA 54,846,195 32,935,869 3,105,000 7,640,000 21,910,326 13188 Western Surety Co SD 1,998,252,964 630,226,850 4,000,000 0 1,368,026,114 24112 Westfield Ins Co OH 2,536,054,216 1,493,012,840 8,220,000 0 1,043,041,376 24120 Westfield Natl Ins Co OH 598,653,135 335,594,420 3,000,000 0 263,058,715 11981 Westguard Ins Co PA 607,060,078 298,009,440 3,000,000					, ,			
Z5011 Wesco Ins Co DE 1,113,582,513 898,052,435 5,000,000 0 215,530,078 44393 West Amer Ins Co IN 77,516,503 32,348,948 3,100,000 0 45,167,555 10030 Westchester Fire Ins Co PA 2,011,859,711 1,105,801,577 5,000,100 0 906,058,132 27502 Western Gen Ins Co CA 54,846,195 32,935,869 3,105,000 7,640,000 21,910,326 13188 Western Surety Co SD 1,998,252,964 630,226,850 4,000,000 0 1,368,026,114 24112 Westfield Ins Co OH 2,536,054,216 1,493,012,840 8,220,000 0 1,043,041,376 24120 Westfield Natl Ins Co OH 598,653,135 335,594,420 3,000,000 0 263,058,715 11981 Westguard Ins Co PA 607,060,078 298,009,440 3,000,000 0 309,050,638 39845 Westport Ins Corp MO 5,215,702,758 3,585,174,746 6,345,000								
44393 West Amer Ins Co IN 77,516,503 32,348,948 3,100,000 0 45,167,555 10030 Westchester Fire Ins Co PA 2,011,859,711 1,105,801,577 5,000,100 0 906,058,132 27502 Western Gen Ins Co CA 54,846,195 32,935,869 3,105,000 7,640,000 21,910,326 13188 Western Surety Co SD 1,998,252,964 630,226,850 4,000,000 0 1,368,026,114 24112 Westfield Ins Co OH 2,536,054,216 1,493,012,840 8,220,000 0 1,043,041,376 24120 Westfield Natl Ins Co OH 598,653,135 335,594,420 3,000,000 0 263,058,715 11981 Westguard Ins Co PA 607,060,078 298,009,440 3,000,000 0 309,050,638 39845 Westport Ins Corp MO 5,215,702,758 3,585,174,746 6,345,000 0 1,630,528,012 11932 White Pine Ins Co MI 30,888,843 17,679,957 2,500,000								215,530,078
27502 Western Gen Ins Co CA 54,846,195 32,935,869 3,105,000 7,640,000 21,910,326 13188 Western Surety Co SD 1,998,252,964 630,226,850 4,000,000 0 1,368,026,114 24112 Westfield Ins Co OH 2,536,054,216 1,493,012,840 8,220,000 0 1,043,041,376 24120 Westfield Natl Ins Co OH 598,653,135 335,594,420 3,000,000 0 263,058,715 11981 Westguard Ins Co PA 607,060,078 298,009,440 3,000,000 0 309,050,638 39845 Westport Ins Corp MO 5,215,702,758 3,585,174,746 6,345,000 0 1,630,528,012 11932 White Pine Ins Co MI 30,888,843 17,679,957 2,500,000 0 13,208,886 25780 Williamsburg Natl Ins Co MI 140,559,388 106,712,747 3,000,000 0 33,846,641 24376 Woodridge Ins Co IL 8,334,684 79,776 3,000,000 0								45,167,555
13188 Western Surety Co SD 1,998,252,964 630,226,850 4,000,000 0 1,368,026,114 24112 Westfield Ins Co OH 2,536,054,216 1,493,012,840 8,220,000 0 1,043,041,376 24120 Westfield Natl Ins Co OH 598,653,135 335,594,420 3,000,000 0 263,058,715 11981 Westguard Ins Co PA 607,060,078 298,009,440 3,000,000 0 309,050,638 39845 Westport Ins Corp MO 5,215,702,758 3,585,174,746 6,345,000 0 1,630,528,012 11932 White Pine Ins Co MI 30,888,843 17,679,957 2,500,000 0 13,208,886 25780 Williamsburg Natl Ins Co MI 140,559,388 106,712,747 3,000,000 0 33,846,641 24376 Woodridge Ins Co IL 8,334,684 79,776 3,000,000 0 8,254,908 31232 Work First Cas Co DE 40,226,794 31,102,709 3,056,820 0								906,058,134
24112 Westfield Ins Co OH 2,536,054,216 1,493,012,840 8,220,000 0 1,043,041,376 24120 Westfield Natl Ins Co OH 598,653,135 335,594,420 3,000,000 0 263,058,715 11981 Westguard Ins Co PA 607,060,078 298,009,440 3,000,000 0 309,050,638 39845 Westport Ins Corp MO 5,215,702,758 3,585,174,746 6,345,000 0 1,630,528,012 11932 White Pine Ins Co MI 30,888,843 17,679,957 2,500,000 0 13,208,886 25780 Williamsburg Natl Ins Co MI 140,559,388 106,712,747 3,000,000 0 33,846,641 24376 Woodridge Ins Co IL 8,334,684 79,776 3,000,000 0 8,254,908 31232 Work First Cas Co DE 40,226,794 31,102,709 3,056,820 0 9,124,085								21,910,326
24120 Westfield Natl Ins Co OH 598,653,135 335,594,420 3,000,000 0 263,058,715 11981 Westguard Ins Co PA 607,060,078 298,009,440 3,000,000 0 309,050,638 39845 Westport Ins Corp MO 5,215,702,758 3,585,174,746 6,345,000 0 1,630,528,012 11932 White Pine Ins Co MI 30,888,843 17,679,957 2,500,000 0 13,208,886 25780 Williamsburg Natl Ins Co MI 140,559,388 106,712,747 3,000,000 0 33,846,641 24376 Woodridge Ins Co IL 8,334,684 79,776 3,000,000 0 8,254,908 31232 Work First Cas Co DE 40,226,794 31,102,709 3,056,820 0 9,124,085								
11981 Westguard Ins Co PA 607,060,078 298,009,440 3,000,000 0 309,050,638 39845 Westport Ins Corp MO 5,215,702,758 3,585,174,746 6,345,000 0 1,630,528,012 11932 White Pine Ins Co MI 30,888,843 17,679,957 2,500,000 0 13,208,886 25780 Williamsburg Natl Ins Co MI 140,559,388 106,712,747 3,000,000 0 33,846,641 24376 Woodridge Ins Co IL 8,334,684 79,776 3,000,000 0 8,254,908 31232 Work First Cas Co DE 40,226,794 31,102,709 3,056,820 0 9,124,085								
39845 Westport Ins Corp MO 5,215,702,758 3,585,174,746 6,345,000 0 1,630,528,012 11932 White Pine Ins Co MI 30,888,843 17,679,957 2,500,000 0 13,208,886 25780 Williamsburg Natl Ins Co MI 140,559,388 106,712,747 3,000,000 0 33,846,641 24376 Woodridge Ins Co IL 8,334,684 79,776 3,000,000 0 8,254,908 31232 Work First Cas Co DE 40,226,794 31,102,709 3,056,820 0 9,124,085								
11932 White Pine Ins Co MI 30,888,843 17,679,957 2,500,000 0 13,208,886 25780 Williamsburg Natl Ins Co MI 140,559,388 106,712,747 3,000,000 0 33,846,641 24376 Woodridge Ins Co IL 8,334,684 79,776 3,000,000 0 8,254,908 31232 Work First Cas Co DE 40,226,794 31,102,709 3,056,820 0 9,124,085		<u>U</u>			, ,	/ /		1,630,528,012
24376 Woodridge Ins Co IL 8,334,684 79,776 3,000,000 0 8,254,908 31232 Work First Cas Co DE 40,226,794 31,102,709 3,056,820 0 9,124,085		White Pine Ins Co						13,208,886
31232 Work First Cas Co DE 40,226,794 31,102,709 3,056,820 0 9,124,085								33,846,641
		Ü						8,254,908
11500 W. 1. N. 171 17 C								9,124,085
		Ü						10,874,157
					, ,			14,885,520 79,221,324
						/ /		232,292,391
								2,233,595,595
37885 XL Specialty Ins Co DE 432,658,950 289,478,624 5,812,500 0 143,180,326			DE			/ /		143,180,326
	26220	Yosemite Ins Co	IN		102,366,188	5,000,000	0	107,695,575

	Non-Domestic Property Insurers continued											
NAIC CODE	Company Name	State of DOM	Admitted Assets	Liabilities	Common Capital Stock	Preferred Capital Stock	Surplus					
30325	Zale Ind Co	TX	47,488,740	31,069,032	3,000,000	0	16,419,708					
13269	Zenith Ins Co	CA	1,834,094,724	1,269,559,962	4,200,000	0	564,534,762					
30120	Znat Ins Co	CA	67,866,169	40,961,485	3,120,000	0	26,904,684					
16535	16535 Zurich Amer Ins Co NY		30,309,699,066	22,294,290,200	5,000,000	0	8,015,408,866					
27855	Zurich Amer Ins Co Of IL	IL	53,641,553	18,349,257	5,000,000	0	35,292,297					
Totals Non-Domestic Property Insurer(s)			1,530,209,517,853	866,760,085,353	3,978,441,717	1,202,852,992	663,449,432,466					

	Grand Totals of All Property Insurers										
	Count	Admitted Assets	Liabilities	Common Capital Stock	Preferred Capital Stock	Surplus					
Totals for Domestic Property Insurers	19	2,401,735,494	1,467,380,201	6,001,000	0	934,355,293					
Totals for Non-Domestic Property Insurers	824	1,530,209,517,853	866,760,085,353	0	1,202,852,992	663,449,432,466					
Grand Totals for All Property Insurers	843	1,532,611,253,347	868,227,465,554	3,984,442,717	1,202,852,992	664,383,787,759					

	Domestic Risk Retention Groups										
NAIC	Company Name	State of DOM	Admitted Assets	Liabilities	Capital Stock	Capital and Surplus					
12779	Mountaineer Freedom RRG Inc	WV	31,125,838	25,880,774	0	5,244,761					
	Totals Domestic Risk Retention Group(s)		31,125,838	25,880,774	0	5,244,761					

	Non-Domestic Risk Retention Groups										
NAIC	Company Name	State of DOM	Admitted Assets	Liabilities	Capital Stock	Capital and Surplus					
28380	Agri Ins Exch Rrg	IN	16,611,616	3,049,408	0	13,562,208					
11965	Allegiant Ins Co Inc A RRG	HI	19,915,109	13,809,764	440,839	6,105,345					
10023	Alliance Of Nonprofits For Ins RRG	VT	73,473,942	44,943,304	0	28,530,638					
10232	American Assoc Of Orthodontists RRG	AZ	42,532,870	29,579,703	1,186,870	12,953,167					
12300	American Contractors Ins Co RRG	TX	21,419,974	13,264,717	2,500,000	8,155,257					
10903	American Excess Ins Exch RRG	VT	389,535,351	147,270,728	0	242,264,623					
44202	American Feed Industry Ins Co RRG	IA	1,450,315	164,068	311,510	1,286,247					
25448	American Safety RRG Inc	VT	10,637,466	3,879,338	0	6,758,128					
11598	Applied Medico Legal Solutions RRG	AZ	122,367,506	89,351,120	31,362,522	33,016,386					
44148	Architects & Engineers Ins Co RRG	DE	20,393,290	11,821,820	318,196	8,571,470					
13580	ARISE Boiler Inspection & Ins Co RRG	KY	3,315,855	813,915	0	2,501,940					
33677	Attorneys Ins Mut of the South Inc R	DC	12,881,507	5,591,579	0	7,289,928					
22670	Attorneys Ins Mut RRG Inc	HI	15,040,477	6,643,048	0	8,397,428					
10639	Attorneys Liab Assur Society Inc RRG	VT	2,036,038,978	1,441,891,646	1,000,000	594,147,332					
10174	Bar Vermont RRG Inc	VT	27,075,529	10,330,438	200,000	16,745,111					
44504	California Hlthcare Ins Co Inc RRG	HI	124,828,470	73,626,648	1,734,978	51,201,822					
11825	Care RRG Inc	DC	18,787,801	14,003,976	1,000,000	4,783,825					
10808	Cassatt RRG Inc	VT	11,825,445	7,922,989	200,000	3,902,456					
43770	Clinic Mut Ins Co RRG	HI	4,317,594	198,005	918	4,119,589					
44598	College Liab Ins Co Recip RRG	HI	14,484,337	4,673,110	0	9,811,227					
10803	Columbia Natl RRG Inc	VT	1,674,863	573,474	206,000	1,101,389					
13893	Community Blood Cntr Exch RRG	IN	22,183,296	7,469,134	0	14,714,162					
11259	Community Hospital RRG	VT	242,514,936	135,752,953	0	106,761,983					
10075	Consumer Specialties Ins Co RRG	VT	5,275,219	2,038,646	34,924	3,236,573					
10341	Controlled Risk Ins Co Of VT RRG	VT	55,437,233	18,782,465	200,000	36,654,768					
10164	CPA Mut Ins Co Of Amer RRG	VT	22,001,693	13,088,318	0	8,913,375					
43125	Delaware Professional Ins Co RRG	DE	7,524,891	5,543,995	0	1,980,897					
13018	Doctors & Surgeons Natl RRG Inc	KY	9,992,410	9,047,856	500,000	944,554					
10125	Elite Transportation RRG Inc	AZ	10,505,278	8,999,959	1,922	1,505,319					
14163	Emergency Capital Mgmt LLC a RRG	VT	4,164,017	2,120,643	0	2,043,374					
11714	Emergency Physicians Ins Co RRG	NV	33,738,615	23,023,144	0	10,715,471					
38466	Evergreen USA RRG Inc	VT	12,834,843	6,360,342	0	6,474,501					
10842	Franklin Cas Ins Co RRG	VT	31,864,676	28,219,842	500,000	3,644,834					
10080	Health Providers Ins Recip RRG	HI	77,009,615	22,492,426	0	54,517,189					
26797	Housing Authority RRG Inc	VT	313,220,865	116,497,632	0	196,723,233					
41246	How Ins Co A RRG	VA	449,712	0	0	449,712					
10697	MCIC VT a Recip RRG	VT	1,674,122,179	1,097,779,895	0	576,342,284					
44237	Mental Hlth RRG	VT	26,327,013	12,340,999	200,031	13,986,014					
11999	Midwest Ins Grp Inc RRG	VT	6,479,886	4,479,905	1,000	1,999,981					
36072	National Guardian RRG Inc	HI	15,840,140	9,354,636	300,000	6,485,504					
10234	National Serv Contract Ins Co RRG	DC	12,850,946	1,869,257	30,113	10,981,689					
44121	Oms Natl Ins Co Rrg	IL	374,811,260	159,744,483	7,580	215,066,777					
10353	Ooida RRG Inc	VT	93,610,480	74,475,061	200,000	19,135,418					
44105	Ophthalmic Mut Ins Co RRG	VT	268,509,733	85,653,202	0	182,856,531					
10171	Ordinary Mut RRG Corp	VT	8,480,383	3,259,322	0	5,221,061					
44130	Paratransit Ins Co Mut RRG	TN	23,869,759	11,518,364	0	12,351,395					

	Non-Domestic Risk	Retenti	on Groups co	ntinued		
NAIC	Company Name	State of DOM	Admitted Assets	Liabilities	Capital Stock	Capital and Surplus
10934	Physicians Reimbursement RRG	VT	29,412,375	18,459,380	1,200,000	10,952,995
11513	Physicians Specialty Ltd RRG	SC	14,855,588	9,963,417	0	4,892,171
44083	Preferred Physicians Medical RRG	MO	200,600,420	82,573,265	800,000	118,027,145
10101	Premier Ins Exch RRG	VT	7,822,755	418,550	0	7,404,205
12907 Southwest Physicians RRG Inc		SC	76,928,899	59,975,269	3,076,000	16,953,631
10754	Spirit Mountain Ins Co RRG Inc	DC	6,456,732	3,122,075	100,000	3,334,657
44075	States Self Insurers RRG	VT	24,295,973	14,862,039	1,507,968	9,433,934
10476 STICO Mut Ins Co RRG		VT	24,491,992	13,038,429	0	11,453,563
10113 Terra Ins Co RRG		VT	28,295,396	9,912,978	76,456	18,382,418
26257	26257 The Mutual RRG Inc		88,367,339	47,752,925	0	40,614,415
10083	10083 The Natl Catholic RRG Inc		65,582,552	46,872,690	295,411	18,709,864
10084	10084 Title Industry Assur Co RRG		6,350,713	2,486,924	87,034	3,863,789
10020	10020 United Educators Ins RRG Inc		820,359,178	538,603,659	0	281,755,519
10712	10712 United Home Ins Co A RRG		2,220,832	631,662	249,254	1,589,170
11063	Vehicular Serv Ins Co RRG	OK	2,655,852	68,862	500,000	2,586,990
40940	40940 Western Pacific Mut Ins Co RRG		142,722,255	33,097,844	0	109,624,411
Totals N	on-Domestic Risk Retention Group(s)		7,883,646,224	4,665,155,245	50,329,526	3,218,490,992

Gra	Grand Totals for All Risk Retention Groups											
Company Name	Company Count	Admitted Assets	Liabilities	Capital Stock	Capital and Surplus							
Totals for Domestic Risk Retention Group(s)	1	31,125,838	25,880,774	0	5,244,761							
Totals for Non-Domestic Risk Retention Group(s)	62	7,883,646,224	4,665,155,245	0	3,218,490,992							
Grand Totals for All Risk Retention Group(s)	63	7,914,772,062	4,691,036,019	50,329,526	3,223,735,753							

Non-Domestic Title Insurers											
NAIC CODE	Company Name	State of DOM	Admitted Assets	Liabilities	Capital	Surplus as Regards to Policyholders	Direct Premiums Earned				
51411	American Guar Title Ins Co	OK	33,979,525	10,629,317	2,000,000	23,350,208	152,005				
50229	Chicago Title Ins Co	NE	1,905,830,081	934,754,377	2,000,000	971,075,704	1,901,372				
50083	Commonwealth Land Title Ins Co	NE	581,846,381	336,738,790	1,649,306	245,107,591	490,756				
51632	EnTitle Ins Co	OH	16,140,763	6,090,001	2,000,000	10,050,762	4,324				
51586	Fidelity Natl Title Ins Co	CA	1,267,783,803	790,931,355	76,131,950	476,852,448	1,593,040				
51624	First Amer Title Guar Co	TX	15,045,654	2,369,351	2,010,000	12,676,303	0				
50814	First Amer Title Ins Co	NE	2,187,243,933	1,208,517,105	300,000,000	978,726,828	4,160,465				
50369	Investors Title Ins Co	NC	140,364,933	67,850,001	2,000,000	72,514,932	1,733,144				
50377	National Investors Title Ins Co	TX	14,448,469	3,830,567	1,000,000	10,617,902	0				
51020	National Title Ins Of NY Inc	NY	119,526,096	68,141,455	2,014,515	51,384,641	110,810				
51330	Ohio Bar Title Ins Co	OH	26,662,101	16,586,288	1,000,000	10,075,813	0				
50520	Old Republic Natl Title Ins Co	FL	953,146,310	517,077,193	1,526,434	436,069,117	6,212,785				
50440	Real Advantage Title Ins Co	CA	4,662,887	283,676	1,100,000	4,379,211	0				
50121	Stewart Title Guar Co	TX	1,082,474,389	556,708,298	8,500,000	525,766,091	1,462,152				
50050	Westcor Land Title Ins Co	CA	82,805,443	59,028,325	1,224,015	23,777,118	654				
51152	WFG Natl Title Ins Co	SC	69,751,034	50,836,094	2,025,000	18,914,940	236,100				
	Totals Non-Domestic Title Insurer(s)		8,501,711,802	4,630,372,193	406,181,220	3,871,339,609	18,057,607				

Grand Totals of All Title Insurers											
	Company Count	Admitted Assets	Liabilities	Capital	Surplus as Regards to Policyholders	Direct Premiums Earned					
Totals for Domestic Title Insurers	0	0	0	0	0	0					
Totals for Non-Domestic Title Insurers	16	8,501,711,802	4,630,372,193	406,181,220	3,871,339,609	18,057,607					
Grand Totals for All Title Insurers	16	8,501,711,802	4,630,372,193	406,181,220	3,871,339,609	18,057,607					