

THE SENATE COMMITTEE ON FINANCE

Fiscal Year 2020 General Revenue Collections

July 2019

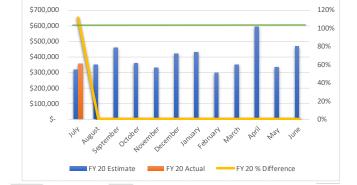




General Revenue Year to Date Snapshot

			_	FY	20		
	Est	imate	Act	:ual	D	ifference	% Difference
July	\$	317,650	\$	354,681	\$	37,031	112%
August	\$	352,999	\$	-	\$	(352,999)	0%
September	\$	457,241	\$	-	\$	(457,241)	0%
October	\$	357,566	\$	-	\$	(357,566)	0%
November	\$	330,128	\$	-	\$	(330,128)	0%
December	\$	421,352	\$	-	\$	(421,352)	0%
January	\$	430,541	\$	-	\$	(430,541)	0%
February	\$	297,765	\$	-	\$	(297,765)	0%
March	\$	350,492	\$	-	\$	(350,492)	0%
April	\$	591,367	\$	-	\$	(591,367)	0%
May	\$	334,443	\$	-	\$	(334,443)	0%
June	\$	468,656	\$	-	\$	(468,656)	0%
		•		•	* 6	all numbers	in thousands

Totals \$4,710,200 \$ 354,681 \$(4,355,519)



FY 2020 Collections Estimate vs. Actual


General Revenue

General Revenue collections for July totaled \$354,680,769, **exceeding** the monthly estimate of \$317,650,000 by \$37,030,769. Bringing the total year to date General Revenue collections to \$354,680,769.

<u>Fiscal Year 2019 YTD Estimate</u> **\$317,650,000**

Fiscal Year 2019 YTD Collections \$354,680,769

Fiscal Year 2019 YTD Performance **Exceeding** estimates by \$37,030,769



As of the end of July the state has collected 8% of its total estimated yearly revenue of \$4,710,200,000. At this time, the state should have collected 7% of its yearly revenue. This current trend puts the state **on track** for meeting yearly revenue estimates. On June 28, 2019 the Governor, pursuant to \$11B-2-20(e), borrowed \$70,000,000 from the "Rainy Day" fund to make adequate and timely payments of the state's obligations for the beginning of the fiscal year. This amount will be repaid by the end of September when current state revenues are adequate to support the state's payment obligations. Without these funds July collections would have been \$284,680,769, which is \$32,969,231 below the months estimated collections.

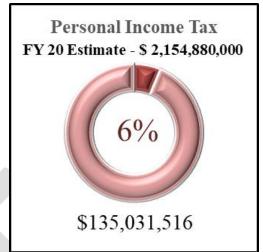
Personal Income Tax

Personal income tax (PIT) collections for the month were \$135,031,516. This figure is \$16,668,484 **below** the July estimate of \$151,700,000. The total year to date personal income tax collections for fiscal year 2020 are \$135,031,516.

Fiscal Year 2019 PIT YTD Estimate **\$151,700,000**

Fiscal Year 2019 PIT YTD Collections \$135,031,516

Fiscal Year 2019 PIT YTD Performance **Below** estimates by \$-16,668,484



As of the end of July the state has collected 6% of its total estimated PIT yearly collections of \$2,004,000,000. At this time the state should have collected 7% of its PIT yearly collections. This current trend puts the state **not on track** for meeting the PIT yearly collections estimate.

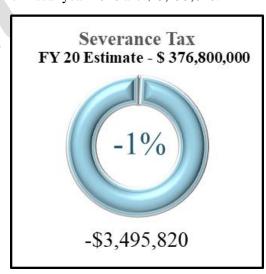
Severance Tax

Severance tax collections for July were \$-3,495,820. This figure is \$14,895,820 **below** the monthly estimate of \$11,400,000. Total severance tax collections for fiscal year 2020 are \$-3,495,820.

<u>Fiscal Year 2020 YTD Severance Tax Estimate</u> **\$11,400,000**

Fiscal Year 2020 YTD Severance Tax Collections \$-3,495,820

Fiscal Year 2020 Severance Tax YTD Performance **Below** estimates by \$-14,895,820



As of the end of July the state has collected -1% of its total yearly collections of \$361,7000,000. At this time the state should have collected 3% of its yearly severance tax collections. This current trend puts the state **not on track** for meeting the yearly severance tax collection estimate.

Other Notable Collections

Consumer Sales and Service Tax collections for the month were \$-7,492,028 **below** the July estimate of \$88,000,000 at \$80,507,972.

Tobacco Products Tax collections for July were \$16,120,598. These collections were **above** the monthly estimate of \$15,000,000 by \$1,120,598.

Rainy Day Funds

Revenue Shortfall Reserve Fund (Rainy Day A) balance as of July 31, 2019 is \$269,999,487

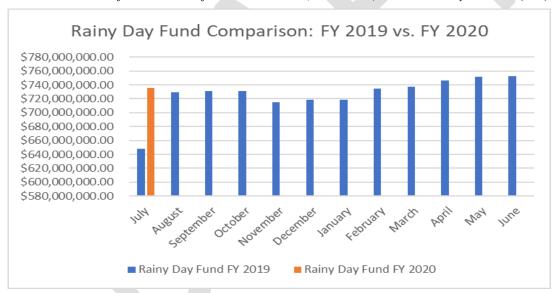
Revenue Shortfall Reserve Fund (Rainy Day A) same time last year: \$209,177,085

Revenue Shortfall Reserve Fund – Part B (Rainy Day B) balance as of July 31, 2019 is \$465,188,635

Revenue Shortfall Reserve Fund – Part B (Rainy Day B) balance same time last year: \$438,710,674

Total Balance of Revenue Shortfall Reserve Funds (Funds A+B) as of July 31, 2019: \$735,188,122

Total Balance of Revenue Shortfall Reserve Funds (Funds A+B) same time last year: \$647,887,759



Addition copies of this document may be requested by emailing senate.finance@wvsenate.gov

Follow the Senate Finance Committee on Twitter @WVSenFin.

^{*}Numbers in this report are rounded

^{**} These numbers are not final, as reported through the WVOasis on August 1, 2019, and have been not formally released by the Governor's Budget Office.

Grp Description 01 BUSINESS 8 02 CONSUMER 03 PERSONAL 04 LIQUOR PR 06 BEER TAX 8 07 TOBACCO F 09 BUSINESS F	BUSINESS & OCCUPATION TAX CONSUMER SALES & USE TAX PERSONAL INCOME TAX LIQUOR PROFIT TRANSFERS BEER TAX & LICENSES TOBACCO PRODUCTS TAX	Net Prior Month YTD	Gross Revenue	Current Month	Current Month Net	Current
	ESS & OCCUPATION TAX JMER SALES & USE TAX JNAL INCOME TAX R PROFIT TRANSFERS TAX & LICENSES SCO PRODUCTS TAX		Gross Revenue		Net	VTD Revenue
	ESS & OCCUPATION TAX JMER SALES & USE TAX JNAL INCOME TAX R PROFIT TRANSFERS TAX & LICENSES CO PRODUCTS TAX		14 004 040 04	Refunds		anii anii anii a
	UMER SALES & USE TAX UNAL INCOME TAX R PROFIT TRANSFERS TAX & LICENSES CO PRODUCTS TAX	1 1 1	11,001,945.34	1	11,681,943.34	11,681,943.34
	R PROFIT TRANSFERS TAX & LICENSES CO PRODUCTS TAX	1 1	80,740,274.30	232,302.32	80,507,971.98	80,507,971.98
	R PROFIT TRANSFERS TAX & LICENSES CO PRODUCTS TAX ESS EDANCHISE EEES	1	147,104,979.35	12,073,463.19	135,031,516.16	135,031,516.16
	TAX & LICENSES CO PRODUCTS TAX ESS EDANCHISE EEES		2,621,931.97	1	2,621,931.97	2,621,931.97
	SCO PRODUCTS TAX	1	740,010.01	600.00	739,410.01	739,410.01
	SESS EDANCHISE EFFS	-	16,122,517.48	1,919.97	16,120,597.51	16,120,597.51
		-	66,647.94	1,672.98	64,974.96	64,974.96
	CHARTER TAX	-	1,300.68	!	1,300.68	1,300.68
11 PROPE	PROPERTY TRANSFER TAX	1	1,229,411.09	1	1,229,411.09	1,229,411.09
12 PROPE	PROPERTY TAX	-	173,587.31	1	173,587.31	173,587.31
13 CASH F	CASH FLOW TRANSFER	•	70,000,000.00	-	70,000,000	70,000,000.00
14 INSUR	INSURANCE TAX	-	30,152,296.51	350.00	30,151,946.51	30,151,946.51
15 DEPAR	DEPARTMENTAL COLLECTIONS	1	1,733,324.13	287.50	1,733,036.63	1,733,036.63
16 CORP I	CORP INC & BUS FRANCHISE	1	7,184,687.48	2,819,698.11	4,364,989.37	4,364,989.37
17 MISCEI	MISCELLANEOUS	-	142,591.51	-	142,591.51	142,591.51
18 MISCEL	MISCELLANEOUS TRANSFERS		120,575.00	-	120,575	120,575.00
19 INTERE	INTEREST INCOME	-	3,462,441.92	-	3,462,441.92	3,462,441.92
20 VIDEO	VIDEO LOTTERY TRANSFERS	-	28,363.56	1	28,363.56	28,363.56
21 SEVER	SEVERANCE TAX	1	(3,495,820.20)	1	-3,495,820.2	(3,495,820.20)
Total		I	\$369,811,063.38	\$15,130,294.07	\$354,680,769.31	\$354,680,769.31