MULTINI SENTER USER

THE SENATE COMMITTEE ON FINANCE

Fiscal Year 2021 General Revenue Collections

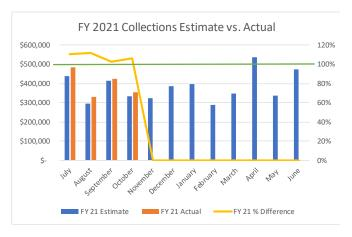
October 2020



Prepared by: Chris DeWitte, Budget Analyst and Ben Agsten, Budget Analyst

General Revenue Year to Date Snapshot

				FY	21		
	Esti	imate	Act	ual	Di	fference	% Difference
July	\$	439,476	\$	483,965	\$	44,489	110%
August	\$	295,551	\$	331,402	\$	35,851	112%
September	\$	413,589	\$	423,620	\$	10,031	102%
October	\$	334,507	\$	355,794	\$	21,287	106%
November	\$	322,442	\$	-	\$	(322,442)	0%
December	\$	386,763	\$	-	\$	(386,763)	0%
January	\$	398,054	\$	-	\$	(398,054)	0%
February	\$	287,444	\$	-	\$	(287,444)	0%
March	\$	348,250	\$	-	\$	(348,250)	0%
April	\$	537,879	\$	-	\$	(537,879)	0%
May	\$	338,757	\$	-	\$	(338,757)	0%
June	\$	471,802	\$	-	\$	(471,802)	0%
					* a	II numbers	in thousands
Totals	\$4	,574,514	\$1	,594,781	(\$	2,979,733)	35%




General Revenue

General Revenue collections for October totaled \$355,794,197, **exceeding** the monthly estimate of \$334,507,000 by \$21,287,197. Bringing the total year to date General Revenue collections to \$1,594,782,940.

Fiscal Year 2021 YTD Estimate \$1,483,123,000

<u>Fiscal Year 2021 YTD Collections</u> **\$1,594,782,940**

Fiscal Year 2021 YTD Performance Exceeding estimates by \$111,659,940



As of the end of October the state has collected 35% of its total estimated yearly revenue of \$4,574,514,000. At this time, the state should have collected 32% of its yearly revenue. This current trend puts the state **on track** for meeting yearly revenue estimates.

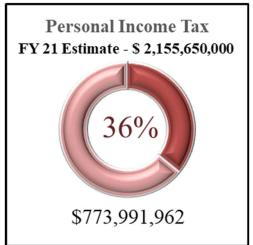
Personal Income Tax

Personal income tax (PIT) collections for the month were \$159,506,191. This figure is \$8,406,191 **above** the October estimate of \$151,100,000. The total year to date personal income tax collections for fiscal year 2021 are \$773,991,962.

Fiscal Year 2021 PIT YTD Estimate \$743,150,000

Fiscal Year 2021 PIT YTD Collections \$773,991,962

Fiscal Year 2021 PIT YTD Performance Exceeding estimates by \$30,841,962



As of the end of October the state has collected 36% of its total estimated PIT yearly collections of \$2,004,000,000. At this time the state should have collected 34% of its PIT yearly collections. This current trend puts the state **on track** for meeting the PIT yearly collections estimate.

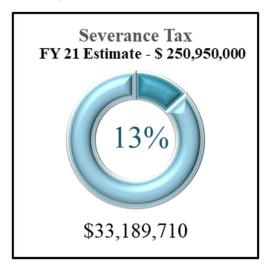
Severance Tax

Severance tax collections for October were \$10,575,239. This figure is \$6,375,239 **above** the monthly estimate of \$4,200,000. Total severance tax collections for fiscal year 2021 are \$33,189,710.

Fiscal Year 2021 YTD Severance Tax Estimate **\$21,000,000**

Fiscal Year 2021 YTD Severance Tax Collections \$33,189,710

Fiscal Year 2021 Severance Tax YTD Performance Exceeding estimates by \$12,189,710



As of the end of October the state has collected 13% of its total yearly collections of \$361,7000,000. At this time the state should have collected 8% of its yearly severance tax collections. This current trend puts the state **on track** for meeting the yearly severance tax collection estimate.

Other Notable Collections

Consumer Sales and Service Tax collections for the month were \$3,896,029 **above** the October estimate of \$103,400,000 at \$107,296,029.

Tobacco Products Tax collections for October were \$10,575,239. These collections were **below** the monthly estimate of \$12,600,000 by \$2,024,761.

Lottery

Total gross lottery collections for September were \$91,304,000. This figure is \$9,830,000 **above** the monthly estimate of \$81,474,000. Total gross lottery collections for fiscal year 2021 are \$278,882,000.

		Lottery I	Revenues	*		
		September 2	2020		Fiscal Yea	r
	Actual	Projected	Difference	Actual	Projected	Difference
Lottery Fund	13,619	13,053	566	38,903	40,835	-1,932
Excess Lottery Fund	23,059	19,497	3,562	71,671	58,738	12,933
Total	36,678	32,550	4,128	110,574	99,573	11,001

*In Thousands

Please note that Lottery Revenues are distinct from General Revenues and are not included in total General Revenue collections. This section is for informational purposes only.

Rainy Day Funds

Revenue Shortfall Reserve Fund (Rainy Day A) balance as of October 31, 2020 is \$387,154,474

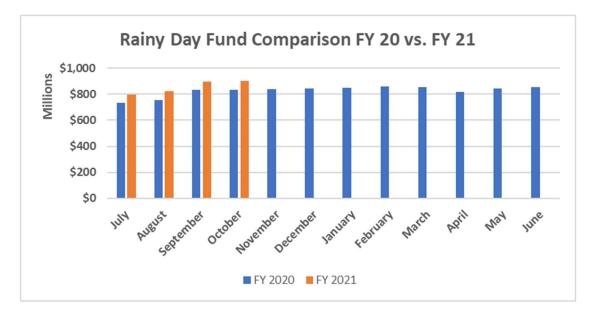
Revenue Shortfall Reserve Fund (Rainy Day A) same time last year: \$362,970,521

Revenue Shortfall Reserve Fund – Part B (Rainy Day B) balance as of October 31, 2019 is \$515,331,709

Revenue Shortfall Reserve Fund – Part B (Rainy Day B) balance same time last year: \$468,608,300

Total Balance of Revenue Shortfall Reserve Funds (Funds A+B) as of October 31, 2019: \$902,486,183

Total Balance of Revenue Shortfall Reserve Funds (Funds A+B) same time last year: \$831,578,821



Addition copies of this document may be requested by emailing <u>senate.finance@wvsenate.gov</u>

*Numbers in this report are rounded

** These numbers are final, as reported through the WVOasis on November 2, 2020, and have been formally released by the Governor's Budget Office.

Follow the Senate Finance Committee on Twitter @WVSenFin.



SENATE COMMITTEE ON FINANCE

Fiscal Year Comparison (FY 21 vs FY 20)



Prepared by: Chris DeWitte and Ben Agsten

* All Numbers in Report are Rounded and Expressed in Thousands	
--	--

		Gener	al Revenue	e Collection	IS		_
	00	tober FY 2	021	0	ctober FY 2	020	
	Estimate	Collections	Difference	Estimate	Collections	Difference	Year over Year Growth
Personal Income Tax	151,100	159,506	8,406	165,000	157,578	(7,422)	1%
Sales and Use Tax	103,400	107,296	3,896	101,600	101,179	(421)	6%
Severance Tax	4,200	10,575	6,375	14,900	8,157	(6,743)	30%
Corporate Net Income Ta	5,000	10,734	5,734	3,000	13,611	10,611	-21%
Tobacco Tax	12,600	10,575	(2,025)	14,300	15,394	1,094	-31%
All Other Taxes	58,207	57,108	(1,099)	58,766	58,387	(379)	-2%
Totals	334,507	355,794	21,287	357,566	354,306	(3,260)	0%

	YTD	Fiscal Year	r 2021	YT1	D Fiscal Yea	r 2020	
	Estimate	Collections	Difference	Estimate	Collections	Difference	Year over Year Growth
Personal Income Tax	743,150	773,991	30,841	690,100	661,140	(28,960)	17%
Sales and Use Tax	438,900	458,024	19,124	433,900	431,472	(2,428)	6%
Severance Tax	21,000	33,189	12,189	100,550	67,411	(33,139)	-51%
Corporate Net Income Ta	67,500	116,502	49,002	41,100	63,859	22,759	82%
Tobacco Tax	55,200	59,856	4,656	62,800	58,280	(4,520)	3%
All Other Taxes	157,373	153,220	(4,153)	157,006	170,242	13,236	-10%
Totals	1,483,123	1,594,782	111,659	1,485,456	1,452,404	(33,052)	10%

		Fis	sca	l Year 20)21	•	F	isc	al Year 20)20		
		I onthly llections		umulitive Estimate	С	Total ollections	Monthly ollections		Cumulitive Estimate	(Total Collections	Year over Year Growth Total Collections
July	\$	483,965	\$	439,476	\$	483,965	\$ 284,681	\$	317,650	\$	284,681	70%
August	\$	331,402	\$	735,027	\$	815,367	\$ 336,147	\$	670,649	\$	620,828	31%
September	s	423,620	\$	1,148,616	\$	1,238,987	\$ 477,269	\$	1,127,890	\$	1,098,097	13%
October	s	355,794	\$	1,483,123	\$	1,594,781	\$ 354,306	s	1,485,456	\$	1,452,403	10%
November		-	\$	1,805,565	\$	-	\$ 322,906	\$	1,815,584	\$	1,775,309	-100%
December		-	\$	2,192,328	\$	-	\$ 428,236	Ş	2,236,936	\$	2,203,545	-100%
January*		-	\$	2,590,382	\$	-	\$ 437,531	\$	2,661,477	\$	2,641,076	-100%
February		-	\$	2,877,826	\$	-	\$ 299,449	Ş	2,959,242	\$	2,940,525	-100%
March		-	\$	3,226,076	\$	-	\$ 362,784	\$	3,309,734	\$	3,303,309	-100%
April*		-	\$	3,763,955	\$	-	\$ 388,531	\$	3,890,541	\$	3,691,840	-100%
May		-	\$	4,102,712	\$	-	\$ 296,789	\$	4,224,984	\$	3,988,629	-100%
June		-	\$	4,574,514	\$	-1	\$ 438,827	\$	4,494,857	\$	4,427,456	-100%

Ref Profer Key of 16 Center Key of 16	\$ 1,594,782,941.34	\$355,794,197.57	\$11,272,016.81	\$367,066,214.38	\$1,238,988,743.77		Total
Central Keyrenue Central Keyrenue	1,188,177.00	323,221	1	323,221.00	864,956.00	REFUNDABLE CREDIT REIMB LTY	27
Net Profer Current Month Month YTD Current Month Refunds Current	16,628,160.38	5,277,500.73		5,277,500.73	11,350,659.65	HB 102 LOTTERY TRANSFERS	25
Central Month Current Month Mat Mat Mat Mat Mat Mat Current Month Current	269,050.27	102,093.15	-	102,093.15	166,957.12	LIQUOR LICENSE RENEWAL	23
Met Prior Current Month Retunds Current	33,189,711.56	10,575,239.23		10,575,239.23	22,614,472.33	SEVERANCE TAX	21
Ide Prior Current Month Retunds Net Net Net Net Net Net Net Net Current Month Current Month Current Month Net Net Net Net Net Net Net Net Net							

Run Date: 11/01/2020 Run Time: 4:07:31 PM