
# 2014 West Virginia Annual Automobile Survey





# **Table of Contents**

Introduction	3
Section I assumptions	3
Section II assumptions	5
Additional Information about the Sampled Companies	9
Frequently Asked Questions—General	10
Frequently Asked Questions—Teenage Drivers	12
SECTION I 2014 Auto Insurance Survey Responses	13
18 yr. Male, single	14
18 yr. Female, single	16
25 yr. Male, single	18
25 yr. Female, single	20
35 yr. Male, married	22
35 yr. Female, married	24
48 yr. Male, married	26
48 yr. Female, married	28
62 yr. Male, married	30
62 yr. Female, married	32
Section I—Discussion.	34
1 Market Share	34
2 Regional Differences in Auto Rates	36
3 Year-to-Year Changes in Rates	36
Estimate of vehicles insured at minimum limits in WV	40
SECTION II Comparison of auto insurance costs to surrounding States	42
State Minimum Requirements Comparison	43
48 yr. Male, married	43
48 yr. Female, married	46
\$100/\$300/\$50 BI/PD + UM Comparison (No-Fault premiums segregated)	49
48 yr. Male, married	49
48 yr. Female, married	52
Section II Discussion	55

SECTION III West Virginia Personal Auto Insurance Market 2006-2013	61
2006, WV, Licensed Companies	62
2007, WV, Licensed Companies	65
2008, WV, Licensed Companies	68
2009, WV, Licensed Companies	71
2010, WV, Licensed Companies	74
2011, WV, Licensed Companies	77
2012, WV, Licensed Companies	80
2013, WV, Licensed Companies	83
Section III—Discussion	86
Summary	
Glossary of Auto Insurance Terms	
Appendix:	100

#### Introduction

West Virginia Code Chapter 33, Article 20, Section 19 requires the Offices of the Insurance Commissioner to publish annually a list of current premium rates for minimum automobile liability insurance.

**Section I** of this report contains auto rates for writers of mandatory coverage limits as set forth in §17D-4-2 of the West Virginia Code. Only liability and uninsured motorist insurance premium data were collected because the Code does not require comprehensive, collision, medical payments, underinsured motorist, or any other additional or special coverage. For the 2014 Survey, **Section II** of the report lists auto rates for selected West Virginia border cities as well as for neighboring cities in the surrounding States. This information is presented at both State required minimum limits of insurance (*which will vary from State to State*) as well as on a comparable limit basis.

#### **Section I assumptions**

Comparing auto insurance rates is somewhat complex. These rates will vary due to many factors, including the driver's age or sex, garaging location, the type of vehicle and household makeup, just to name a few. In order to simplify the comparisons, specific driver criteria and certain levels of coverage have been assumed so as to obtain premiums which are only for the purposes of comparison. The coverage which is included in the comparison examples in this Section meet only the minimum insurance requirements of our *financial* responsibility limits law §17D-4-2. These amounts are: \$20,000 bodily injury liability per person, \$40,000 bodily injury liability per accident, and \$10,000 property damage liability per event. This is commonly referred to as "20/40/10" liability coverage. Similarly, 20/40/10 coverage for uninsured motorists insurance is also mandatory in accordance with §33-6-31 and therefore has also been included in all of the rating examples. All rates shown in this report were requested to be provided on an annual basis. The "preferred/standard" writing company premiums will generally assume that the hypothetical drivers have not incurred any moving violations, license suspensions, or chargeable accidents during their experience rating period and that they have also maintained continuous auto insurance as is required by law. The "non-standard" writing company premiums generally apply to drivers who may have incidents on their driving records, or who have otherwise failed to maintain compulsory auto insurance as required by law. Note, however, that no accident or moving violations are assumed in the rating examples for either category of writing company. The exact written instructions provided to every company participating in the survey are included in the Appendix of this report.

For more information about compulsory insurance, please contact us:

West Virginia Offices of the Insurance Commissioner 1124 Smith Street P.O. Box 50540 Charleston, WV 25301 304-558-3386 or 1-888-TRY-WVIC http://www.wvinsurance.gov As has been done historically, ten hypothetical drivers were selected for this portion of the survey. These vary <u>only</u> with respect to their ages, sex, marital status, and annual mileage driven. The sample risks included in the survey are:



An 18 year old single <u>male</u> who has two years of driving experience, is the principal operator of the vehicle, who regularly commutes to-and-from school, and averages driving about 10,000 miles per year.



An 18 year old single <u>female</u> who has two years of driving experience, is the principal operator of the vehicle, who regularly commutes to-and-from school, and averages driving about 10,000 miles per year.



A 25 year old single <u>male</u> who has eight years of driving experience, is the principal operator of the vehicle, who regularly commutes ten miles one-way to work, and averages driving about 20,000 miles per year.



A 25 year old single <u>female</u> who has eight years of driving experience, is the principal operator of the vehicle, who regularly commutes ten miles one-way to work, and averages driving about 20,000 miles per year.



A 35 year old married <u>male</u> who has nineteen years of driving experience, is the principal operator of the vehicle, who regularly commutes ten miles one-way to work, and averages driving about 20,000 miles per year.



A 35 year old married <u>female</u> who has nineteen years of driving experience, is the principal operator of the vehicle, who regularly commutes ten miles one-way to work, and averages driving about 20,000 miles per year.



A 48 year old married male who has thirty-two years of driving experience, is the principal operator of the vehicle, who regularly commutes ten miles one-way to work, and averages driving about 20,000 miles per year.



A 48 year old married <u>female</u> who has thirty-two years of driving experience, is the principal operator of the vehicle, who regularly commutes ten miles one-way to work, and averages driving about 20,000 miles per year.



A **62** year old **married** <u>male</u> who has forty-six years of driving experience, is the principal operator of the vehicle, does not regularly commute (pleasure usage only), and averages driving about 12,000 miles per year.



A **62** year old **married** <u>female</u> who has forty-six years of driving experience, is the principal operator of the vehicle, does not regularly commute (pleasure usage only), and averages driving about 12,000 miles per year.

The premiums for each example driver are provided for ten cities: Beckley, Bluefield, Charleston, Clarksburg, Huntington, Martinsburg, Morgantown, Parkersburg, Wheeling and Williamson. Each page of this Section of the report contains one of the distinct driver-types. Five of the ten cities appear alphabetically on a given page and the remaining five cities will appear on the following page for the same driver-type. On every third page, the example driver-type will change. As it is now commonplace that companies vary their premiums based upon the specific garaging zip code of a risk, and several of the cities included in the survey have multiple zip codes associated with them, specific zip codes have been selected to better ensure that the intra-city rates being provided are indeed based upon comparable criteria. For the survey, the following zip codes by city were assigned for the purpose of responding to the survey:

City	(Zip Code)
Beckley	(25801)
Bluefield	(24701)
Charleston	(25303)
Clarksburg	(26301)
Huntington	(25701)
Martinsburg	(25401)
Morgantown	(26505)
Parkersburg	(26101)
Wheeling	(26003)
Williamson	(25661)

While the examples selected will most likely not fit your situation, they do provide a relative guideline. Your exact rate would be based on each company's individual underwriting and rating rules, and because companies vary greatly in those criteria, it is always advisable to get quotes from several companies using the same coverage and limits when shopping for insurance.

#### **Section II assumptions**

As was initiated during the 2008 survey, six West Virginia cities were selected which are located at or very near to our State's borders. For each of the West Virginia cities, at least one nearby city located in a neighboring State was also surveyed for the purposes of establishing a State to State comparison. Because the minimum amounts and types of insurance vary from State to State, two distinct comparisons were made. The first comparison was made on a minimum required limits, or on a minimum cost-to-cost basis. In other words, premiums were provided for only the minimum amount and type of coverage required by the law of the State in which the city is located, and this comparison provides some insight about how the different mandatory limits and coverage in each State impact the by-State premiums, and how the actual basic expenses of individuals who are only insured at State minimum levels compare from State to State. The second comparison attempts to obtain premiums on a more equitable basis by comparing premiums for the same limit of coverage between each of the selected cities. In other words, all premiums are for the same level and type of coverage (to the degree that the same is possible due to variances in State insurance laws). While not every company surveyed was capable of writing personal auto insurance in every State surrounding West Virginia, several of the surveyed companies were able to provide a rate for every surveyed city, and comparing the rates of only these companies provides a fairly equitable basis of comparison.

Similar to the procedure of **Section I**, only two different operators were chosen for this portion of the survey:



A 48 year old married <u>male</u> who has thirty-two years of driving experience, is the principal operator of the vehicle, who regularly commutes ten miles one-way to work, and averages driving about 20,000 miles per year.



A 48 year old married <u>female</u> who has thirty-two years of driving experience, is the principal operator of the vehicle, who regularly commutes ten miles one-way to work, and averages driving about 20,000 miles per year.

The minimum amounts and types of coverage for the six West Virginia cities surveyed are the same as were requested for <u>Section I</u> of the survey (*Bodily Injury and Property Damage Liability at \$20/\$40/\$10* and *Uninsured Motorist Bodily Injury and Property Damage [UM] at \$20/\$40/\$10*). The selected zip codes for these cities were also the same as examined for **Section I**.

The amounts and types of coverages for the surrounding States (*under the minimum requirements for each of those States*) are:

Kentucky:

خاس.

Liability at \$25/\$50/\$10, and Personal Injury Protection [PIP] Coverage

Maryland:

1

Liability at \$30/\$60/\$15, PIP, UM, & UIM [Underinsured Motorist Coverage]

Ohio:

Liability at \$25/\$50/\$25

Pennsylvania:

Liability at \$15/\$30/\$5 and Medical Payments [MP] Coverage

Virginia:

Liability at \$25/\$50/\$20, UM, & UIM [Underinsured Motorist Coverage]

The second portion of this section of the survey requested that each of the premiums provided for each of the selected cities should afford coverage at the same limit and type of coverage. The premiums provided for each of the cities then would <u>not</u> vary by the amounts and types of coverage being provided by State except in those States where PIP or UIM coverage is mandatory. (*Albeit that in the no-fault insurance States where first party medical coverage such as PIP is either required or is otherwise available, generally an increase in the cost associated with obtaining that coverage is somewhat offset by an associated decrease in the cost of obtaining the liability portion of coverage). This section then proceeds to compare the rates of each of the surveyed cities with the following limits and coverage for each of the following States:* 

Kentucky: Liability at \$100/\$300/\$50, UM at \$100/\$300/\$50, and PIP (*stated separately*)

Maryland: Liability at \$100/\$300/\$50, UM & UIM at \$100/\$300/\$50, and PIP (*stated separately*)

Ohio: Liability at \$100/\$300/\$50, UM at \$100/\$300/\$50

Pennsylvania: Liability at \$100/\$300/\$50, UM at \$100/\$300/\$50, and MP (*stated separately*)

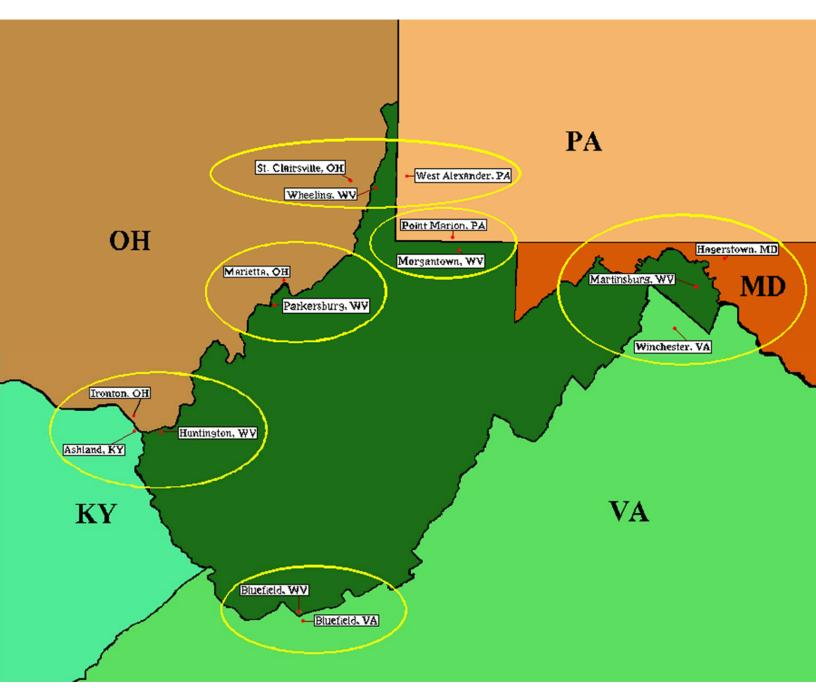
Virginia: Liability at \$100/\$300/\$50, UM & UIM at \$100/\$300/\$50

West Virginia: Liability at \$100/\$300/\$50, UM at \$100/\$300/\$50

As in **Section I**, specific zip codes were utilized for the cities in the surrounding States as well:

City	(Zip Code)
Ashland, KY	(41101)
Hagerstown, MD	(21740)
Ironton, OH	(45638)
Marietta, OH	(45750)
St. Clairsville, OH	(43950)
Point Marion, PA	(15474)
West Alexander, P.	A (15376)
Bluefield, VA	(24605)
Winchester, VA	(22601)

For the purposes of examining how the rates for personal auto insurance in West Virginia compare to those in our neighboring States, the following inter-state examples can then be examined:



Some comparison may then be drawn by examining the premium relationships between the following groups of cities:

Bluefield, West Virginia ⇔ Bluefield, Virginia

Huntington, West Virginia ⇔ Ashland, Kentucky ⇔ Ironton, Ohio

Parkersburg, West Virginia ⇔ Marietta, Ohio

Wheeling, West Virginia ⇔ St. Clairsville, Ohio ⇔ West Alexander, Pennsylvania

Morgantown, West Virginia ⇔ Point Marion, Pennsylvania

Martinsburg, West Virginia ⇔ Hagerstown, Maryland ⇔ Winchester, Virginia

# **Additional Information about the Sampled Companies**

The companies which appear in this report were selected for inclusion in the survey because their individual 2013 market shares by written premium volume (*the most recent available*) were among the top 50 active licensed companies writing business in West Virginia. A company's market share is determined by comparing the dollar amount of premiums that a given company had written in West Virginia during a given year to the total premiums written by all companies over the same period, for the same line of business. Thus, many active companies with smaller private passenger auto premium volumes do not appear in this survey. Specifically, in 2013 there were a total of 130 licensed companies reporting activity in West Virginia (*where activity is defined as either writing premiums, earning premiums, incurring losses or paying losses*) in the private passenger automobile line of insurance business, however only 53 companies have sample premiums shown in this survey, yet they comprise over 95% of the personal auto insurance premiums written in West Virginia during 2013.

The inclusion of any particular company's rates in this survey does not necessarily imply that they are accepting new business at any given time.

The companies have been divided into categories labeled "Preferred, Standard Companies" and "Non-Standard Companies." This is not a precise distinction, but rather is subject to some interpretation. Generally, the "Preferred, Standard Companies" write policies for the best drivers who have maintained continuous auto insurance coverage, whereas the "Non-Standard Companies" write policies for drivers who have one or more driving violation(s) or who have failed to maintain compulsory automobile insurance. The companies responding to the survey each made a selection to indicate whether the rates which they were providing were either "Standard" or "Non-Standard" rates. Non-standard Companies are those which are subject to the specific requirements of §33-6-31c and §114CSR37, and make use of what are otherwise known as "Substandard" rates.

As of the publication date of this survey, the following companies have specific eligibility requirements:

• Insurance through one of the USAA property and casualty insurance companies is generally available to U.S. military servicemen who are either currently serving, retired, or have a discharge type of "honorable" and the adult children and former spouses of USAA members:

United Service Automobile Association
USAA Casualty Insurance Company
USAA General Indemnity Company
Garrison Property and Casualty Insurance Company

• Eligibility for *Trumbull Insurance Company* or *Twin City Insurance Company* requires *AARP* Membership.

## Frequently Asked Questions—General

- **Q.** Is an insurance company obligated to issue an automobile insurance policy to me?
- A. No. Automobile insurance companies operating in West Virginia are not required to issue policies to all applicants. Each company has its own underwriting requirements and may decline to issue a policy if the applicant does not meet the company's criteria. However, also see the response to the question at the bottom of this page concerning the assigned risk plan ("AIPSO").
- **Q.** How much will my insurance cost?
- **A.** Prices vary widely. The type of automobile you drive, your driving record, your age, your gender, where you live, how much you drive, and even your credit usage history may affect the cost. Also, you may qualify for various discounts.
- **Q.** Will my rates go up or will I lose my insurance if I am involved in an accident or get a ticket?
- A. The answer depends upon whether the accident or ticket is your first or one of many, and whether you were determined to be at fault for the accident. Multiple accidents or moving violations within a specified time period are grounds for an insurance company to either cancel or non-renew your automobile insurance policy. Short of actual cancellation or nonrenewal, tickets for moving violations and at-fault accidents are often factored into the premium you will pay for your automobile insurance. If you are involved in an accident and it is determined that someone else was at-fault, then there will generally not be an increase in your premium due to the accident. Additionally, failing to maintain continuous auto insurance coverage is generally viewed by auto insurers as a negative indicator of your specific exposure to future loss. Talk to your agent to become familiar with what your specific insurance company does.
- **Q.** How can I obtain insurance if I have been rejected by several companies?
- A. If all attempts fail and you are unable to obtain automobile insurance, any licensed agent may obtain insurance for you through the West Virginia Assigned Risk Plan ("AIPSO" or the Auto Insurance Plan Services Office). AIPSO should be a last resort because the premium is generally substantially higher than that of any of the voluntary insurance companies. AIPSO is designed to provide a means by which risks that in good faith are entitled to automobile liability insurance, but are unable to secure it in the voluntary market, may be assigned to an authorized insurance company. Comprehensive and collision coverage are available, subject to a deductible, but cannot be purchased separately from the liability insurance. Non-owned vehicles in which you have an insurable interest as well as commercial vehicles may also be insured with AIPSO.

#### Frequently Asked Questions—Continued

- **Q**. Do I have a grace period for the payment of my automobile insurance premium?
- **A**. No. There is no grace period in an automobile insurance policy, therefore it is imperative that the insurance company receive the premium on or before the date it is due. If time is short, you may want to contact your agent to make arrangements for the payment of your premium at the agency. You may also have an option to submit the payment electronically.
- **Q.** If I call an agent for a quote of auto insurance premiums and later decide to apply for a policy based on the rate that was quoted, is the company bound to provide coverage using that rate?
- **A.** No. The quote is merely a tentative offer of insurance coverage using an expected premium based upon the information that you had provided to them. The insurance company will determine the final premium if it later elects to issue the policy.
- **Q.** Will the insurance company settle my claim based on the lowest repair estimate I submit?
- **A.** Perhaps. If a company feels the repair estimates submitted are too high, they have the right to check elsewhere. However, if they direct an insured to a specific shop, they are giving an implied warranty on that shop's workmanship and must stand behind the work.
- Q. Under the terms of the collision coverage in my automobile policy, do I have the right to make the decision as to whether repair, replace or receive cash for my wrecked automobile?
- **A.** No. That is one of the rights given to the company under your policy.
- Q. I recently had an accident in my five year old automobile and the company wants to repair it by using after market crash parts (i.e. parts not manufactured by the original manufacturer). Can they do this?
- A. Insurance companies may not require the use of after market crash parts on motor vehicles requiring repair in the current year of their manufacture or the two following years. (i.e. this only applies to vehicles 3 years old or less, otherwise it is permissible.) For further information about this issue, contact the West Virginia Offices of the Insurance Commissioner's Consumer Services Division at 1-888-TRY-WVIC.

## Frequently Asked Questions—Teenage Drivers

In every country in the world where cars are a common mode of transportation, teenagers are disproportionately involved in motor vehicle crashes. The seriousness of this problem has been recognized for decades but most public policies have had little impact on the problem. Newer approaches, such as graduated licensing systems, have been enacted in some states to try to reduce teenage crashes and the deaths and injuries they cause.

- **Q.** Why are insurance premium rates for teenagers so high?
- **A.** Teenage drivers have very high rates of both fatal and nonfatal crashes compared with drivers of other ages. Mile for mile, teenagers are involved in three times as many fatal crashes as all other drivers.
- **Q.** How serious is the teenage motor vehicle crash problem?
- **A.** In 2011, according to *National Highway Traffic Safety Administration* data, 1,987 young drivers aged 15-20 died in the United States from motor vehicle crash injuries. Motor vehicle crashes are the leading cause of death for 15-20 year olds. During 2011, 10 percent of all drivers involved in police reported crashes were young drivers.
- **Q.** How do crashes involving teenagers differ from those of other drivers?
- **A.** Teenagers not only have higher crash rates than other age groups but their crashes are different. Analysis of fatal crash data indicate that teenage drivers are: more likely to be at-fault in their crashes; their crashes often involve speeding; they are often single vehicle crashes; their crashes are often at night and involve the use of smaller and older cars compared to adults.
- **Q.** How do teenage crash rates compare with rates among elderly drivers?
- **A.** Although elderly drivers' mileage-based crash rates are as high as teenagers', older drivers have lower insurance rates. The fact that relatively few elderly drivers are involved in crashes, despite their high crash risk, is because elderly people with licenses drive fewer miles on average than do younger drivers.
- **Q.** Can I be added to my parents' automobile insurance policy?
- **A.** If you reside in your parents' household and operate a motor vehicle listed on your parents' policy, then you may be added to your parents' policy; however, depending upon the age and the driving record of the newly added operator, the cost of the policy may increase. If you have your own automobile, your parents' company may also sell you a separate policy but at a different rate than that of your parents.

# **SECTION I**

**2014 Auto Insurance Survey Responses** 

18 yr. Male, single, principal operator, no accidents or violations, Commutes to school, 10,000 miles annually.

Allstate Prop & Cas Co	Preferred/Standard Companies	Beckley	Bluefield	Charleston	Clarksburg	Huntington
American National P & C Co         \$1,160         \$1,222         \$1,124         \$968         \$1,172           Auto Club Prop Cas Ins Co         \$1,408         \$1,408         \$1,409         \$3,424         \$3,768           Economy Premier Assurance Co         \$1,408         \$1,408         \$1,673         \$1,331         \$1,337         \$1,396           Encompass Home and Auto Ins Co         \$1,457         \$1,319         \$1,327         \$1,396           Encompass Ins Co of America         \$1,436         \$1,436         \$1,457         \$1,265         \$1,533           Erie Ins Prop & Cas Co         \$1,079         \$1,079         \$1,090         \$1,065         \$1,193           Esurance Property & Casualty         \$4,256         \$3,512         \$4,266         \$3,518         \$3,900           First Liberty Insurance Corp         \$2,416         \$2,416         \$2,538         \$1,929         \$2,224           GEICO Advantage         \$1,093         \$1,079         \$1,175         \$987         \$1,224           Hartford Accident and Ind Co         \$842         \$1,141         \$1,125         \$9,41         \$1,205           Hartford Casualty Insurance Co         \$842         \$1,457         \$1,506         \$2,534         \$1,962         \$2,370	_					
American National P & C Co         \$1,160         \$1,222         \$1,124         \$968         \$1,172           Auto Club Prop Cas Ins Co         \$1,408         \$1,408         \$1,409         \$3,424         \$3,768           Economy Premier Assurance Co         \$1,408         \$1,408         \$1,673         \$1,331         \$1,336           Encompass Home and Auto Ins Co         \$1,457         \$1,319         \$1,327         \$1,396           Encompass Ins Co of America         \$1,436         \$1,436         \$1,457         \$1,265         \$1,533           Erie Ins Prop & Cas Co         \$1,079         \$1,079         \$1,090         \$1,065         \$1,193           Esurance Property & Casualty         \$4,256         \$3,512         \$4,266         \$3,518         \$3,900           First Liberty Insurance Corp         \$2,416         \$2,416         \$2,538         \$1,929         \$2,234           GEICO Advantage         \$1,093         \$1,079         \$1,175         \$987         \$1,224           Hartford Accident and Ind Co         \$842         \$1,141         \$1,125         \$9,41         \$4,90           Hartford Casualty Insurance Co         \$882         \$882         \$81,77         \$997         \$1,214         \$1,26           Horace Aman Ins Co	· · · · · · · · · · · · · · · · · · ·			\$1,396	\$1,284	\$1,482
Auto Club Prop Cas Ins Co         \$4,297         \$3,769         \$4,109         \$3,424         \$3,768           Economy Premier Assurance Co         \$1,408         \$1,607         \$1,357         \$1,351         \$1,336           Encompass Home and Auto Ins Co         \$1,862         \$1,862         \$1,828         \$1,627         \$1,985           Encompass Indemnity Co         \$1,436         \$1,436         \$1,457         \$1,265         \$1,533           Erie Ins Prop & Cas Co         \$1,079         \$1,079         \$1,090         \$1,065         \$1,193           Esurance Property & Casualty         \$4,256         \$3,512         \$4,256         \$3,518         \$3,900           First Liberty Insurance Corp         \$2,416         \$2,538         \$1,929         \$2,234           GEICO Choice         \$1,174         \$1,174         \$1,124         \$1,025         \$1,143           GEICO Choice         \$1,144         \$1,144         \$1,122         \$1,044         \$1,276           GEICO Choice         \$1,144         \$1,144         \$1,122         \$1,044         \$1,276           GEICO Advantage         \$1,093         \$1,180         \$1,189         \$1,172         \$490           Harriford Accident and Ind Co         \$889         \$1,809	<u>-</u>	\$1,160	\$1,222	\$1,124	\$968	\$1,172
Economy Premier Assurance Co	Auto Club Prop Cas Ins Co				\$3,424	
Encompass Home and Auto Ins Co         \$1,457         \$1,319         \$1,327         \$1,395           Encompass Indemnity Co         \$1,862         \$1,862         \$1,828         \$1,627         \$1,985           Encompass Ins Co of America         \$1,436         \$1,479         \$1,065         \$1,533           Erie Ins Prop & Cas Co         \$1,079         \$1,079         \$1,090         \$1,065         \$1,193           Esurance Property & Casualty         \$4,256         \$3,512         \$4,256         \$3,518         \$3,090           First Liberty Insurance Corp         \$2,416         \$2,518         \$1,092         \$1,124         \$1,025         \$1,143           GEICO Choice         \$1,079         \$1,079         \$1,124         \$1,025         \$1,144           GEICO Advantage         \$1,093         \$1,093         \$1,175         \$987         \$1,224           Hartford Accident and Ind Co         \$869         \$1,180         \$1,189         \$1,172         \$490           Hartford Accident and Insurance Co         \$842         \$1,145         \$1,144         \$1,122         \$470           Horace Mann Ins Co         \$882         \$882         \$1,149         \$1,144         \$1,128           Liberty Mutual Fire Ins         \$6         \$1,566 <td>-</td> <td>\$1,408</td> <td></td> <td>\$1,673</td> <td></td> <td></td>	-	\$1,408		\$1,673		
Encompass Indemnity Co	•			\$1,379		
Encompass Ins Co of America         \$1,436         \$1,436         \$1,437         \$1,265         \$1,533           Erie Ins Prop & Cas Co         \$1,079         \$1,079         \$1,090         \$1,065         \$1,193           Esurance Property & Casualty         \$4,256         \$3,512         \$4,256         \$3,518         \$3,900           First Liberty Insurance Corp         \$2,416         \$2,416         \$2,538         \$1,929         \$2,234           GEICO Choice         \$1,079         \$1,079         \$1,124         \$1,025         \$1,143           GEICO Choice         \$1,144         \$1,124         \$1,225         \$1,044         \$1,276           GEICO Advantage         \$1,093         \$1,093         \$1,175         \$987         \$1,224           Hartford Accident and Ind Co         \$869         \$1,180         \$1,175         \$987         \$1,224           Hartford Casualty Insurance Co         \$882         \$1,180         \$1,179         \$921         \$1,210           Horace Mann Ins Co         \$882         \$882         \$1,179         \$921         \$1,210           Horace Mann Ins Co         \$2,682         \$2,682         \$2,322         \$2,147         \$2,483           Liberty Mutual Fire Ins Co         \$2,682         \$2,682	_			\$1,828		\$1,985
Erie Ins Prop & Cas Co	÷		\$1,436			\$1,533
Esurance Property & Casualty   S4,256   S3,512   \$4,256   \$3,518   \$3,900   First Liberty Insurance Corp   \$2,416   \$2,416   \$2,538   \$1,929   \$2,234   \$3,000   \$2,416   \$2,416   \$2,538   \$1,929   \$2,234   \$3,000   \$2,000   \$1,007   \$1,124   \$1,025   \$1,044   \$1,276   \$2,100   \$1,009   \$1,124   \$1,025   \$1,044   \$1,276   \$2,100   \$1,009   \$1,175   \$987   \$1,224   \$1,007   \$4,000   \$1,009   \$1,180   \$1,187   \$987   \$1,224   \$1,007   \$4,000   \$1,180   \$1,189   \$1,172   \$490   \$1,000   \$1,000   \$1,180   \$1,189   \$1,172   \$490   \$1,000   \$1,000   \$1,180   \$1,189   \$1,172   \$490   \$1,000   \$1,000   \$1,160   \$2,354   \$1,962   \$2,370   \$2,572   \$2,685   \$1,000   \$1,506   \$1,506   \$1,605   \$3,296   \$3,267   \$3,127   \$3,248   \$4,000   \$1,000   \$1,506   \$1,645   \$1,285   \$1,846   \$4,000   \$1,000   \$1,000   \$1,100   \$1,100   \$1,126   \$1,237   \$4,000   \$4,000   \$4,000   \$1,						\$1,193
First Liberty Insurance Corp   \$2,416   \$2,416   \$2,538   \$1,929   \$2,234	_					
Garrison Property & Casualty Co         \$1,079         \$1,1079         \$1,124         \$1,025         \$1,143           GEICO Choice         \$1,144         \$1,144         \$1,125         \$1,044         \$1,275           GEICO Advantage         \$1,093         \$1,175         \$987         \$1,224           Hartford Accident and Ind Co         \$869         \$1,180         \$1,189         \$1,172         \$490           Hartford Casualty Insurance Co         \$842         \$1,145         \$1,144         \$1,128         \$470           Horace Mann Ins Co         \$882         \$882         \$1,179         \$921         \$1,210           Horace Mann P & C Ins Co         \$1,760         \$1,760         \$2,354         \$1,962         \$2,370           Liberty Mutual Fire Ins Co         \$2,682         \$2,282         \$2,2147         \$2,483           LM General Insurance Co         \$2,731         \$2,732         \$2,376         \$2,572         \$2,685           LM Insurance Corp         \$3,305         \$3,296         \$2,867         \$3,127         \$3,248           Metropolitan Casualty Ins Co         \$1,506         \$1,506         \$1,645         \$1,285         \$1,846           Met. Direct P & C Ins Co         \$1,291         \$1,291         \$1,419						
GEICO Choice         \$1,144         \$1,144         \$1,225         \$1,044         \$1,276           GEICO Advantage         \$1,093         \$1,093         \$1,175         \$987         \$1,224           Hartford Accident and Ind Co         \$869         \$1,180         \$1,189         \$1,172         \$490           Hartford Casualty Insurance Co         \$842         \$1,145         \$1,144         \$1,128         \$470           Horace Mann P & C Ins Co         \$1,760         \$1,760         \$2,582         \$2,354         \$1,962         \$2,370           Liberry Mutual Fire Ins Co         \$2,682         \$2,682         \$2,822         \$2,147         \$2,483           LM General Insurance Cor         \$2,731         \$2,732         \$2,376         \$2,572         \$2,685           LM Insurance Corp         \$3,305         \$3,3296         \$2,867         \$3,127         \$3,248           Metropolitan Casualty Ins Co         \$1,506         \$1,645         \$1,285         \$1,846           Met. Direct P & C Ins Co         \$1,507         \$1,607         \$1,918         \$1,502         \$1,967           Metropolitan P and C Ins Co         \$1,607         \$1,918         \$1,502         \$1,967           Mational General Assur Co         \$1,868         \$1,808<						
Selfc   Self						
Hartford Accident and Ind Co						
Hariford Casualty Insurance Co	- C					
Horace Mann Ins Co	· ·					
Horace Mann P & C Ins Co	· ·					
Liberty Mutual Fire Ins Co         \$2,682         \$2,682         \$2,822         \$2,147         \$2,483           LM General Insurance Co         \$2,731         \$2,732         \$2,376         \$2,572         \$2,685           LM Insurance Corp         \$3,305         \$3,296         \$2,867         \$3,127         \$3,248           Metropolitan Casualty Ins Co         \$1,506         \$1,506         \$1,645         \$1,285         \$1,846           Met. Direct P & C Ins Co         \$1,607         \$1,607         \$1,410         \$1,126         \$1,237           Metropolitan P and C Ins Co         \$1,607         \$1,607         \$1,918         \$1,502         \$1,967           Motorists Mutual Ins Co         \$2,332         \$2,332         \$2,345         \$1,556         \$2,379           National General Assur Co         \$1,868         \$1,868         \$1,966         \$1,435         \$2,000           Nationwide Ins Co of America         \$1,266         \$1,480         \$1,518         \$1,1415         \$1,413           Nationwide Property & Casualty Co         \$1,626         \$1,899         \$1,964         \$1,487         \$1,835           Nationwide Mutual Ins Co         \$1,626         \$1,899         \$1,964         \$1,487         \$1,835           Sajeco Ins Co of						
LM General Insurance Co         \$2,731         \$2,732         \$2,376         \$2,572         \$2,685           LM Insurance Corp         \$3,305         \$3,296         \$2,867         \$3,127         \$3,248           Metropolitan Casualty Ins Co         \$1,506         \$1,506         \$1,645         \$1,285         \$1,846           Met. Direct P & C Ins Co         \$1,607         \$1,291         \$1,410         \$1,126         \$1,237           Metropolitan P and C Ins Co         \$1,607         \$1,607         \$1,918         \$1,502         \$1,967           Motorists Mutual Ins Co         \$2,332         \$2,332         \$2,345         \$1,556         \$2,379           Nationwide Ins Co of America         \$1,666         \$1,480         \$1,518         \$1,145         \$1,435           Nationwide Mutual Ins Co         \$1,626         \$1,899         \$1,964         \$1,487         \$1,835           Nationwide Property & Casualty Co         \$1,840         \$2,151         \$2,227         \$1,682         \$2,080           Progressive Classic Ins Co         \$3,341         \$2,698         \$3,341         \$2,704         \$3,032           Progressive Max Ins Co         \$2,916         \$2,399         \$2,916         \$2,403         \$2,667           Safeco Ins Co of Amer						
LM Insurance Corp         \$3,305         \$3,296         \$2,867         \$3,127         \$3,248           Metropolitan Casualty Ins Co         \$1,506         \$1,506         \$1,645         \$1,285         \$1,846           Met. Direct P & C Ins Co         \$1,291         \$1,291         \$1,410         \$1,126         \$1,237           Metropolitan P and C Ins Co         \$1,607         \$1,607         \$1,918         \$1,502         \$1,967           Motorists Mutual Ins Co         \$2,332         \$2,332         \$2,345         \$1,556         \$2,379           National General Assur Co         \$1,868         \$1,868         \$1,966         \$1,435         \$2,000           Nationwide Ins Co of America         \$1,266         \$1,480         \$1,518         \$1,145         \$1,413           Nationwide Property & Casualty Co         \$1,626         \$1,899         \$1,964         \$1,487         \$1,835           Nationwide Property & Casualty Co         \$1,840         \$2,151         \$2,227         \$1,682         \$2,080           Progressive Classic Ins Co         \$3,341         \$2,698         \$3,341         \$2,704         \$3,032           Progressive Max Ins Co         \$2,916         \$2,399         \$2,916         \$2,403         \$2,667           Sate Auto	· ·					
Metropolitan Casualty Ins Co         \$1,506         \$1,506         \$1,645         \$1,285         \$1,846           Met. Direct P & C Ins Co         \$1,291         \$1,291         \$1,410         \$1,126         \$1,237           Metropolitan P and C Ins Co         \$1,607         \$1,607         \$1,918         \$1,502         \$1,967           Motorists Mutual Ins Co         \$2,332         \$2,332         \$2,345         \$1,556         \$2,379           National General Assur Co         \$1,868         \$1,868         \$1,868         \$1,966         \$1,435         \$2,000           Nationwide Ins Co of America         \$1,266         \$1,480         \$1,518         \$1,145         \$1,413           Nationwide Property & Casualty Co         \$1,626         \$1,899         \$1,964         \$1,487         \$1,835           Nationwide Property & Casualty Co         \$1,840         \$2,151         \$2,227         \$1,682         \$2,080           Progressive Classic Ins Co         \$3,341         \$2,698         \$3,341         \$2,704         \$3,032           Progressive Max Ins Co         \$2,916         \$2,399         \$2,916         \$2,403         \$2,667           Safeco Ins Co of America         \$2,798         \$2,798         \$2,692         \$2,287         \$2,669						
Met. Direct P & C Ins Co         \$1,291         \$1,291         \$1,410         \$1,126         \$1,237           Metropolitan P and C Ins Co         \$1,607         \$1,607         \$1,918         \$1,502         \$1,967           Motorists Mutual Ins Co         \$2,332         \$2,332         \$2,345         \$1,556         \$2,379           National General Assur Co         \$1,868         \$1,868         \$1,966         \$1,435         \$2,000           Nationwide Ins Co of America         \$1,266         \$1,480         \$1,518         \$1,145         \$1,413           Nationwide Property & Casualty Co         \$1,626         \$1,899         \$1,964         \$1,487         \$1,835           Nationwide Property & Casualty Co         \$1,840         \$2,151         \$2,227         \$1,682         \$2,080           Progressive Classic Ins Co         \$3,341         \$2,698         \$3,341         \$2,704         \$3,032           Progressive Max Ins Co         \$2,916         \$2,399         \$2,916         \$2,403         \$2,667           Safeco Ins Co of America         \$2,798         \$2,798         \$2,692         \$2,243         \$2,669           State Auto P & C Ins Co         \$2,880         \$2,880         \$3,199         \$2,468         \$3,121           State Fa	•					
Metropolitan P and C Ins Co         \$1,607         \$1,918         \$1,502         \$1,967           Motorists Mutual Ins Co         \$2,332         \$2,332         \$2,345         \$1,556         \$2,379           National General Assur Co         \$1,868         \$1,868         \$1,868         \$1,966         \$1,435         \$2,000           Nationwide Ins Co of America         \$1,266         \$1,480         \$1,518         \$1,145         \$1,413           Nationwide Mutual Ins Co         \$1,626         \$1,889         \$1,964         \$1,487         \$1,835           Nationwide Property & Casualty Co         \$1,840         \$2,151         \$2,227         \$1,682         \$2,080           Progressive Classic Ins Co         \$3,341         \$2,698         \$3,341         \$2,704         \$3,032           Progressive Max Ins Co         \$2,916         \$2,399         \$2,916         \$2,403         \$2,667           Safeco Ins Co of America         \$2,798         \$2,798         \$2,692         \$2,287         \$2,669           State Farm Fire and Cas Co         \$2,880         \$3,199         \$2,468         \$3,121           State Farm Mutual Auto Ins Co         \$1,960         \$1,597         \$1,743         \$1,429         \$1,776           Teachers Insurance Co						
Motorists Mutual Ins Co         \$2,332         \$2,332         \$2,345         \$1,556         \$2,379           National General Assur Co         \$1,868         \$1,868         \$1,966         \$1,435         \$2,000           Nationwide Ins Co of America         \$1,266         \$1,480         \$1,518         \$1,145         \$1,413           Nationwide Mutual Ins Co         \$1,626         \$1,899         \$1,964         \$1,487         \$1,835           Nationwide Property & Casualty Co         \$1,840         \$2,151         \$2,227         \$1,682         \$2,080           Progressive Classic Ins Co         \$3,341         \$2,698         \$3,341         \$2,704         \$3,032           Progressive Max Ins Co         \$2,916         \$2,399         \$2,916         \$2,403         \$2,667           Safeco Ins Co of America         \$2,798         \$2,798         \$2,692         \$2,287         \$2,669           State Farm Fire and Cas Co         \$2,472         \$2,016         \$2,199         \$1,806         \$2,241           State Farm Mutual Auto Ins Co         \$1,960         \$1,597         \$1,743         \$1,429         \$1,776           Teachers Insurance Co         \$2,034         \$2,034         \$2,731         \$2,268         \$2,740           United Services						
National General Assur Co         \$1,868         \$1,868         \$1,966         \$1,435         \$2,000           Nationwide Ins Co of America         \$1,266         \$1,480         \$1,518         \$1,145         \$1,413           Nationwide Mutual Ins Co         \$1,626         \$1,899         \$1,964         \$1,487         \$1,835           Nationwide Property & Casualty Co         \$1,840         \$2,151         \$2,227         \$1,682         \$2,080           Progressive Classic Ins Co         \$3,341         \$2,698         \$3,341         \$2,704         \$3,032           Progressive Max Ins Co         \$2,916         \$2,399         \$2,916         \$2,403         \$2,667           Safeco Ins Co of America         \$2,798         \$2,798         \$2,692         \$2,287         \$2,666           State Auto P & C Ins Co         \$2,880         \$3,199         \$2,468         \$3,121           State Farm Fire and Cas Co         \$2,472         \$2,016         \$2,199         \$1,806         \$2,241           State Farm Mutual Auto Ins Co         \$1,960         \$1,597         \$1,743         \$1,429         \$1,776           Teachers Insurance Co         \$2,034         \$2,034         \$2,731         \$2,268         \$2,740           United Services Auto Assoc	*					
Nationwide Ins Co of America         \$1,266         \$1,480         \$1,518         \$1,145         \$1,413           Nationwide Mutual Ins Co         \$1,626         \$1,899         \$1,964         \$1,487         \$1,835           Nationwide Property & Casualty Co         \$1,840         \$2,151         \$2,227         \$1,682         \$2,080           Progressive Classic Ins Co         \$3,341         \$2,698         \$3,341         \$2,704         \$3,032           Progressive Max Ins Co         \$2,916         \$2,399         \$2,916         \$2,403         \$2,667           Safeco Ins Co of America         \$2,798         \$2,798         \$2,692         \$2,287         \$2,669           State Auto P & Clns Co         \$2,880         \$2,880         \$3,199         \$2,468         \$3,121           State Farm Fire and Cas Co         \$2,472         \$2,016         \$2,199         \$1,806         \$2,241           State Farm Mutual Auto Ins Co         \$1,960         \$1,597         \$1,743         \$1,429         \$1,776           Teachers Insurance Co         \$2,034         \$2,034         \$2,731         \$2,268         \$2,740           United Services Auto Assoc         \$953         \$953         \$967         \$871         \$1,002           USAA Casualty Insurance						
Nationwide Mutual Ins Co         \$1,626         \$1,899         \$1,964         \$1,487         \$1,835           Nationwide Property & Casualty Co         \$1,840         \$2,151         \$2,227         \$1,682         \$2,080           Progressive Classic Ins Co         \$3,341         \$2,698         \$3,341         \$2,704         \$3,032           Progressive Max Ins Co         \$2,916         \$2,399         \$2,916         \$2,403         \$2,667           Safeco Ins Co of America         \$2,798         \$2,798         \$2,692         \$2,287         \$2,669           State Auto P & C Ins Co         \$2,880         \$2,880         \$3,199         \$2,468         \$3,121           State Farm Fire and Cas Co         \$2,472         \$2,016         \$2,199         \$1,806         \$2,241           State Farm Mutual Auto Ins Co         \$1,960         \$1,597         \$1,743         \$1,429         \$1,776           Teachers Insurance Co         \$2,034         \$2,034         \$2,731         \$2,268         \$2,740           United Services Auto Assoc         \$953         \$953         \$967         \$871         \$1,002           USAA Casualty Insurance Co         \$1,101         \$1,101         \$1,115         \$1,004         \$1,157           USAA General Indemnity C						
Nationwide Property & Casualty Co         \$1,840         \$2,151         \$2,227         \$1,682         \$2,080           Progressive Classic Ins Co         \$3,341         \$2,698         \$3,341         \$2,704         \$3,032           Progressive Max Ins Co         \$2,916         \$2,399         \$2,916         \$2,403         \$2,667           Safeco Ins Co of America         \$2,798         \$2,798         \$2,692         \$2,287         \$2,669           State Auto P & C Ins Co         \$2,880         \$2,880         \$3,199         \$2,468         \$3,121           State Farm Fire and Cas Co         \$2,472         \$2,016         \$2,199         \$1,806         \$2,241           State Farm Mutual Auto Ins Co         \$1,960         \$1,597         \$1,743         \$1,429         \$1,776           Teachers Insurance Co         \$2,034         \$2,034         \$2,731         \$2,268         \$2,740           United Services Auto Assoc         \$953         \$953         \$967         \$871         \$1,002           USAA Casualty Insurance Co         \$1,101         \$1,101         \$1,115         \$1,004         \$1,157           USAA General Indemnity Co         \$994         \$994         \$1,010         \$911         \$1,046           Westfield Insurance Co	· ·					
Progressive Classic Ins Co         \$3,341         \$2,698         \$3,341         \$2,704         \$3,032           Progressive Max Ins Co         \$2,916         \$2,399         \$2,916         \$2,403         \$2,667           Safeco Ins Co of America         \$2,798         \$2,798         \$2,692         \$2,287         \$2,669           State Auto P & C Ins Co         \$2,880         \$2,880         \$3,199         \$2,468         \$3,121           State Farm Fire and Cas Co         \$2,472         \$2,016         \$2,199         \$1,806         \$2,241           State Farm Mutual Auto Ins Co         \$1,960         \$1,597         \$1,743         \$1,429         \$1,776           Teachers Insurance Co         \$2,034         \$2,034         \$2,731         \$2,268         \$2,740           United Services Auto Assoc         \$953         \$953         \$967         \$871         \$1,002           USAA Casualty Insurance Co         \$1,101         \$1,101         \$1,115         \$1,004         \$1,157           USAA General Indemnity Co         \$994         \$994         \$1,010         \$911         \$1,046           Westfield Insurance Co         \$1,376         \$1,376         \$1,502         \$1,292         \$1,480           Non-Standard Companies						
Progressive Max Ins Co         \$2,916         \$2,399         \$2,916         \$2,403         \$2,667           Safeco Ins Co of America         \$2,798         \$2,798         \$2,692         \$2,287         \$2,669           State Auto P & C Ins Co         \$2,880         \$2,880         \$3,199         \$2,468         \$3,121           State Farm Fire and Cas Co         \$2,472         \$2,016         \$2,199         \$1,806         \$2,241           State Farm Mutual Auto Ins Co         \$1,960         \$1,597         \$1,743         \$1,429         \$1,776           Teachers Insurance Co         \$2,034         \$2,034         \$2,731         \$2,268         \$2,740           United Services Auto Assoc         \$953         \$953         \$967         \$871         \$1,002           USAA Casualty Insurance Co         \$1,101         \$1,115         \$1,004         \$1,157           USAA General Indemnity Co         \$994         \$994         \$1,010         \$911         \$1,046           Westfield Insurance Co         \$1,376         \$1,376         \$1,502         \$1,292         \$1,480           Non-Standard Companies         Beckley         Bluefield         Charleston         Clarksburg         Huntington           Allstate Indemnity Co         \$4,886						
Safeco Ins Co of America         \$2,798         \$2,798         \$2,692         \$2,287         \$2,669           State Auto P & C Ins Co         \$2,880         \$2,880         \$3,199         \$2,468         \$3,121           State Farm Fire and Cas Co         \$2,472         \$2,016         \$2,199         \$1,806         \$2,241           State Farm Mutual Auto Ins Co         \$1,960         \$1,597         \$1,743         \$1,429         \$1,776           Teachers Insurance Co         \$2,034         \$2,034         \$2,731         \$2,268         \$2,740           United Services Auto Assoc         \$953         \$953         \$967         \$871         \$1,002           USAA Casualty Insurance Co         \$1,101         \$1,101         \$1,115         \$1,004         \$1,157           USAA General Indemnity Co         \$994         \$994         \$1,010         \$911         \$1,046           Westfield Insurance Co         \$1,376         \$1,376         \$1,502         \$1,292         \$1,480           Non-Standard Companies         Beckley         Bluefield         Charleston         Clarksburg         Huntington           Allstate Indemnity Co         \$2,741         \$2,515         \$2,734         \$2,173         \$2,789           American Select Ins Co	=					
State Auto P & C Ins Co         \$2,880         \$2,880         \$3,199         \$2,468         \$3,121           State Farm Fire and Cas Co         \$2,472         \$2,016         \$2,199         \$1,806         \$2,241           State Farm Mutual Auto Ins Co         \$1,960         \$1,597         \$1,743         \$1,429         \$1,776           Teachers Insurance Co         \$2,034         \$2,034         \$2,731         \$2,268         \$2,740           United Services Auto Assoc         \$953         \$953         \$967         \$871         \$1,002           USAA Casualty Insurance Co         \$1,101         \$1,101         \$1,115         \$1,004         \$1,157           USAA General Indemnity Co         \$994         \$994         \$1,010         \$911         \$1,046           Westfield Insurance Co         \$1,376         \$1,376         \$1,502         \$1,292         \$1,480           Non-Standard Companies         Beckley         Bluefield         Charleston         Clarksburg         Huntington           Allstate Indemnity Co         \$2,741         \$2,515         \$2,734         \$2,173         \$2,789           American Select Ins Co         \$4,886         \$4,254         \$4,948         \$4,286         \$4,632           GEICO Secure         \$	•					
State Farm Fire and Cas Co         \$2,472         \$2,016         \$2,199         \$1,806         \$2,241           State Farm Mutual Auto Ins Co         \$1,960         \$1,597         \$1,743         \$1,429         \$1,776           Teachers Insurance Co         \$2,034         \$2,034         \$2,731         \$2,268         \$2,740           United Services Auto Assoc         \$953         \$953         \$967         \$871         \$1,002           USAA Casualty Insurance Co         \$1,101         \$1,101         \$1,115         \$1,004         \$1,157           USAA General Indemnity Co         \$994         \$994         \$1,010         \$911         \$1,046           Westfield Insurance Co         \$1,376         \$1,376         \$1,502         \$1,292         \$1,480           Non-Standard Companies         Beckley         Bluefield         Charleston         Clarksburg         Huntington           Allstate Indemnity Co         \$2,741         \$2,515         \$2,734         \$2,173         \$2,789           American Select Ins Co         \$4,886         \$4,254         \$4,948         \$4,286         \$4,632           GEICO Secure         \$1,465         \$1,465         \$1,569         \$1,328         \$1,631           Liberty Insurance Corp         \$4	v v					
State Farm Mutual Auto Ins Co         \$1,960         \$1,597         \$1,743         \$1,429         \$1,776           Teachers Insurance Co         \$2,034         \$2,034         \$2,731         \$2,268         \$2,740           United Services Auto Assoc         \$953         \$953         \$967         \$871         \$1,002           USAA Casualty Insurance Co         \$1,101         \$1,101         \$1,115         \$1,004         \$1,157           USAA General Indemnity Co         \$994         \$994         \$1,010         \$911         \$1,046           Westfield Insurance Co         \$1,376         \$1,376         \$1,502         \$1,292         \$1,480           Non-Standard Companies         Beckley         Bluefield         Charleston         Clarksburg         Huntington           Allstate Indemnity Co         \$2,741         \$2,515         \$2,734         \$2,173         \$2,789           American Select Ins Co         \$4,886         \$4,254         \$4,948         \$4,286         \$4,632           GEICO Secure         \$1,465         \$1,465         \$1,569         \$1,328         \$1,631           Liberty Insurance Corp         \$4,510         \$4,745         \$3,609         \$4,174           Peak Property and Casualty         \$3,731         \$3						
Teachers Insurance Co         \$2,034         \$2,034         \$2,731         \$2,268         \$2,740           United Services Auto Assoc         \$953         \$953         \$967         \$871         \$1,002           USAA Casualty Insurance Co         \$1,101         \$1,101         \$1,115         \$1,004         \$1,157           USAA General Indemnity Co         \$994         \$994         \$1,010         \$911         \$1,046           Westfield Insurance Co         \$1,376         \$1,376         \$1,502         \$1,292         \$1,480           Non-Standard Companies         Beckley         Bluefield         Charleston         Clarksburg         Huntington           Allstate Indemnity Co         \$2,741         \$2,515         \$2,734         \$2,173         \$2,789           American Select Ins Co         \$4,886         \$4,254         \$4,948         \$4,286         \$4,632           GEICO Secure         \$1,465         \$1,465         \$1,569         \$1,328         \$1,631           Liberty Insurance Corp         \$4,510         \$4,715         \$3,609         \$4,174           Peak Property and Casualty         \$3,731         \$3,085         \$3,967         \$3,070         \$3,408           Peninsula Ins Co         \$2,837         \$2,837	State Farm Mutual Auto Ins Co					
United Services Auto Assoc         \$953         \$953         \$967         \$871         \$1,002           USAA Casualty Insurance Co         \$1,101         \$1,101         \$1,115         \$1,004         \$1,157           USAA General Indemnity Co         \$994         \$994         \$1,010         \$911         \$1,046           Westfield Insurance Co         \$1,376         \$1,376         \$1,502         \$1,292         \$1,480           Non-Standard Companies         Beckley         Bluefield         Charleston         Clarksburg         Huntington           Allstate Indemnity Co         \$2,741         \$2,515         \$2,734         \$2,173         \$2,789           American Select Ins Co         \$4,886         \$4,254         \$4,948         \$4,286         \$4,632           GEICO Secure         \$1,465         \$1,465         \$1,569         \$1,328         \$1,631           Liberty Insurance Corp         \$4,510         \$4,745         \$3,609         \$4,174           Peak Property and Casualty         \$3,731         \$3,085         \$3,967         \$3,070         \$3,408           Peninsula Ins Co         \$2,837         \$2,837         \$2,598         \$2,237         \$2,598           Victoria Fire & Casualty Co         \$2,751         \$2,751 <td></td> <td></td> <td></td> <td></td> <td></td> <td></td>						
USAA General Indemnity Co         \$994         \$994         \$1,010         \$911         \$1,046           Westfield Insurance Co         \$1,376         \$1,376         \$1,502         \$1,292         \$1,480           Non-Standard Companies         Beckley         Bluefield         Charleston         Clarksburg         Huntington           Allstate Indemnity Co         \$2,741         \$2,515         \$2,734         \$2,173         \$2,789           American Select Ins Co         \$4,886         \$4,254         \$4,948         \$4,286         \$4,632           GEICO Secure         \$1,465         \$1,465         \$1,569         \$1,328         \$1,631           Liberty Insurance Corp         \$4,510         \$4,745         \$3,609         \$4,174           Peak Property and Casualty         \$3,731         \$3,085         \$3,967         \$3,070         \$3,408           Peninsula Ins Co         \$3,994         \$3,994         \$3,542         \$2,926         \$3,332           Titan Indemnity Co         \$2,837         \$2,598         \$2,237         \$2,598           Victoria Fire & Casualty Co         \$2,751         \$2,751         \$2,520         \$2,170         \$2,520	United Services Auto Assoc			\$967	\$871	
USAA General Indemnity Co         \$994         \$994         \$1,010         \$911         \$1,046           Westfield Insurance Co         \$1,376         \$1,376         \$1,502         \$1,292         \$1,480           Non-Standard Companies         Beckley         Bluefield         Charleston         Clarksburg         Huntington           Allstate Indemnity Co         \$2,741         \$2,515         \$2,734         \$2,173         \$2,789           American Select Ins Co         \$4,886         \$4,254         \$4,948         \$4,286         \$4,632           GEICO Secure         \$1,465         \$1,465         \$1,569         \$1,328         \$1,631           Liberty Insurance Corp         \$4,510         \$4,745         \$3,609         \$4,174           Peak Property and Casualty         \$3,731         \$3,085         \$3,967         \$3,070         \$3,408           Peninsula Ins Co         \$3,994         \$3,994         \$3,542         \$2,926         \$3,332           Titan Indemnity Co         \$2,837         \$2,598         \$2,237         \$2,598           Victoria Fire & Casualty Co         \$2,751         \$2,751         \$2,520         \$2,170         \$2,520				\$1,115		
Westfield Insurance Co         \$1,376         \$1,376         \$1,502         \$1,292         \$1,480           Non-Standard Companies         Beckley         Bluefield         Charleston         Clarksburg         Huntington           Allstate Indemnity Co         \$2,741         \$2,515         \$2,734         \$2,173         \$2,789           American Select Ins Co         \$4,886         \$4,254         \$4,948         \$4,286         \$4,632           GEICO Secure         \$1,465         \$1,465         \$1,569         \$1,328         \$1,631           Liberty Insurance Corp         \$4,510         \$4,510         \$4,745         \$3,609         \$4,174           Peak Property and Casualty         \$3,731         \$3,085         \$3,967         \$3,070         \$3,408           Peninsula Ins Co         \$3,994         \$3,994         \$3,542         \$2,926         \$3,332           Titan Indemnity Co         \$2,837         \$2,837         \$2,598         \$2,237         \$2,598           Victoria Fire & Casualty Co         \$2,751         \$2,751         \$2,520         \$2,170         \$2,520	·					
Allstate Indemnity Co       \$2,741       \$2,515       \$2,734       \$2,173       \$2,789         American Select Ins Co       \$4,886       \$4,254       \$4,948       \$4,286       \$4,632         GEICO Secure       \$1,465       \$1,465       \$1,569       \$1,328       \$1,631         Liberty Insurance Corp       \$4,510       \$4,745       \$3,609       \$4,174         Peak Property and Casualty       \$3,731       \$3,085       \$3,967       \$3,070       \$3,408         Peninsula Ins Co       \$3,994       \$3,994       \$3,542       \$2,926       \$3,332         Titan Indemnity Co       \$2,837       \$2,837       \$2,598       \$2,237       \$2,598         Victoria Fire & Casualty Co       \$2,751       \$2,751       \$2,520       \$2,170       \$2,520	<del>-</del>				\$1,292	
Allstate Indemnity Co       \$2,741       \$2,515       \$2,734       \$2,173       \$2,789         American Select Ins Co       \$4,886       \$4,254       \$4,948       \$4,286       \$4,632         GEICO Secure       \$1,465       \$1,465       \$1,569       \$1,328       \$1,631         Liberty Insurance Corp       \$4,510       \$4,510       \$4,745       \$3,609       \$4,174         Peak Property and Casualty       \$3,731       \$3,085       \$3,967       \$3,070       \$3,408         Peninsula Ins Co       \$3,994       \$3,994       \$3,542       \$2,926       \$3,332         Titan Indemnity Co       \$2,837       \$2,837       \$2,598       \$2,237       \$2,598         Victoria Fire & Casualty Co       \$2,751       \$2,751       \$2,520       \$2,170       \$2,520	Non-Standard Companies	Beckley	Bluefield	Charleston	Clarksburg	Huntington
American Select Ins Co       \$4,886       \$4,254       \$4,948       \$4,286       \$4,632         GEICO Secure       \$1,465       \$1,465       \$1,569       \$1,328       \$1,631         Liberty Insurance Corp       \$4,510       \$4,745       \$3,609       \$4,174         Peak Property and Casualty       \$3,731       \$3,085       \$3,967       \$3,070       \$3,408         Peninsula Ins Co       \$3,994       \$3,994       \$3,542       \$2,926       \$3,332         Titan Indemnity Co       \$2,837       \$2,837       \$2,598       \$2,237       \$2,598         Victoria Fire & Casualty Co       \$2,751       \$2,751       \$2,520       \$2,170       \$2,520	=	•			_	
GEICO Secure       \$1,465       \$1,465       \$1,569       \$1,328       \$1,631         Liberty Insurance Corp       \$4,510       \$4,510       \$4,745       \$3,609       \$4,174         Peak Property and Casualty       \$3,731       \$3,085       \$3,967       \$3,070       \$3,408         Peninsula Ins Co       \$3,994       \$3,994       \$3,542       \$2,926       \$3,332         Titan Indemnity Co       \$2,837       \$2,837       \$2,598       \$2,237       \$2,598         Victoria Fire & Casualty Co       \$2,751       \$2,751       \$2,520       \$2,170       \$2,520	<del>-</del>					
Liberty Insurance Corp       \$4,510       \$4,510       \$4,745       \$3,609       \$4,174         Peak Property and Casualty       \$3,731       \$3,085       \$3,967       \$3,070       \$3,408         Peninsula Ins Co       \$3,994       \$3,994       \$3,542       \$2,926       \$3,332         Titan Indemnity Co       \$2,837       \$2,837       \$2,598       \$2,237       \$2,598         Victoria Fire & Casualty Co       \$2,751       \$2,751       \$2,520       \$2,170       \$2,520						
Peak Property and Casualty       \$3,731       \$3,085       \$3,967       \$3,070       \$3,408         Peninsula Ins Co       \$3,994       \$3,994       \$3,542       \$2,926       \$3,332         Titan Indemnity Co       \$2,837       \$2,837       \$2,598       \$2,237       \$2,598         Victoria Fire & Casualty Co       \$2,751       \$2,751       \$2,520       \$2,170       \$2,520						
Peninsula Ins Co       \$3,994       \$3,994       \$3,542       \$2,926       \$3,332         Titan Indemnity Co       \$2,837       \$2,837       \$2,598       \$2,237       \$2,598         Victoria Fire & Casualty Co       \$2,751       \$2,751       \$2,520       \$2,170       \$2,520						
Titan Indemnity Co       \$2,837       \$2,837       \$2,598       \$2,237       \$2,598         Victoria Fire & Casualty Co       \$2,751       \$2,751       \$2,520       \$2,170       \$2,520						
Victoria Fire & Casualty Co \$2,751 \$2,751 \$2,520 \$2,170 \$2,520						
	West Virginia Natl Auto Ins Co	\$3,438	\$3,438	\$3,198	\$2,574	\$2,862

18 yr. Male, single, principal operator, no accidents or violations, Commutes to school, 10,000 miles annually.

Preferred/Standard Companies 21st Century Centennial	Martinsburg \$1,293	Morgantown \$1,423	Parkersburg \$1,455	Wheeling \$1,387	Williamson \$1,617
Allstate Prop & Cas Co	\$1,172	\$1,302	\$1,312	\$1,262	\$1,466
American National P & C Co	\$940	\$1,044	\$1,086	\$1,080	\$1,394
Auto Club Prop Cas Ins Co	\$2,970	\$3,618	\$3,271	\$3,768	\$5,769
Economy Premier Assurance Co	\$1,084	\$1,351	\$1,587	\$1,412	\$2,192
Encompass Home and Auto Ins Co	\$1,101	\$1,051	\$1,301	\$1,456	\$1,538
Encompass Indemnity Co	\$1,549	\$1,627	\$1,866	\$2,063	\$2,533
Encompass Ins Co of America	\$1,298	\$1,265	\$1,368	\$1,675	\$1,624
Erie Ins Prop & Cas Co	\$767	\$957	\$895	\$977	\$1,276
Esurance Property & Casualty	\$3,098	\$3,372	\$4,022	\$3,518	\$4,614
First Liberty Insurance Corp	\$1,954	\$2,076	\$2,689	\$2,328	\$2,979
Garrison Property & Casualty Co	\$967	\$890	\$1,168	\$1,135	\$1,289
GEICO Choice	\$988	\$1,093	\$1,160	\$1,082	\$1,250
GEICO Advantage	\$933	\$1,041	\$1,109	\$1,028	\$1,198
Hartford Accident and Ind Co	\$907	\$898	\$693	\$1,238	\$1,214
Hartford Casualty Insurance Co	\$876	\$859	\$669	\$1,201	\$1,184
Horace Mann Ins Co	\$862	\$921	\$993	\$988	\$1,005
Horace Mann P & C Ins Co	\$1,760	\$1,760	\$2,354	\$1,962	\$2,370
Liberty Mutual Fire Ins Co	\$2,168	\$2,308	\$2,987	\$2,591	\$3,309
LM General Insurance Co	\$2,752	\$2,936	\$2,611	\$2,626	\$3,823
LM Insurance Corp	\$3,334	\$3,076	\$3,157	\$3,176	\$4,658
Metropolitan Casualty Ins Co	\$1,677	\$1,285	\$1,530	\$1,257	\$2,063
Met. Direct P & C Ins Co	\$905	\$1,126	\$1,126	\$1,102	\$1,550
Metropolitan P and C Ins Co	\$1,816	\$1,502	\$1,643	\$1,466	\$2,470
Motorists Mutual Ins Co	\$1,802	\$1,980	\$2,014	\$1,976	\$2,723
National General Assur Co	\$1,404	\$1,410	\$1,962	\$1,880	\$2,231
Nationwide Ins Co of America	\$1,092	\$1,195	\$1,369	\$1,358	\$1,947
Nationwide Mutual Ins Co	\$1,424	\$1,551	\$1,774	\$1,758	\$2,236
Nationwide Property & Casualty Co	\$1,608	\$1,755	\$2,008	\$1,988	\$2,534
Progressive Classic Ins Co	\$2,371	\$2,605	\$3,136	\$2,704	\$3,621
Progressive Max Ins Co	\$2,125	\$2,315	\$2,752	\$2,403	\$3,151
Safeco Ins Co of America	\$2,370	\$2,656	\$2,705	\$2,757	\$3,108
State Auto P & C Ins Co	\$2,028	\$2,250	\$3,013	\$2,737	\$3,413
State Farm Fire and Cas Co	\$1,568	\$1,769	\$1,960	\$2,011	\$2,631
State Farm Mutual Auto Ins Co	\$1,239	\$1,400	\$1,552	\$1,592	\$2,087
Teachers Insurance Co	\$1,997	\$2,268	\$2,282	\$2,481	\$2,261
United Services Auto Assoc	\$826	\$756	\$992	\$993	\$1,130
USAA Casualty Insurance Co	\$953	\$872	\$1,143	\$1,146	\$1,305
USAA General Indemnity Co	\$864	\$791	\$1,037	\$1,036	\$1,180
Westfield Insurance Co	\$1,077	\$1,204	\$1,330	\$1,206	\$1,536
Non-Standard Companies	Martinsburg	Morgantown	Parkersburg	Wheeling	Williamson
Allstate Indemnity Co	\$2,066	\$2,243	\$2,489	\$2,285	\$3,318
American Select Ins Co	\$3,886	\$4,316	\$4,426	\$4,280	\$6,590
GEICO Secure	\$1,256	\$1,394	\$1,482	\$1,380	\$1,600
Liberty Insurance Corp	\$3,644	\$3,880	\$5,022	\$4,357	\$5,564
Peak Property and Casualty	\$2,522	\$3,169	\$3,378	\$3,070	\$4,393
Peninsula Ins Co	\$2,984	\$3,588	\$3,332	\$3,542	\$4,772
Titan Indemnity Co	\$2,113	\$2,212	\$2,294	\$2,275	\$3,059
Victoria Fire & Casualty Co	\$2,049	\$2,146	\$2,225	\$2,207	\$2,967
West Virginia Natl Auto Ins Co	\$2,286	\$2,622	\$3,150	\$2,526	\$3,678

18 yr. Female, single, principal operator, no accidents or violations, Commutes to school, 10,000 miles annually.

Preferred/Standard Companies	Beckley	Bluefield	Charleston	Clarksburg	Huntington
21st Century Centennial	\$1,312	\$1,357	\$1,337	\$1,287	\$1,414
Allstate Prop & Cas Co	\$1,246	\$1,280	\$1,282	\$1,176	\$1,358
American National P & C Co	\$1,072	\$1,128	\$1,042	\$896	\$1,086
Auto Club Prop Cas Ins Co	\$3,834	\$3,363	\$3,666	\$3,055	\$3,362
Economy Premier Assurance Co	\$981	\$981	\$1,168	\$943	\$1,006
Encompass Home and Auto Ins Co	\$1,279	\$1,159	\$1,212	\$1,169	\$1,227
Encompass Indemnity Co	\$1,189	\$1,189	\$1,169	\$1,044	\$1,267
Encompass Ins Co of America	\$1,026	\$1,026	\$1,040	\$905	\$1,094
Erie Ins Prop & Cas Co	\$788	\$788	\$795	\$775	\$867
Esurance Property & Casualty	\$3,394	\$2,816	\$3,394	\$2,820	\$3,116
First Liberty Insurance Corp	\$1,530	\$1,530	\$1,607	\$1,224	\$1,416
Garrison Property & Casualty Co	\$950	\$950	\$989	\$903	\$1,005
GEICO Choice	\$1,185	\$1,185	\$1,271	\$1,082	\$1,325
GEICO Advantage	\$1,213	\$1,213	\$1,307	\$1,095	\$1,364
Hartford Accident and Ind Co	\$683	\$1,180	\$1,143	\$1,165	\$1,149
Hartford Casualty Insurance Co	\$823	\$1,111	\$1,120	\$1,104	\$466
Horace Mann Ins Co	\$894	\$894	\$1,196	\$947	\$1,239
Horace Mann P & C Ins Co	\$1,119	\$1,119	\$1,495	\$1,247	\$1,505
Liberty Mutual Fire Ins Co	\$1,699	\$1,699	\$1,787	\$1,363	\$1,574
LM General Insurance Co	\$2,573	\$2,571	\$2,250	\$2,429	\$2,539
LM Insurance Corp	\$3,110	\$3,107	\$2,710	\$2,933	\$3,069
Metropolitan Casualty Ins Co	\$1,428	\$1,428	\$1,563	\$1,221	\$1,750
Met. Direct P & C Ins Co	\$1,223	\$1,223	\$1,337	\$1,070	\$1,172
Metropolitan P and C Ins Co	\$1,522	\$1,522	\$1,820	\$1,428	\$1,864
Motorists Mutual Ins Co	\$1,491	\$1,491	\$1,499	\$1,005	\$1,520
National General Assur Co	\$1,532	\$1,532	\$1,611	\$1,176	\$1,640
Nationwide Ins Co of America	\$1,001	\$1,164	\$1,190	\$907	\$1,111
Nationwide Mutual Ins Co	\$1,276	\$1,484	\$1,533	\$1,170	\$1,435
Nationwide Property & Casualty Co	\$1,439	\$1,676	\$1,733	\$1,319	\$1,622
Progressive Classic Ins Co	\$2,958	\$2,393	\$2,958	\$2,397	\$2,686
Progressive Max Ins Co	\$2,606	\$2,151	\$2,606	\$2,155	\$2,388
Safeco Ins Co of America	\$2,471	\$2,471	\$2,381	\$2,025	\$2,361
State Auto P & C Ins Co	\$2,435	\$2,435	\$2,710	\$2,095	\$2,647
State Farm Fire and Cas Co	\$1,865	\$1,523	\$1,660	\$1,365	\$1,692
State Farm Mutual Auto Ins Co	\$1,476	\$1,203	\$1,313	\$1,078	\$1,338
Teachers Insurance Co	\$1,293	\$1,293	\$1,733	\$1,441	\$1,739
United Services Auto Assoc	\$835	\$835	\$847	\$765	\$878
USAA Casualty Insurance Co	\$966	\$966	\$978	\$882	\$1,015
USAA General Indemnity Co	\$872	\$872	\$886	\$800	\$917
Westfield Insurance Co	\$984	\$984	\$1,071	\$921	\$1,057
Non-Standard Companies	Beckley	Bluefield	Charleston	Clarksburg	Huntington
Allstate Indemnity Co	\$2,285	\$2,101	\$2,290	\$1,823	\$2,341
American Select Ins Co	\$4,324	\$3,766	\$4,380	\$3,796	\$4,100
GEICO Secure	\$1,448	\$1,448	\$1,552	\$1,317	\$1,613
Liberty Insurance Corp	\$2,990	\$2,990	\$3,145	\$2,397	\$2,769
Peak Property and Casualty	\$3,207	\$2,680	\$3,399	\$2,670	\$2,976
Peninsula Ins Co	\$3,570	\$3,570	\$3,166	\$2,618	\$2,980
Titan Indemnity Co	\$2,334	\$2,334	\$2,133	\$1,841	\$2,133
Victoria Fire & Casualty Co	\$2,264	\$2,264	\$2,069	\$1,786	\$2,069
West Virginia Natl Auto Ins Co	\$2,724	\$2,724	\$2,535	\$2,043	\$2,270
0	. ,-	. ,-	. ,	. ,	. ,

18 yr. Female, single, principal operator, no accidents or violations, Commutes to school, 10,000 miles annually.

Preferred/Standard Companies	Martinsburg	Morgantown	Parkersburg	Wheeling	Williamson
21st Century Centennial	\$1,124	\$1,234	\$1,263	\$1,205	\$1,402
Allstate Prop & Cas Co	\$1,076	\$1,192	\$1,208	\$1,160	\$1,346
American National P & C Co	\$868	\$966	\$1,004	\$1,004	\$1,290
Auto Club Prop Cas Ins Co	\$2,650	\$3,228	\$2,919	\$3,362	\$5,146
Economy Premier Assurance Co	\$758	\$943	\$1,108	\$985	\$1,528
Encompass Home and Auto Ins Co	\$972	\$932	\$1,146	\$1,277	\$1,347
Encompass Indemnity Co	\$994	\$1,044	\$1,193	\$1,315	\$1,610
Encompass Ins Co of America	\$929	\$905	\$979	\$1,193	\$1,157
Erie Ins Prop & Cas Co	\$562	\$698	\$654	\$712	\$927
Esurance Property & Casualty	\$2,496	\$2,708	\$3,210	\$2,820	\$3,670
First Liberty Insurance Corp	\$1,240	\$1,317	\$1,702	\$1,475	\$1,884
Garrison Property & Casualty Co	\$853	\$786	\$1,028	\$999	\$1,132
GEICO Choice	\$1,023	\$1,134	\$1,203	\$1,121	\$1,294
GEICO Advantage	\$1,033	\$1,158	\$1,231	\$1,141	\$1,331
Hartford Accident and Ind Co	\$485	\$1,207	\$683	\$852	\$886
Hartford Casualty Insurance Co	\$857	\$847	\$657	\$1,169	\$1,148
Horace Mann Ins Co	\$879	\$947	\$1,015	\$996	\$1,005
Horace Mann P & C Ins Co	\$1,090	\$1,247	\$1,251	\$1,382	\$1,294
Liberty Mutual Fire Ins Co	\$1,376	\$1,464	\$1,891	\$1,642	\$2,093
LM General Insurance Co	\$2,603	\$2,779	\$2,472	\$2,485	\$3,578
LM Insurance Corp	\$3,147	\$2,908	\$2,986	\$3,002	\$4,355
Metropolitan Casualty Ins Co	\$1,585	\$1,221	\$1,452	\$1,193	\$1,951
Met. Direct P & C Ins Co	\$861	\$1,070	\$1,070	\$1,044	\$1,464
Metropolitan P and C Ins Co	\$1,719	\$1,428	\$1,557	\$1,390	\$2,335
Motorists Mutual Ins Co	\$1,159	\$1,270	\$1,291	\$1,268	\$1,735
National General Assur Co	\$1,151	\$1,157	\$1,608	\$1,541	\$1,828
Nationwide Ins Co of America	\$867	\$945	\$1,077	\$1,069	\$1,515
Nationwide Mutual Ins Co	\$1,122	\$1,219	\$1,389	\$1,376	\$1,739
Nationwide Property & Casualty Co	\$1,263	\$1,375	\$1,567	\$1,552	\$1,966
Progressive Classic Ins Co	\$2,106	\$2,311	\$2,778	\$2,397	\$3,204
Progressive Max Ins Co	\$1,912	\$2,079	\$2,462	\$2,155	\$2,812
Safeco Ins Co of America	\$2,095	\$2,347	\$2,389	\$2,434	\$2,739
State Auto P & C Ins Co	\$1,719	\$1,912	\$2,562	\$2,438	\$2,888
State Farm Fire and Cas Co	\$1,187	\$1,338	\$1,481	\$1,519	\$1,984
State Farm Mutual Auto Ins Co	\$936	\$1,056	\$1,170	\$1,200	\$1,571
Teachers Insurance Co	\$1,269	\$1,441	\$1,449	\$1,576	\$1,437
United Services Auto Assoc	\$725	\$664	\$870	\$870	\$990
USAA Casualty Insurance Co	\$837	\$766	\$1,002	\$1,005	\$1,143
USAA General Indemnity Co	\$759	\$695	\$909	\$909	\$1,033
Westfield Insurance Co	\$769	\$859	\$950	\$860	\$1,096
Non-Standard Companies	Martinsburg	Morgantown	Parkersburg	Wheeling	Williamson
Allstate Indemnity Co	\$1,734	\$1,876	\$2,082	\$1,915	\$2,763
American Select Ins Co	\$3,443	\$3,821	\$3,919	\$3,790	\$5,830
GEICO Secure	\$1,246	\$1,385	\$1,466	\$1,366	\$1,576
Liberty Insurance Corp	\$2,420	\$2,575	\$3,328	\$2,889	\$3,685
Peak Property and Casualty	\$2,228	\$2,772	\$2,924	\$2,670	\$3,755
Peninsula Ins Co	\$2,670	\$3,208	\$2,980	\$3,166	\$4,262
Titan Indemnity Co	\$1,735	\$1,819	\$1,887	\$1,878	\$2,527
Victoria Fire & Casualty Co	\$1,683	\$1,764	\$1,831	\$1,822	\$2,451
West Virginia Natl Auto Ins Co	\$1,817	\$2,081	\$2,497	\$2,006	\$2,913
-					

25 yr. Male, single, principal operator, no accidents or violations, 20,000 miles annually.

Preferred/Standard Companies	Beckley	Bluefield	Charleston	Clarksburg	Huntington
21st Century Centennial	\$693	\$733	\$731	\$702	\$773
Allstate Prop & Cas Co	\$642	\$656	\$656	\$602	\$684
American National P & C Co	\$378	\$396	\$364	\$316	\$380
Auto Club Prop Cas Ins Co	\$906	\$796	\$867	\$724	\$796
Economy Premier Assurance Co	\$760	\$760	\$901	\$728	\$776
Encompass Home and Auto Ins Co	\$515	\$468	\$489	\$470	\$495
Encompass Indemnity Co	\$547	\$547	\$539	\$484	\$579
Encompass Ins Co of America	\$687	\$687	\$696	\$609	\$730
Erie Ins Prop & Cas Co	\$438	\$438	\$441	\$434	\$482
Esurance Property & Casualty	\$1,234	\$1,072	\$1,234	\$1,072	\$1,158
First Liberty Insurance Corp	\$1,013	\$1,013	\$1,063	\$812	\$938
Garrison Property & Casualty Co	\$525	\$525	\$544	\$500	\$553
GEICO Choice	\$485	\$485	\$512	\$450	\$530
GEICO Advantage	\$462	\$462	\$490	\$424	\$508
Hartford Accident and Ind Co	\$566	\$747	\$743	\$733	\$374
Hartford Casualty Insurance Co	\$538	\$705	\$703	\$694	\$362
Horace Mann Ins Co	\$458	\$458	\$609	\$466	\$614
Horace Mann P & C Ins Co	\$639	\$639	\$851	\$711	\$856
Liberty Mutual Fire Ins Co	\$1,125	\$1,125	\$1,182	\$904	\$1,043
LM General Insurance Co	\$1,416	\$1,408	\$1,284	\$1,355	\$1,392
LM Insurance Corp	\$1,678	\$1,669	\$1,514	\$1,604	\$1,648
Metropolitan Casualty Ins Co	\$611	\$611	\$662	\$521	\$744
Met. Direct P & C Ins Co	\$517	\$517	\$563	\$454	\$497
Metropolitan P and C Ins Co	\$652	\$652	\$770	\$609	\$794
Motorists Mutual Ins Co	\$1,054	\$1,054	\$1,060	\$720	\$1,074
National General Assur Co	\$803	\$803	\$843	\$616	\$858
Nationwide Ins Co of America	\$529	\$600	\$606	\$482	\$571
Nationwide Mutual Ins Co	\$635	\$723	\$744	\$590	\$702
Nationwide Property & Casualty Co	\$706	\$806	\$830	\$655	\$783
Progressive Classic Ins Co	\$957	\$796	\$957	\$798	\$880
Progressive Max Ins Co	\$989	\$859	\$989	\$860	\$926
Safeco Ins Co of America	\$784	\$784	\$750	\$648	\$743
State Auto P & C Ins Co	\$611	\$611	\$676	\$533	\$662
State Farm Fire and Cas Co	\$836	\$688	\$747	\$619	\$761
State Farm Mutual Auto Ins Co	\$656	\$538	\$585	\$483	\$596
Teachers Insurance Co	\$737	\$737	\$985	\$820	\$988
United Services Auto Assoc	\$380	\$380	\$388	\$354	\$399
USAA Casualty Insurance Co	\$440	\$440	\$448	\$409	\$462
USAA General Indemnity Co	\$553	\$553	\$561	\$509	\$580
Westfield Insurance Co	\$486	\$486	\$523	\$452	\$520
Non-Standard Companies	Beckley	Bluefield	Charleston	Clarksburg	Huntington
Allstate Indemnity Co	\$1,164	\$1,057	\$1,131	\$897	\$1,179
American Select Ins Co	\$1,222	\$1,074	\$1,236	\$1,082	\$1,163
GEICO Secure	\$696	\$696	\$732	\$644	\$756
Liberty Insurance Corp	\$2,242	\$2,242	\$2,357	\$1,800	\$2,077
Peak Property and Casualty	\$1,438	\$1,203	\$1,523	\$1,199	\$1,327
Peninsula Ins Co	\$980	\$980	\$874	\$728	\$824
Titan Indemnity Co	\$1,002	\$1,002	\$933	\$814	\$933
Victoria Fire & Casualty Co	\$972	\$972	\$905	\$790	\$905
West Virginia Natl Auto Ins Co	\$1,254	\$1,254	\$1,170	\$951	\$1,052

 $25~\rm{yr}.$  Male, single, principal operator, no accidents or violations,  $20,\!000$  miles annually.

Preferred/Standard Companies	Martinsburg	Morgantown	Parkersburg	Wheeling	Williamson
21st Century Centennial	\$611	\$673	\$683	\$651	\$752
Allstate Prop & Cas Co	\$566	\$608	\$614	\$602	\$684
American National P & C Co	\$310	\$338	\$352	\$350	\$452
Auto Club Prop Cas Ins Co	\$629	\$765	\$691	\$796	\$1,208
Economy Premier Assurance Co	\$585	\$728	\$855	\$762	\$1,178
Encompass Home and Auto Ins Co	\$398	\$379	\$463	\$514	\$542
Encompass Indemnity Co	\$462	\$484	\$548	\$601	\$728
Encompass Ins Co of America	\$624	\$609	\$656	\$795	\$771
Erie Ins Prop & Cas Co	\$320	\$390	\$369	\$397	\$514
Esurance Property & Casualty	\$982	\$1,042	\$1,184	\$1,072	\$1,314
First Liberty Insurance Corp	\$823	\$873	\$1,125	\$977	\$1,244
Garrison Property & Casualty Co	\$475	\$440	\$564	\$549	\$618
GEICO Choice	\$431	\$468	\$489	\$463	\$521
GEICO Advantage	\$405	\$444	\$466	\$439	\$499
Hartford Accident and Ind Co	\$586	\$573	\$566	\$778	\$771
Hartford Casualty Insurance Co	\$556	\$546	\$444	\$735	\$727
Horace Mann Ins Co	\$443	\$466	\$507	\$516	\$532
Horace Mann P & C Ins Co	\$622	\$711	\$713	\$787	\$737
Liberty Mutual Fire Ins Co	\$913	\$971	\$1,250	\$1,087	\$1,382
LM General Insurance Co	\$1,417	\$1,341	\$1,364	\$1,369	\$1,814
LM Insurance Corp	\$1,528	\$1,586	\$1,613	\$1,621	\$1,751
Metropolitan Casualty Ins Co	\$674	\$521	\$621	\$507	\$835
Met. Direct P & C Ins Co	\$370	\$454	\$454	\$444	\$621
Metropolitan P and C Ins Co	\$732	\$609	\$666	\$591	\$997
Motorists Mutual Ins Co	\$826	\$902	\$917	\$901	\$1,222
National General Assur Co	\$603	\$606	\$841	\$806	\$957
Nationwide Ins Co of America	\$529	\$600	\$606	\$482	\$571
Nationwide Mutual Ins Co	\$570	\$611	\$683	\$677	\$831
Nationwide Property & Casualty Co	\$631	\$678	\$760	\$753	\$929
Progressive Classic Ins Co	\$714	\$773	\$906	\$798	\$1,027
Progressive Max Ins Co	\$791	\$838	\$947	\$860	\$1,047
Safeco Ins Co of America	\$672	\$745	\$759	\$775	\$872
State Auto P & C Ins Co	\$444	\$490	\$647	\$613	\$717
State Farm Fire and Cas Co	\$542	\$607	\$669	\$686	\$888
State Farm Mutual Auto Ins Co	\$421	\$474	\$523	\$536	\$697
Teachers Insurance Co	\$724	\$820	\$825	\$896	\$818
United Services Auto Assoc	\$337	\$312	\$399	\$396	\$446
USAA Casualty Insurance Co	\$390	\$361	\$460	\$458	\$515
USAA General Indemnity Co	\$484	\$445	\$575	\$575	\$650
Westfield Insurance Co	\$378	\$422	\$465	\$423	\$539
Non-Standard Companies	Martinsburg	Morgantown	Parkersburg	Wheeling	Williamson
Allstate Indemnity Co	\$855	\$926	\$1,021	\$967	\$1,389
American Select Ins Co	\$989	\$1,089	\$1,115	\$1,081	\$1,619
GEICO Secure	\$618	\$669	\$699	\$664	\$745
Liberty Insurance Corp	\$1,817	\$1,933	\$2,493	\$2,167	\$2,759
Peak Property and Casualty	\$1,005	\$1,237	\$1,312	\$1,199	\$1,683
Peninsula Ins Co	\$7,003 \$742	\$884	\$824	\$870	\$1,160
Titan Indemnity Co	\$742 \$777	\$812	\$827	\$831	\$1,100
Victoria Fire & Casualty Co	\$777 \$754	\$788	\$802	\$806	\$1,073
West Virginia Natl Auto Ins Co	\$851	\$968	\$1,153	\$935	\$1,338
mesi virginia man Anto mis Co	ΨΟΣΙ	ΨΖΟΟ	$\psi_1,1JJ$	$\Psi J J J$	$\psi_1, JJO$

 $25~\rm{yr.}$  Female, single, principal operator, no accidents or violations,  $20,\!000$  miles annually.

Preferred/Standard Companies	Beckley	Bluefield	Charleston	Clarksburg	Huntington
21st Century Centennial	\$668	\$691	\$687	\$660	\$727
Allstate Prop & Cas Co	\$652	\$666	\$666	\$612	\$696
American National P & C Co	\$392	\$412	\$382	\$330	\$396
Auto Club Prop Cas Ins Co	\$782	\$688	\$749	\$625	\$687
Economy Premier Assurance Co	\$515	\$515	\$607	\$495	\$525
Encompass Home and Auto Ins Co	\$470	\$428	\$448	\$433	\$454
Encompass Indemnity Co	\$489	\$489	\$479	\$434	\$517
Encompass Ins Co of America	\$536	\$536	\$544	\$478	\$569
Erie Ins Prop & Cas Co	\$415	\$415	\$421	\$411	\$459
Esurance Property & Casualty	\$1,244	\$1,082	\$1,244	\$1,082	\$1,168
First Liberty Insurance Corp	\$754	\$754	\$791	\$607	\$699
Garrison Property & Casualty Co	\$483	\$483	\$501	\$461	\$508
GEICO Choice	\$518	\$518	\$547	\$478	\$567
GEICO Advantage	\$541	\$541	\$577	\$496	\$600
Hartford Accident and Ind Co	\$462	\$755	\$733	\$738	\$729
Hartford Casualty Insurance Co	\$534	\$693	\$699	\$690	\$362
Horace Mann Ins Co	\$437	\$437	\$580	\$443	\$584
Horace Mann P & C Ins Co	\$419	\$419	\$555	\$465	\$559
Liberty Mutual Fire Ins Co	\$837	\$837	\$880	\$675	\$777
LM General Insurance Co	\$1,392	\$1,385	\$1,264	\$1,333	\$1,367
LM Insurance Corp	\$1,648	\$1,639	\$1,489	\$1,575	\$1,618
Metropolitan Casualty Ins Co	\$601	\$601	\$658	\$519	\$728
Met. Direct P & C Ins Co	\$509	\$509	\$557	\$448	\$491
Metropolitan P and C Ins Co	\$644	\$644	\$762	\$603	\$776
Motorists Mutual Ins Co	\$805	\$805	\$809	\$557	\$820
National General Assur Co	\$754	\$754	\$791	\$578	\$805
Nationwide Ins Co of America	\$494	\$558	\$562	\$451	\$531
Nationwide Mutual Ins Co	\$590	\$669	\$688	\$549	\$650
Nationwide Property & Casualty Co	\$654	\$744	\$766	\$608	\$724
Progressive Classic Ins Co	\$940	\$782	\$940	\$783	\$864
Progressive Max Ins Co	\$975	\$847	\$975	\$848	\$914
Safeco Ins Co of America	\$738	\$738	\$708	\$612	\$702
State Auto P & C Ins Co	\$610	\$610	\$678	\$535	\$664
State Farm Fire and Cas Co	\$818	\$673	\$731	\$606	\$745
State Farm Mutual Auto Ins Co	\$641	\$526	\$572	\$473	\$583
Teachers Insurance Co	\$482	\$482	\$642	\$536	\$644
United Services Auto Assoc	\$350	\$350	\$357	\$326	\$367
USAA Casualty Insurance Co	\$405	\$405	\$412	\$377	\$424
USAA General Indemnity Co	\$506	\$506	\$513	\$466	\$531
Westfield Insurance Co	\$440	\$440	\$471	\$408	\$471
Non-Standard Companies	Beckley	Bluefield	Charleston	Clarksburg	Huntington
Allstate Indemnity Co	\$1,197	\$1,091	\$1,173	\$932	\$1,220
American Select Ins Co	\$1,205	\$1,060	\$1,219	\$1,067	\$1,146
GEICO Secure	\$723	\$723	\$761	\$669	\$787
Liberty Insurance Corp	\$1,660	\$1,660	\$1,745	\$1,335	\$1,539
Peak Property and Casualty	\$1,564	\$1,312	\$1,655	\$1,309	\$1,445
Peninsula Ins Co	\$862	\$862	\$770	\$644	\$726
Titan Indemnity Co	\$1,028	\$1,028	\$955	\$834	\$955
Victoria Fire & Casualty Co	\$997	\$997	\$927	\$809	\$927
West Virginia Natl Auto Ins Co	\$1,170	\$1,170	\$1,092	\$889	\$983

 $25~\rm{yr}.$  Female, single, principal operator, no accidents or violations,  $20,\!000$  miles annually.

Preferred/Standard Companies	Martinsburg	Morgantown	Parkersburg	Wheeling	Williamson
21st Century Centennial	\$575	\$633	\$644	\$613	\$710
Allstate Prop & Cas Co	\$574	\$618	\$624	\$610	\$696
American National P & C Co	\$322	\$352	\$370	\$366	\$472
Auto Club Prop Cas Ins Co	\$544	\$661	\$597	\$687	\$1,042
Economy Premier Assurance Co	\$400	\$495	\$577	\$515	\$792
Encompass Home and Auto Ins Co	\$367	\$355	\$426	\$470	\$492
Encompass Indemnity Co	\$414	\$434	\$488	\$535	\$647
Encompass Ins Co of America	\$490	\$478	\$514	\$619	\$601
Erie Ins Prop & Cas Co	\$304	\$370	\$350	\$379	\$488
Esurance Property & Casualty	\$992	\$1,052	\$1,194	\$1,082	\$1,324
First Liberty Insurance Corp	\$614	\$651	\$837	\$727	\$925
Garrison Property & Casualty Co	\$438	\$407	\$519	\$505	\$567
GEICO Choice	\$457	\$498	\$522	\$494	\$558
GEICO Advantage	\$471	\$521	\$546	\$513	\$585
Hartford Accident and Ind Co	\$375	\$767	\$462	\$561	\$574
Hartford Casualty Insurance Co	\$553	\$546	\$441	\$725	\$714
Horace Mann Ins Co	\$422	\$443	\$482	\$492	\$508
Horace Mann P & C Ins Co	\$408	\$465	\$467	\$514	\$482
Liberty Mutual Fire Ins Co	\$682	\$724	\$930	\$810	\$1,027
LM General Insurance Co	\$1,391	\$1,319	\$1,340	\$1,345	\$1,779
LM Insurance Corp	\$1,501	\$1,557	\$1,583	\$1,590	\$1,717
Metropolitan Casualty Ins Co	\$664	\$519	\$613	\$505	\$812
Met. Direct P & C Ins Co	\$364	\$448	\$448	\$438	\$603
Metropolitan P and C Ins Co	\$716	\$603	\$656	\$585	\$975
Motorists Mutual Ins Co	\$635	\$692	\$703	\$691	\$929
National General Assur Co	\$566	\$569	\$791	\$758	\$899
Nationwide Ins Co of America	\$435	\$465	\$518	\$514	\$687
Nationwide Mutual Ins Co	\$531	\$568	\$633	\$628	\$767
Nationwide Property & Casualty Co	\$587	\$629	\$703	\$697	\$856
Progressive Classic Ins Co	\$705	\$762	\$890	\$783	\$1,006
Progressive Max Ins Co	\$783	\$829	\$934	\$848	\$1,030
Safeco Ins Co of America	\$634	\$702	\$715	\$729	\$817
State Auto P & C Ins Co	\$443	\$492	\$648	\$612	\$718
State Farm Fire and Cas Co	\$531	\$595	\$655	\$671	\$868
State Farm Mutual Auto Ins Co	\$412	\$463	\$512	\$524	\$682
Teachers Insurance Co	\$473	\$536	\$539	\$585	\$534
United Services Auto Assoc	\$311	\$288	\$366	\$364	\$409
USAA Casualty Insurance Co	\$359	\$333	\$423	\$421	\$473
USAA General Indemnity Co	\$444	\$408	\$526	\$526	\$594
Westfield Insurance Co	\$343	\$381	\$420	\$382	\$488
Non-Standard Companies	Martinsburg	Morgantown	Parkersburg	Wheeling	Williamson
Allstate Indemnity Co	\$888	\$960	\$1,059	\$999	\$1,431
American Select Ins Co	\$975	\$1,074	\$1,099	\$1,066	\$1,596
GEICO Secure	\$641	\$697	\$726	\$689	\$773
Liberty Insurance Corp	\$1,348	\$1,433	\$1,844	\$1,605	\$2,039
Peak Property and Casualty	\$1,103	\$1,348	\$1,430	\$1,309	\$1,827
Peninsula Ins Co	\$654	\$780	\$726	\$766	\$1,018
Titan Indemnity Co	\$795	\$832	\$848	\$850	\$1,469
Victoria Fire & Casualty Co	\$793 \$771	\$832 \$807	\$822	\$830 \$824	\$1,409
West Virginia Natl Auto Ins Co	\$771 \$796	\$905	\$1,077	\$873	\$1,423
west virginia wan Auto mis Co	ψ17U	φ203	Ψ1,077	φυ/ 3	φ1,440

35 yr. Male, married, principal operator, no accidents or violations, 20,000 miles annually.

Preferred/Standard Companies	Beckley	Bluefield	Charleston	Clarksburg	Huntington
21st Century Centennial	\$430	\$473	\$470	\$455	\$494
Allstate Prop & Cas Co	\$618	\$630	\$630	\$578	\$658
American National P & C Co	\$308	\$324	\$300	\$260	\$312
Auto Club Prop Cas Ins Co	\$634	\$558	\$606	\$507	\$557
Economy Premier Assurance Co	\$515	\$515	\$607	\$495	\$525
Encompass Home and Auto Ins Co	\$385	\$353	\$367	\$356	\$370
Encompass Indemnity Co	\$409	\$409	\$403	\$364	\$432
Encompass Ins Co of America	\$444	\$444	\$449	\$397	\$470
Erie Ins Prop & Cas Co	\$361	\$361	\$363	\$357	\$397
Esurance Property & Casualty	\$1,084	\$952	\$1,082	\$954	\$1,020
First Liberty Insurance Corp	\$754	\$754	\$791	\$607	\$699
Garrison Property & Casualty Co	\$403	\$403	\$417	\$385	\$423
GEICO Choice	\$538	\$538	\$567	\$494	\$589
GEICO Advantage	\$582	\$582	\$615	\$524	\$641
Hartford Accident and Ind Co	\$569	\$757	\$744	\$734	\$374
Hartford Casualty Insurance Co	\$528	\$696	\$684	\$675	\$361
Horace Mann Ins Co	\$328	\$328	\$435	\$340	\$445
Horace Mann P & C Ins Co	\$419	\$419	\$555	\$465	\$559
Liberty Mutual Fire Ins Co	\$837	\$837	\$880	\$675	\$777
LM General Insurance Co	\$1,203	\$1,197	\$1,107	\$1,158	\$1,185
LM Insurance Corp	\$1,415	\$1,407	\$1,295	\$1,361	\$1,392
Metropolitan Casualty Ins Co	\$406	\$406	\$438	\$352	\$487
Met. Direct P & C Ins Co	\$338	\$338	\$368	\$298	\$326
Metropolitan P and C Ins Co	\$432	\$432	\$509	\$406	\$517
Motorists Mutual Ins Co	\$805	\$805	\$809	\$557	\$820
National General Assur Co	\$465	\$465	\$489	\$357	\$498
Nationwide Ins Co of America	\$432	\$484	\$485	\$394	\$460
Nationwide Mutual Ins Co	\$509	\$574	\$589	\$477	\$559
Nationwide Property & Casualty Co	\$562	\$636	\$654	\$525	\$619
Progressive Classic Ins Co	\$728	\$613	\$728	\$614	\$672
Progressive Max Ins Co	\$803	\$710	\$803	\$711	\$758
Safeco Ins Co of America	\$712	\$712	\$681	\$590	\$676
State Auto P & C Ins Co	\$492	\$492	\$544	\$432	\$534
State Farm Fire and Cas Co	\$746	\$614	\$667	\$554	\$679
State Farm Mutual Auto Ins Co	\$584	\$479	\$521	\$431	\$531
Teachers Insurance Co	\$482	\$482	\$642	\$536	\$644
United Services Auto Assoc	\$285	\$285	\$290	\$266	\$298
USAA Casualty Insurance Co	\$331	\$331	\$336	\$309	\$346
USAA General Indemnity Co	\$420	\$420	\$426	\$388	\$440
Westfield Insurance Co	\$339	\$339	\$360	\$313	\$363
Non-Standard Companies	Beckley	Bluefield	Charleston	Clarksburg	Huntington
Allstate Indemnity Co	\$1,164	\$1,057	\$1,131	\$897	\$1,179
American Select Ins Co	\$958	\$846	\$969	\$852	\$913
GEICO Secure	\$771	\$771	\$807	\$703	\$836
Liberty Insurance Corp	\$1,660	\$1,660	\$1,745	\$1,335	\$1,539
Peak Property and Casualty	\$1,111	\$930	\$1,175	\$928	\$1,024
Peninsula Ins Co	\$810	\$810	\$726	\$608	\$684
Titan Indemnity Co	\$816	\$816	\$760	\$667	\$760
Victoria Fire & Casualty Co	\$792	\$792	\$737	\$647	\$737
West Virginia Natl Auto Ins Co	\$918	\$918	\$858	\$702	\$774

35 yr. Male, married, principal operator, no accidents or violations,  $20,\!000$  miles annually.

21st Century Centennial	Preferred/Standard Companies	Martinsburg	Morgantown	Parkersburg	Wheeling	Williamson
American National P & C Co         \$254         \$280         \$292         \$290         \$368           Auto Club Prop Cas Ins Co         \$441         \$536         \$484         \$557         \$842           Economy Premier Assurance Co         \$400         \$495         \$577         \$515         \$792           Encompass Home and Auto Ins Co         \$304         \$294         \$350         \$384         \$401           Encompass Ins Co of America         \$406         \$397         \$425         \$510         \$496           Erie Ins Prop & Cas Co         \$265         \$323         \$304         \$329         \$424           Esurance Property & Casualty         \$878         \$928         \$1,042         \$954         \$1,148           First Liberty Insurance Corp         \$614         \$651         \$837         \$727         \$925           GEICO Advantage         \$499         \$550         \$833         \$547         \$635           Harriford Casualty Insurance Co         \$544         \$529         \$433         \$722         \$718           Harriford Casualty Insurance Co         \$544         \$529         \$433         \$722         \$718           Horace Mann P & C Ins Co         \$408         \$465         \$467         \$51	21st Century Centennial	\$404	\$439	\$445	\$427	\$485
Auto Club Prop Cas Ins Co         \$441         \$536         \$484         \$557         \$842           Economy Premier Assurance Co         \$400         \$495         \$570         \$515         \$792           Economys Home and Auto Ins Co         \$304         \$294         \$350         \$384         \$401           Encompass Indemnity Co         \$348         \$364         \$410         \$448         \$537           Encompass Ins Co of America         \$406         \$397         \$425         \$510         \$496           Erie Ins Prop & Cas Co         \$265         \$323         \$304         \$329         \$424           Erie Ins Prop & Cas Co         \$265         \$323         \$304         \$329         \$424           Evernore Property & Casualty         \$878         \$928         \$1,042         \$954         \$1,148           First Liberty Insurance Corp         \$614         \$651         \$837         \$727         \$925           Garrison Property & Casualty Co         \$367         \$342         \$431         \$421         \$470           Garrison Property & Casualty Co         \$361         \$452         \$513         \$421         \$470           Garrison Property & Casualty         \$499         \$550         \$583         <	Allstate Prop & Cas Co	\$540	\$582	\$590	\$576	\$658
Economy Premier Assurance Co	American National P & C Co	\$254	\$280	\$292	\$290	\$368
Economy Premier Assurance Co         \$400         \$495         \$577         \$515         \$792           Encompass Home and Auto Ins Co         \$304         \$294         \$350         \$348         \$401           Encompass Ins Co of America         \$406         \$397         \$425         \$510         \$496           Erie Ins Prop & Cas Co         \$265         \$323         \$304         \$329         \$424           Esurance Property & Casualty         \$878         \$928         \$1,042         \$954         \$1,148           First Liberty Insurance Corp         \$614         \$651         \$837         \$727         \$925           Garrison Property & Casualty Co         \$367         \$342         \$431         \$421         \$470           GEICO Choice         \$472         \$514         \$541         \$511         \$582           GEICO Advantage         \$499         \$550         \$583         \$547         \$632           Harriord Casualty Insurance Co         \$544         \$529         \$433         \$722         \$718           Horace Mann P & C Ins Co         \$408         \$465         \$467         \$514         \$482           Liberry Mutual Fire Ins Co         \$682         \$724         \$930         \$810	Auto Club Prop Cas Ins Co	\$441	\$536	\$484	\$557	\$842
Encompass Home and Auto Ins Co		\$400	\$495	\$577	\$515	\$792
Encompass Indemnity Co         \$348         \$364         \$410         \$448         \$537           Encompass Ins Co of America         \$406         \$397         \$425         \$510         \$496           Erie Ins Prop & Cas Co         \$265         \$323         \$304         \$329         \$424           Esurance Property & Casualty         \$878         \$928         \$1,042         \$954         \$1,148           First Liberty Insurance Corp         \$614         \$651         \$837         \$727         \$925           Garrison Property & Casualty Co         \$367         \$342         \$431         \$421         \$470           GEICO Advantage         \$499         \$550         \$583         \$547         \$635           Hartford Accident and Ind Co         \$886         \$569         \$569         \$786         \$782           Hartford Accident and Ind Co         \$340         \$367         \$367         \$374           Horace Mann Ins Co         \$320         \$340         \$367         \$367         \$374           Horace Mann Ins Co         \$482         \$724         \$930         \$810         \$1,027           Libery Mutual Fire Ins Co         \$682         \$724         \$930         \$810         \$1,027	Encompass Home and Auto Ins Co	\$304	\$294	\$350	\$384	\$401
Encompass Ins Co of America         \$406         \$397         \$425         \$510         \$496           Erie Ins Prop & Cas Co         \$265         \$323         \$304         \$329         \$424           Esurance Property & Casualty         \$878         \$928         \$1,042         \$954         \$1,148           First Liberty Insurance Corp         \$614         \$651         \$837         \$727         \$925           Garrison Property & Casualty Co         \$367         \$342         \$431         \$421         \$470           GEICO Choice         \$472         \$514         \$541         \$511         \$582           GEICO Choice         \$472         \$514         \$541         \$511         \$582           GEICO Advantage         \$499         \$550         \$583         \$547         \$635           Harriford Accident and Ind Co         \$586         \$569         \$569         \$786         \$718           Horace Mann Ins Co         \$320         \$340         \$367         \$514         \$482           Horace Mann Ins Co         \$408         \$465         \$467         \$514         \$482           Liberty Mutual Fire Ins Co         \$682         \$724         \$930         \$810         \$1,027	-	\$348	\$364	\$410	\$448	\$537
Erie Ins Prop & Cas Co						
Surance Property & Casualty   S878   S928   \$1,042   S954   S1,148						
First Liberty Insurance Corp   \$614   \$651   \$837   \$727   \$925     Garriston Property & Casualty Co   \$367   \$342   \$431   \$421   \$470     GEICO Choice   \$472   \$514   \$5541   \$511   \$582     GEICO Advantage   \$499   \$550   \$583   \$547   \$635     Hartford Accident and Ind Co   \$586   \$569   \$569   \$786   \$782     Hartford Casualty Insurance Co   \$544   \$529   \$433   \$722   \$718     Horace Mann Ins Co   \$320   \$340   \$367   \$367   \$374     Horace Mann Ins Co   \$408   \$465   \$467   \$514   \$482     Liberty Mutual Fire Ins Co   \$682   \$724   \$930   \$810   \$1,027     LM General Insurance Co   \$1,202   \$1,149   \$1,164   \$1,169   \$1,490     LM Insurance Corp   \$1,414   \$1,348   \$1,367   \$1,373   \$1,770     Metropolitan Casualty Ins Co   \$444   \$352   \$412   \$336   \$543     Met. Direct P & C Ins Co   \$444   \$352   \$412   \$336   \$543     Met. Direct P & C Ins Co   \$444   \$352   \$412   \$336   \$543     Met. Direct P & C Ins Co   \$444   \$352   \$412   \$336   \$543     Met. Direct P & C Ins Co   \$449   \$446   \$442   \$390   \$652     Motorists Mutual Ins Co   \$635   \$692   \$703   \$691   \$929     National General Assur Co   \$350   \$351   \$489   \$468   \$555     Nationwide Ins Co o   \$461   \$492   \$545   \$541   \$654     Nationwide Ins Co o   \$664   \$697   \$773   \$711   \$843     Nationwide Mutual Ins Co   \$461   \$492   \$545   \$541   \$654     Nationwide Mutual Ins Co   \$664   \$697   \$773   \$711   \$843     Safeco Ins Co of America   \$612   \$677   \$690   \$704   \$792     State Auto P & C Ins Co   \$336   \$398   \$520   \$494   \$577     State Farm Fire and Cas Co   \$485   \$543   \$598   \$613   \$791     State Farm Fire and Cas Co   \$485   \$543   \$536   \$344   \$343   \$384     USAA Casualty Insurance Co   \$473   \$536   \$539   \$585   \$534     USAA Casualty Insurance Co   \$364   \$593   \$322   \$293   \$375      Non-Standard Companies   Martinsburg   Morgantown   Parkersburg   Wheeling Villamson     Allstate Indemnity Co   \$634   \$596   \$1,021   \$967   \$385     Liberty Insurance Corp   \$1,348   \$1,433   \$1,844   \$1,605   \$2,039     Penker Proper	•					
Garrison Property & Casualty Co         \$367         \$342         \$431         \$421         \$470           GEICO Choice         \$472         \$5514         \$541         \$511         \$582           GEICO Advantage         \$499         \$550         \$583         \$547         \$635           Hartford Accident and Ind Co         \$586         \$569         \$569         \$786         \$782           Hartford Casualty Insurance Co         \$544         \$529         \$433         \$772         \$718           Horace Mann Ins Co         \$320         \$340         \$367         \$3374         Horace Mann Ins Co         \$408         \$465         \$467         \$514         \$482           Liberty Mutual Fire Ins Co         \$682         \$724         \$930         \$810         \$1,027           LM General Insurance Co         \$1,1202         \$1,149         \$1,164         \$1,169         \$1,490           LM Insurance Corp         \$1,414         \$13,348         \$1,367         \$1,373         \$1,770           Metropolitan Casualty Ins Co         \$4444         \$352         \$412         \$336         \$543           Met. Direct P & C Ins Co         \$243         \$298         \$298         \$294         \$400           Met	- · ·					
GEICO Choice         \$472         \$514         \$541         \$511         \$582           GEICO Advantage         \$499         \$550         \$883         \$547         \$635           Hartford Accident and Ind Co         \$586         \$569         \$569         \$786         \$782           Hartford Casualty Insurance Co         \$544         \$529         \$433         \$772         \$718           Horace Mann Ins Co         \$340         \$367         \$367         \$374           Horace Mann Ins Co         \$408         \$465         \$467         \$514         \$482           Liberty Mutual Fire Ins Co         \$682         \$724         \$930         \$810         \$1,027           LM General Insurance Cor         \$1,141         \$1,348         \$1,367         \$1,373         \$1,770           Met General Insurance Co         \$244         \$352         \$412         \$336         \$543           Met. Direct P & C Ins Co         \$244         \$352         \$412         \$336         \$543           Met. Direct P & C Ins Co         \$243         \$298         \$298         \$294         \$400           Metropolitan P and C Ins Co         \$479         \$406         \$442         \$390         \$652 <th< td=""><td></td><td></td><td></td><td></td><td></td><td></td></th<>						
GEICO Advantage         \$499         \$550         \$583         \$547         \$635           Hartford Accident and Ind Co         \$586         \$586         \$569         \$786         \$782           Hartford Accident and Ind Co         \$584         \$529         \$343         \$722         \$718           Horace Mann Ins Co         \$320         \$340         \$367         \$367         \$374           Horace Mann P & C Ins Co         \$408         \$465         \$467         \$514         \$482           Liberty Mutal Fire Ins Co         \$682         \$724         \$930         \$810         \$1,027           LM General Insurance Corp         \$1,414         \$1,348         \$1,367         \$1,373         \$1,770           Metropolitan Casualty Ins Co         \$444         \$3352         \$412         \$336         \$543           Met. Direct P & C Ins Co         \$243         \$298         \$298         \$294         \$400           Metropolitan P and C Ins Co         \$479         \$406         \$442         \$390         \$652           Nationwide Ins Co         \$635         \$692         \$703         \$691         \$929           Nationwide Ins Co of America         \$382         \$407         \$449         \$446						
Hartford Accident and Ind Co						
Hariford Casualty Insurance Co	ě					
Horace Mann Ins Co						
Horace Mann P & C Ins Co						
Liberty Mutual Fire Ins Co         \$682         \$724         \$930         \$810         \$1,027           LM General Insurance Co         \$1,202         \$1,149         \$1,164         \$1,169         \$1,490           LM Insurance Corp         \$1,414         \$1,348         \$1,367         \$1,373         \$1,770           Metropolitan Casualty Ins Co         \$444         \$352         \$412         \$336         \$543           Met. Direct P & C Ins Co         \$243         \$298         \$298         \$294         \$400           Metropolitan P and C Ins Co         \$479         \$406         \$442         \$390         \$652           Motorists Mutual Ins Co         \$635         \$692         \$703         \$691         \$929           Nationwide Ins Co of America         \$3382         \$407         \$449         \$446         \$586           Nationwide Mutual Ins Co         \$461         \$492         \$545         \$541         \$654           Nationwide Property & Casualty Co         \$508         \$543         \$602         \$597         \$726           Progressive Classic Ins Co         \$556         \$598         \$691         \$614         \$776           Progressive Max Ins Co         \$664         \$697         \$773 <t< td=""><td></td><td></td><td></td><td></td><td></td><td></td></t<>						
LM General Insurance Corp         \$1,202         \$1,149         \$1,164         \$1,490         \$1,490           LM Insurance Corp         \$1,414         \$1,348         \$1,367         \$1,373         \$1,770           Metropolitan Casualty Ins Co         \$444         \$352         \$412         \$336         \$543           Met. Direct P & C Ins Co         \$243         \$298         \$298         \$294         \$400           Metropolitan P and C Ins Co         \$479         \$406         \$442         \$390         \$652           Motorists Mutual Ins Co         \$635         \$6992         \$703         \$691         \$929           National General Assur Co         \$3350         \$351         \$489         \$468         \$555           Nationwide Ins Co of America         \$382         \$407         \$449         \$446         \$586           Nationwide Mutual Ins Co         \$461         \$492         \$545         \$541         \$654           Nationwide Property & Casualty Co         \$508         \$543         \$602         \$597         \$776           Progressive Classic Ins Co         \$556         \$598         \$691         \$614         \$776           Progressive Max Ins Co         \$664         \$697         \$773 <t< td=""><td></td><td></td><td></td><td></td><td></td><td></td></t<>						
LM Insurance Corp         \$1,414         \$1,348         \$1,367         \$1,373         \$1,770           Metropolitan Casualty Ins Co         \$444         \$352         \$412         \$336         \$543           Met. Direct P & C Ins Co         \$243         \$298         \$298         \$294         \$400           Metropolitan P and C Ins Co         \$479         \$406         \$442         \$390         \$652           Motorists Mutual Ins Co         \$635         \$692         \$703         \$691         \$929           National General Assur Co         \$350         \$351         \$489         \$468         \$555           Nationwide Ins Co of America         \$382         \$407         \$449         \$446         \$586           Nationwide Mutual Ins Co         \$461         \$492         \$545         \$541         \$654           Nationwide Property & Casualty Co         \$508         \$543         \$602         \$597         \$726           Progressive Classic Ins Co         \$556         \$598         \$691         \$614         \$776           Progressive Max Ins Co         \$664         \$697         \$773         \$711         \$843           Safeco Ins Co of America         \$612         \$677         \$690         \$704						
Metropolitan Casualty Ins Co         \$444         \$352         \$412         \$336         \$543           Met. Direct P & C Ins Co         \$243         \$298         \$298         \$294         \$400           Metropolitan P and C Ins Co         \$4479         \$406         \$442         \$390         \$652           Motorists Mutual Ins Co         \$635         \$692         \$703         \$691         \$929           National General Assur Co         \$350         \$351         \$489         \$468         \$555           Nationwide Ins Co of America         \$382         \$407         \$449         \$446         \$586           Nationwide Property & Casualty Co         \$508         \$543         \$602         \$597         \$726           Progressive Classic Ins Co         \$556         \$598         \$691         \$614         \$776           Progressive Max Ins Co         \$664         \$697         \$773         \$711         \$843           Safeco Ins Co of America         \$612         \$677         \$690         \$704         \$792           State Auto P & C Ins Co         \$361         \$3398         \$520         \$494         \$577           State Farm Fire and Cas Co         \$485         \$543         \$598         \$613						
Met. Direct P & C Ins Co         \$243         \$298         \$298         \$294         \$400           Metropolitan P and C Ins Co         \$479         \$406         \$442         \$390         \$652           Motorists Mutual Ins Co         \$635         \$692         \$703         \$691         \$929           National General Assur Co         \$350         \$351         \$489         \$468         \$555           Nationwide Ins Co of America         \$382         \$407         \$449         \$446         \$586           Nationwide Mutual Ins Co         \$461         \$492         \$545         \$541         \$654           Nationwide Property & Casualty Co         \$508         \$543         \$602         \$597         \$726           Progressive Classic Ins Co         \$556         \$598         \$691         \$614         \$776           Progressive Max Ins Co         \$664         \$697         \$773         \$711         \$843           Safeco Ins Co of America         \$612         \$677         \$690         \$704         \$792           State Auto P & C Ins Co         \$361         \$398         \$520         \$494         \$577           State Farm Mutual Auto Ins Co         \$376         \$422         \$466         \$478						
Metropolitan P and C Ins Co         \$479         \$406         \$442         \$390         \$652           Motorists Mutual Ins Co         \$635         \$692         \$703         \$691         \$929           National General Assur Co         \$350         \$351         \$489         \$468         \$555           Nationwide Ins Co of America         \$3382         \$407         \$449         \$446         \$586           Nationwide Mutual Ins Co         \$461         \$492         \$545         \$541         \$654           Nationwide Property & Casualty Co         \$508         \$543         \$602         \$597         \$726           Progressive Classic Ins Co         \$556         \$598         \$691         \$614         \$776           Progressive Max Ins Co         \$664         \$697         \$773         \$711         \$843           Safeco Ins Co of America         \$612         \$677         \$690         \$704         \$772           State Auto P & C Ins Co         \$361         \$398         \$520         \$494         \$577           State Farm Fire and Cas Co         \$485         \$543         \$598         \$613         \$791           State Farm Mutual Auto Ins Co         \$376         \$422         \$466         \$478						
Motorists Mutual Ins Co         \$635         \$692         \$703         \$691         \$929           National General Assur Co         \$350         \$351         \$489         \$468         \$555           Nationwide Ins Co of America         \$382         \$407         \$449         \$446         \$586           Nationwide Mutual Ins Co         \$461         \$492         \$545         \$541         \$654           Nationwide Property & Casualty Co         \$508         \$543         \$602         \$597         \$726           Progressive Classic Ins Co         \$556         \$598         \$691         \$614         \$776           Progressive Max Ins Co         \$664         \$697         \$773         \$711         \$843           Safeco Ins Co of America         \$612         \$677         \$690         \$704         \$772           State Auto P & C Ins Co         \$361         \$398         \$520         \$494         \$577           State Farm Fire and Cas Co         \$485         \$543         \$598         \$613         \$791           State Farm Mutual Auto Ins Co         \$376         \$422         \$466         \$478         \$620           Teachers Insurance Co         \$473         \$536         \$539         \$585						
National General Assur Co         \$350         \$351         \$489         \$468         \$555           Nationwide Ins Co of America         \$382         \$407         \$449         \$446         \$586           Nationwide Mutual Ins Co         \$461         \$492         \$545         \$541         \$654           Nationwide Property & Casualty Co         \$508         \$543         \$602         \$597         \$726           Progressive Classic Ins Co         \$5566         \$598         \$691         \$614         \$776           Progressive Max Ins Co         \$664         \$697         \$773         \$711         \$843           Safeco Ins Co of America         \$612         \$677         \$690         \$704         \$792           State Auto P & C Ins Co         \$361         \$398         \$520         \$494         \$577           State Farm Fire and Cas Co         \$485         \$543         \$598         \$613         \$791           State Farm Mutual Auto Ins Co         \$376         \$422         \$466         \$478         \$620           Teachers Insurance Co         \$473         \$536         \$539         \$585         \$534           United Services Auto Assoc         \$255         \$237         \$298         \$296						
Nationwide Ins Co of America         \$382         \$407         \$449         \$446         \$586           Nationwide Mutual Ins Co         \$461         \$492         \$545         \$541         \$654           Nationwide Property & Casualty Co         \$508         \$543         \$602         \$597         \$726           Progressive Classic Ins Co         \$556         \$598         \$691         \$614         \$776           Progressive Max Ins Co         \$664         \$697         \$773         \$711         \$843           Safeco Ins Co of America         \$612         \$677         \$690         \$704         \$792           State Auto P & C Ins Co         \$361         \$398         \$520         \$494         \$577           State Farm Fire and Cas Co         \$485         \$543         \$598         \$613         \$791           State Farm Mutual Auto Ins Co         \$376         \$422         \$466         \$478         \$620           Teachers Insurance Co         \$473         \$536         \$539         \$585         \$534           United Services Auto Assoc         \$255         \$237         \$298         \$296         \$331           USAA Casualty Insurance Co         \$295         \$274         \$344         \$343						
Nationwide Mutual Ins Co         \$461         \$492         \$545         \$541         \$654           Nationwide Property & Casualty Co         \$508         \$543         \$602         \$597         \$726           Progressive Classic Ins Co         \$556         \$598         \$691         \$614         \$776           Progressive Max Ins Co         \$664         \$697         \$773         \$711         \$843           Safeco Ins Co of America         \$612         \$677         \$690         \$704         \$792           State Auto P & C Ins Co         \$361         \$398         \$520         \$494         \$577           State Farm Fire and Cas Co         \$485         \$543         \$598         \$613         \$791           State Farm Mutual Auto Ins Co         \$376         \$422         \$466         \$478         \$620           Teachers Insurance Co         \$473         \$536         \$539         \$585         \$534           United Services Auto Assoc         \$2255         \$2237         \$298         \$296         \$331           USAA Casualty Insurance Co         \$295         \$274         \$344         \$343         \$384           USAA General Indemnity Co         \$370         \$341         \$436         \$436						
Nationwide Property & Casualty Co         \$508         \$543         \$602         \$597         \$726           Progressive Classic Ins Co         \$556         \$598         \$691         \$614         \$776           Progressive Max Ins Co         \$664         \$697         \$773         \$711         \$843           Safeco Ins Co of America         \$612         \$677         \$690         \$704         \$792           State Auto P & C Ins Co         \$361         \$398         \$520         \$494         \$577           State Farm Fire and Cas Co         \$485         \$543         \$598         \$613         \$791           State Farm Mutual Auto Ins Co         \$376         \$422         \$466         \$478         \$620           Teachers Insurance Co         \$473         \$536         \$539         \$585         \$534           United Services Auto Assoc         \$255         \$237         \$298         \$296         \$331           USAA Casualty Insurance Co         \$295         \$274         \$344         \$343         \$384           USAA General Indemnity Co         \$370         \$341         \$436         \$436         \$491           Westfield Insurance Co         \$264         \$293         \$322         \$293         <	· ·					
Progressive Classic Ins Co         \$556         \$598         \$691         \$614         \$776           Progressive Max Ins Co         \$664         \$697         \$773         \$711         \$843           Safeco Ins Co of America         \$612         \$677         \$690         \$704         \$792           State Auto P & C Ins Co         \$361         \$398         \$520         \$494         \$577           State Farm Fire and Cas Co         \$485         \$543         \$598         \$613         \$791           State Farm Mutual Auto Ins Co         \$376         \$422         \$466         \$478         \$620           Teachers Insurance Co         \$473         \$536         \$539         \$585         \$534           United Services Auto Assoc         \$255         \$237         \$298         \$296         \$331           USAA Casualty Insurance Co         \$295         \$274         \$344         \$343         \$384           USAA General Indemnity Co         \$370         \$341         \$436         \$491           Westfield Insurance Co         \$264         \$293         \$322         \$293         \$375           Non-Standard Companies         Martinsburg         Morgantown         Parkersburg         Wheeling         Willia						
Progressive Max Ins Co         \$664         \$697         \$773         \$711         \$843           Safeco Ins Co of America         \$612         \$677         \$690         \$704         \$792           State Auto P & C Ins Co         \$361         \$398         \$520         \$494         \$577           State Farm Fire and Cas Co         \$485         \$543         \$598         \$613         \$791           State Farm Mutual Auto Ins Co         \$376         \$422         \$466         \$478         \$620           Teachers Insurance Co         \$473         \$536         \$539         \$585         \$534           United Services Auto Assoc         \$2255         \$237         \$298         \$296         \$331           USAA Casualty Insurance Co         \$295         \$274         \$344         \$343         \$384           USAA General Indemnity Co         \$370         \$341         \$436         \$436         \$491           Westfield Insurance Co         \$264         \$293         \$322         \$293         \$375           Non-Standard Companies         Martinsburg         Morgantown         Parkersburg         Wheeling         Williamson           Allstate Indemnity Co         \$855         \$926         \$1,021         \$9						
Safeco Ins Co of America         \$612         \$677         \$690         \$704         \$792           State Auto P & C Ins Co         \$361         \$398         \$520         \$494         \$577           State Farm Fire and Cas Co         \$485         \$543         \$598         \$613         \$791           State Farm Mutual Auto Ins Co         \$376         \$422         \$466         \$478         \$620           Teachers Insurance Co         \$473         \$536         \$539         \$585         \$534           United Services Auto Assoc         \$255         \$237         \$298         \$296         \$331           USAA Casualty Insurance Co         \$295         \$274         \$344         \$343         \$384           USAA General Indemnity Co         \$370         \$341         \$436         \$436         \$491           Westfield Insurance Co         \$264         \$293         \$322         \$293         \$375           Non-Standard Companies         Martinsburg         Morgantown         Parkersburg         Wheeling         Williamson           Allstate Indemnity Co         \$855         \$926         \$1,021         \$967         \$1,389           American Select Ins Co         \$780         \$857         \$876         \$	•					
State Auto P & C Ins Co         \$361         \$398         \$520         \$494         \$577           State Farm Fire and Cas Co         \$485         \$543         \$598         \$613         \$791           State Farm Mutual Auto Ins Co         \$376         \$422         \$466         \$478         \$620           Teachers Insurance Co         \$473         \$536         \$539         \$585         \$534           United Services Auto Assoc         \$255         \$237         \$298         \$296         \$331           USAA Casualty Insurance Co         \$295         \$274         \$344         \$343         \$384           USAA General Indemnity Co         \$370         \$341         \$436         \$436         \$491           Westfield Insurance Co         \$264         \$293         \$322         \$293         \$375           Non-Standard Companies         Martinsburg         Morgantown         Parkersburg         Wheeling         Williamson           Allstate Indemnity Co         \$855         \$926         \$1,021         \$967         \$1,389           American Select Ins Co         \$780         \$857         \$876         \$850         \$1,262           GEICO Secure         \$674         \$731         \$769         \$730	•					
State Farm Fire and Cas Co         \$485         \$543         \$598         \$613         \$791           State Farm Mutual Auto Ins Co         \$376         \$422         \$466         \$478         \$620           Teachers Insurance Co         \$473         \$536         \$539         \$585         \$534           United Services Auto Assoc         \$255         \$237         \$298         \$296         \$331           USAA Casualty Insurance Co         \$295         \$274         \$344         \$343         \$384           USAA General Indemnity Co         \$370         \$341         \$436         \$436         \$491           Westfield Insurance Co         \$264         \$293         \$322         \$293         \$375           Non-Standard Companies         Martinsburg         Morgantown         Parkersburg         Wheeling         Williamson           Allstate Indemnity Co         \$855         \$926         \$1,021         \$967         \$1,389           American Select Ins Co         \$780         \$857         \$876         \$850         \$1,262           GEICO Secure         \$674         \$731         \$769         \$730         \$831           Liberty Insurance Corp         \$1,348         \$1,433         \$1,844         \$1,605	v v					
State Farm Mutual Auto Ins Co         \$376         \$422         \$466         \$478         \$620           Teachers Insurance Co         \$473         \$536         \$539         \$585         \$534           United Services Auto Assoc         \$255         \$237         \$298         \$296         \$331           USAA Casualty Insurance Co         \$295         \$274         \$344         \$343         \$384           USAA General Indemnity Co         \$370         \$341         \$436         \$436         \$491           Westfield Insurance Co         \$264         \$293         \$322         \$293         \$375           Non-Standard Companies         Martinsburg         Morgantown         Parkersburg         Wheeling         Williamson           Allstate Indemnity Co         \$855         \$926         \$1,021         \$967         \$1,389           American Select Ins Co         \$780         \$857         \$876         \$850         \$1,262           GEICO Secure         \$674         \$731         \$769         \$730         \$831           Liberty Insurance Corp         \$1,348         \$1,433         \$1,844         \$1,605         \$2,039           Peak Property and Casualty         \$781         \$956         \$1,015						
Teachers Insurance Co         \$473         \$536         \$539         \$585         \$534           United Services Auto Assoc         \$255         \$237         \$298         \$296         \$331           USAA Casualty Insurance Co         \$295         \$274         \$344         \$343         \$384           USAA General Indemnity Co         \$370         \$341         \$436         \$436         \$491           Westfield Insurance Co         \$264         \$293         \$322         \$293         \$375           Non-Standard Companies         Martinsburg         Morgantown         Parkersburg         Wheeling         Williamson           Allstate Indemnity Co         \$855         \$926         \$1,021         \$967         \$1,389           American Select Ins Co         \$780         \$857         \$876         \$850         \$1,262           GEICO Secure         \$674         \$731         \$769         \$730         \$831           Liberty Insurance Corp         \$1,348         \$1,433         \$1,844         \$1,605         \$2,039           Peak Property and Casualty         \$781         \$956         \$1,015         \$928         \$1,298           Peninsula Ins Co         \$618         \$734         \$684         \$722						
United Services Auto Assoc         \$255         \$237         \$298         \$296         \$331           USAA Casualty Insurance Co         \$295         \$274         \$344         \$343         \$384           USAA General Indemnity Co         \$370         \$341         \$436         \$436         \$491           Westfield Insurance Co         \$264         \$293         \$322         \$293         \$375           Non-Standard Companies         Martinsburg         Morgantown         Parkersburg         Wheeling         Williamson           Allstate Indemnity Co         \$855         \$926         \$1,021         \$967         \$1,389           American Select Ins Co         \$780         \$857         \$876         \$850         \$1,262           GEICO Secure         \$674         \$731         \$769         \$730         \$831           Liberty Insurance Corp         \$1,348         \$1,433         \$1,844         \$1,605         \$2,039           Peak Property and Casualty         \$781         \$956         \$1,015         \$928         \$1,298           Peninsula Ins Co         \$618         \$734         \$684         \$722         \$960           Titan Indemnity Co         \$634         \$664         \$677         \$683						
USAA Casualty Insurance Co         \$295         \$274         \$344         \$343         \$384           USAA General Indemnity Co         \$370         \$341         \$436         \$436         \$491           Westfield Insurance Co         \$264         \$293         \$322         \$293         \$375           Non-Standard Companies         Martinsburg         Morgantown         Parkersburg         Wheeling         Williamson           Allstate Indemnity Co         \$855         \$926         \$1,021         \$967         \$1,389           American Select Ins Co         \$780         \$857         \$876         \$850         \$1,262           GEICO Secure         \$674         \$731         \$769         \$730         \$831           Liberty Insurance Corp         \$1,348         \$1,433         \$1,844         \$1,605         \$2,039           Peak Property and Casualty         \$781         \$956         \$1,015         \$928         \$1,298           Peninsula Ins Co         \$618         \$734         \$684         \$722         \$960           Titan Indemnity Co         \$634         \$664         \$677         \$683         \$878           Victoria Fire & Casualty Co         \$615         \$644         \$656         \$662						
USAA General Indemnity Co         \$370         \$341         \$436         \$436         \$491           Westfield Insurance Co         \$264         \$293         \$322         \$293         \$375           Non-Standard Companies         Martinsburg         Morgantown         Parkersburg         Wheeling         Williamson           Allstate Indemnity Co         \$855         \$926         \$1,021         \$967         \$1,389           American Select Ins Co         \$780         \$857         \$876         \$850         \$1,262           GEICO Secure         \$674         \$731         \$769         \$730         \$831           Liberty Insurance Corp         \$1,348         \$1,433         \$1,844         \$1,605         \$2,039           Peak Property and Casualty         \$781         \$956         \$1,015         \$928         \$1,298           Peninsula Ins Co         \$618         \$734         \$684         \$722         \$960           Titan Indemnity Co         \$634         \$664         \$677         \$683         \$878           Victoria Fire & Casualty Co         \$615         \$644         \$656         \$662         \$851						
Westfield Insurance Co         \$264         \$293         \$322         \$293         \$375           Non-Standard Companies         Martinsburg         Morgantown         Parkersburg         Wheeling         Williamson           Allstate Indemnity Co         \$855         \$926         \$1,021         \$967         \$1,389           American Select Ins Co         \$780         \$857         \$876         \$850         \$1,262           GEICO Secure         \$674         \$731         \$769         \$730         \$831           Liberty Insurance Corp         \$1,348         \$1,433         \$1,844         \$1,605         \$2,039           Peak Property and Casualty         \$781         \$956         \$1,015         \$928         \$1,298           Peninsula Ins Co         \$618         \$734         \$684         \$722         \$960           Titan Indemnity Co         \$634         \$664         \$677         \$683         \$878           Victoria Fire & Casualty Co         \$615         \$644         \$656         \$662         \$851						
Allstate Indemnity Co         \$855         \$926         \$1,021         \$967         \$1,389           American Select Ins Co         \$780         \$857         \$876         \$850         \$1,262           GEICO Secure         \$674         \$731         \$769         \$730         \$831           Liberty Insurance Corp         \$1,348         \$1,433         \$1,844         \$1,605         \$2,039           Peak Property and Casualty         \$781         \$956         \$1,015         \$928         \$1,298           Peninsula Ins Co         \$618         \$734         \$684         \$722         \$960           Titan Indemnity Co         \$634         \$664         \$677         \$683         \$878           Victoria Fire & Casualty Co         \$615         \$644         \$656         \$662         \$851	· · · · · · · · · · · · · · · · · · ·					
Allstate Indemnity Co         \$855         \$926         \$1,021         \$967         \$1,389           American Select Ins Co         \$780         \$857         \$876         \$850         \$1,262           GEICO Secure         \$674         \$731         \$769         \$730         \$831           Liberty Insurance Corp         \$1,348         \$1,433         \$1,844         \$1,605         \$2,039           Peak Property and Casualty         \$781         \$956         \$1,015         \$928         \$1,298           Peninsula Ins Co         \$618         \$734         \$684         \$722         \$960           Titan Indemnity Co         \$634         \$664         \$677         \$683         \$878           Victoria Fire & Casualty Co         \$615         \$644         \$656         \$662         \$851	Non-Standard Companies	Martinsburg	Morgantown	Parkersburg	Wheeling	Williamson
American Select Ins Co         \$780         \$857         \$876         \$850         \$1,262           GEICO Secure         \$674         \$731         \$769         \$730         \$831           Liberty Insurance Corp         \$1,348         \$1,433         \$1,844         \$1,605         \$2,039           Peak Property and Casualty         \$781         \$956         \$1,015         \$928         \$1,298           Peninsula Ins Co         \$618         \$734         \$684         \$722         \$960           Titan Indemnity Co         \$634         \$664         \$677         \$683         \$878           Victoria Fire & Casualty Co         \$615         \$644         \$656         \$662         \$851	_	_		_	_	
GEICO Secure         \$674         \$731         \$769         \$730         \$831           Liberty Insurance Corp         \$1,348         \$1,433         \$1,844         \$1,605         \$2,039           Peak Property and Casualty         \$781         \$956         \$1,015         \$928         \$1,298           Peninsula Ins Co         \$618         \$734         \$684         \$722         \$960           Titan Indemnity Co         \$634         \$664         \$677         \$683         \$878           Victoria Fire & Casualty Co         \$615         \$644         \$656         \$662         \$851	*					
Liberty Insurance Corp       \$1,348       \$1,433       \$1,844       \$1,605       \$2,039         Peak Property and Casualty       \$781       \$956       \$1,015       \$928       \$1,298         Peninsula Ins Co       \$618       \$734       \$684       \$722       \$960         Titan Indemnity Co       \$634       \$664       \$677       \$683       \$878         Victoria Fire & Casualty Co       \$615       \$644       \$656       \$662       \$851	GEICO Secure					
Peak Property and Casualty       \$781       \$956       \$1,015       \$928       \$1,298         Peninsula Ins Co       \$618       \$734       \$684       \$722       \$960         Titan Indemnity Co       \$634       \$664       \$677       \$683       \$878         Victoria Fire & Casualty Co       \$615       \$644       \$656       \$662       \$851						
Peninsula Ins Co       \$618       \$734       \$684       \$722       \$960         Titan Indemnity Co       \$634       \$664       \$677       \$683       \$878         Victoria Fire & Casualty Co       \$615       \$644       \$656       \$662       \$851	*					
Titan Indemnity Co       \$634       \$664       \$677       \$683       \$878         Victoria Fire & Casualty Co       \$615       \$644       \$656       \$662       \$851						
Victoria Fire & Casualty Co \$615 \$644 \$656 \$662 \$851						
·	•					
	<del>-</del>	\$630	\$714	\$846	\$690	\$978

35 yr. Female, married, principal operator, no accidents or violations,  $20,\!000$  miles annually.

Preferred/Standard Companies	Beckley	Bluefield	Charleston	Clarksburg	Huntington
21st Century Centennial	\$457	\$471	\$468	\$453	\$491
Allstate Prop & Cas Co	\$636	\$650	\$650	\$594	\$680
American National P & C Co	\$316	\$332	\$308	\$266	\$320
Auto Club Prop Cas Ins Co	\$614	\$540	\$587	\$491	\$540
Economy Premier Assurance Co	\$515	\$515	\$607	\$495	\$525
Encompass Home and Auto Ins Co	\$385	\$353	\$367	\$356	\$370
Encompass Indemnity Co	\$409	\$409	\$403	\$364	\$432
Encompass Ins Co of America	\$444	\$444	\$449	\$397	\$470
Erie Ins Prop & Cas Co	\$361	\$361	\$363	\$357	\$397
Esurance Property & Casualty	\$1,060	\$934	\$1,060	\$934	\$1,000
First Liberty Insurance Corp	\$754	\$754	\$791	\$607	\$699
Garrison Property & Casualty Co	\$412	\$412	\$427	\$394	\$433
GEICO Choice	\$496	\$496	\$521	\$458	\$540
GEICO Advantage	\$535	\$535	\$567	\$488	\$590
Hartford Accident and Ind Co	\$458	\$763	\$740	\$733	\$723
Hartford Casualty Insurance Co	\$520	\$680	\$675	\$666	\$359
Horace Mann Ins Co	\$313	\$313	\$414	\$323	\$422
Horace Mann P & C Ins Co	\$419	\$419	\$555	\$465	\$559
Liberty Mutual Fire Ins Co	\$837	\$837	\$880	\$675	\$777
LM General Insurance Co	\$1,228	\$1,221	\$1,128	\$1,181	\$1,207
LM Insurance Corp	\$1,499	\$1,438	\$1,322	\$1,388	\$1,422
Metropolitan Casualty Ins Co	\$342	\$342	\$370	\$300	\$406
Met. Direct P & C Ins Co	\$282	\$282	\$310	\$255	\$276
Metropolitan P and C Ins Co	\$364	\$364	\$430	\$344	\$434
Motorists Mutual Ins Co	\$805	\$805	\$809	\$557	\$820
National General Assur Co	\$619	\$619	\$652	\$476	\$664
Nationwide Ins Co of America	\$432	\$484	\$485	\$394	\$460
Nationwide Mutual Ins Co	\$509	\$574	\$589	\$477	\$559
Nationwide Property & Casualty Co	\$562	\$636	\$654	\$525	\$619
Progressive Classic Ins Co	\$775	\$650	\$775	\$651	\$714
Progressive Max Ins Co	\$840	\$740	\$840	\$741	\$792
Safeco Ins Co of America	\$654	\$654	\$628	\$545	\$623
State Auto P & C Ins Co	\$517	\$517	\$572	\$452	\$561
State Farm Fire and Cas Co	\$746	\$614	\$667	\$554	\$679
State Farm Mutual Auto Ins Co	\$584	\$479	\$521	\$431	\$531
Teachers Insurance Co	\$482	\$482	\$642	\$536	\$644
United Services Auto Assoc	\$292	\$292	\$297	\$273	\$306
USAA Casualty Insurance Co	\$339	\$339	\$344	\$316	\$354
USAA General Indemnity Co	\$431	\$431	\$437	\$398	\$451
Westfield Insurance Co	\$339	\$339	\$360	\$313	\$363
Non-Standard Companies	Beckley	Bluefield	Charleston	Clarksburg	Huntington
Allstate Indemnity Co	\$1,179	\$1,072	\$1,150	\$913	\$1,198
American Select Ins Co	\$1,018	\$897	\$1,030	\$904	\$969
GEICO Secure	\$722	\$722	\$754	\$662	\$781
Liberty Insurance Corp	\$1,660	\$1,660	\$1,745	\$1,335	\$1,539
Peak Property and Casualty	\$1,118	\$942	\$1,181	\$940	\$1,039
Peninsula Ins Co	\$674	\$674	\$602	\$506	\$570
Titan Indemnity Co	\$790	\$790	\$737	\$647	\$737
Victoria Fire & Casualty Co	\$767	\$767	\$715	\$627	\$715
West Virginia Natl Auto Ins Co	\$918	\$918	\$858	\$702	\$774

 $35~\rm{yr}$ . Female, married, principal operator, no accidents or violations,  $20,\!000~\rm{miles}$  annually.

21st Century Centennial	Preferred/Standard Companies	Martinsburg	Morgantown	Parkersburg	Wheeling	Williamson
American National P & C Co         \$252         \$286         \$300         \$296         \$380           Auto Club Prop Cas Ins Co         \$440         \$495         \$577         \$515         \$792           Encompas Home and Auto Ins Co         \$400         \$495         \$577         \$515         \$792           Encompass Indementity Co         \$348         \$348         \$350         \$384         \$401           Encompass Ins Co of America         \$406         \$397         \$425         \$510         \$496           Erie Ins Prop & Cas Co         \$265         \$323         \$304         \$329         \$424           Esurance Property & Casualty         \$862         \$908         \$1,020         \$934         \$1,124           First Liberty Insurance Corp         \$614         \$651         \$837         \$727         \$925           GEICO Advantage         \$465         \$513         \$538         \$506         \$578           Hartford Accident and Ind Co         \$373         \$770         \$458         \$550         \$537           Hartford Accident and Ind Co         \$333         \$770         \$458         \$550         \$537           Hartford Casualty Insurance Co         \$537         \$525         \$428         \$707 <td>•</td> <td></td> <td></td> <td></td> <td></td> <td></td>	•					
Auto Club Prop Cas Ins Co	<u> -</u>					
Economy Premier Assurance Co						
Encompass Home and Auto Ins Co	•					
Encompass Indemnity Co	•					
Encompass Ins Co of America   \$406   \$397   \$425   \$510   \$496   Erie Ins Prop & Cas Co   \$265   \$323   \$304   \$339   \$444   Erie Ins Prop & Cas Co   \$265   \$323   \$304   \$339   \$424   \$251   \$325   \$325   \$325   \$325   \$325   \$324   \$329   \$424   \$251	•					
Erie Ins Prop & Cas Co         \$265         \$323         \$304         \$329         \$424           Esurance Property & Casualty         \$862         \$908         \$1,020         \$934         \$1,124           First Liberty Insurance Corp         \$614         \$651         \$837         \$727         \$925           Garrison Property & Casualty Co         \$375         \$350         \$442         \$431         \$482           GEICO Choice         \$439         \$476         \$498         \$473         \$533           GEICO Advantage         \$465         \$513         \$5538         \$506         \$578           Hartford Accident and Ind Co         \$337         \$770         \$458         \$560         \$763           Hartford Accident and Ind Co         \$337         \$770         \$458         \$560         \$763           Hartford Accident and Ind Co         \$337         \$525         \$428         \$570         \$701           Horace Mann Ins Co         \$335         \$323         \$348         \$350         \$357           Horace Mann Ins Co         \$408         \$465         \$467         \$514         \$482           Liberty Mutual Fire Ins         \$6         \$82724         \$930         \$810         \$1,027						
Surance Property & Casualty   \$862   \$908   \$1,020   \$934   \$1,124						
First Liberty İnsurance Corp         \$614         \$651         \$837         \$727         \$925           Garrison Property & Casualty Co         \$375         \$350         \$442         \$431         \$482           GEICO Choice         \$439         \$476         \$498         \$473         \$533           GEICO Choice         \$439         \$476         \$498         \$473         \$533           GEICO Choice         \$439         \$476         \$498         \$473         \$533           GEICO Choice         \$439         \$465         \$513         \$538         \$506         \$5763           Harford Accident and Ind Co         \$373         \$770         \$458         \$560         \$763           Harford Accident and Ind Co         \$537         \$525         \$428         \$770         \$701           Horace Mann Ins Co         \$408         \$465         \$467         \$514         \$482           Liberty Mutual Fire Ins Co         \$408         \$465         \$467         \$514         \$482           Liberty Mutual Fire Ins Co         \$682         \$724         \$930         \$810         \$1,027           LM Insurance Corp         \$1445         \$1,375         \$1,366         \$1,401         \$1,186 <td></td> <td></td> <td></td> <td></td> <td></td> <td></td>						
Garrison Property & Casualty Co         \$375         \$350         \$442         \$431         \$482           GEICO Choice         \$4439         \$476         \$498         \$473         \$533           GEICO Advantage         \$465         \$513         \$538         \$506         \$578           Hartford Accident and Ind Co         \$373         \$770         \$458         \$560         \$763           Hartford Casualty Insurance Co         \$5305         \$323         \$348         \$350         \$357           Horace Mann Ps Co         \$408         \$465         \$467         \$514         \$482           Liberty Mutual Fire Ins Co         \$682         \$724         \$930         \$810         \$1,027           LM General Insurance Co         \$1,226         \$1,170         \$1,186         \$1,190         \$1,530           LM Insurance Corp         \$1,445         \$1,375         \$1,396         \$1,401         \$1,819           Metropolitan Casualty Ins Co         \$372         \$300         \$348         \$284         \$456           Met. Direct P & C Ins Co         \$205         \$255         \$255         \$245         \$332           Metropolitan P and C Ins Co         \$398         \$344         \$372         \$332 <t< td=""><td></td><td></td><td></td><td></td><td></td><td></td></t<>						
GEICO Choice         \$439         \$476         \$498         \$473         \$538           GEICO Advantage         \$465         \$513         \$538         \$506         \$578           Hartford Accident and Ind Co         \$373         \$770         \$458         \$560         \$763           Hartford Casualty Insurance Co         \$537         \$525         \$428         \$707         \$701           Horace Mann Ins Co         \$305         \$323         \$348         \$350         \$357           Horace Mann Ins Co         \$408         \$465         \$467         \$514         \$482           Liberty Mutual Fire Ins Co         \$682         \$724         \$930         \$810         \$1,027           LM General Insurance Co         \$1,226         \$1,170         \$1,186         \$1,190         \$1,530           LM Insurance Corp         \$1,445         \$1,375         \$1,396         \$1,401         \$1,819           Metropolitan Casualty Ins Co         \$372         \$300         \$348         \$284         \$456           Met. Direct P & C Ins Co         \$398         \$344         \$372         \$332         \$455           Met. Direct P & C Ins Co         \$398         \$344         \$372         \$332         \$456     <	· · · · · · · · · · · · · · · · · · ·					
GEICO Advantage         \$465         \$513         \$538         \$506         \$578           Hartford Accident and Ind Co         \$373         \$570         \$458         \$560         \$763           Hartford Casualty Insurance Co         \$537         \$525         \$428         \$707         \$701           Horace Mann Ins Co         \$305         \$323         \$348         \$350         \$357           Horace Mann Ins Co         \$408         \$465         \$467         \$514         \$482           Liberry Mutual Fire Ins Co         \$682         \$724         \$930         \$810         \$1,027           LM General Insurance Cor         \$1,226         \$1,170         \$1,186         \$1,190         \$1,530           LM Insurance Corp         \$1,445         \$1,375         \$1,396         \$1,401         \$1,819           Metropolitan Casualty Ins Co         \$372         \$300         \$348         \$284         \$456           Met. Direct P & C Ins Co         \$205         \$255         \$2255         \$2255         \$2255         \$232         \$455           Met. Direct P & C Ins Co         \$398         \$344         \$372         \$332         \$454           Motorists Mutual Ins Co         \$6635         \$692 <td< td=""><td>* *</td><td></td><td></td><td></td><td></td><td></td></td<>	* *					
Hartford Accident and Ind Co						
Hariford Casualry Insurance Co	· ·					
Horace Mann Ins Co						
Horace Mann P & C Ins Co	· ·					
Liberty Mutual Fire Ins Co						
LM General Insurance Co         \$1,226         \$1,170         \$1,186         \$1,190         \$1,530           LM Insurance Corp         \$1,445         \$1,375         \$1,396         \$1,401         \$1,819           Metropolitan Casualty Ins Co         \$372         \$300         \$348         \$284         \$456           Met. Direct P & C Ins Co         \$372         \$300         \$348         \$284         \$456           Metropolitan P and C Ins Co         \$398         \$344         \$372         \$332         \$545           Motorists Mutual Ins Co         \$635         \$692         \$703         \$691         \$929           National General Assur Co         \$445         \$465         \$468         \$661         \$623         \$739           Nationwide Ins Co of America         \$382         \$407         \$449         \$446         \$586           Nationwide Property & Casualty Co         \$508         \$543         \$602         \$597         \$726           Nationwide Property & Casualty Co         \$508         \$543         \$602         \$597         \$726           Nationwide Property & Casualty Co         \$508         \$543         \$602         \$597         \$726           Nationwide Mutual Ins Co         \$590         \$635 </td <td></td> <td></td> <td></td> <td></td> <td></td> <td></td>						
LM Insurance Corp         \$1,445         \$1,375         \$1,396         \$1,401         \$1,819           Metropolitan Casualty Ins Co         \$372         \$300         \$348         \$284         \$456           Met. Direct P & C Ins Co         \$205         \$255         \$255         \$245         \$332           Metropolitan P and C Ins Co         \$398         \$344         \$372         \$332         \$545           Motorists Mutual Ins Co         \$635         \$692         \$703         \$691         \$929           Nationwide Ins Co of America         \$382         \$465         \$468         \$651         \$623         \$739           Nationwide Ins Co of America         \$382         \$407         \$449         \$446         \$586           Nationwide Mutual Ins Co         \$461         \$492         \$545         \$541         \$654           Nationwide Property & Casualty Co         \$508         \$543         \$602         \$597         \$726           Progressive Classic Ins Co         \$590         \$635         \$735         \$651         \$826           Progressive Max Ins Co         \$569         \$727         \$809         \$741         \$884           Safeco Ins Co of America         \$564         \$623         \$634 <td>•</td> <td>·</td> <td></td> <td></td> <td>•</td> <td></td>	•	·			•	
Metropolitan Casualty Ins Co         \$372         \$300         \$348         \$284         \$456           Met. Direct P & C Ins Co         \$205         \$255         \$255         \$245         \$332           Metropolitan P and C Ins Co         \$398         \$344         \$372         \$332         \$545           Motorists Mutual Ins Co         \$635         \$692         \$703         \$691         \$929           National General Assur Co         \$465         \$468         \$651         \$623         \$739           Nationwide Ins Co of famerica         \$382         \$407         \$449         \$446         \$586           Nationwide Mutual Ins Co         \$461         \$492         \$545         \$541         \$654           Nationwide Property & Casualty Co         \$508         \$543         \$602         \$597         \$726           Progressive Classic Ins Co         \$590         \$635         \$735         \$651         \$826           Progressive Max Ins Co         \$690         \$727         \$809         \$741         \$884           Safeco Ins Co of America         \$564         \$623         \$634         \$646         \$724           State Auto P & C Ins Co         \$3378         \$417         \$546         \$518						
Met. Direct P & C Ins Co         \$205         \$255         \$255         \$245         \$332           Metropolitan P and C Ins Co         \$398         \$344         \$372         \$332         \$545           Motorists Mutual Ins Co         \$635         \$692         \$703         \$691         \$929           National General Assur Co         \$465         \$468         \$651         \$623         \$739           Nationwide Ins Co of America         \$382         \$407         \$449         \$446         \$586           Nationwide Ins Co of America         \$382         \$407         \$449         \$446         \$586           Nationwide Property & Casualty Co         \$508         \$543         \$602         \$597         \$726           Progressive Classic Ins Co         \$590         \$635         \$735         \$651         \$826           Progressive Max Ins Co         \$590         \$727         \$809         \$741         \$884           Safeco Ins Co of America         \$564         \$623         \$634         \$646         \$724           State Auto P & C Ins Co         \$378         \$417         \$546         \$518         \$606           State Farm Fire and Cas Co         \$485         \$533         \$598         \$613	*					
Metropolitan P and C Ins Co         \$398         \$344         \$372         \$332         \$545           Motorists Mutual Ins Co         \$635         \$692         \$703         \$691         \$929           National General Assur Co         \$465         \$468         \$651         \$623         \$739           Nationwide Ins Co of America         \$382         \$407         \$449         \$446         \$586           Nationwide Mutual Ins Co         \$461         \$492         \$545         \$541         \$654           Nationwide Property & Casualty Co         \$508         \$543         \$602         \$597         \$726           Progressive Classic Ins Co         \$590         \$635         \$735         \$651         \$826           Progressive Max Ins Co         \$690         \$727         \$809         \$741         \$884           Safeco Ins Co of America         \$564         \$623         \$634         \$666         \$724           State Auto P & C Ins Co         \$378         \$417         \$546         \$518         \$606           State Farm Fire and Cas Co         \$485         \$543         \$598         \$613         \$791           State Farm Mutual Auto Ins Co         \$376         \$422         \$466         \$478	1					
Motorists Mutual Ins Co         \$635         \$692         \$703         \$691         \$929           National General Assur Co         \$465         \$468         \$651         \$623         \$739           Nationwide Ins Co of America         \$382         \$407         \$449         \$446         \$586           Nationwide Mutual Ins Co         \$461         \$492         \$545         \$541         \$654           Nationwide Property & Casualty Co         \$508         \$543         \$602         \$597         \$726           Progressive Classic Ins Co         \$590         \$635         \$735         \$651         \$826           Progressive Max Ins Co         \$690         \$727         \$809         \$741         \$884           Safeco Ins Co of America         \$564         \$623         \$634         \$646         \$724           State Auto P & C Ins Co         \$378         \$417         \$546         \$518         \$606           State Farm Fire and Cas Co         \$485         \$543         \$598         \$613         \$791           State Farm Mutual Auto Ins Co         \$376         \$422         \$466         \$478         \$620           Teachers Insurance Co         \$473         \$536         \$539         \$585						
National General Assur Co         \$465         \$468         \$651         \$623         \$739           Nationwide Ins Co of America         \$382         \$407         \$449         \$446         \$586           Nationwide Mutual Ins Co         \$461         \$492         \$545         \$541         \$654           Nationwide Property & Casualty Co         \$508         \$543         \$602         \$597         \$726           Progressive Classic Ins Co         \$590         \$635         \$735         \$651         \$826           Progressive Max Ins Co         \$690         \$727         \$809         \$741         \$884           Safeco Ins Co of America         \$564         \$623         \$634         \$646         \$724           State Auto P & C Ins Co         \$378         \$417         \$546         \$518         \$606           State Farm Fire and Cas Co         \$485         \$543         \$598         \$613         \$791           State Farm Mutual Auto Ins Co         \$376         \$422         \$466         \$478         \$620           Teachers Insurance Co         \$473         \$536         \$539         \$585         \$534           United Services Auto Assoc         \$261         \$242         \$305         \$303						
Nationwide Ins Co of America         \$382         \$407         \$449         \$446         \$586           Nationwide Mutual Ins Co         \$461         \$492         \$545         \$541         \$654           Nationwide Property & Casualty Co         \$508         \$543         \$602         \$597         \$726           Progressive Classic Ins Co         \$590         \$635         \$735         \$661         \$826           Progressive Max Ins Co         \$690         \$727         \$809         \$741         \$884           Safeco Ins Co of America         \$564         \$623         \$634         \$646         \$724           State Auto P & C Ins Co         \$378         \$417         \$546         \$518         \$606           State Farm Fire and Cas Co         \$485         \$543         \$598         \$613         \$791           State Farm Mutual Auto Ins Co         \$376         \$422         \$466         \$478         \$620           Teachers Insurance Co         \$4473         \$536         \$539         \$585         \$534           United Services Auto Assoc         \$261         \$242         \$305         \$303         \$340           USAA General Indemnity Co         \$379         \$350         \$448         \$448						
Nationwide Mutual Ins Co         \$461         \$492         \$545         \$541         \$654           Nationwide Property & Casualty Co         \$508         \$543         \$602         \$597         \$726           Progressive Classic Ins Co         \$590         \$635         \$735         \$651         \$826           Progressive Max Ins Co         \$690         \$727         \$809         \$741         \$884           Safeco Ins Co of America         \$564         \$623         \$634         \$646         \$724           State Auto P & C Ins Co         \$378         \$417         \$546         \$518         \$606           State Farm Fire and Cas Co         \$485         \$543         \$598         \$613         \$791           State Farm Mutual Auto Ins Co         \$376         \$422         \$466         \$478         \$620           Teachers Insurance Co         \$473         \$536         \$539         \$585         \$534           United Services Auto Assoc         \$261         \$242         \$305         \$303         \$340           USAA Casualty Insurance Co         \$302         \$281         \$353         \$352         \$393           USAA General Indemnity Co         \$379         \$350         \$448         \$448						
Nationwide Property & Casualty Co         \$508         \$543         \$602         \$597         \$726           Progressive Classic Ins Co         \$590         \$635         \$735         \$651         \$826           Progressive Max Ins Co         \$690         \$727         \$809         \$741         \$884           Safeco Ins Co of America         \$564         \$623         \$634         \$646         \$724           State Auto P & C Ins Co         \$378         \$417         \$546         \$518         \$606           State Farm Fire and Cas Co         \$485         \$543         \$598         \$613         \$791           State Farm Mutual Auto Ins Co         \$376         \$422         \$466         \$478         \$620           Teachers Insurance Co         \$473         \$536         \$539         \$585         \$534           United Services Auto Assoc         \$261         \$242         \$305         \$303         \$340           USAA Casualty Insurance Co         \$302         \$281         \$353         \$352         \$393           USAA General Indemnity Co         \$379         \$350         \$448         \$448         \$504           Westfield Insurance Co         \$870         \$942         \$1,039         \$982	· ·					
Progressive Classic Ins Co         \$590         \$635         \$735         \$651         \$826           Progressive Max Ins Co         \$690         \$727         \$809         \$741         \$884           Safeco Ins Co of America         \$564         \$623         \$634         \$646         \$724           State Auto P & C Ins Co         \$378         \$417         \$546         \$518         \$606           State Farm Fire and Cas Co         \$485         \$543         \$598         \$613         \$791           State Farm Mutual Auto Ins Co         \$376         \$422         \$466         \$478         \$620           Teachers Insurance Co         \$473         \$536         \$539         \$585         \$534           United Services Auto Assoc         \$261         \$242         \$305         \$303         \$340           USAA Casualty Insurance Co         \$302         \$281         \$353         \$352         \$393           USAA General Indemnity Co         \$379         \$350         \$448         \$448         \$504           Westfield Insurance Co         \$264         \$293         \$322         \$293         \$375           Non-Standard Companies         Martinsburg         Morgantown         Parkersburg         Wheeling </td <td></td> <td></td> <td></td> <td></td> <td></td> <td></td>						
Progressive Max Ins Co         \$690         \$727         \$809         \$741         \$884           Safeco Ins Co of America         \$564         \$623         \$634         \$646         \$724           State Auto P & C Ins Co         \$378         \$417         \$546         \$518         \$606           State Farm Fire and Cas Co         \$485         \$543         \$598         \$613         \$791           State Farm Mutual Auto Ins Co         \$376         \$422         \$466         \$478         \$620           Teachers Insurance Co         \$473         \$536         \$539         \$585         \$534           United Services Auto Assoc         \$261         \$242         \$305         \$303         \$340           USAA Casualty Insurance Co         \$302         \$281         \$353         \$352         \$393           USAA General Indemnity Co         \$379         \$350         \$448         \$448         \$504           Westfield Insurance Co         \$264         \$293         \$322         \$293         \$375           Non-Standard Companies         Martinsburg         Morgantown         Parkersburg         Wheeling         Williamson           Allstate Indemnity Co         \$870         \$942         \$1,039         \$98						
Safeco Ins Co of America         \$564         \$623         \$634         \$646         \$724           State Auto P & C Ins Co         \$378         \$417         \$546         \$518         \$606           State Farm Fire and Cas Co         \$485         \$543         \$598         \$613         \$791           State Farm Mutual Auto Ins Co         \$376         \$422         \$466         \$478         \$620           Teachers Insurance Co         \$473         \$536         \$539         \$585         \$534           United Services Auto Assoc         \$261         \$242         \$305         \$303         \$340           USAA Casualty Insurance Co         \$302         \$281         \$353         \$352         \$393           USAA General Indemnity Co         \$379         \$350         \$448         \$448         \$504           Westfield Insurance Co         \$264         \$293         \$322         \$293         \$375           Non-Standard Companies         Martinsburg         Morgantown         Parkersburg         Wheeling         Williamson           Allstate Indemnity Co         \$870         \$942         \$1,039         \$982         \$1,408           American Select Ins Co         \$828         \$909         \$930         \$	•					
State Auto P & C Ins Co         \$378         \$417         \$546         \$518         \$606           State Farm Fire and Cas Co         \$485         \$543         \$598         \$613         \$791           State Farm Mutual Auto Ins Co         \$376         \$422         \$466         \$478         \$620           Teachers Insurance Co         \$473         \$536         \$539         \$585         \$534           United Services Auto Assoc         \$261         \$242         \$305         \$303         \$340           USAA Casualty Insurance Co         \$302         \$281         \$353         \$352         \$393           USAA General Indemnity Co         \$379         \$350         \$448         \$448         \$504           Westfield Insurance Co         \$264         \$293         \$322         \$293         \$375           Non-Standard Companies         Martinsburg         Morgantown         Parkersburg         Wheeling         Williamson           Allstate Indemnity Co         \$870         \$942         \$1,039         \$982         \$1,408           American Select Ins Co         \$828         \$909         \$930         \$902         \$1,342           GEICO Secure         \$636         \$688         \$721         \$686						
State Farm Fire and Cas Co         \$485         \$543         \$598         \$613         \$791           State Farm Mutual Auto Ins Co         \$376         \$422         \$466         \$478         \$620           Teachers Insurance Co         \$473         \$536         \$539         \$585         \$534           United Services Auto Assoc         \$261         \$242         \$305         \$303         \$340           USAA Casualty Insurance Co         \$302         \$281         \$353         \$352         \$393           USAA General Indemnity Co         \$379         \$350         \$448         \$448         \$504           Westfield Insurance Co         \$264         \$293         \$322         \$293         \$375           Non-Standard Companies         Martinsburg         Morgantown         Parkersburg         Wheeling         Williamson           Allstate Indemnity Co         \$870         \$942         \$1,039         \$982         \$1,408           American Select Ins Co         \$828         \$909         \$930         \$902         \$1,342           GEICO Secure         \$636         \$688         \$721         \$686         \$774           Liberty Insurance Corp         \$1,348         \$1,433         \$1,844         \$1,605	v v					
State Farm Mutual Auto Ins Co         \$376         \$422         \$466         \$478         \$620           Teachers Insurance Co         \$473         \$536         \$539         \$585         \$534           United Services Auto Assoc         \$261         \$242         \$305         \$303         \$340           USAA Casualty Insurance Co         \$302         \$281         \$353         \$352         \$393           USAA General Indemnity Co         \$379         \$350         \$448         \$448         \$504           Westfield Insurance Co         \$264         \$293         \$322         \$293         \$375           Non-Standard Companies         Martinsburg         Morgantown         Parkersburg         Wheeling         Williamson           Allstate Indemnity Co         \$870         \$942         \$1,039         \$982         \$1,408           American Select Ins Co         \$828         \$909         \$930         \$902         \$1,342           GEICO Secure         \$636         \$688         \$721         \$686         \$774           Liberty Insurance Corp         \$1,348         \$1,433         \$1,844         \$1,605         \$2,039           Peak Property and Casualty         \$798         \$970         \$1,025						
Teachers Insurance Co         \$473         \$536         \$539         \$585         \$534           United Services Auto Assoc         \$261         \$242         \$305         \$303         \$340           USAA Casualty Insurance Co         \$302         \$281         \$353         \$352         \$393           USAA General Indemnity Co         \$379         \$350         \$448         \$448         \$504           Westfield Insurance Co         \$264         \$293         \$322         \$293         \$375           Non-Standard Companies         Martinsburg         Morgantown         Parkersburg         Wheeling         Williamson           Allstate Indemnity Co         \$870         \$942         \$1,039         \$982         \$1,408           American Select Ins Co         \$828         \$909         \$930         \$902         \$1,342           GEICO Secure         \$636         \$688         \$721         \$686         \$774           Liberty Insurance Corp         \$1,348         \$1,433         \$1,844         \$1,605         \$2,039           Peak Property and Casualty         \$798         \$970         \$1,025         \$940         \$1,303           Peninsula Ins Co         \$617         \$646         \$656         \$664						
United Services Auto Assoc         \$261         \$242         \$305         \$303         \$340           USAA Casualty Insurance Co         \$302         \$281         \$353         \$352         \$393           USAA General Indemnity Co         \$379         \$350         \$448         \$448         \$504           Westfield Insurance Co         \$264         \$293         \$322         \$293         \$375           Non-Standard Companies         Martinsburg         Morgantown         Parkersburg         Wheeling         Williamson           Allstate Indemnity Co         \$870         \$942         \$1,039         \$982         \$1,408           American Select Ins Co         \$828         \$909         \$930         \$902         \$1,342           GEICO Secure         \$636         \$688         \$721         \$686         \$774           Liberty Insurance Corp         \$1,348         \$1,433         \$1,844         \$1,605         \$2,039           Peak Property and Casualty         \$798         \$970         \$1,025         \$940         \$1,303           Peninsula Ins Co         \$514         \$608         \$570         \$600         \$792           Titan Indemnity Co         \$617         \$646         \$656         \$664						
USAA Casualty Insurance Co         \$302         \$281         \$353         \$352         \$393           USAA General Indemnity Co         \$379         \$350         \$448         \$448         \$504           Westfield Insurance Co         \$264         \$293         \$322         \$293         \$375           Non-Standard Companies         Martinsburg         Morgantown         Parkersburg         Wheeling         Williamson           Allstate Indemnity Co         \$870         \$942         \$1,039         \$982         \$1,408           American Select Ins Co         \$828         \$909         \$930         \$902         \$1,342           GEICO Secure         \$636         \$688         \$721         \$686         \$774           Liberty Insurance Corp         \$1,348         \$1,433         \$1,844         \$1,605         \$2,039           Peak Property and Casualty         \$798         \$970         \$1,025         \$940         \$1,303           Peninsula Ins Co         \$514         \$608         \$570         \$600         \$792           Titan Indemnity Co         \$617         \$646         \$656         \$664         \$849           Victoria Fire & Casualty Co         \$599         \$626         \$636         \$644						
USAA General Indemnity Co         \$379         \$350         \$448         \$448         \$504           Westfield Insurance Co         \$264         \$293         \$322         \$293         \$375           Non-Standard Companies         Martinsburg         Morgantown         Parkersburg         Wheeling         Williamson           Allstate Indemnity Co         \$870         \$942         \$1,039         \$982         \$1,408           American Select Ins Co         \$828         \$909         \$930         \$902         \$1,342           GEICO Secure         \$636         \$688         \$721         \$686         \$774           Liberty Insurance Corp         \$1,348         \$1,433         \$1,844         \$1,605         \$2,039           Peak Property and Casualty         \$798         \$970         \$1,025         \$940         \$1,303           Peninsula Ins Co         \$514         \$608         \$570         \$600         \$792           Titan Indemnity Co         \$617         \$646         \$656         \$664         \$849           Victoria Fire & Casualty Co         \$599         \$626         \$636         \$644         \$823						
Westfield Insurance Co         \$264         \$293         \$322         \$293         \$375           Non-Standard Companies         Martinsburg         Morgantown         Parkersburg         Wheeling         Williamson           Allstate Indemnity Co         \$870         \$942         \$1,039         \$982         \$1,408           American Select Ins Co         \$828         \$909         \$930         \$902         \$1,342           GEICO Secure         \$636         \$688         \$721         \$686         \$774           Liberty Insurance Corp         \$1,348         \$1,433         \$1,844         \$1,605         \$2,039           Peak Property and Casualty         \$798         \$970         \$1,025         \$940         \$1,303           Peninsula Ins Co         \$514         \$608         \$570         \$600         \$792           Titan Indemnity Co         \$617         \$646         \$656         \$664         \$849           Victoria Fire & Casualty Co         \$599         \$626         \$636         \$644         \$823						
Non-Standard Companies         Martinsburg         Morgantown         Parkersburg         Wheeling         Williamson           Allstate Indemnity Co         \$870         \$942         \$1,039         \$982         \$1,408           American Select Ins Co         \$828         \$909         \$930         \$902         \$1,342           GEICO Secure         \$636         \$688         \$721         \$686         \$774           Liberty Insurance Corp         \$1,348         \$1,433         \$1,844         \$1,605         \$2,039           Peak Property and Casualty         \$798         \$970         \$1,025         \$940         \$1,303           Peninsula Ins Co         \$514         \$608         \$570         \$600         \$792           Titan Indemnity Co         \$617         \$646         \$656         \$664         \$849           Victoria Fire & Casualty Co         \$599         \$626         \$636         \$644         \$823	· · · · · · · · · · · · · · · · · · ·					
Allstate Indemnity Co       \$870       \$942       \$1,039       \$982       \$1,408         American Select Ins Co       \$828       \$909       \$930       \$902       \$1,342         GEICO Secure       \$636       \$688       \$721       \$686       \$774         Liberty Insurance Corp       \$1,348       \$1,433       \$1,844       \$1,605       \$2,039         Peak Property and Casualty       \$798       \$970       \$1,025       \$940       \$1,303         Peninsula Ins Co       \$514       \$608       \$570       \$600       \$792         Titan Indemnity Co       \$617       \$646       \$656       \$664       \$849         Victoria Fire & Casualty Co       \$599       \$626       \$636       \$644       \$823	Westfield Insurance Co	\$264	\$293	\$322	\$293	\$375
American Select Ins Co         \$828         \$909         \$930         \$902         \$1,342           GEICO Secure         \$636         \$688         \$721         \$686         \$774           Liberty Insurance Corp         \$1,348         \$1,433         \$1,844         \$1,605         \$2,039           Peak Property and Casualty         \$798         \$970         \$1,025         \$940         \$1,303           Peninsula Ins Co         \$514         \$608         \$570         \$600         \$792           Titan Indemnity Co         \$617         \$646         \$656         \$664         \$849           Victoria Fire & Casualty Co         \$599         \$626         \$636         \$644         \$823				_		
GEICO Secure         \$636         \$688         \$721         \$686         \$774           Liberty Insurance Corp         \$1,348         \$1,433         \$1,844         \$1,605         \$2,039           Peak Property and Casualty         \$798         \$970         \$1,025         \$940         \$1,303           Peninsula Ins Co         \$514         \$608         \$570         \$600         \$792           Titan Indemnity Co         \$617         \$646         \$656         \$664         \$849           Victoria Fire & Casualty Co         \$599         \$626         \$636         \$644         \$823	•					
Liberty Insurance Corp       \$1,348       \$1,433       \$1,844       \$1,605       \$2,039         Peak Property and Casualty       \$798       \$970       \$1,025       \$940       \$1,303         Peninsula Ins Co       \$514       \$608       \$570       \$600       \$792         Titan Indemnity Co       \$617       \$646       \$656       \$664       \$849         Victoria Fire & Casualty Co       \$599       \$626       \$636       \$644       \$823						
Peak Property and Casualty       \$798       \$970       \$1,025       \$940       \$1,303         Peninsula Ins Co       \$514       \$608       \$570       \$600       \$792         Titan Indemnity Co       \$617       \$646       \$656       \$664       \$849         Victoria Fire & Casualty Co       \$599       \$626       \$636       \$644       \$823	GEICO Secure	\$636	\$688		\$686	
Peninsula Ins Co       \$514       \$608       \$570       \$600       \$792         Titan Indemnity Co       \$617       \$646       \$656       \$664       \$849         Victoria Fire & Casualty Co       \$599       \$626       \$636       \$644       \$823	Liberty Insurance Corp				\$1,605	
Titan Indemnity Co       \$617       \$646       \$656       \$664       \$849         Victoria Fire & Casualty Co       \$599       \$626       \$636       \$644       \$823	Peak Property and Casualty			\$1,025		
Victoria Fire & Casualty Co \$599 \$626 \$636 \$644 \$823		\$514	\$608	\$570	\$600	\$792
·	Titan Indemnity Co					
West Virginia Natl Auto Ins Co. \$630 \$714 \$946 \$600 \$079	Victoria Fire & Casualty Co	\$599	\$626	\$636	\$644	\$823
11 Test vii giitti 14tii 14ti0 14ti 0 000 0 0/14 0040 0070 07/10	West Virginia Natl Auto Ins Co	\$630	\$714	\$846	\$690	\$978

48 yr. Male, married, principal operator, no accidents or violations,  $20,\!000$  miles annually.

Preferred/Standard Companies	Beckley	Bluefield	Charleston	Clarksburg	Huntington
21st Century Centennial	\$413	\$455	\$451	\$436	\$473
Allstate Prop & Cas Co	\$606	\$620	\$620	\$566	\$646
American National P & C Co	\$308	\$324	\$296	\$260	\$306
Auto Club Prop Cas Ins Co	\$605	\$533	\$579	\$484	\$532
Economy Premier Assurance Co	\$515	\$515	\$607	\$495	\$525
Encompass Home and Auto Ins Co	\$385	\$353	\$367	\$356	\$370
Encompass Indemnity Co	\$409	\$409	\$403	\$364	\$432
Encompass Ins Co of America	\$444	\$444	\$449	\$397	\$470
Erie Ins Prop & Cas Co	\$336	\$336	\$340	\$333	\$371
Esurance Property & Casualty	\$1,040	\$914	\$1,040	\$916	\$980
First Liberty Insurance Corp	\$754	\$754	\$791	\$607	\$699
Garrison Property & Casualty Co	\$390	\$390	\$404	\$373	\$410
GEICO Choice	\$582	\$582	\$613	\$531	\$638
GEICO Advantage	\$604	\$604	\$638	\$542	\$665
Hartford Accident and Ind Co	\$421	\$696	\$675	\$664	\$654
Hartford Casualty Insurance Co	\$519	\$683	\$672	\$663	\$356
Horace Mann Ins Co	\$343	\$343	\$455	\$355	\$464
Horace Mann P & C Ins Co	\$419	\$419	\$555	\$465	\$559
Liberty Mutual Fire Ins Co	\$837	\$837	\$880	\$675	\$777
LM General Insurance Co	\$1,286	\$1,259	\$1,259	\$1,216	\$1,242
LM Insurance Corp	\$1,494	\$1,483	\$1,356	\$1,431	\$1,464
Metropolitan Casualty Ins Co	\$390	\$390	\$422	\$340	\$471
Met. Direct P & C Ins Co	\$326	\$326	\$356	\$292	\$318
Metropolitan P and C Ins Co	\$416	\$416	\$489	\$394	\$501
Motorists Mutual Ins Co	\$773	\$773	\$777	\$536	\$788
National General Assur Co	\$510	\$510	\$536	\$391	\$546
Nationwide Ins Co of America	\$439	\$493	\$494	\$400	\$467
Nationwide Mutual Ins Co	\$509	\$574	\$589	\$477	\$559
Nationwide Property & Casualty Co	\$562	\$636	\$654	\$525	\$619
Progressive Classic Ins Co	\$733	\$616	\$733	\$617	\$676
Progressive Max Ins Co	\$807	\$713	\$807	\$714	\$762
Safeco Ins Co of America	\$720	\$720	\$687	\$595	\$681
State Auto P & C Ins Co	\$492	\$492	\$544	\$432	\$533
State Farm Fire and Cas Co	\$728	\$600	\$651	\$541	\$663
State Farm Mutual Auto Ins Co	\$569	\$467	\$508	\$420	\$518
Teachers Insurance Co	\$482	\$482	\$642	\$536	\$644
United Services Auto Assoc	\$276	\$276	\$281	\$258	\$289
USAA Casualty Insurance Co	\$321	\$321	\$326	\$299	\$335
USAA General Indemnity Co	\$406	\$406	\$411	\$375	\$425
Westfield Insurance Co	\$321	\$321	\$341	\$296	\$343
Non Standard Companies	Doolslos	Bluefield	Charleston	Clarksburg	Umtinata
Non-Standard Companies	Beckley		Charleston \$1,131	\$897	Huntington \$1,170
Allstate Indemnity Co	\$1,164	\$1,057			\$1,179
American Select Ins Co	\$967	\$853	\$978	\$859 \$752	\$921
GEICO Secure	\$829 \$1.660	\$829 \$1.660	\$867 \$1.745	\$752 \$1.335	\$900 \$1.530
Liberty Insurance Corp	\$1,660	\$1,660	\$1,745	\$1,335	\$1,539
Peak Property and Casualty	\$1,064	\$890	\$1,126	\$888	\$980
Peninsula Ins Co	\$644	\$644 \$720	\$578	\$486	\$546
Titan Indemnity Co	\$739	\$739 \$717	\$689	\$606	\$689
Victoria Fire & Casualty Co	\$717	\$717	\$668	\$588 \$671	\$668
West Virginia Natl Auto Ins Co	\$876	\$876	\$819	\$671	\$739

48 yr. Male, married, principal operator, no accidents or violations,  $20,\!000$  miles annually.

21st Century Centennial         \$388         \$421         \$428         \$441         \$466           Allstate Prop & Cas Co         \$530         \$572         \$578         \$566         \$646           American National P & C Co         \$252         \$278         \$288         \$286         \$368           Auto Club Prop Cas Ins Co         \$422         \$512         \$462         \$532         \$803           Economy Premier Assurance Co         \$440         \$495         \$577         \$515         \$792           Encompass Home and Auto Ins Co         \$304         \$294         \$350         \$384         \$401           Encompass Ins Co of America         \$406         \$397         \$425         \$510         \$496           Eric Ins Prop & Cas Co         \$247         \$302         \$284         \$308         \$395           Esurance Property & Casualty         \$846         \$892         \$1,000         \$916         \$1,100           First Liberty Insurance Corp         \$614         \$651         \$837         \$727         \$925           Garrison Property & Casualty Co         \$355         \$332         \$417         \$407         \$455           GEICO Choice         \$507         \$554         \$583         \$551
American National P & C Co         \$252         \$278         \$288         \$286         \$368           Auto Club Prop Cas Ins Co         \$422         \$512         \$462         \$532         \$803           Economy Premier Assurance Co         \$440         \$495         \$577         \$515         \$792           Encompass Home and Auto Ins Co         \$304         \$294         \$350         \$384         \$401           Encompass Indemnity Co         \$348         \$364         \$410         \$448         \$537           Encompass Indemnity Co         \$348         \$364         \$410         \$448         \$537           Encompass Indemnity Co         \$348         \$364         \$410         \$448         \$537           Encompass Ins Co of America         \$406         \$397         \$425         \$510         \$496           Enric Ins Prop & Cas Co         \$2247         \$302         \$284         \$308         \$395           Esurance Property & Casualty         \$846         \$892         \$1,000         \$916         \$1,100           First Liberty Insurance Corp         \$614         \$651         \$837         \$727         \$925           Garrison Property & Casualty Co         \$355         \$332         \$417         \$407<
Auto Club Prop Cas Ins Co         \$422         \$512         \$462         \$532         \$803           Economy Premier Assurance Co         \$400         \$495         \$577         \$515         \$792           Encompass Home and Auto Ins Co         \$304         \$294         \$350         \$384         \$401           Encompass Indemnity Co         \$348         \$364         \$410         \$448         \$537           Encompass Ins Co of America         \$406         \$397         \$425         \$510         \$496           Erie Ins Prop & Cas Co         \$247         \$302         \$284         \$308         \$395           Esurance Property & Casualty         \$846         \$892         \$1,000         \$916         \$1,100           First Liberty Insurance Corp         \$614         \$651         \$837         \$727         \$925           Garrison Property & Casualty Co         \$355         \$332         \$417         \$407         \$455           GEICO Choice         \$507         \$554         \$583         \$551         \$630           GEICO Advantage         \$516         \$569         \$604         \$567         \$661           Hartford Accident and Ind Co         \$3370         \$700         \$421         \$514 <td< td=""></td<>
Economy Premier Assurance Co         \$400         \$495         \$577         \$515         \$792           Encompass Home and Auto Ins Co         \$304         \$294         \$350         \$384         \$401           Encompass Indemnity Co         \$348         \$364         \$410         \$448         \$537           Encompass Ins Co of America         \$406         \$397         \$425         \$510         \$496           Erie Ins Prop & Cas Co         \$247         \$302         \$284         \$308         \$395           Exurance Property & Casualty         \$846         \$892         \$1,000         \$916         \$1,100           First Liberty Insurance Corp         \$614         \$651         \$837         \$727         \$925           Garrison Property & Casualty Co         \$355         \$332         \$417         \$407         \$455           GEICO Choice         \$507         \$554         \$583         \$551         \$630           GEICO Advantage         \$516         \$569         \$604         \$567         \$661           Hartford Accident and Ind Co         \$3370         \$700         \$421         \$514         \$513           Hargford Casualty Insurance Co         \$534         \$519         \$426         \$708
Encompass Home and Auto Ins Co         \$304         \$294         \$350         \$384         \$401           Encompass Indemnity Co         \$348         \$364         \$410         \$448         \$537           Encompass Ins Co of America         \$406         \$397         \$425         \$510         \$496           Enric Ins Prop & Cas Co         \$247         \$302         \$284         \$308         \$395           Esurance Property & Casualty         \$846         \$892         \$1,000         \$916         \$1,100           First Liberty Insurance Corp         \$614         \$651         \$837         \$727         \$925           Garrison Property & Casualty Co         \$355         \$332         \$417         \$407         \$455           GEICO Choice         \$507         \$554         \$583         \$551         \$630           GEICO Advantage         \$516         \$569         \$604         \$567         \$661           Hartford Accident and Ind Co         \$370         \$700         \$421         \$514         \$513           Hartford Casualty Insurance Co         \$534         \$519         \$426         \$708         \$704           Horace Mann Ins Co         \$334         \$355         \$383         \$333         \$391
Encompass Indemnity Co         \$348         \$364         \$410         \$448         \$537           Encompass Ins Co of America         \$406         \$397         \$425         \$510         \$496           Erie Ins Prop & Cas Co         \$247         \$302         \$284         \$308         \$395           Esurance Property & Casualty         \$846         \$892         \$1,000         \$916         \$1,100           First Liberty Insurance Corp         \$614         \$651         \$837         \$727         \$925           Garrison Property & Casualty Co         \$355         \$332         \$417         \$407         \$455           GEICO Choice         \$507         \$554         \$583         \$551         \$630           GEICO Advantage         \$516         \$569         \$604         \$567         \$661           Hartford Accident and Ind Co         \$370         \$700         \$421         \$514         \$513           Hartford Casualty Insurance Co         \$534         \$519         \$426         \$708         \$704           Horace Mann Ins Co         \$334         \$355         \$383         \$383         \$391           Horace Mann P & C Ins Co         \$408         \$465         \$467         \$514         \$482
Encompass Ins Co of America         \$406         \$397         \$425         \$510         \$496           Erie Ins Prop & Cas Co         \$247         \$302         \$284         \$308         \$395           Esurance Property & Casualty         \$846         \$892         \$1,000         \$916         \$1,100           First Liberty Insurance Corp         \$614         \$651         \$837         \$727         \$925           Garrison Property & Casualty Co         \$355         \$332         \$417         \$407         \$455           GEICO Choice         \$507         \$554         \$583         \$551         \$630           GEICO Advantage         \$516         \$569         \$604         \$567         \$661           Hartford Accident and Ind Co         \$370         \$700         \$421         \$514         \$513           Hartford Casualty Insurance Co         \$534         \$519         \$426         \$708         \$704           Horace Mann Ins Co         \$334         \$355         \$383         \$383         \$391           Horace Mann P & C Ins Co         \$408         \$465         \$467         \$514         \$482           Liberty Mutual Fire Ins Co         \$682         \$724         \$930         \$810         \$1,027<
Erie Ins Prop & Cas Co         \$247         \$302         \$284         \$308         \$395           Esurance Property & Casualty         \$846         \$892         \$1,000         \$916         \$1,100           First Liberty Insurance Corp         \$614         \$651         \$837         \$727         \$925           Garrison Property & Casualty Co         \$355         \$332         \$417         \$407         \$455           GEICO Choice         \$507         \$554         \$583         \$551         \$630           GEICO Advantage         \$516         \$569         \$604         \$567         \$661           Hartford Accident and Ind Co         \$370         \$700         \$421         \$514         \$513           Hartford Casualty Insurance Co         \$534         \$519         \$426         \$708         \$704           Horace Mann Ins Co         \$334         \$355         \$383         \$383         \$391           Horace Mann P & C Ins Co         \$408         \$465         \$467         \$514         \$482           Liberty Mutual Fire Ins Co         \$682         \$724         \$930         \$810         \$1,027           LM General Insurance Cor         \$1,263         \$1,202         \$1,219         \$1,224
Esurance Property & Casualty         \$846         \$892         \$1,000         \$916         \$1,100           First Liberty Insurance Corp         \$614         \$651         \$837         \$727         \$925           Garrison Property & Casualty Co         \$355         \$332         \$417         \$407         \$455           GEICO Choice         \$507         \$554         \$583         \$551         \$630           GEICO Advantage         \$516         \$569         \$604         \$567         \$661           Hartford Accident and Ind Co         \$370         \$700         \$421         \$514         \$513           Hartford Casualty Insurance Co         \$534         \$519         \$426         \$708         \$704           Horace Mann Ins Co         \$334         \$355         \$383         \$383         \$391           Horace Mann P & C Ins Co         \$408         \$465         \$467         \$514         \$482           Liberty Mutual Fire Ins Co         \$682         \$724         \$930         \$810         \$1,027           LM General Insurance Co         \$1,263         \$1,202         \$1,219         \$1,224         \$1,597           LM Insurance Corp         \$1,488         \$1,413         \$1,434         \$1,441
First Liberty Insurance Corp         \$614         \$651         \$837         \$727         \$925           Garrison Property & Casualty Co         \$355         \$332         \$417         \$407         \$455           GEICO Choice         \$507         \$554         \$583         \$551         \$630           GEICO Advantage         \$516         \$569         \$604         \$567         \$661           Hartford Accident and Ind Co         \$370         \$700         \$421         \$514         \$513           Hartford Casualty Insurance Co         \$534         \$519         \$426         \$708         \$704           Horace Mann Ins Co         \$334         \$355         \$383         \$383         \$391           Horace Mann P & C Ins Co         \$408         \$465         \$467         \$514         \$482           Liberty Mutual Fire Ins Co         \$682         \$724         \$930         \$810         \$1,027           LM General Insurance Co         \$1,263         \$1,202         \$1,219         \$1,224         \$1,597           LM Insurance Corp         \$1,488         \$1,413         \$1,434         \$1,441         \$1,902           Metropolitan Casualty Ins Co         \$426         \$340         \$398         \$328 <t< td=""></t<>
Garrison Property & Casualty Co         \$355         \$332         \$417         \$407         \$455           GEICO Choice         \$507         \$554         \$583         \$551         \$630           GEICO Advantage         \$516         \$569         \$604         \$567         \$661           Hartford Accident and Ind Co         \$370         \$700         \$421         \$514         \$513           Hartford Casualty Insurance Co         \$534         \$519         \$426         \$708         \$704           Horace Mann Ins Co         \$334         \$355         \$383         \$383         \$391           Horace Mann P & C Ins Co         \$408         \$465         \$467         \$514         \$482           Liberty Mutual Fire Ins Co         \$408         \$465         \$467         \$514         \$482           Liberty Mutual Fire Ins Co         \$408         \$465         \$467         \$514         \$482           Liberty Mutual Fire Ins Co         \$426         \$724         \$930         \$810         \$1,027           LM Insurance Corp         \$1,488         \$1,413         \$1,434         \$1,441         \$1,902           Metropolitan Casualty Ins Co         \$426         \$340         \$398         \$328         \$527
GEICO Choice         \$507         \$554         \$583         \$551         \$630           GEICO Advantage         \$516         \$569         \$604         \$567         \$661           Hartford Accident and Ind Co         \$370         \$700         \$421         \$514         \$513           Hartford Casualty Insurance Co         \$534         \$519         \$426         \$708         \$704           Horace Mann Ins Co         \$334         \$355         \$383         \$383         \$391           Horace Mann P & C Ins Co         \$408         \$465         \$467         \$514         \$482           Liberty Mutual Fire Ins Co         \$682         \$724         \$930         \$810         \$1,027           LM General Insurance Co         \$1,263         \$1,202         \$1,219         \$1,224         \$1,597           LM Insurance Corp         \$1,488         \$1,413         \$1,434         \$1,441         \$1,902           Metropolitan Casualty Ins Co         \$426         \$340         \$398         \$328         \$527           Met. Direct P & C Ins Co         \$461         \$394         \$426         \$376         \$627           Motorists Mutual Ins Co         \$611         \$666         \$676         \$664         \$893
GEICO Advantage         \$516         \$569         \$604         \$567         \$661           Hartford Accident and Ind Co         \$370         \$700         \$421         \$514         \$513           Hartford Casualty Insurance Co         \$534         \$519         \$426         \$708         \$704           Horace Mann Ins Co         \$334         \$355         \$383         \$383         \$391           Horace Mann P & C Ins Co         \$408         \$465         \$467         \$514         \$482           Liberty Mutual Fire Ins Co         \$682         \$724         \$930         \$810         \$1,027           LM General Insurance Co         \$1,263         \$1,202         \$1,219         \$1,224         \$1,597           LM Insurance Corp         \$1,488         \$1,413         \$1,434         \$1,441         \$1,902           Metropolitan Casualty Ins Co         \$426         \$340         \$398         \$328         \$527           Met. Direct P & C Ins Co         \$235         \$292         \$292         \$280         \$384           Metropolitan P and C Ins Co         \$461         \$394         \$426         \$376         \$627           Motorists Mutual Ins Co         \$611         \$666         \$676         \$664
Hartford Accident and Ind Co         \$370         \$700         \$421         \$514         \$513           Hartford Casualty Insurance Co         \$534         \$519         \$426         \$708         \$704           Horace Mann Ins Co         \$334         \$355         \$383         \$383         \$391           Horace Mann P & C Ins Co         \$408         \$465         \$467         \$514         \$482           Liberty Mutual Fire Ins Co         \$682         \$724         \$930         \$810         \$1,027           LM General Insurance Co         \$1,263         \$1,202         \$1,219         \$1,224         \$1,597           LM Insurance Corp         \$1,488         \$1,413         \$1,434         \$1,441         \$1,902           Metropolitan Casualty Ins Co         \$426         \$340         \$398         \$328         \$527           Met. Direct P & C Ins Co         \$235         \$292         \$292         \$280         \$384           Metropolitan P and C Ins Co         \$461         \$394         \$426         \$376         \$627           Motorists Mutual Ins Co         \$611         \$666         \$676         \$664         \$893           Nationwide Ins Co of America         \$387         \$413         \$457         \$455
Hartford Casualty Insurance Co         \$534         \$519         \$426         \$708         \$704           Horace Mann Ins Co         \$334         \$355         \$383         \$383         \$391           Horace Mann P & C Ins Co         \$408         \$465         \$467         \$514         \$482           Liberty Mutual Fire Ins Co         \$682         \$724         \$930         \$810         \$1,027           LM General Insurance Co         \$1,263         \$1,202         \$1,219         \$1,224         \$1,597           LM Insurance Corp         \$1,488         \$1,413         \$1,434         \$1,441         \$1,902           Metropolitan Casualty Ins Co         \$426         \$340         \$398         \$328         \$527           Met. Direct P & C Ins Co         \$426         \$340         \$398         \$328         \$527           Met. Direct P & C Ins Co         \$426         \$340         \$398         \$328         \$527           Met. Direct P & C Ins Co         \$461         \$394         \$426         \$376         \$627           Metropolitan P and C Ins Co         \$461         \$394         \$426         \$376         \$627           Motorists Mutual Ins Co         \$383         \$385         \$536         \$513
Horace Mann Ins Co         \$334         \$355         \$383         \$383         \$391           Horace Mann P & C Ins Co         \$408         \$465         \$467         \$514         \$482           Liberty Mutual Fire Ins Co         \$682         \$724         \$930         \$810         \$1,027           LM General Insurance Co         \$1,263         \$1,202         \$1,219         \$1,224         \$1,597           LM Insurance Corp         \$1,488         \$1,413         \$1,434         \$1,441         \$1,902           Metropolitan Casualty Ins Co         \$426         \$340         \$398         \$328         \$527           Met. Direct P & C Ins Co         \$426         \$340         \$398         \$328         \$527           Met. Direct P & C Ins Co         \$426         \$340         \$398         \$328         \$527           Met. Direct P & C Ins Co         \$426         \$340         \$398         \$328         \$527           Met. Direct P & C Ins Co         \$426         \$340         \$398         \$328         \$527           Met. Direct P & C Ins Co         \$426         \$340         \$398         \$328         \$527           Met. Direct P & C Ins Co         \$461         \$394         \$426         \$376 <t< td=""></t<>
Horace Mann P & C Ins Co         \$408         \$465         \$467         \$514         \$482           Liberty Mutual Fire Ins Co         \$682         \$724         \$930         \$810         \$1,027           LM General Insurance Co         \$1,263         \$1,202         \$1,219         \$1,224         \$1,597           LM Insurance Corp         \$1,488         \$1,413         \$1,434         \$1,441         \$1,902           Metropolitan Casualty Ins Co         \$426         \$340         \$398         \$328         \$527           Met Direct P & C Ins Co         \$426         \$340         \$398         \$328         \$527           Metropolitan P and C Ins Co         \$461         \$394         \$426         \$376         \$627           Motorists Mutual Ins Co         \$661         \$394         \$426         \$376         \$627           Motorists Mutual Ins Co         \$611         \$666         \$676         \$664         \$893           Nationwide Ins Co of America         \$387         \$413         \$457         \$455         \$599           Nationwide Mutual Ins Co         \$461         \$492         \$545         \$541         \$654           Nationwide Property & Casualty Co         \$508         \$543         \$602         \$
Liberty Mutual Fire Ins Co         \$682         \$724         \$930         \$810         \$1,027           LM General Insurance Co         \$1,263         \$1,202         \$1,219         \$1,224         \$1,597           LM Insurance Corp         \$1,488         \$1,413         \$1,434         \$1,441         \$1,902           Metropolitan Casualty Ins Co         \$426         \$340         \$398         \$328         \$527           Met. Direct P & C Ins Co         \$426         \$340         \$398         \$328         \$527           Met. Direct P & C Ins Co         \$426         \$340         \$398         \$328         \$527           Met. Direct P & C Ins Co         \$426         \$340         \$398         \$328         \$527           Met. Direct P & C Ins Co         \$426         \$340         \$398         \$328         \$527           Met. Direct P & C Ins Co         \$461         \$394         \$426         \$376         \$627           Met. Direct P & C Ins Co         \$461         \$394         \$426         \$376         \$627           Motorists Mutual Ins Co         \$383         \$385         \$536         \$513         \$610           Nationwide Ins Co of America         \$387         \$413         \$457         \$455
LM General Insurance Co         \$1,263         \$1,202         \$1,219         \$1,224         \$1,597           LM Insurance Corp         \$1,488         \$1,413         \$1,434         \$1,441         \$1,902           Metropolitan Casualty Ins Co         \$426         \$340         \$398         \$328         \$527           Met. Direct P & C Ins Co         \$426         \$340         \$398         \$328         \$527           Met. Direct P & C Ins Co         \$235         \$292         \$292         \$280         \$384           Metropolitan P and C Ins Co         \$461         \$394         \$426         \$376         \$627           Motorists Mutual Ins Co         \$611         \$666         \$676         \$664         \$893           National General Assur Co         \$383         \$385         \$536         \$513         \$610           Nationwide Ins Co of America         \$387         \$413         \$457         \$455         \$599           Nationwide Mutual Ins Co         \$461         \$492         \$545         \$541         \$654           Nationwide Property & Casualty Co         \$508         \$543         \$602         \$597         \$726           Progressive Classic Ins Co         \$667         \$700         \$7777 <td< td=""></td<>
LM Insurance Corp       \$1,488       \$1,413       \$1,434       \$1,441       \$1,902         Metropolitan Casualty Ins Co       \$426       \$340       \$398       \$328       \$527         Met. Direct P & C Ins Co       \$235       \$292       \$292       \$280       \$384         Metropolitan P and C Ins Co       \$461       \$394       \$426       \$376       \$627         Motorists Mutual Ins Co       \$611       \$666       \$676       \$664       \$893         National General Assur Co       \$383       \$385       \$536       \$513       \$610         Nationwide Ins Co of America       \$387       \$413       \$457       \$455       \$599         Nationwide Mutual Ins Co       \$461       \$492       \$545       \$541       \$654         Nationwide Property & Casualty Co       \$508       \$543       \$602       \$597       \$726         Progressive Classic Ins Co       \$560       \$602       \$695       \$617       \$780         Progressive Max Ins Co       \$667       \$700       \$777       \$714       \$847         Safeco Ins Co of America       \$618       \$684       \$697       \$712       \$802         State Auto P & C Ins Co       \$360       \$398       \$519<
Metropolitan Casualty Ins Co         \$426         \$340         \$398         \$328         \$527           Met. Direct P & C Ins Co         \$235         \$292         \$292         \$280         \$384           Metropolitan P and C Ins Co         \$461         \$394         \$426         \$376         \$627           Motorists Mutual Ins Co         \$611         \$666         \$676         \$664         \$893           National General Assur Co         \$383         \$385         \$536         \$513         \$610           Nationwide Ins Co of America         \$387         \$413         \$457         \$455         \$599           Nationwide Mutual Ins Co         \$461         \$492         \$545         \$541         \$654           Nationwide Property & Casualty Co         \$508         \$543         \$602         \$597         \$726           Progressive Classic Ins Co         \$560         \$602         \$695         \$617         \$780           Progressive Max Ins Co         \$667         \$700         \$777         \$714         \$847           Safeco Ins Co of America         \$618         \$684         \$697         \$712         \$802           State Auto P & C Ins Co         \$360         \$398         \$519         \$494
Met. Direct P & C Ins Co         \$235         \$292         \$292         \$280         \$384           Metropolitan P and C Ins Co         \$461         \$394         \$426         \$376         \$627           Motorists Mutual Ins Co         \$611         \$666         \$676         \$664         \$893           National General Assur Co         \$383         \$385         \$536         \$513         \$610           Nationwide Ins Co of America         \$387         \$413         \$457         \$455         \$599           Nationwide Mutual Ins Co         \$461         \$492         \$545         \$541         \$654           Nationwide Property & Casualty Co         \$508         \$543         \$602         \$597         \$726           Progressive Classic Ins Co         \$560         \$602         \$695         \$617         \$780           Progressive Max Ins Co         \$667         \$700         \$777         \$714         \$847           Safeco Ins Co of America         \$618         \$684         \$697         \$712         \$802           State Auto P & C Ins Co         \$360         \$398         \$519         \$494         \$577
Metropolitan P and C Ins Co       \$461       \$394       \$426       \$376       \$627         Motorists Mutual Ins Co       \$611       \$666       \$676       \$664       \$893         National General Assur Co       \$383       \$385       \$536       \$513       \$610         Nationwide Ins Co of America       \$387       \$413       \$457       \$455       \$599         Nationwide Mutual Ins Co       \$461       \$492       \$545       \$541       \$654         Nationwide Property & Casualty Co       \$508       \$543       \$602       \$597       \$726         Progressive Classic Ins Co       \$560       \$602       \$695       \$617       \$780         Progressive Max Ins Co       \$667       \$700       \$777       \$714       \$847         Safeco Ins Co of America       \$618       \$684       \$697       \$712       \$802         State Auto P & C Ins Co       \$360       \$398       \$519       \$494       \$577
Motorists Mutual Ins Co         \$611         \$666         \$676         \$664         \$893           National General Assur Co         \$383         \$385         \$536         \$513         \$610           Nationwide Ins Co of America         \$387         \$413         \$457         \$455         \$599           Nationwide Mutual Ins Co         \$461         \$492         \$545         \$541         \$654           Nationwide Property & Casualty Co         \$508         \$543         \$602         \$597         \$726           Progressive Classic Ins Co         \$560         \$602         \$695         \$617         \$780           Progressive Max Ins Co         \$667         \$700         \$777         \$714         \$847           Safeco Ins Co of America         \$618         \$684         \$697         \$712         \$802           State Auto P & C Ins Co         \$360         \$398         \$519         \$494         \$577
National General Assur Co       \$383       \$385       \$536       \$513       \$610         Nationwide Ins Co of America       \$387       \$413       \$457       \$455       \$599         Nationwide Mutual Ins Co       \$461       \$492       \$545       \$541       \$654         Nationwide Property & Casualty Co       \$508       \$543       \$602       \$597       \$726         Progressive Classic Ins Co       \$560       \$602       \$695       \$617       \$780         Progressive Max Ins Co       \$667       \$700       \$777       \$714       \$847         Safeco Ins Co of America       \$618       \$684       \$697       \$712       \$802         State Auto P & C Ins Co       \$360       \$398       \$519       \$494       \$577
Nationwide Ins Co of America       \$387       \$413       \$457       \$455       \$599         Nationwide Mutual Ins Co       \$461       \$492       \$545       \$541       \$654         Nationwide Property & Casualty Co       \$508       \$543       \$602       \$597       \$726         Progressive Classic Ins Co       \$560       \$602       \$695       \$617       \$780         Progressive Max Ins Co       \$667       \$700       \$777       \$714       \$847         Safeco Ins Co of America       \$618       \$684       \$697       \$712       \$802         State Auto P & C Ins Co       \$360       \$398       \$519       \$494       \$577
Nationwide Mutual Ins Co       \$461       \$492       \$545       \$541       \$654         Nationwide Property & Casualty Co       \$508       \$543       \$602       \$597       \$726         Progressive Classic Ins Co       \$560       \$602       \$695       \$617       \$780         Progressive Max Ins Co       \$667       \$700       \$777       \$714       \$847         Safeco Ins Co of America       \$618       \$684       \$697       \$712       \$802         State Auto P & C Ins Co       \$360       \$398       \$519       \$494       \$577
Nationwide Property & Casualty Co       \$508       \$543       \$602       \$597       \$726         Progressive Classic Ins Co       \$560       \$602       \$695       \$617       \$780         Progressive Max Ins Co       \$667       \$700       \$777       \$714       \$847         Safeco Ins Co of America       \$618       \$684       \$697       \$712       \$802         State Auto P & C Ins Co       \$360       \$398       \$519       \$494       \$577
Progressive Classic Ins Co       \$560       \$602       \$695       \$617       \$780         Progressive Max Ins Co       \$667       \$700       \$777       \$714       \$847         Safeco Ins Co of America       \$618       \$684       \$697       \$712       \$802         State Auto P & C Ins Co       \$360       \$398       \$519       \$494       \$577
Progressive Max Ins Co       \$667       \$700       \$777       \$714       \$847         Safeco Ins Co of America       \$618       \$684       \$697       \$712       \$802         State Auto P & C Ins Co       \$360       \$398       \$519       \$494       \$577
Safeco Ins Co of America       \$618       \$684       \$697       \$712       \$802         State Auto P & C Ins Co       \$360       \$398       \$519       \$494       \$577
State Auto P & C Ins Co \$360 \$398 \$519 \$494 \$577
State Farm Fire and Cas Co. \$474 \$531 \$584 \$598 \$772
Since I write the consists $\phi_{\sigma}$
State Farm Mutual Auto Ins Co \$367 \$412 \$455 \$466 \$605
<i>Teachers Insurance Co</i> \$473 \$536 \$539 \$585 \$534
<i>United Services Auto Assoc</i> \$247 \$229 \$288 \$286 \$320
<i>USAA Casualty Insurance Co</i> \$286 \$266 \$333 \$332 \$371
<i>USAA General Indemnity Co</i> \$357 \$330 \$421 \$421 \$474
Westfield Insurance Co \$250 \$276 \$304 \$277 \$354
Non-Standard Companies Martinsburg Morgantown Parkersburg Wheeling Williamson
Allstate Indemnity Co \$855 \$926 \$1,021 \$967 \$1,389
American Select Ins Co \$787 \$864 \$884 \$858 \$1,273
<i>GEICO Secure</i> \$720 \$782 \$826 \$782 \$896
<i>Liberty Insurance Corp</i> \$1,348 \$1,433 \$1,844 \$1,605 \$2,039
Peak Property and Casualty         \$746         \$915         \$971         \$888         \$1,244
Peninsula Ins Co \$494 \$584 \$546 \$574 \$758
<i>Titan Indemnity Co</i> \$578 \$604 \$614 \$622 \$796
<i>Victoria Fire &amp; Casualty Co</i> \$561 \$586 \$596 \$604 \$772
West Virginia Natl Auto Ins Co \$602 \$682 \$807 \$660 \$933

48 yr. Female, married, principal operator, no accidents or violations,  $20,\!000$  miles annually.

Preferred/Standard Companies	Beckley	Bluefield	Charleston	Clarksburg	Huntington
21st Century Centennial	\$437	\$450	\$446	\$432	\$468
Allstate Prop & Cas Co	\$624	\$640	\$638	\$584	\$668
American National P & C Co	\$320	\$336	\$310	\$270	\$326
Auto Club Prop Cas Ins Co	\$605	\$533	\$579	\$484	\$532
Economy Premier Assurance Co	\$515	\$515	\$607	\$495	\$525
Encompass Home and Auto Ins Co	\$385	\$353	\$367	\$356	\$370
Encompass Indemnity Co	\$409	\$409	\$403	\$364	\$432
Encompass Ins Co of America	\$444	\$444	\$449	\$397	\$470
Erie Ins Prop & Cas Co	\$336	\$336	\$340	\$333	\$371
Esurance Property & Casualty	\$1,044	\$918	\$1,044	\$918	\$984
First Liberty Insurance Corp	\$754	\$754	\$791	\$607	\$699
Garrison Property & Casualty Co	\$403	\$403	\$417	\$385	\$423
GEICO Choice	\$512	\$512	\$536	\$470	\$557
GEICO Advantage	\$527	\$527	\$555	\$478	\$578
Hartford Accident and Ind Co	\$500	\$763	\$740	\$733	\$723
Hartford Casualty Insurance Co	\$508	\$664	\$657	\$649	\$351
Horace Mann Ins Co	\$327	\$327	\$433	\$337	\$440
Horace Mann P & C Ins Co	\$419	\$419	\$555	\$465	\$559
Liberty Mutual Fire Ins Co	\$837	\$837	\$880	\$675	\$777
LM General Insurance Co	\$1,245	\$1,235	\$1,137	\$1,194	\$1,219
LM Insurance Corp	\$1,466	\$1,453	\$1,331	\$1,403	\$1,433
Metropolitan Casualty Ins Co	\$332	\$332	\$358	\$290	\$392
Met. Direct P & C Ins Co	\$273	\$273	\$300	\$243	\$267
Metropolitan P and C Ins Co	\$352	\$352	\$414	\$332	\$420
Motorists Mutual Ins Co	\$773	\$773	\$777	\$536	\$788
National General Assur Co	\$582	\$582	\$612	\$447	\$623
Nationwide Ins Co of America	\$416	\$465	\$466	\$380	\$442
Nationwide Mutual Ins Co	\$461	\$492	\$545	\$541	\$654
Nationwide Property & Casualty Co	\$539	\$609	\$626	\$505	\$593
Progressive Classic Ins Co	\$776	\$650	\$776	\$651	\$715
Progressive Max Ins Co	\$841	\$741	\$841	\$741	\$794
Safeco Ins Co of America	\$636	\$636	\$608	\$528	\$603
State Auto P & C Ins Co	\$492	\$492	\$544	\$432	\$533
State Farm Fire and Cas Co	\$728	\$600	\$651	\$541	\$663
State Farm Mutual Auto Ins Co	\$569	\$467	\$508	\$420	\$518
Teachers Insurance Co	\$482	\$482	\$642	\$536	\$644
United Services Auto Assoc	\$285	\$285	\$290	\$266	\$298
USAA Casualty Insurance Co	\$331	\$331	\$336	\$309	\$346
USAA General Indemnity Co	\$420	\$420	\$426	\$388	\$440
Westfield Insurance Co	\$321	\$321	\$341	\$296	\$343
Non-Standard Companies	Beckley	Bluefield	Charleston	Clarksburg	Huntington
Allstate Indemnity Co	\$1,179	\$1,072	\$1,150	\$913	\$1,198
American Select Ins Co	\$1,069	\$942	\$1,081	\$948	\$1,018
GEICO Secure	\$744	\$744	\$774	\$679	\$803
Liberty Insurance Corp	\$1,660	\$1,660	\$1,745	\$1,335	\$1,539
Peak Property and Casualty	\$1,013	\$853	\$1,069	\$852	\$941
Peninsula Ins Co	\$676	\$676	\$606	\$510	\$572
Titan Indemnity Co	\$700	\$700	\$656	\$577	\$656
Victoria Fire & Casualty Co	\$679	\$679	\$636	\$560	\$636
West Virginia Natl Auto Ins Co	\$851	\$851	\$796	\$652	\$718

 $48\ yr.$  Female, married, principal operator, no accidents or violations,  $20,\!000$  miles annually.

Preferred/Standard Companies	Martinsburg	Morgantown	Parkersburg	Wheeling	Williamson
21st Century Centennial	\$385	\$417	\$424	\$407	\$462
Allstate Prop & Cas Co	\$544	\$590	\$598	\$582	\$668
American National P & C Co	\$264	\$288	\$300	\$298	\$382
Auto Club Prop Cas Ins Co	\$422	\$512	\$462	\$532	\$803
Economy Premier Assurance Co	\$400	\$495	\$577	\$515	\$792
Encompass Home and Auto Ins Co	\$304	\$294	\$350	\$384	\$401
Encompass Indemnity Co	\$348	\$364	\$410	\$448	\$537
Encompass Ins Co of America	\$406	\$397	\$425	\$510	\$496
Erie Ins Prop & Cas Co	\$247	\$302	\$284	\$308	\$395
Esurance Property & Casualty	\$848	\$894	\$1,004	\$918	\$1,104
First Liberty Insurance Corp	\$614	\$651	\$837	\$727	\$925
Garrison Property & Casualty Co	\$367	\$342	\$431	\$421	\$470
GEICO Choice	\$451	\$489	\$512	\$487	\$551
GEICO Advantage	\$456	\$501	\$527	\$497	\$571
Hartford Accident and Ind Co	\$373	\$770	\$458	\$560	\$763
Hartford Casualty Insurance Co	\$524	\$511	\$419	\$689	\$684
Horace Mann Ins Co	\$318	\$337	\$364	\$365	\$374
Horace Mann P & C Ins Co	\$408	\$465	\$467	\$514	\$482
Liberty Mutual Fire Ins Co	\$682	\$724	\$930	\$810	\$1,027
LM General Insurance Co	\$1,237	\$1,180	\$1,195	\$1,201	\$1,560
LM Insurance Corp	\$1,457	\$1,385	\$1,405	\$1,411	\$1,857
Metropolitan Casualty Ins Co	\$360	\$290	\$336	\$278	\$442
Met. Direct P & C Ins Co	\$199	\$243	\$243	\$237	\$320
Metropolitan P and C Ins Co	\$386	\$332	\$360	\$320	\$529
Motorists Mutual Ins Co	\$611	\$666	\$676	\$664	\$893
National General Assur Co	\$437	\$440	\$612	\$585	\$695
Nationwide Ins Co of America	\$368	\$392	\$432	\$429	\$560
Nationwide Mutual Ins Co	\$445	\$473	\$523	\$519	\$625
Nationwide Property & Casualty Co	\$488	\$521	\$577	\$573	\$694
Progressive Classic Ins Co	\$590	\$635	\$736	\$651	\$827
Progressive Max Ins Co	\$691	\$727	\$809	\$741	\$885
Safeco Ins Co of America	\$548	\$605	\$616	\$629	\$706
State Auto P & C Ins Co	\$360	\$398	\$519	\$494	\$577
State Farm Fire and Cas Co	\$474	\$531	\$584	\$598	\$772
State Farm Mutual Auto Ins Co	\$367	\$412	\$455	\$466	\$605
Teachers Insurance Co	\$473	\$536	\$539	\$585	\$534
United Services Auto Assoc	\$255	\$237	\$298	\$296	\$331
USAA Casualty Insurance Co	\$295	\$274	\$344	\$343	\$384
USAA General Indemnity Co	\$370	\$341	\$436	\$436	\$491
Westfield Insurance Co	\$250	\$276	\$304	\$277	\$354
Non-Standard Companies	Martinsburg	Morgantown	Parkersburg	Wheeling	Williamson
Allstate Indemnity Co	\$870	\$942	\$1,039	\$982	\$1,408
American Select Ins Co	\$868	\$954	\$976	\$947	\$1,412
GEICO Secure	\$652	\$705	\$740	\$705	\$800
Liberty Insurance Corp	\$1,348	\$1,433	\$1,844	\$1,605	\$2,039
Peak Property and Casualty	\$723	\$879	\$929	\$851	\$1,180
Peninsula Ins Co	\$518	\$614	\$572	\$604	\$798
Titan Indemnity Co	\$553	\$577	\$584	\$592	\$751
Victoria Fire & Casualty Co	\$536	\$560	\$567	\$574	\$729
West Virginia Natl Auto Ins Co	\$586	\$663	\$784	\$641	\$906

 $62~\rm{yr}.$  Male, married, principal operator, no accidents or violations,  $12,\!000$  miles annually, Pleasure usage.

Preferred/Standard Companies	Beckley	Bluefield	Charleston	Clarksburg	Huntington
21st Century Centennial	\$397	\$435	\$431	\$418	\$451
Allstate Prop & Cas Co	\$618	\$634	\$632	\$576	\$662
American National P & C Co	\$274	\$288	\$268	\$232	\$276
Auto Club Prop Cas Ins Co	\$562	\$495	\$538	\$450	\$495
Economy Premier Assurance Co	\$424	\$424	\$503	\$406	\$432
Encompass Home and Auto Ins Co	\$347	\$318	\$330	\$319	\$334
Encompass Indemnity Co	\$346	\$346	\$342	\$309	\$366
Encompass Ins Co of America	\$372	\$372	\$377	\$334	\$394
Erie Ins Prop & Cas Co	\$337	\$337	\$340	\$332	\$369
Esurance Property & Casualty	\$1,034	\$908	\$1,034	\$910	\$974
First Liberty Insurance Corp	\$652	\$652	\$684	\$525	\$604
Garrison Property & Casualty Co	\$392	\$392	\$406	\$375	\$412
GEICO Choice	\$636	\$636	\$671	\$576	\$699
GEICO Advantage	\$665	\$665	\$701	\$590	\$732
Hartford Accident and Ind Co	\$453	\$584	\$576	\$568	\$353
Hartford Casualty Insurance Co	\$460	\$596	\$588	\$580	\$341
Hartford Ins Co of the Midwest	\$559	\$594	\$575	\$481	\$599
Horace Mann Ins Co	\$330	\$330	\$437	\$342	\$446
Horace Mann P & C Ins Co	\$339	\$339	\$448	\$376	\$451
Liberty Mutual Fire Ins Co	\$724	\$724	\$760	\$585	\$672
LM General Insurance Co	\$1,230	\$1,220	\$1,124	\$1,181	\$1,204
LM Insurance Corp	\$1,449	\$1,437	\$1,318	\$1,389	\$1,417
Metropolitan Casualty Ins Co	\$374	\$374	\$404	\$324	\$446
Met. Direct P & C Ins Co	\$310	\$310	\$336	\$276	\$298
Metropolitan P and C Ins Co	\$398	\$398	\$469	\$378	\$477
Motorists Mutual Ins Co	\$630	\$630	\$633	\$442	\$641
National General Assur Co	\$510	\$510	\$536	\$392	\$546
Nationwide Ins Co of America	\$388	\$433	\$432	\$355	\$409
Nationwide Mutual Ins Co	\$465	\$521	\$534	\$436	\$508
Nationwide Property & Casualty Co	\$511	\$575	\$590	\$478	\$560
Progressive Classic Ins Co	\$723	\$609	\$723	\$610	\$668
Progressive Max Ins Co	\$799	\$707	\$799	\$708	\$755
Property & Casualty Ins Co of Hartford	\$482	\$506	\$511	\$452	\$532
Safeco Ins Co of America	\$718	\$718	\$687	\$595	\$681
State Auto P & C Ins Co	\$442	\$442	\$491	\$393	\$483
State Farm Fire and Cas Co	\$667	\$551	\$598	\$497	\$608
State Farm Mutual Auto Ins Co	\$521	\$429	\$466	\$386	\$474
Teachers Insurance Co	\$389	\$389	\$517	\$432	\$519
Trumbull Insurance Co	\$473	\$611	\$608	\$600	\$350
Twin City Insurance Co	\$478	\$352	\$612	\$604	\$352
United Services Auto Assoc	\$293	\$293	\$298	\$273	\$306
USAA Casualty Insurance Co	\$340	\$340	\$345	\$316	\$355
USAA General Indemnity Co	\$413	\$413	\$419	\$381	\$432
Westfield Insurance Co	\$291	\$291	\$308	\$267	\$311
Non-Standard Companies	Beckley	Bluefield	Charleston	Clarksburg	Huntington
Allstate Indemnity Co	\$1,097	\$996	\$1,065	\$845	\$1,113
American Select Ins Co	\$967	\$853	\$978	\$859	\$921
GEICO Secure	\$880	\$880	\$921	\$793	\$957
Liberty Insurance Corp	\$1,584	\$1,584	\$1,665	\$1,275	\$1,469
Peak Property and Casualty	\$1,017	\$849	\$1,077	\$847	\$936
Peninsula Ins Co	\$606	\$606	\$542	\$458	\$516
Titan Indemnity Co	\$758	\$758	\$706	\$620	\$706
Victoria Fire & Casualty Co	\$735	\$735	\$685	\$602	\$685
West Virginia Natl Auto Ins Co	\$865	\$865	\$809	\$663	\$730

 $62~\rm{yr}.$  Male, married, principal operator, no accidents or violations,  $12,\!000$  miles annually, Pleasure usage.

Preferred/Standard Companies	Martinsburg	Morgantown	Parkersburg	Wheeling	Williamson
21st Century Centennial	\$375	\$404	\$411	\$395	\$446
Allstate Prop & Cas Co	\$538	\$582	\$592	\$576	\$662
American National P & C Co	\$228	\$248	\$258	\$256	\$328
Auto Club Prop Cas Ins Co	\$392	\$476	\$429	\$495	\$746
Economy Premier Assurance Co	\$332	\$406	\$477	\$426	\$652
Encompass Home and Auto Ins Co	\$276	\$265	\$314	\$346	\$361
Encompass Indemnity Co	\$298	\$309	\$349	\$378	\$453
Encompass Ins Co of America	\$342	\$334	\$357	\$425	\$414
Erie Ins Prop & Cas Co	\$246	\$302	\$283	\$308	\$394
Esurance Property & Casualty	\$840	\$886	\$994	\$910	\$1,094
First Liberty Insurance Corp	\$532	\$563	\$723	\$629	\$798
Garrison Property & Casualty Co	\$357	\$333	\$420	\$410	\$458
GEICO Choice	\$549	\$600	\$637	\$600	\$694
GEICO Advantage	\$562	\$619	\$664	\$622	\$733
Hartford Accident and Ind Co	\$465	\$453	\$377	\$605	\$602
Hartford Casualty Insurance Co	\$473	\$461	\$383	\$617	\$614
Hartford Ins Co of the Midwest	\$447	\$476	\$561	\$539	\$680
Horace Mann Ins Co	\$322	\$342	\$368	\$369	\$376
Horace Mann P & C Ins Co	\$330	\$376	\$377	\$415	\$390
Liberty Mutual Fire Ins Co	\$590	\$627	\$803	\$700	\$887
LM General Insurance Co	\$1,222	\$1,166	\$1,180	\$1,186	\$1,538
LM Insurance Corp	\$1,439	\$1,370	\$1,389	\$1,394	\$1,830
Metropolitan Casualty Ins Co	\$404	\$324	\$380	\$312	\$499
Met. Direct P & C Ins Co	\$223	\$276	\$276	\$267	\$364
Metropolitan P and C Ins Co	\$438	\$378	\$408	\$360	\$599
Motorists Mutual Ins Co	\$502	\$545	\$553	\$544	\$724
National General Assur Co	\$382	\$385	\$535	\$513	\$609
Nationwide Ins Co of America	\$344	\$365	\$401	\$399	\$517
Nationwide Mutual Ins Co	\$423	\$449	\$495	\$492	\$590
Nationwide Property & Casualty Co	\$463	\$494	\$545	\$542	\$654
Progressive Classic Ins Co	\$552	\$593	\$686	\$610	\$771
Progressive Max Ins Co	\$660	\$693	\$770	\$708	\$840
Property & Casualty Ins Co of Hartford	\$406	\$449	\$508	\$483	\$558
Safeco Ins Co of America	\$617	\$683	\$695	\$710	\$798
State Auto P & C Ins Co	\$327	\$362	\$473	\$445	\$519
State Farm Fire and Cas Co	\$436	\$488	\$536	\$550	\$708
State Farm Mutual Auto Ins Co	\$337	\$378	\$417	\$427	\$554
Teachers Insurance Co	\$382	\$432	\$435	\$472	\$431
Trumbull Insurance Co	\$488	\$478	\$394	\$635	\$629
Twin City Insurance Co	\$492	\$478	\$396	\$644	\$641
United Services Auto Assoc	\$261	\$242	\$305	\$304	\$340
USAA Casualty Insurance Co	\$303	\$281	\$353	\$352	\$394
USAA General Indemnity Co	\$364	\$336	\$429	\$429	\$483
Westfield Insurance Co	\$226	\$250	\$274	\$251	\$321
Non-Standard Companies	Martinsburg	Morgantown	Parkersburg	Wheeling	Williamson
Allstate Indemnity Co	\$806	\$872	\$961	\$913	\$1,308
American Select Ins Co	\$787	\$864	\$884	\$858	\$1,273
GEICO Secure	\$759	\$826	\$876	\$828	\$956
Liberty Insurance Corp	\$1,287	\$1,368	\$1,760	\$1,532	\$1,946
Peak Property and Casualty	\$709	\$873	\$927	\$847	\$1,190
Peninsula Ins Co	\$466	\$548	\$516	\$542	\$712
Titan Indemnity Co	\$591	\$617	\$630	\$637	\$817
Victoria Fire & Casualty Co	\$573	\$599	\$612	\$618	\$793
West Virginia Natl Auto Ins Co	\$595	\$674	\$797	\$652	\$922

 $62~\rm{yr}.$  Female, married, principal operator, no accidents or violations,  $12,\!000$  miles annually, Pleasure usage.

Preferred/Standard Companies	Beckley	Bluefield	Charleston	Clarksburg	Huntington
21st Century Centennial	\$412	\$423	\$419	\$406	\$438
Allstate Prop & Cas Co	\$602	\$616	\$616	\$562	\$644
American National P & C Co	\$334	\$350	\$324	\$280	\$338
Auto Club Prop Cas Ins Co	\$562	\$495	\$538	\$450	\$495
Economy Premier Assurance Co	\$424	\$424	\$503	\$406	\$432
Encompass Home and Auto Ins Co	\$347	\$318	\$330	\$319	\$334
Encompass Indemnity Co	\$346	\$346	\$342	\$309	\$366
Encompass Ins Co of America	\$372	\$372	\$377	\$334	\$394
Erie Ins Prop & Cas Co	\$337	\$337	\$340	\$332	\$369
Esurance Property & Casualty	\$988	\$872	\$988	\$874	\$934
First Liberty Insurance Corp	\$652	\$652	\$684	\$525	\$604
Garrison Property & Casualty Co	\$392	\$392	\$406	\$375	\$412
GEICO Choice	\$537	\$537	\$564	\$492	\$586
GEICO Advantage	\$554	\$554	\$583	\$500	\$608
Hartford Accident and Ind Co	\$446	\$571	\$568	\$561	\$351
Hartford Casualty Insurance Co	\$453	\$582	\$578	\$571	\$339
Hartford Ins Co of the Midwest	\$559	\$594	\$575	\$481	\$599
Horace Mann Ins Co	\$318	\$318	\$421	\$327	\$428
Horace Mann P & C Ins Co	\$339	\$339	\$448	\$376	\$451
Liberty Mutual Fire Ins Co	\$724	\$724	\$760	\$585	\$672
LM General Insurance Co	\$1,478	\$1,185	\$1,096	\$1,147	\$1,172
LM Insurance Corp	\$1,402	\$1,394	\$1,282	\$1,348	\$1,377
Metropolitan Casualty Ins Co	\$326	\$326	\$348	\$284	\$384
Met. Direct P & C Ins Co	\$267	\$267	\$294	\$237	\$261
Metropolitan P and C Ins Co	\$344	\$344	\$404	\$324	\$412
Motorists Mutual Ins Co	\$630	\$630	\$633	\$442	\$641
National General Assur Co	\$396	\$396	\$417	\$304	\$424
Nationwide Ins Co of America	\$370	\$409	\$408	\$338	\$389
Nationwide Mutual Ins Co	\$455	\$509	\$522	\$427	\$496
Nationwide Property & Casualty Co	\$499	\$561	\$576	\$468	\$547
Progressive Classic Ins Co	\$682	\$576	\$682	\$576	\$631
Progressive Max Ins Co	\$766	\$679	\$766	\$680	\$725
Property & Casualty Ins Co of Hartford	\$482	\$506	\$511	\$452	\$532
Safeco Ins Co of America	\$574	\$574	\$550	\$479	\$546
State Auto P & C Ins Co	\$454	\$454	\$502	\$400	\$493
State Farm Fire and Cas Co	\$667	\$551	\$598	\$497	\$608
State Farm Mutual Auto Ins Co	\$521	\$429	\$466	\$386	\$474
Teachers Insurance Co	\$389	\$389	\$517	\$432	\$519
Trumbull Insurance Co	\$461	\$591	\$591	\$584	\$509
Twin City Insurance Co	\$461	\$591	\$591	\$584	\$509
United Services Auto Assoc	\$293	\$293	\$298	\$273	\$306
USAA Casualty Insurance Co	\$340	\$340	\$345	\$316	\$355
USAA General Indemnity Co	\$413	\$413	\$419	\$381	\$432
Westfield Insurance Co	\$291	\$291	\$308	\$267	\$311
Non-Standard Companies	Beckley	Bluefield	Charleston	Clarksburg	Huntington
Allstate Indemnity Co	\$1,097	\$996	\$1,065	\$845	\$1,113
American Select Ins Co	\$924	\$816	\$935	\$822	\$881
GEICO Secure	\$748	\$748	\$779	\$682	\$807
Liberty Insurance Corp	\$1,584	\$1,584	\$1,665	\$1,275	\$1,469
Peak Property and Casualty	\$1,003	\$840	\$1,061	\$838	\$926
Peninsula Ins Co	\$582	\$582	\$524	\$444	\$496
Titan Indemnity Co	\$679	\$679	\$634	\$560	\$634
Victoria Fire & Casualty Co	\$658	\$658	\$615	\$543	\$615
West Virginia Natl Auto Ins Co	\$848	\$848	\$794	\$650	\$716
	Annual Rat	as as of 1/1/	11		

 $62~\rm{yr}.$  Female, married, principal operator, no accidents or violations,  $12,\!000$  miles annually, Pleasure usage.

	3.5 .4 3	3.5		****	******
Preferred/Standard Companies	Martinsburg	Morgantown	Parkersburg	Wheeling	Williamson
21st Century Centennial	\$365	\$393	\$399	\$385	\$434
Allstate Prop & Cas Co	\$524	\$566	\$574	\$560	\$642
American National P & C Co	\$276	\$300	\$314	\$312	\$402
Auto Club Prop Cas Ins Co	\$392	\$476	\$429	\$495	\$746
Economy Premier Assurance Co	\$332	\$406	\$477	\$426	\$652
Encompass Home and Auto Ins Co	\$276	\$265	\$314	\$346	\$361
Encompass Indemnity Co	\$298	\$309	\$349	\$378	\$453
Encompass Ins Co of America	\$342	\$334	\$357	\$425	\$414
Erie Ins Prop & Cas Co	\$246	\$302	\$283	\$308	\$394
Esurance Property & Casualty	\$808	\$850	\$952	\$874	\$1,046
First Liberty Insurance Corp	\$532	\$563	\$723	\$629	\$798
Garrison Property & Casualty Co	\$357	\$333	\$420	\$410	\$458
GEICO Choice	\$471	\$512	\$538	\$510	\$580
GEICO Advantage	\$477	\$524	\$553	\$521	\$602
Hartford Accident and Ind Co	\$459	\$449	\$374	\$592	\$588
Hartford Casualty Insurance Co	\$466	\$457	\$379	\$604	\$599
Hartford Ins Co of the Midwest	\$447	\$476	\$561	\$539	\$680
Horace Mann Ins Co	\$309	\$327	\$353	\$355	\$364
Horace Mann P & C Ins Co	\$330	\$376	\$377	\$415	\$390
Liberty Mutual Fire Ins Co	\$590	\$627	\$803	\$700	\$887
LM General Insurance Co	\$1,189	\$1,136	\$1,151	\$1,156	\$1,478
LM Insurance Corp	\$1,399	\$1,333	\$1,352	\$1,357	\$1,756
Metropolitan Casualty Ins Co	\$352	\$284	\$332	\$269	\$434
Met. Direct P & C Ins Co	\$195	\$237	\$237	\$233	\$314
Metropolitan P and C Ins Co	\$380	\$324	\$352	\$312	\$519
Motorists Mutual Ins Co	\$502	\$545	\$553	\$544	\$724
National General Assur Co	\$298	\$299	\$417	\$398	\$472
Nationwide Ins Co of America	\$329	\$348	\$380	\$378	\$484
Nationwide Mutual Ins Co	\$415	\$439	\$484	\$480	\$576
Nationwide Property & Casualty Co	\$454	\$483	\$533	\$529	\$637
Progressive Classic Ins Co	\$528	\$566	\$648	\$576	\$723
Progressive Max Ins Co	\$640	\$670	\$738	\$680	\$801
Property & Casualty Ins Co of Hartford	\$406	\$449	\$508	\$483	\$558
Safeco Ins Co of America	\$496	\$547	\$556	\$567	\$634
State Auto P & C Ins Co	\$334	\$369	\$481	\$455	\$532
State Farm Fire and Cas Co	\$436	\$488	\$536	\$550	\$708
State Farm Mutual Auto Ins Co	\$337	\$378	\$417	\$427	\$554
Teachers Insurance Co	\$382	\$432	\$435	\$472	\$431
Trumbull Insurance Co	\$475	\$468	\$386	\$615	\$608
Twin City Insurance Co	\$475	\$468	\$386	\$615	\$608
United Services Auto Assoc	\$261	\$242	\$305	\$304	\$340
USAA Casualty Insurance Co	\$303	\$281	\$353	\$352	\$394
USAA General Indemnity Co	\$364	\$336	\$429	\$429	\$483
Westfield Insurance Co	\$226	\$250	\$274	\$251	\$321
Non-Standard Companies	Martinsburg	Morgantown	Parkersburg	Wheeling	Williamson
Allstate Indemnity Co	\$806	\$872	\$961	\$913	\$1,308
American Select Ins Co	\$754	\$827	\$846	\$821	\$1,216
GEICO Secure	\$656	\$709	\$744	\$708	\$805
Liberty Insurance Corp	\$1,287	\$1,368	\$1,760	\$1,532	\$1,946
Peak Property and Casualty	\$705	\$864	\$916	\$838	\$1,172
Peninsula Ins Co	\$450	\$530	\$496	\$524	\$686
Titan Indemnity Co	\$535	\$560	\$567	\$576	\$728
Victoria Fire & Casualty Co	\$519	\$543	\$550	\$559	\$706
West Virginia Natl Auto Ins Co	\$584	\$661	\$782	\$640	\$904
		es as of 1/1/14	Ŧ · ゼ <b>-</b>	,	F
		· · · · · · · · · · · · · · · · · · ·			

## **Section I—Discussion**

This guidebook lists current auto rates throughout West Virginia. These rates are influenced by many cost factors. Included in these factors are seat belt usage, medical costs, traffic congestion, pricing competition, speed limit enforcement, and many, many others. Below we discuss just three factors that impact auto insurance rates: auto insurance company market shares, regional loss differences within the state, and national price inflation.

#### 1. Market Share

As of 2013, a total of 130 different insurance companies were actively engaged in personal auto insurance in West Virginia. However, our personal automobile insurance market is characterized by only a few dominant firms which account for a large part of all sales, and many smaller firms which make up the remainder. The current market structure has existed in relatively the same fashion for many years and is shown in *Figure 1*.

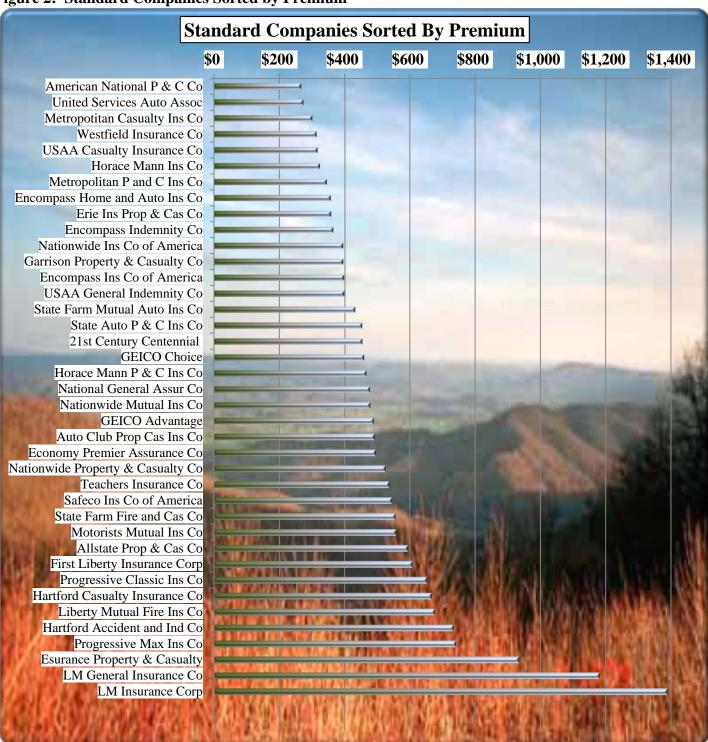


Figure 1: West Virginia Private Passenger Auto Market Shares, 2013

Source: National Association of Insurance Commissioners Annual Reports, lines 19.2 and 21.1, 2013.

The pie chart from *Figure 1* shows that the dominant firm, *State Farm Mutual Automobile Insurance Company*, currently has a market share of 24.07 percent. The second carrier, *Nationwide Mutual Insurance Company*, is a distant second with only 12.3 percent of the market, and *Erie Insurance Property & Casualty Company* is third with 11.79 percent. What are the consequences of this market structure? At first we might suppose that the three dominant firms (*each having 10 percent of the market or more*) would be able to control the market to the detriment of all other competitors. However, when the companies are ranked by average premiums, the relationship between auto rates and market dominance is much less clear. This is shown graphically in *Figure 2* below.

Figure 2: Standard Companies Sorted by Premium



Source: 2014 Auto Survey; 35 year-old married female in Clarksburg.

*Figure 2* suggests that the market leaders are not systematically more expensive or cheaper than the smaller firms, as <u>all three companies</u> which were previously mentioned are generally towards the middle of the pricing continuum demonstrated above. Alternatively, it is also established that a great deal of variation in auto insurance rates can be seen to exist in the marketplace, and therefore motorists should be advised to obtain quotes from several insurance companies before making a decision to purchase.

#### 2. Regional Differences in Auto Rates

Fairly significant regional differences exist in auto insurance premiums within the State. Differences in auto insurance rates in general between separate territorial areas (*however defined*) can be attributed to many factors: differences in urban versus rural exposures (*for example: traffic exposures, road surfacing, commuting mileage, animal hazards, etc.*), varying exposure to weather conditions (*disparate propensities for loss due to hail, flood, or wind and wind-blown debris in different areas*), differences in theft rates, and many others. Because of the complicated nature of insurance underwriting, it is difficult to pinpoint the strongest explanatory variable in this list. Nevertheless, we identify these regional differences in rates in *Table 1*.

Table 1. Rate Comparison by Metropolitan Area (Rank Ordered)

	Average Annual
Metropolitan Area	Rate
Beckley	\$562
Bluefield	\$562
Charleston	\$592
Clarksburg	\$514
Huntington	\$579
Martinsburg	\$484
Morgantown	\$512
Parkersburg	\$552
Wheeling	\$549
Williamson	\$669
Statewide Average	\$558
N. T	

Note: Forty-eight year-old married male; standard companies only.

*Table 1* shows averaged rates from all companies responding to the survey for a typical 48 year-old married male driver. In this comparison, rates are the highest in the Williamson area; approximately 38 percent higher than rates in the Martinsburg area for the same risk. Moreover, Williamson's rates are 20 percent higher than the state average, whereas Martinsburg's are shown to be about 15 percent lower. The best explanation for this large rate disparity is that company losses have generally and historically tended to be higher in the Williamson area as opposed to those in the other comparison cities, and losses in the Martinsburg area for this type of risk have tended to be lower, etc. These regional premium differences have been relatively stable over the past several years.

#### 3. Year-to-Year Changes in Rates

A) Now we look at the rate of change in auto insurance prices over the past and make a comparison with the national inflation rate. An easy way to do this is to look at the *median company*, i.e., the company that falls in the middle when all companies are ranked. We select the median company rate for a 35-year old female driver in Charleston over the past twelve years. This is shown in *Table 2* on the following page.

Table 2. One-Year Rate Change for the Median Company

Median Company	January	Annual	Year to Year
	Of Year	Rate	Change
GEICO General Ins. Company	2002	\$469	
State Farm Mutual Auto Ins. Co.	2003	\$485	3.40%
State Farm Mutual Auto Ins. Co.	2004	\$531	9.50%
Horace Mann Insurance Co.	2005	\$474	-10.70%
Metropolitan P&C Ins. Co.	2006	\$406	-14.40%
Metropolitan P&C Ins. Co.	2007	\$430	5.90%
Amica Mutual Insurance Co	2008	\$447	3.95%
Metropolitan P&C Ins. Co.	2009	\$479	7.16%
Allstate Prop & Cas Co.	2010	\$472	-1.46%
State Farm Mutual Auto Ins Co	2011	\$422	-10.59%
State Farm Mutual Auto Ins Co	2012	\$510	20.85%
State Auto P & C Ins Co	2013	\$572	12.16%

Note: Thirty-five year-old, married, female driver in Charleston; standard companies only.

Using the median 2002 rate as a baseline, you may note that the auto insurance rates in this survey are nearly 22% above the level found 12 years ago, but only 7.7% above the next highest median rate which occurred in 2004. While these survey rates are most likely not representative of the actual premiums being paid for auto insurance in West Virginia over these periods, these changes can be noted as being significant as they have occurred despite general increases in the prices of other consumer goods on average (*i.e. the Consumer Price Index*) which commonly inflate continuously. Also worthy of note, is that the 2005-06 decreases occurred in part due to the civil justice reforms enacted by the West Virginia Legislature in 2005.

B) A more direct method is to sum the responses by year and to then gauge the relative year to year changes. Using annual West Virginia market share data from the *NAIC* database and matching the companies with the highest West Virginia market shares by year to those who have continuously responded to the survey over the same number of years, the following information was achieved:

Market	Chara
wiarkei	Snare

Company Name	2004	2005	2006	2007	2008	2009	2010	2011	2012	2013
Erie Ins Prop & Cas Co	10.31%	9.96%	9.81%	10.02%	10.17%	10.25%	10.01%	10.46%	10.95%	11.79%
Liberty Mut Fire Ins Co	1.67%	1.73%	1.79%	1.75%	1.81%	1.90%	1.96%	1.94%	1.64%	1.32%
Nationwide Mut Ins Co	15.81%	16.04%	16.37%	16.15%	16.11%	16.76%	15.95%	14.92%	13.65%	12.30%
Nationwide Prop & Cas Ins Co	1.91%	1.95%	2.08%	2.13%	2.06%	1.94%	2.05%	1.71%	0.98%	0.60%
Progressive Classic Ins Co	2.79%	2.97%	2.96%	2.79%	2.59%	2.33%	2.65%	2.65%	2.61%	2.63%
Safeco Ins Co Of Amer	1.34%	1.47%	1.49%	1.42%	1.66%	2.12%	2.43%	2.12%	2.13%	2.37%
State Farm Mut Auto Ins Co	27.88%	26.72%	26.26%	26.37%	25.46%	25.36%	23.67%	23.62%	23.58%	24.07%
Westfield Ins Co	2.09%	2.29%	2.65%	2.70%	2.84%	3.00%	3.07%	2.93%	2.70%	2.51%
8 Company Total	63.80%	63.13%	63.41%	63.33%	62.69%	63.67%	61.79%	60.36%	58.23%	57.59%

Accordingly, compiling responses from each of the 8 companies above should yield a sample that is roughly representative of rates in our market for about 61.8% of the West Virginia market for all years. For the purposes of generating a year to year rate comparison, we can extrude two separate samples of rates provided in earlier Auto Survey's for each of the companies above over the 2004-2013 time periods.

**Sample A**: Responses provided to the 25 year old single female in Williamson, WV example:

Premium										
Company Name	2004	2005	2006	2007	2008	2009	2010	2011	2012	2013
Erie Ins Prop & Cas Co	\$611	\$584	\$508	\$536	\$488	\$478	\$423	\$423	\$431	\$488
Liberty Mut Fire Ins Co	\$470	\$551	\$549	\$593	\$721	\$822	\$922	\$969	\$995	\$1,027
Nationwide Mut Ins Co	\$584	\$491	\$413	\$521	\$609	\$667	\$672	\$701	\$767	\$767
Nationwide Prop & Cas Ins Co	\$742	\$622	\$523	\$633	\$748	\$743	\$748	\$778	\$856	\$856
Progressive Classic Ins Co	\$936	\$931	\$857	\$1,664	\$1,465	\$1,133	\$1,133	\$1,133	\$1,006	\$1,006
Safeco Ins Co Of Amer	\$389	\$510	\$510	\$600	\$771	\$758	\$761	\$821	\$746	\$817
State Farm Mut Auto Ins Co	\$632	\$687	\$610	\$565	\$607	\$618	\$641	\$666	\$666	\$682
Westfield Ins Co	\$421	\$425	\$392	\$411	\$396	\$587	\$382	\$439	\$454	\$488

**Sample B**: Responses provided to the 35 year old married male in Charleston, WV example:

Premium										
Company Name	2004	2005	2006	2007	2008	2009	2010	2011	2012	2013
Erie Ins Prop & Cas Co	\$420	\$428	\$376	\$383	\$345	\$351	\$311	\$311	\$322	\$363
Liberty Mut Fire Ins Co	\$378	\$429	\$447	\$507	\$640	\$351	\$790	\$830	\$852	\$880
Nationwide Mut Ins Co	\$567	\$442	\$382	\$476	\$441	\$514	\$522	\$543	\$559	\$589
Nationwide Prop & Cas Ins Co	\$721	\$560	\$484	\$575	\$534	\$569	\$577	\$598	\$619	\$654
Progressive Classic Ins Co	\$619	\$582	\$557	\$1,044	\$935	\$739	\$739	\$739	\$672	\$728
Safeco Ins Co Of Amer	\$315	\$406	\$406	\$388	\$657	\$659	\$664	\$731	\$629	\$681
State Farm Mut Auto Ins Co	\$485	\$531	\$472	\$428	\$443	\$477	\$485	\$510	\$519	\$521
Westfield Ins Co	\$389	\$384	\$355	\$338	\$311	\$334	\$329	\$441	\$333	\$360

To make a level year-to-year comparison, weight each of the sample rates above by the annual company market share during the time period that the sampled rates were in effect for each company and then make them relative to the total market share for the entire sample and proceed to sum each of the weighted rates by company for each year.

(For example, in <u>Sample A</u>, the <u>State Farm Mutual</u> rate provided for 2004 was \$632. The <u>State Farm Mutual</u> market share for 2004 was 27.88%. To give the 2004 <u>State Farm Mutual</u> response the same weight that it had relative to our total market during 2004 then: (\$632 \* 27.88%) / 63.80% With 63.80% being the total 8 company sample market share during 2004 as noted in the initial table from <u>3b</u>. The resulting figure, \$176.20 would be added to the resulting figures for each of the 8 other companies for 2004 which are similarly calculated, and would equate to a total market share weighted survey response for 2004.)

The tables for <u>Sample A</u> and <u>Sample B</u> on the following page demonstrates the results of this by-year weighting process.

Table for **Sample A**:

Company Name	2004	2005	2006	2007	2008	2009	2010	2011	2012	2013
Erie Ins Prop & Cas Co	\$63	\$58	\$50	\$54	\$50	\$49	\$42	\$44	\$47	\$58
Liberty Mut Fire Ins Co	\$8	\$10	\$10	\$10	\$13	\$16	\$18	\$19	\$16	\$14
Nationwide Mut Ins Co	\$92	\$79	\$68	\$84	\$98	\$112	\$107	\$105	\$105	\$94
Nationwide Prop & Cas Ins Co	\$14	\$12	\$11	\$13	\$15	\$14	\$15	\$13	\$8	\$5
Progressive Classic Ins Co	\$26	\$28	\$25	\$46	\$38	\$26	\$30	\$30	\$26	\$26
Safeco Ins Co Of Amer	\$5	\$7	\$8	\$9	\$13	\$16	\$18	\$17	\$16	\$19
State Farm Mut Auto Ins Co	\$176	\$184	\$160	\$149	\$155	\$157	\$152	\$157	\$157	\$164
Westfield Ins Co	\$9	\$10	\$10	\$11	\$11	\$18	\$12	\$13	\$12	\$12
	25 SF Williamson									
<b>Total Weighted Premiums</b>	\$617	\$613	\$539	\$595	\$626	\$640	\$639	\$660	\$666	\$682
2004 Baseline Change	0.00%	-0.64%	-12.67%	-3.59%	1.50%	3.77%	3.57%	7.02%	7.98%	10.51%

#### Table for **Sample B**:

#### **Market Share Weighted Premium**

Company Name	2004	2005	2006	2007	2008	2009	2010	2011	2012	2013
Erie Ins Prop & Cas Co	\$43	\$43	\$37	\$38	\$35	\$36	\$31	\$33	\$35	\$43
Liberty Mut Fire Ins Co	\$6	\$7	\$8	\$9	\$12	\$7	\$15	\$16	\$14	\$12
Nationwide Mut Ins Co	\$90	\$71	\$63	\$77	\$71	\$86	\$83	\$81	\$76	\$72
Nationwide Prop & Cas Ins Co	\$14	\$11	\$10	\$12	\$11	\$11	\$12	\$10	\$6	\$4
Progressive Classic Ins Co	\$17	\$17	\$16	\$29	\$24	\$17	\$20	\$20	\$18	\$19
Safeco Ins Co Of Amer	\$4	\$6	\$6	\$6	\$11	\$14	\$16	\$15	\$13	\$16
State Farm Mut Auto Ins Co	\$135	\$142	\$124	\$113	\$113	\$121	\$115	\$120	\$122	\$125
Westfield Ins Co	\$8	\$9	\$9	\$9	\$9	\$10	\$10	\$13	\$9	\$9
35 MM Charleston										
<b>Total Weighted Premiums</b>	\$498	\$484	\$431	\$463	\$455	\$474	\$489	\$511	\$505	\$522
2004 Baseline Change	0.00%	-2.78%	-13.47%	-7.14%	-8.61%	-4.77%	-1.80%	2.55%	1.29%	4.77%

From the tables above you can determine that according to those rates which are currently prevalent for about 62% of our marketplace, that auto insurance rates in West Virginia have remained fairly near those which were in existence in 2004 (*ten years ago*), and that while the survey responses for 2013 are above those provided in 2012, that auto insurance rates in the marketplace for 2013 are still below the standard level of inflation in West Virginia comparing many prior years. Hopefully this trend will continue to extend into the future (*see also the* **Discussion** *portion of* **Section III**).

#### Estimate of vehicles insured at minimum limits in WV

Note that the following analysis contains estimates and assumptions and that the final figures arrived at in doing so may prove inaccurate to the degree that any estimated and assumed figures prove to be imprecise.

#### **Number of Vehicles Minimally Insured:**

We begin with the number of Class A Autos (private passenger) registered in 2013 obtained from the Department of Motor Vehicles. (This excludes Semis, trailers, farm vehicles, etc.). In 2013, this total was 1,333,880. From this figure, we remove an estimate for the number of uninsured vehicles in West Virginia. Although we do not have a precise estimate here, and it would also be a dynamic figure (changing frequently), we used an estimate of 11% uninsured. The Insurance Research Council (a private entity performing insurance research), last estimated the proportion of uninsured in West Virginia to be 11% in 2009. Their estimate was arrived at by comparing uninsured motorist claim frequency to bodily injury claim frequency (liability). We then subtract the 11% from the Class A total, as well as the number of vehicles which were insured in our assigned risk plan during 2013. (Auto Insurance Plan Service Office, AIPSO is our market of last resort—where consumers can obtain insurance if they cannot obtain the same in the voluntary market place). Our result then is 1,187,131 Class A automobiles were insured in West Virginia during 2013.

We then proceed to segregate the private passenger automobile liability insurance market into 3 main categories; Standard, Hybrid, and Non-Standard. This is done through examining insurer responses to our annual automobile survey (where Standard or Non-standard is asked), knowledge of the market place and sometimes through review of manuals or filings. Non-standard writers will insure a risk with a lapse in prior coverage, tickets and accidents, etc. They are also subject to the notice requirements set forth in §33-6-31(c). Standard writers are unlikely to accept risks without continuous prior coverage, multiple prior claims, etc. Hybrid writers accept standard and non-standard risks within the same writing company. From here we either applied the percentage of risks insured at minimum limits provided to us by the writing companies (4 company groups were asked and replied to our inquiry on this subject), or assigned an estimate of the percentage of those insured at minimum limits by market. Those estimates were: Standard Market 8% (actual responses varied from 6.07 to 13.6%), Hybrid Market 40% (actual response from the market was 41.28%), and Non-standard 92% (actual responses average 89.4%). We then calculated the market share for each writing company by segment by dividing the 2013 written premium for each company into the total for their respective market segment. We then weighted each company response or estimated percentage figure by multiplying it by the segmented market share to arrive at a weighted average for each market. The results here were that 8.81% of those insured in the Standard market were insured at minimum limits, 40.26% of the Hybrid market were insured at minimum limits, and 91.61% of the Non-Standard market were insured at minimum limits.

As we know that rates differ between insurers (*i.e.* a dollar in insurance premium will not afford the same amount of coverage from every company), we then leveraged the 2013 written liability premium between the markets. In an attempt to put the coverage dollar on the same basis between the writing companies, we assigned weights of 1.00 to the standard market, 0.81 to the hybrid market (because premiums are generally a bit higher than in the standard market), and 0.62 to the Non-Standard market (because premiums are nearly double that of Standard here). Assuming then that our premium dollars are now on a more equal footing between the markets, we can estimate that 87.24% of the autos insured in West Virginia were insured in the Standard market in 2013 by the ratio of leveraged Standard market premium to total leveraged markets premium, and so forth. Then by applying these percentages to the total number of insured autos in 2013, results in 1,036,600 autos insured in our Standard market during 2013, etc.

Finally, we multiply the count estimate by market to the weighted average percent minimally insured by market to arrive at counts by market. To the degree that additional companies are surveyed, and less reliance is placed on market estimates, the accuracy of this exercise would improve.

2013 Class A Registrations	1,333,880
Uninsured Estimate (11%)	146,727
AIPSO 2012	22

**Total Insured Estimate** 1,187,131

PPA Liability Markets	<b>2013 \$ Written</b>	\$ Relativity	Leveraged \$	<b>Insured Rel</b>	# Est
Standard (65 Co's)	\$555,230,811	1.00	\$555,230,811.00	87.32%	1,036,600
Non-Standard (27 Co's)	\$63,068,746	0.62	\$39,102,622.52	6.15%	73,004
Hybrid (5 Co's)	\$51,266,301	0.81	\$41,525,703.81	6.53%	77,527

\$635,859,137.33

<b>Minimum Limits Insured</b>	Min Wtd Avg %	# Est	# Min
Standard	10.04%	1,036,600	104,029
Non-Standard	91.53%	73,004	66,820
Hybrid	40.30%	77,527	31,240

Estimated Minimum Limits Vehicles	202,089
Estimated percent of vehicles minimally insured	17.0%

## **SECTION II**

## Comparison of auto insurance costs to surrounding States

48 yr. Male, married, principal operator, no accidents or violations, Commutes to work, 20,000 miles annually.

	minutes to work,	20,000 iiiies ui	······································		
Preferred/Standard Companies	Ashland, KY	Ironton, OH	Huntington	Bluefield, VA	Bluefield
21st Century Centennial	\$507	\$233	\$473	\$356	\$455
Allstate Prop & Cas Co	\$1,004	\$404	\$646	\$492	\$620
American National P & C Co	\$526	\$238	\$306	\$246	\$324
Auto Club Prop Cas Ins Co	\$992	N/A	\$532 \$535	N/A	\$533 \$515
Economy Premier Assurance Co	N/A	\$408	\$525 \$370	\$638	\$515
Encompass Home and Auto Ins Co	\$510	\$322	\$370	N/A	\$353
Encompass Indemnity Co	N/A	\$429	\$432	\$424	\$409
Encompass Ins Co of America	\$548	\$439	\$470	\$500	\$444
Erie Ins Prop & Cas Co	N/A	\$214	\$371	\$288	\$336
Esurance Property & Casualty	\$1,342	\$744	\$980	\$1,034	\$914
Garrison Property & Casualty Co	\$520	\$282	\$410	\$262	\$390
GEICO Choice	\$854	N/A	\$638	\$372	\$582
GEICO Advantage	\$355	\$257	\$665	\$490	\$604
Hartford Accident and Ind Co	\$1,232	\$554	\$654	\$720	\$696
Hartford Casualty Insurance Co	\$1,185	\$531	\$356	\$695	\$683
Horace Mann Ins Co	N/A	N/A	\$464	\$514	\$343
Horace Mann P & C Ins Co	N/A	\$168	\$559	\$286	\$419
Metropolitan Casualty Ins Co	\$677	N/A	\$471	\$941	\$390
Met. Direct P & C Ins Co	\$720	\$436	\$318	\$452	\$326
Metropolitan P and C Ins Co	\$743	\$361	\$501	\$830	\$416
Motorists Mutual Ins Co	\$936	\$437	\$788	N/A	\$773
National General Assur Co	\$939	\$772	\$546	\$528	\$510
Nationwide Ins Co of America	\$666	\$394	\$467	\$450	\$493
Nationwide Mutual Ins Co	\$666	\$394	\$559	\$450	\$574
Nationwide Property & Casualty Co	\$666	\$394	\$619	\$450	\$636
Progressive Classic Ins Co	\$688	\$443	\$676	\$436	\$616
Progressive Max Ins Co	\$973	\$605	\$762	\$619	\$713
State Auto P & C Ins Co	\$579	\$384	\$533	\$295	\$492
State Farm Fire and Cas Co	\$612	\$377	\$663	\$411	\$600
State Farm Mutual Auto Ins Co	\$482	\$326	\$518	\$343	\$467
Teachers Insurance Co	N/A	\$316	\$644	\$485	\$482
United Services Auto Assoc	\$362	\$172	\$289	\$166	\$276
USAA Casualty Insurance Co	\$437	\$201	\$335	\$183	\$321
USAA General Indemnity Co	\$467	\$222	\$425	\$209	\$406
Westfield Insurance Co	\$406	\$241	\$343	N/A	\$321
Non-Standard Companies	Ashland, KY	Ironton, OH	Huntington	Bluefield, VA	Bluefield
Allstate Indemnity Co	\$1,060	\$602	\$1,179	\$898	\$1,057
American Select Ins Co	N/A	\$426	\$921	N/A	\$853
GEICO Secure	N/A	N/A	\$900	\$522	\$829
Peak Property and Casualty	\$1,023	\$720	\$980	\$916	\$890
Peninsula Insurance Co	N/A	N/A	\$546	N/A	\$644
Titan Indemnity Co	\$984 (PIP \$200)	\$367	\$689	\$597	\$739
Victoria Fire & Casualty Co	\$984 (PIP \$200)	\$367	\$668	\$597	\$717
West Virginia Natl Auto Ins Co	N/A	N/A	\$739	\$484	\$876

48 yr. Male, married, principal operator, no accidents or violations, Commutes to work, 20,000 miles annually.

		, ,	·		
Preferred/Standard Companies	Hagerstown, MD	Winchester, VA	Martinsburg	Pt. Marion, PA	Morgantown
21st Century Centennial	\$625	\$322	\$388	\$378	\$421
Allstate Prop & Cas Co	\$764	\$432	\$530	\$386	\$572
American National P & C Co	N/A	\$194	\$252	\$464	\$278
Auto Club Prop Cas Ins Co	N/A	N/A	\$422	N/A	\$512
Economy Premier Assurance Co	\$646	\$382	\$400	\$718	\$495
Encompass Home and Auto Ins Co	\$462	N/A	\$304	\$525	\$294
Encompass Indemnity Co	\$552	\$303	\$348	\$303	\$364
Encompass Ins Co of America	\$430	\$360	\$406	\$338	\$397
Erie Ins Prop & Cas Co	\$375	\$235	\$247	\$231	\$302
Esurance Property & Casualty	\$1,110	\$834	\$846	\$726	\$892
Garrison Property & Casualty Co	\$414	\$301	\$355	\$338	\$332
GEICO Choice	N/A	\$328	\$507	N/A	\$554
GEICO Advantage	\$541	\$418	\$516	\$424	\$569
Hartford Accident and Ind Co	\$1,203	\$659	\$370	\$523	\$700
Hartford Casualty Insurance Co	\$1,150	\$637	\$534	\$502	\$519
Horace Mann Ins Co	\$261	\$480	\$334	\$509 (MP \$117)	\$355
Horace Mann P & C Ins Co	\$364	\$217	\$408	\$309 (MP \$107)	\$465
Metropolitan Casualty Ins Co	\$868	\$729	\$426	\$1,153	\$340
Met. Direct P & C Ins Co	\$904	\$410	\$235	\$650	\$292
Metropolitan P and C Ins Co	\$1,045	\$582	\$461	\$562	\$394
Motorists Mutual Ins Co	N/A	N/A	\$611	\$723	\$666
National General Assur Co	\$626	\$423	\$383	\$877	\$385
Nationwide Ins Co of America	\$546	\$410	\$387	\$384	\$413
Nationwide Mutual Ins Co	\$546	\$410	\$461	\$384	\$492
Nationwide Property & Casualty Co	\$546	\$410	\$508	\$384	\$543
Progressive Classic Ins Co	\$707	\$382	\$560	\$476	\$602
Progressive Max Ins Co	\$823	\$581	\$667	\$630	\$700
State Auto P & C Ins Co	\$614	\$185	\$360	\$428	\$398
State Farm Fire and Cas Co	\$846	\$376	\$474	\$508	\$531
State Farm Mutual Auto Ins Co	\$579	\$313	\$367	\$396	\$412
Teachers Insurance Co	\$428	\$396	\$473	\$482 (MP \$113)	\$536
United Services Auto Assoc	\$267	\$201	\$247	\$271	\$229
USAA Casualty Insurance Co	\$284	\$209	\$286	\$295	\$266
USAA General Indemnity Co	\$328	\$254	\$357	\$236	\$330
Westfield Insurance Co	N/A	N/A	\$250	\$355	\$276
Non-Standard Companies	Hagerstown, MD	Winchester, VA	Martinsburg	Pt. Marion, PA	Morgantown
Allstate Indemnity Co	N/A	\$750	\$855	\$1,028	\$926
American Select Ins Co	N/A	N/A	\$787	\$703	\$864
GEICO Secure	N/A	\$456	\$720	N/A	\$782
Peak Property and Casualty	\$1,055	\$544	\$746	\$1,373	\$915
Peninsula Insurance Co	\$624	N/A	\$494	N/A	\$584
Titan Indemnity Co	\$696 (PIP \$57)	\$481	\$578	\$476 (MP \$116)	\$604
Victoria Fire & Casualty Co	\$696 (PIP \$57)	\$481	\$561	\$476 (MP \$116)	\$586
West Virginia Natl Auto Ins Co	N/A	\$385	\$602	N/A	\$682

48 yr. Male, married, principal operator, no accidents or violations, Commutes to work, 20,000 miles annually.

Preferred/Standard Companies	St. Clairsville, OH	W. Alexander, PA	Wheeling	Marietta, OH	Parkersburg
21st Century Centennial	\$242	\$414	\$411	\$252	\$428
Allstate Prop & Cas Co	\$390	\$404	\$566	\$426	\$578
American National P & C Co	\$208	\$422	\$286	\$238	\$288
Auto Club Prop Cas Ins Co	N/A	N/A	\$532	N/A	\$462
Economy Premier Assurance Co	\$446	\$670	\$515	\$408	\$577
Encompass Home and Auto Ins Co	\$284	\$617	\$384	\$322	\$350
Encompass Indemnity Co	\$320	\$294	\$448	\$429	\$410
Encompass Ins Co of America	\$353	\$333	\$510	\$439	\$425
Erie Ins Prop & Cas Co	\$193	\$242	\$308	\$203	\$284
Esurance Property & Casualty	\$684	\$694	\$916	\$726	\$1,000
Garrison Property & Casualty Co	\$247	\$364	\$407	\$282	\$417
GEICO Choice	N/A	N/A	\$551	N/A	\$583
GEICO Advantage	\$225	\$377	\$567	\$229	\$604
Hartford Accident and Ind Co	\$485	\$521	\$514	\$557	\$421
Hartford Casualty Insurance Co	\$466	\$500	\$708	\$533	\$426
Horace Mann Ins Co	N/A	\$568 (MP \$139)	\$383	N/A	\$383
Horace Mann P & C Ins Co	\$164	\$345 (MP \$128)	\$514	\$168	\$467
Metropolitan Casualty Ins Co	N/A	\$1,153	\$328	N/A	\$398
Met. Direct P & C Ins Co	\$414	\$618	\$280	\$432	\$292
Metropolitan P and C Ins Co	\$323	\$592	\$376	\$362	\$426
Motorists Mutual Ins Co	\$420	\$679	\$664	\$437	\$676
National General Assur Co	\$590	\$845	\$513	\$693	\$536
Nationwide Ins Co of America	\$356	\$362	\$455	\$337	\$457
Nationwide Mutual Ins Co	\$356	\$362	\$541	\$337	\$545
Nationwide Property & Casualty Co	\$356	\$362	\$597	\$337	\$602
Progressive Classic Ins Co	\$400	\$453	\$617	\$386	\$695
Progressive Max Ins Co	\$562	\$610	\$714	\$549	\$777
State Auto P & C Ins Co	\$357	\$437	\$494	\$331	\$519
State Farm Fire and Cas Co	\$350	\$539	\$598	\$344	\$584
State Farm Mutual Auto Ins Co	\$303	\$422	\$466	\$298	\$455
Teachers Insurance Co	\$307	\$529 (MP \$129)	\$585	\$316	\$539
United Services Auto Assoc	\$144	\$293	\$286	\$152	\$288
USAA Casualty Insurance Co	\$181	\$318	\$332	\$191	\$333
USAA General Indemnity Co	\$186	\$243	\$421	\$198	\$421
Westfield Insurance Co	\$253	\$383	\$277	\$232	\$304
Non-Standard Companies	St. Clairsville, OH	W. Alexander, PA	Wheeling	Marietta, OH	Parkersburg
Allstate Indemnity Co	\$544	\$1,012	\$967	\$554	\$1,021
American Select Ins Co	\$368	\$675	\$858	\$413	\$884
GEICO Secure	N/A	N/A	\$896	N/A	\$826
Peak Property and Casualty	\$564	\$1,549	\$888	\$588	\$971
Peninsula Insurance Co	N/A	N/A	\$574	N/A	\$546
Titan Indemnity Co	\$300	\$416 (MP \$101)	\$622	\$267	\$614
Victoria Fire & Casualty Co	\$300	\$416 (MP \$101)	\$604	\$267	\$596
West Virginia Natl Auto Ins Co	N/A	N/A	\$660	N/A	\$807

48 yr. Female, married, principal operator, no accidents or violations, Commutes to work, 20,000 miles annually.

D	A -1.1 1 1/3/	I	II424	D16-14 X7A	Dl
Preferred/Standard Companies	Ashland, KY	Ironton, OH	Huntington	Bluefield, VA	Bluefield
21st Century Centennial	\$519 \$1.140	\$230	\$468	\$353 \$526	\$450
Allstate Prop & Cas Co	\$1,140	\$406 \$248	\$668	\$526	\$640
American National P & C Co	\$544 \$002	\$248	\$326 \$532	\$258	\$336
Auto Club Prop Cas Ins Co	\$992	N/A	\$532 \$535	N/A	\$533 \$515
Economy Premier Assurance Co	N/A	\$378	\$525 \$370	\$638	\$515
Encompass Home and Auto Ins Co	\$510	\$322	\$370	N/A	\$353
Encompass Indemnity Co	N/A	\$429	\$432 \$470	\$424	\$409
Encompass Ins Co of America	\$548	\$439	\$470	\$500	\$444
Erie Ins Prop & Cas Co	N/A	\$214	\$336	\$288	\$336
Esurance Property & Casualty	\$1,302	\$744	\$984 \$422	\$1,042	\$918
Garrison Property & Casualty Co	\$541	\$282	\$423	\$271	\$403
GEICO Choice	\$869	N/A	\$557	\$319	\$512
GEICO Advantage	\$355	\$219	\$578	\$415	\$527
Hartford Accident and Ind Co	\$1,256	\$495	\$723	\$720	\$763
Hartford Casualty Insurance Co	\$1,213	\$475	\$351	\$696	\$664
Horace Mann Ins Co	N/A	N/A	\$440	\$501	\$327
Horace Mann P & C Ins Co	N/A	\$162	\$559	\$279	\$419
Metropolitan Casualty Ins Co	\$640	N/A	\$392	\$817	\$332
Met. Direct P & C Ins Co	\$678	\$436	\$267	\$388	\$273
Metropolitan P and C Ins Co	\$704	\$307	\$420	\$702	\$352
Motorists Mutual Ins Co	\$936	\$437	\$788	N/A	\$773
National General Assur Co	\$726	\$746	\$623	\$625	\$582
Nationwide Ins Co of America	\$673	\$374	\$442	\$438	\$465
Nationwide Mutual Ins Co	\$673	\$374	\$536	\$438	\$551
Nationwide Property & Casualty Co	\$673	\$374	\$593	\$438	\$609
Progressive Classic Ins Co	\$733	\$466	\$715	\$457	\$650
Progressive Max Ins Co	\$1,041	\$627	\$794	\$652	\$741
State Auto P & C Ins Co	\$593	\$384	\$533	\$295	\$492
State Farm Fire and Cas Co	\$612	\$377	\$663	\$411	\$600
State Farm Mutual Auto Ins Co	\$482	\$326	\$518	\$343	\$467
Teachers Insurance Co	N/A	\$302	\$644	\$472	\$482
United Services Auto Assoc	\$376	\$171	\$298	\$171	\$285
USAA Casualty Insurance Co	\$416	\$201	\$346	\$189	\$331
USAA General Indemnity Co	\$485	\$226	\$440	\$216	\$420
Westfield Insurance Co	\$406	\$241	\$343	N/A	\$321
Non-Standard Companies	Ashland, KY	Ironton, OH	Huntington	Bluefield, VA	Bluefield
Allstate Indemnity Co	\$1,060	\$592	\$1,198	\$878	\$1,072
American Select Ins Co	N/A	\$470	\$1,018	N/A	\$942
GEICO Secure	N/A	N/A	\$803	\$457	\$744
Peak Property and Casualty	\$975	\$732	\$941	\$975	\$853
Peninsula Insurance Co	N/A	N/A	\$572	N/A	\$676
Titan Indemnity Co	\$927 (PIP \$ 186)	\$343	\$656	\$569	\$700
Victoria Fire & Casualty Co	\$927 (PIP \$ 186)	\$343	\$636	\$569	\$679
West Virginia Natl Auto Ins Co	N/A	N/A	\$718	\$455	\$851

48 yr. Female, married, principal operator, no accidents or violations, Commutes to work, 20,000 miles annually.

		. , .,	,		
Preferred/Standard Companies	Hagerstown, MD	Winchester, VA	Martinsburg	Pt. Marion, PA	Morgantown
21st Century Centennial	\$628	\$320	\$385	\$378	\$417
Allstate Prop & Cas Co	\$816	\$460	\$544	\$386	\$590
American National P & C Co	N/A	\$198	\$264	\$464	\$288
Auto Club Prop Cas Ins Co	N/A	N/A	\$422	N/A	\$512
Economy Premier Assurance Co	\$974	\$382	\$400	\$718	\$495
Encompass Home and Auto Ins Co	\$462	N/A	\$304	\$525	\$294
Encompass Indemnity Co	\$552	\$303	\$348	\$303	\$364
Encompass Ins Co of America	\$430	\$360	\$406	\$338	\$397
Erie Ins Prop & Cas Co	\$375	\$235	\$247	\$231	\$302
Esurance Property & Casualty	\$1,112	\$838	\$848	\$726	\$894
Garrison Property & Casualty Co	\$413	\$311	\$367	\$338	\$342
GEICO Choice	N/A	\$284	\$451	N/A	\$489
GEICO Advantage	\$462	\$359	\$456	\$424	\$501
Hartford Accident and Ind Co	\$1,227	\$659	\$370	\$523	\$770
Hartford Casualty Insurance Co	\$1,175	\$637	\$524	\$521	\$511
Horace Mann Ins Co	\$248	\$466	\$318	\$509 (MP \$117)	\$337
Horace Mann P & C Ins Co	\$346	\$212	\$408	\$309 (MP \$107)	\$465
Metropolitan Casualty Ins Co	\$795	\$653	\$360	\$1,153	\$290
Met. Direct P & C Ins Co	\$838	\$358	\$199	\$650	\$243
Metropolitan P and C Ins Co	\$961	\$502	\$386	\$562	\$332
Motorists Mutual Ins Co	N/A	N/A	\$611	\$723	\$666
National General Assur Co	\$615	\$495	\$437	\$877	\$440
Nationwide Ins Co of America	\$544	\$399	\$368	\$384	\$392
Nationwide Mutual Ins Co	\$544	\$399	\$445	\$384	\$473
Nationwide Property & Casualty Co	\$544	\$399	\$488	\$384	\$521
Progressive Classic Ins Co	\$749	\$399	\$590	\$476	\$635
Progressive Max Ins Co	\$859	\$612	\$691	\$630	\$727
State Auto P & C Ins Co	\$614	\$185	\$360	\$428	\$398
State Farm Fire and Cas Co	\$846	\$376	\$474	\$508	\$531
State Farm Mutual Auto Ins Co	\$579	\$313	\$367	\$396	\$412
Teachers Insurance Co	\$407	\$385	\$473	\$482 (MP \$113)	\$536
United Services Auto Assoc	\$275	\$208	\$255	\$271	\$237
USAA Casualty Insurance Co	\$293	\$216	\$295	\$295	\$274
USAA General Indemnity Co	\$337	\$262	\$370	\$236	\$341
Westfield Insurance Co	N/A	N/A	\$250	\$355	\$276
Non-Standard Companies	Hagerstown, MD	Winchester, VA	Martinsburg	Pt. Marion, PA	Morgantown
Allstate Indemnity Co	N/A	\$734	\$870	\$1,028	\$942
American Select Ins Co	N/A	N/A	\$868	\$703	\$954
GEICO Secure	N/A	\$401	\$652	N/A	\$705
Peak Property and Casualty	\$984	\$572	\$723	\$1,373	\$879
Peninsula Insurance Co	\$624	N/A	\$518	N/A	\$614
Titan Indemnity Co	\$802 (PIP \$58)	\$463	\$553	\$476 (MP \$116)	\$577
Victoria Fire & Casualty Co	\$802 (PIP \$58)	\$463	\$536	\$476 (MP \$116)	\$560
West Virginia Natl Auto Ins Co	N/A	\$365	\$586	N/A	\$663

48 yr. Female, married, principal operator, no accidents or violations, Commutes to work, 20,000 miles annually.

201111111111111111111111111111111111111								
Preferred/Standard Companies	St. Clairsville, OH	W. Alexander, PA	Wheeling	Marietta, OH	Parkersburg			
21st Century Centennial	\$240	\$414	\$407	\$249	\$424			
Allstate Prop & Cas Co	\$392	\$404	\$582	\$428	\$598			
American National P & C Co	\$220	\$422	\$298	\$248	\$300			
Auto Club Prop Cas Ins Co	N/A	N/A	\$532	N/A	\$462			
Economy Premier Assurance Co	\$416	\$670	\$515	\$378	\$577			
Encompass Home and Auto Ins Co	\$284	\$617	\$384	\$322	\$350			
Encompass Indemnity Co	\$320	\$294	\$448	\$429	\$410			
Encompass Ins Co of America	\$353	\$333	\$510	\$439	\$425			
Erie Ins Prop & Cas Co	\$193	\$242	\$308	\$203	\$284			
Esurance Property & Casualty	\$684	\$694	\$918	\$726	\$1,004			
Garrison Property & Casualty Co	\$247	\$364	\$421	\$282	\$431			
GEICO Choice	N/A	N/A	\$487	N/A	\$512			
GEICO Advantage	\$192	\$377	\$497	\$195	\$527			
Hartford Accident and Ind Co	\$435	\$543	\$560	\$495	\$458			
Hartford Casualty Insurance Co	\$419	\$521	\$689	\$475	\$419			
Horace Mann Ins Co	N/A	\$568 (MP \$139)	\$365	N/A	\$364			
Horace Mann P & C Ins Co	\$157	\$345 (MP \$128)	\$514	\$162	\$467			
Metropolitan Casualty Ins Co	N/A	\$1,153	\$278	N/A	\$336			
Met. Direct P & C Ins Co	\$414	\$618	\$237	\$432	\$243			
Metropolitan P and C Ins Co	\$274	\$592	\$320	\$308	\$360			
Motorists Mutual Ins Co	\$420	\$679	\$664	\$437	\$676			
National General Assur Co	\$570	\$845	\$585	\$670	\$612			
Nationwide Ins Co of America	\$339	\$362	\$429	\$321	\$432			
Nationwide Mutual Ins Co	\$339	\$362	\$519	\$321	\$523			
Nationwide Property & Casualty Co	\$339	\$362	\$573	\$321	\$577			
Progressive Classic Ins Co	\$421	\$453	\$651	\$406	\$736			
Progressive Max Ins Co	\$582	\$610	\$741	\$568	\$809			
State Auto P & C Ins Co	\$357	\$437	\$494	\$331	\$519			
State Farm Fire and Cas Co	\$350	\$539	\$598	\$344	\$584			
State Farm Mutual Auto Ins Co	\$303	\$422	\$466	\$298	\$455			
Teachers Insurance Co	\$293	\$529 (MP \$129)	\$585	\$302	\$539			
United Services Auto Assoc	\$143	\$293	\$296	\$152	\$298			
USAA Casualty Insurance Co	\$181	\$318	\$343	\$191	\$344			
USAA General Indemnity Co	\$189	\$243	\$436	\$201	\$436			
Westfield Insurance Co	\$253	\$383	\$277	\$232	\$304			
Non-Standard Companies	St. Clairsville, OH	W. Alexander, PA	Wheeling	Marietta, OH	Parkersburg			
Allstate Indemnity Co	\$534	\$1,012	\$982	\$544	\$1,039			
American Select Ins Co	\$407	\$675	\$947	\$456	\$976			
GEICO Secure	N/A	N/A	\$705	N/A	\$740			
Peak Property and Casualty	\$576	\$1,549	\$851	\$600	\$929			
Peninsula Insurance Co	N/A	N/A	\$604	N/A	\$572			
Titan Indemnity Co	\$283	\$416 (MP \$101)	\$592	\$252	\$584			
Victoria Fire & Casualty Co	\$283	\$416 (MP \$101)	\$574	\$252	\$567			
West Virginia Natl Auto Ins Co	N/A	N/A	\$641	N/A	\$784			

48 yr. Male, married, principal operator, no accidents or violations, Commutes to work, 20,000 miles annually. \$100 / \$300 / \$50 Limits

		·			
Preferred/Standard Companies	Ashland, KY	Ironton, OH	Huntington	Bluefield, VA	Bluefield
21st Century Centennial	\$525	\$286	\$455	\$441	\$448
Allstate Prop & Cas Co	\$1,316	\$498	\$840	\$628	\$812
American National P & C Co	\$462 (PIP \$120)	\$280	\$346	\$304	\$360
Auto Club Prop Cas Ins Co	\$1,070	N/A	\$680	N/A	\$681
Economy Premier Assurance Co	N/A	\$498	\$732	\$814	\$738
Encompass Home and Auto Ins Co	\$596	\$356	\$465	N/A	\$446
Encompass Indemnity Co	N/A	\$437	\$509	\$501	\$482
Encompass Ins Co of America	\$622	\$529	\$559	\$594	\$529
Erie Ins Prop & Cas Co	N/A	\$296	\$517	\$370	\$472
Esurance Property & Casualty	\$1,738	\$1,046	\$1,248	\$1,432	\$1,164
Garrison Property & Casualty Co	\$600 (PIP \$132)	\$347	\$511	\$316	\$488
GEICO Choice	\$1,069 (PIP \$256)	N/A	\$881	\$425	\$811
GEICO Advantage	\$429 (PIP \$78)	\$252	\$737	\$497	\$681
Hartford Accident and Ind Co	\$1,102	\$865	\$672	\$785	\$829
Hartford Casualty Insurance Co	\$788	\$825	\$640	\$602	\$788
Horace Mann Ins Co	N/A	N/A	\$563	\$679	\$428
Horace Mann P & C Ins Co	N/A	\$191	\$719	\$383	\$553
Metropolitan Casualty Ins Co	\$896	N/A	\$622	\$1,017	\$524
Met. Direct P & C Ins Co	\$908	\$556	\$432	\$616	\$456
Metropolitan P and C Ins Co	\$987	\$475	\$688	\$998	\$567
Motorists Mutual Ins Co	\$922 (PIP \$237)	\$594	\$1,041	N/A	\$1,038
National General Assur Co	\$1,041 (PIP \$356)	\$1,237	\$839	\$630	\$766
Nationwide Ins Co of America	\$721	\$427	\$584	\$490	\$635
Nationwide Mutual Ins Co	\$721	\$427	\$668	\$490	\$704
Nationwide Property & Casualty Co	\$721	\$427	\$740	\$490	\$780
Progressive Classic Ins Co	\$827	\$448	\$817	\$597	\$749
Progressive Max Ins Co	\$1,025	\$619	\$849	\$707	\$797
State Auto P & C Ins Co	\$662 (PIP \$132)	\$506	\$532	\$316	\$505
State Farm Fire and Cas Co	\$741 (PIP \$166)	\$460	\$902	\$536	\$818
State Farm Mutual Auto Ins Co	\$591 (PIP \$103)	\$398	\$699	\$446	\$632
Teachers Insurance Co	N/A	\$367	\$823	\$640	\$632
United Services Auto Assoc	\$421 (PIP \$82)	\$204	\$363	\$196	\$348
USAA Casualty Insurance Co	\$471 (PIP \$108)	\$239	\$423	\$218	\$406
USAA General Indemnity Co	\$541 (PIP \$94)	\$263	\$535	\$247	\$512
Westfield Insurance Co	\$522	\$314	\$470	N/A	\$445
Non-Standard Companies	Ashland, KY	Ironton, OH	Huntington	Bluefield, VA	Bluefield
Allstate Indemnity Co	\$1,568	\$946	\$1,910	\$1,234	\$1,728
American Select Ins Co	N/A	\$752	\$1,309	N/A	\$1,227
GEICO Secure	N/A	N/A	\$1,248	\$714	\$1,160
Peak Property and Casualty	N/A	\$1,320	\$1,370	\$1,157	\$1,252
Titan Indemnity Co	\$1,333 (PIP \$186)	\$665	\$1,013	\$779	\$1,105
Victoria Fire & Casualty Co	\$1,333 (PIP \$186)	\$665	\$982	\$779	\$1,072
West Virginia Natl Auto Ins Co	N/A	N/A	\$1,810	\$3,874	\$2,118
0	*		. ,= =	1 / /	. , -

48 yr. Male, married, principal operator, no accidents or violations, Commutes to work, 20,000 miles annually. \$100 / \$300 / \$50 Limits

Preferred/Standard Companies	Hagerstown, MD	Winchester, VA	Martinsburg	Pt. Marion, PA	Morgantown
21st Century Centennial	\$604	\$371	\$379	\$352	\$405
Allstate Prop & Cas Co	\$854	\$526	\$646	\$486	\$710
American National P & C Co	N/A	\$240	\$280	\$340 (MP \$206)	\$308
Auto Club Prop Cas Ins Co	N/A	N/A	\$540	N/A	\$654
Economy Premier Assurance Co	\$782	\$470	\$571	\$1,094	\$686
Encompass Home and Auto Ins Co	\$545	N/A	\$386	\$623	\$374
Encompass Indemnity Co	\$672	\$358	\$417	\$387	\$433
Encompass Ins Co of America	\$512	\$427	\$487	\$437	\$476
Erie Ins Prop & Cas Co	\$441	\$298	\$345	\$303	\$417
Esurance Property & Casualty	\$1,338	\$1,068	\$1,046	\$852	\$1,106
Garrison Property & Casualty Co	\$474	\$360	\$442	\$428	\$412
GEICO Choice	N/A	\$357	\$675	N/A	\$733
GEICO Advantage	\$513 (PIP \$42)	\$408	\$563	\$570 (MP \$62)	\$612
Hartford Accident and Ind Co	\$1,550	\$708	\$631	\$1,115	\$602
Hartford Casualty Insurance Co	\$640	\$574	\$602	\$1,059	\$574
Horace Mann Ins Co	\$384	\$621	\$414	\$657	\$432
Horace Mann P & C Ins Co	\$528	\$294	\$535	\$338 (MP \$84)	\$598
Metropolitan Casualty Ins Co	\$1,005	\$739	\$588	\$1,651	\$489
Met. Direct P & C Ins Co	\$1,154	\$544	\$326	\$874	\$400
Metropolitan P and C Ins Co	\$1,217	\$680	\$635	\$758	\$525
Motorists Mutual Ins Co	N/A	N/A	\$817	\$957	\$878
National General Assur Co	\$817 (PIP \$142)	\$507	\$605	\$1,192 (MP \$405)	\$627
Nationwide Ins Co of America	\$586	\$436	\$479	\$422	\$516
Nationwide Mutual Ins Co	\$586	\$436	\$551	\$422	\$591
Nationwide Property & Casualty Co	\$586	\$436	\$606	\$422	\$652
Progressive Classic Ins Co	\$784	\$490	\$669	\$562	\$718
Progressive Max Ins Co	\$808	\$638	\$730	\$703	\$768
State Auto P & C Ins Co	\$587 (PIP \$12)	\$205	\$379	\$452	\$408
State Farm Fire and Cas Co	\$1,050 (PIP \$129)	\$492	\$653	\$643 (MP \$132)	\$727
State Farm Mutual Auto Ins Co	\$711 (PIP \$89)	\$409	\$500	\$506 (MP \$86)	\$560
Teachers Insurance Co	\$624	\$517	\$615	\$626	\$683
United Services Auto Assoc	\$319	\$238	\$308	\$350	\$286
USAA Casualty Insurance Co	\$336	\$248	\$359	\$378	\$334
USAA General Indemnity Co	\$397	\$300	\$446	\$301	\$412
Westfield Insurance Co	N/A	N/A	\$340	\$510	\$373
Non-Standard Companies	Hagerstown, MD	Winchester, VA	Martinsburg	Pt. Marion, PA	Morgantown
Allstate Indemnity Co	N/A	\$1,002	\$1,367	\$1,874	\$1,495
American Select Ins Co	N/A	N/A	\$1,114	\$1,129	\$1,229
GEICO Secure	N/A	\$589	\$961	N/A	\$1,041
Peak Property and Casualty	\$1,341	\$690	\$1,075	\$2,252	\$1,283
Titan Indemnity Co	\$1,086 (PIP \$54)	\$596	\$837	\$655 (MP \$93)	\$877
Victoria Fire & Casualty Co	\$1,086 (PIP \$54)	\$596	\$811	\$655 (MP \$93)	\$850
West Virginia Natl Auto Ins Co	N/A	\$3,008	\$1,494	N/A	\$1,678

48 yr. Male, married, principal operator, no accidents or violations, Commutes to work, 20,000 miles annually. \$100 / \$300 / \$50 Limits

\$100 / \$300 / \$50 Limits								
Preferred/Standard Companies	St. Clairsville, OH	W. Alexander, PA	Wheeling	Marietta, OH	Parkersburg			
21st Century Centennial	\$292	\$385	\$401	\$307	\$418			
Allstate Prop & Cas Co	\$474	\$502	\$710	\$524	\$744			
American National P & C Co	\$244	\$348 (MP \$154)	\$318	\$280	\$320			
Auto Club Prop Cas Ins Co	N/A	N/A	\$680	N/A	\$590			
Economy Premier Assurance Co	\$554	\$1,030	\$736	\$498	\$800			
Encompass Home and Auto Ins Co	\$314	\$732	\$482	\$356	\$443			
Encompass Indemnity Co	\$326	\$373	\$529	\$437	\$484			
Encompass Ins Co of America	\$422	\$428	\$604	\$529	\$508			
Erie Ins Prop & Cas Co	\$265	\$316	\$432	\$281	\$401			
Esurance Property & Casualty	\$806	\$806	\$1,164	\$1,022	\$1,274			
Garrison Property & Casualty Co	\$299	\$471	\$507	\$347	\$515			
GEICO Choice	N/A	N/A	\$751	N/A	\$797			
GEICO Advantage	\$219	\$473 (MP \$58)	\$629	\$224	\$668			
Hartford Accident and Ind Co	\$736	\$1,115	\$853	\$877	\$497			
Hartford Casualty Insurance Co	\$703	\$1,059	\$811	\$835	\$477			
Horace Mann Ins Co	N/A	\$724	\$481	N/A	\$469			
Horace Mann P & C Ins Co	\$185	\$371 (MP \$101)	\$679	\$191	\$606			
Metropolitan Casualty Ins Co	N/A	\$1,601	\$470	N/A	\$526			
Met. Direct P & C Ins Co	\$540	\$826	\$390	\$542	\$400			
Metropolitan P and C Ins Co	\$439	\$808	\$517	\$464	\$579			
Motorists Mutual Ins Co	\$572	\$911	\$887	\$594	\$897			
National General Assur Co	\$960	\$1,126 (MP \$372)	\$759	\$1,130	\$755			
Nationwide Ins Co of America	\$389	\$472	\$580	\$371	\$580			
Nationwide Mutual Ins Co	\$389	\$472	\$661	\$371	\$662			
Nationwide Property & Casualty Co	\$389	\$472	\$732	\$371	\$732			
Progressive Classic Ins Co	\$400	\$534	\$750	\$385	\$839			
Progressive Max Ins Co	\$571	\$678	\$797	\$554	\$866			
State Auto P & C Ins Co	\$448	\$457	\$501	\$444	\$513			
State Farm Fire and Cas Co	\$427	\$686 (MP \$131)	\$816	\$420	\$797			
State Farm Mutual Auto Ins Co	\$369	\$542 (MP \$86)	\$631	\$363	\$616			
Teachers Insurance Co	\$354	\$678	\$768	\$367	\$694			
United Services Auto Assoc	\$166	\$387	\$360	\$179	\$358			
USAA Casualty Insurance Co	\$212	\$417	\$420	\$227	\$417			
USAA General Indemnity Co	\$216	\$311	\$530	\$233	\$525			
Westfield Insurance Co	\$331	\$555	\$379	\$300	\$412			
Non-Standard Companies	St. Clairsville, OH	W. Alexander, PA	Wheeling	Marietta, OH	Parkersburg			
Allstate Indemnity Co	\$872	\$1,840	\$1,578	\$850	\$1,641			
American Select Ins Co	\$646	\$1,066	\$1,240	\$712	\$1,269			
GEICO Secure	N/A	N/A	\$1,070	N/A	\$1,132			
Peak Property and Casualty	\$1,092	\$2,529	\$1,253	\$1,128	\$1,362			
Titan Indemnity Co	\$543	\$575 (MP \$80)	\$925	\$508	\$905			
Victoria Fire & Casualty Co	\$543	\$575 (MP \$80)	\$897	\$508	\$878			
West Virginia Natl Auto Ins Co	N/A	N/A	\$1,626	N/A	\$1,964			

48 yr. Female, married, principal operator, no accidents or violations, Commutes to work, 20,000 miles annually. \$100 / \$300 / \$50 Limits

D 6 1/6 1 1 6	A 11 1 7757	T ( OTT	TT 41 4	D1 6 11 77	D1 @ 11
Preferred/Standard Companies	Ashland, KY	Ironton, OH	Huntington	Bluefield, VA	Bluefield
21st Century Centennial	\$529	\$285	\$454	\$445	\$447
Allstate Prop & Cas Co	\$1,470	\$498 \$204	\$872	\$670	\$842
American National P & C Co	\$486 (PIP \$120)	\$294	\$360	\$314	\$376
Auto Club Prop Cas Ins Co	\$1,070	N/A	\$680 \$722	N/A	\$681
Economy Premier Assurance Co	N/A	\$498	\$732	\$812	\$738
Encompass Home and Auto Ins Co	\$596	\$356	\$465	N/A	\$446
Encompass Indemnity Co	N/A	\$437	\$509	\$501	\$482
Encompass Ins Co of America	\$622	\$529	\$559	\$594	\$529
Erie Ins Prop & Cas Co	N/A	\$296	\$517	\$370	\$472
Esurance Property & Casualty	\$1,698	\$1,046	\$1,244	\$1,418	\$1,160
Garrison Property & Casualty Co	\$624 (PIP \$137)	\$347	\$527	\$326	\$504
GEICO Choice	\$1,084 (PIP \$271)	N/A	\$759	\$364	\$703
GEICO Advantage	\$429 (PIP \$78)	\$213	\$635	\$421	\$589
Hartford Accident and Ind Co	\$1,128	\$830	\$654	\$794	\$801
Hartford Casualty Insurance Co	\$1,128	\$791	\$623	\$757	\$762
Horace Mann Ins Co	N/A	N/A	\$537	\$664	\$410
Horace Mann P & C Ins Co	N/A	\$183	\$719	\$376	\$553
Metropolitan Casualty Ins Co	\$829	N/A	\$520	\$859	\$441
Met. Direct P & C Ins Co	\$840	\$556	\$364	\$518	\$382
Metropolitan P and C Ins Co	\$914	\$407	\$577	\$832	\$479
Motorists Mutual Ins Co	\$922 (PIP \$237)	\$594	\$1,041	N/A	\$1,038
National General Assur Co	\$1,123 (PIP \$269)	\$1,214	\$898	\$739	\$818
Nationwide Ins Co of America	\$719	\$407	\$551	\$477	\$598
Nationwide Mutual Ins Co	\$719	\$407	\$641	\$477	\$675
Nationwide Property & Casualty Co	\$719	\$407	\$709	\$477	\$747
Progressive Classic Ins Co	\$876	\$470	\$863	\$624	\$789
Progressive Max Ins Co	\$1,095	\$640	\$885	\$745	\$829
State Auto P & C Ins Co	\$676 (PIP \$146)	\$506	\$532	\$316	\$505
State Farm Fire and Cas Co	\$741 (PIP \$166)	\$460	\$902	\$536	\$818
State Farm Mutual Auto Ins Co	\$591 (PIP \$103)	\$398	\$699	\$446	\$632
Teachers Insurance Co	N/A	\$350	\$823	\$625	\$632
United Services Auto Assoc	\$437 (PIP \$85)	\$204	\$375	\$202	\$360
USAA Casualty Insurance Co	\$514 (PIP \$112)	\$239	\$437	\$225	\$420
USAA General Indemnity Co	\$510 (PIP \$89)	\$268	\$554	\$255	\$530
Westfield Insurance Co	\$523	\$314	\$470	N/A	\$445
Non-Standard Companies	Ashland, KY	Ironton, OH	Huntington	Bluefield, VA	Bluefield
Allstate Indemnity Co	\$1,568	\$926	\$1,932	\$1,204	\$1,746
American Select Ins Co	N/A	\$820	\$1,446	N/A	\$1,354
GEICO Secure	N/A	N/A	\$1,101	\$621	\$1,028
Peak Property and Casualty	N/A	\$1,356	\$1,337	\$1,106	\$1,219
Titan Indemnity Co	\$1,260 (PIP \$174)	\$620	\$956	\$736	\$1,039
Victoria Fire & Casualty Co	\$1,260 (PIP \$174)	\$620	\$928	\$736	\$1,008
West Virginia Natl Auto Ins Co	N/A	N/A	\$1,762	\$3,623	\$2,060
	1 1/1 1	1 1/1 1	Ψ1,702	Ψ3,023	Ψ2,000

48 yr. Female, married, principal operator, no accidents or violations, Commutes to work, 20,000 miles annually. \$100 / \$300 / \$50 Limits

Preferred/Standard Companies	Hagerstown, MD	Winchester, VA	Martinsburg	Pt. Marion, PA	Morgantown
21st Century Centennial	\$605	\$371	\$378	\$352	\$404
Allstate Prop & Cas Co	\$910	\$560	\$668	\$486	\$736
American National P & C Co	N/A	\$246	\$290	\$340 (MP \$206)	\$322
Auto Club Prop Cas Ins Co	N/A	N/A	\$540	N/A	\$654
Economy Premier Assurance Co	\$782	\$467	\$571	\$1,094	\$686
Encompass Home and Auto Ins Co	\$545	N/A	\$386	\$623	\$374
Encompass Indemnity Co	\$672	\$358	\$417	\$387	\$433
Encompass Ins Co of America	\$512	\$427	\$487	\$437	\$476
Erie Ins Prop & Cas Co	\$441	\$298	\$345	\$303	\$417
Esurance Property & Casualty	\$1,340	\$1,058	\$1,042	\$852	\$1,104
Garrison Property & Casualty Co	\$506	\$372	\$455	\$428	\$425
GEICO Choice	N/A	\$309	\$592	N/A	\$639
GEICO Advantage	\$441 (PIP \$42)	\$352	\$494	508 (PIP + 62)	\$536
Hartford Accident and Ind Co	\$1,562	\$724	\$614	\$1,056	\$602
Hartford Casualty Insurance Co	\$1,481	\$690	\$586	\$1,004	\$561
Horace Mann Ins Co	\$376	\$607	\$395	\$657	\$412
Horace Mann P & C Ins Co	\$517	\$290	\$535	\$338 (MP \$84)	\$598
Metropolitan Casualty Ins Co	\$914	\$645	\$492	\$1,651	\$416
Met. Direct P & C Ins Co	\$1,092	\$462	\$280	\$874	\$336
Metropolitan P and C Ins Co	\$1,108	\$580	\$531	\$758	\$446
Motorists Mutual Ins Co	Ψ1,100 N/A	N/A	\$817	\$957	\$878
National General Assur Co	\$806 (PIP \$131)	\$586	\$652	\$1,192 (MP \$405)	\$669
Nationwide Ins Co of America	\$596	\$426	\$454	\$422	\$488
Nationwide Mutual Ins Co	\$596	\$426	\$531	\$422 \$422	\$568
Nationwide Property & Casualty Co	\$596	\$426	\$582	\$422 \$422	\$626
Progressive Classic Ins Co	\$827	\$513	\$703	\$562	\$756
Progressive Max Ins Co	\$839	\$672	\$757	\$703	\$798
State Auto P & C Ins Co	\$587 (PIP \$12)	\$205	\$379	\$452	\$408
State Farm Fire and Cas Co	\$1,050 (PIP \$129)	\$492	\$653	\$643 (MP \$132)	\$ <del>7</del> 08 \$727
State Farm Mutual Auto Ins Co	\$711 (PIP \$89)	\$409	\$500	\$506 (MP \$86)	\$560
Teachers Insurance Co	\$610	\$505	\$615	\$626	\$683
United Services Auto Assoc	\$328	\$246	\$318	\$350	\$295
USAA Casualty Insurance Co	\$347	\$256	\$371	\$378	\$345
USAA General Indemnity Co	\$407	\$310	\$462	\$301	\$426
Westfield Insurance Co	N/A	N/A	\$340	\$501 \$510	\$373
Westfield Insurance Co	14/21	14/21	Ψ5+0	Ψ510	Ψ373
Non-Standard Companies	Hagerstown, MD	Winchester, VA	Martinsburg	Pt. Marion, PA	Morgantown
Allstate Indemnity Co	N/A	\$980	\$1,385	\$1,874	\$1,513
American Select Ins Co	N/A	N/A	\$1,227	\$1,129	\$1,356
GEICO Secure	N/A	\$517	\$860	N/A	\$928
Peak Property and Casualty	\$1,257	\$664	\$1,061	\$2,252	\$1,254
Titan Indemnity Co	\$1,014 (PIP \$51)	\$568	\$793	\$655 (MP \$93)	\$833
Victoria Fire & Casualty Co	\$1,014 (PIP \$51)	\$568	\$770	\$655 (MP \$93)	\$808
West Virginia Natl Auto Ins Co	N/A	\$2,835	\$1,455	N/A	\$1,633

48 yr. Female, married, principal operator, no accidents or violations, Commutes to work, 20,000 miles annually.
\$100 / \$300 / \$50 Limits

Preferred/Standard Companies	St. Clairsville, OH	W. Alexander, PA	Wheeling	Marietta, OH	Parkersburg		
21st Century Centennial	\$290	\$385	\$400	\$305	\$417		
Allstate Prop & Cas Co	\$474	\$502	\$734	\$526	\$772		
American National P & C Co	\$256	\$348 (MP \$154)	\$332	\$294	\$336		
Auto Club Prop Cas Ins Co	N/A	N/A	\$680	N/A	\$590		
Economy Premier Assurance Co	\$554	\$1,030	\$736	\$498	\$800		
Encompass Home and Auto Ins Co	\$314	\$732	\$482	\$356	\$443		
Encompass Indemnity Co	\$326	\$373	\$529	\$437	\$484		
Encompass Ins Co of America	\$422	\$428	\$604	\$529	\$508		
Erie Ins Prop & Cas Co	\$265	\$316	\$432	\$281	\$401		
Esurance Property & Casualty	\$806	\$806	\$1,160	\$1,022	\$1,272		
Garrison Property & Casualty Co	\$299	\$471	\$524	\$347	\$532		
GEICO Choice	N/A	N/A	\$653	N/A	\$689		
GEICO Advantage	\$187	\$473 (MP \$58)	\$546	\$191	\$577		
Hartford Accident and Ind Co	\$706	\$1,056	\$853	\$839	\$497		
Hartford Casualty Insurance Co	\$675	\$1,004	\$785	\$800	\$465		
Horace Mann Ins Co	N/A	\$724	\$460	N/A	\$447		
Horace Mann P & C Ins Co	\$178	\$371 (MP \$101)	\$679	\$183	\$606		
Metropolitan Casualty Ins Co	N/A	\$1,601	\$395	N/A	\$443		
Met. Direct P & C Ins Co	\$540	\$826	\$330	\$542	\$336		
Metropolitan P and C Ins Co	\$376	\$808	\$434	\$400	\$489		
Motorists Mutual Ins Co	\$572	\$911	\$887	\$594	\$897		
National General Assur Co	\$944	\$1,126 (MP \$372)	\$823	\$1,111	\$831		
Nationwide Ins Co of America	\$372	\$472	\$546	\$355	\$546		
Nationwide Mutual Ins Co	\$372	\$472	\$635	\$355	\$636		
Nationwide Property & Casualty Co	\$372	\$472	\$702	\$355	\$702		
Progressive Classic Ins Co	\$420	\$534	\$789	\$404	\$886		
Progressive Max Ins Co	\$590	\$678	\$829	\$572	\$904		
State Auto P & C Ins Co	\$448	\$457	\$501	\$444	\$513		
State Farm Fire and Cas Co	\$427	\$686 (MP \$131)	\$816	\$420	\$797		
State Farm Mutual Auto Ins Co	\$369	\$542 (MP \$86)	\$631	\$363	\$616		
Teachers Insurance Co	\$337	\$678	\$768	\$350	\$694		
United Services Auto Assoc	\$166	\$387	\$372	\$179	\$371		
USAA Casualty Insurance Co	\$212	\$417	\$433	\$227	\$431		
USAA General Indemnity Co	\$220	\$311	\$549	\$237	\$543		
Westfield Insurance Co	\$331	\$555	\$379	\$300	\$412		
Non-Standard Companies	St. Clairsville, OH	W. Alexander, PA	Wheeling	Marietta, OH	Parkersburg		
Allstate Indemnity Co	\$854	\$1,840	\$1,595	\$834	\$1,661		
American Select Ins Co	\$703	\$1,066	\$1,369	\$775	\$1,401		
GEICO Secure	N/A	N/A	\$951	N/A	\$1,401		
Peak Property and Casualty	\$1,140	\$2,529	\$1,222	\$1,176	\$1,323		
Titan Indemnity Co	\$1,140 \$510	\$575 (MP \$80)	\$875	\$1,170 \$480	\$1,323 \$854		
Victoria Fire & Casualty Co	\$510 \$510	\$575 (MP \$80)	\$849	\$480 \$480	\$828		
West Virginia Natl Auto Ins Co	N/A	N/A	\$1,583	N/A	\$1,911		
west virginia wan Auto ins Co	1 <b>V</b> / PA	1 <b>N</b> / / <b>A</b>	\$1,505	11/71	φ1,711		

#### **Section II Discussion—Minimum Requirements Comparison**

From the detailed information provided above, an analysis of the State minimum requirements samples can be made using the <u>48-year old married male</u> group. Considering only companies responding under the "<u>Standard/Preferred</u>" category (*36 companies in total*), the following relationships can be found averaging the premiums by city.

City	Premium
St. Clairsville, OH	\$341
Marietta, OH	\$359
Ironton, OH	\$377
Winchester, VA	<b>\$399</b>
Martinsburg	\$419
Morgantown	\$452
Bluefield, VA	<b>\$470</b>
W. Alexander, PA	<b>\$484</b>
Parkersburg	\$484
Wheeling	<b>\$488</b>
Pt. Marion, PA	<b>\$491</b>
Bluefield	<b>\$498</b>
Huntington	<b>\$523</b>
Hagerstown, MD	\$628
Ashland, KY	<b>\$710</b>
6 State Average	\$475
WV Average	<b>\$477</b>
5 State Avg (-WV)	\$473

As you can see, the West Virginia sample premiums are located in the upper to middle range of the pricing continuum. In this sample, the West Virginia average premium is only \$2 higher than that being reported for all surrounding States. Intuitively, the relationships between the minimum limits of insurance required by State should also be examined to determine to what degree, if any, those limits may be contributing to differences in premiums. By converting all of the different limits of coverage from a split limit basis to the equivalent Combined Single Limit (CSL) basis (total amount which could be paid for all injuries and property damage in one accident) the relative amounts of coverage being afforded can be examined.

	Minimum per	Minimum per	Minimum	CSL	Minimum	<b>Total Minimum</b>
	person BI	accident BI	PD	Equivalent	PIP / MB	Coverage
PA	\$15,000	\$30,000	\$5,000	\$35,000	\$5,000	\$40,000
WV	\$20,000	\$40,000	\$10,000	\$50,000	\$0	\$50,000
VA	\$25,000	\$50,000	\$20,000	\$70,000	\$0	\$70,000
KY	\$25,000	\$50,000	\$10,000	\$60,000	\$10,000	\$70,000
MD	\$30,000	\$60,000	\$15,000	\$75,000	\$2,500	\$77,500
$OH^*$	\$25,000	\$50,000	\$25,000	\$100,000	\$0	\$100,000

(CSL equivalent = per accident BI and PD only; Total Min Coverage = CSL Equiv. + First Party Benefits, if any)
\*Ohio minimum limits were \$12,500 / \$25,000 / \$7,500 until 01/01/2014

As you can discern in the table from the total minimum coverage amounts alone, Ohio and Pennsylvania should have the lowest premiums (*which is only partially true*), and Maryland or Kentucky should then have the highest premiums (*which is correct*). Accordingly, while the limits of insurance being afforded do appear to play some role in the premium relationships demonstrated in the minimum requirements survey response; they clearly do not govern a significant portion of the observed differences in premiums.

#### **Discussion**—Equivalent Limits Comparison

As was done for the preceding section, an analysis of the responses provided under the equivalent limits comparison question can be made for the <u>48-year old married female</u> group (*responses afforded for both the male and female inquiries were substantially similar*) as a sample. Again, examining only companies responding under the "<u>Standard/Preferred</u>" category (*35 companies in total*); the following relationships were observed by averaging the premiums provided by city.

City	Premium
St. Clairsville, OH	\$414
Marietta, OH	<b>\$446</b>
Winchester, VA	<b>\$461</b>
Ironton, OH	<b>\$466</b>
Martinsburg	<b>\$521</b>
Morgantown	\$548
Bluefield, VA	\$554
Parkersburg	<b>\$597</b>
Wheeling	\$612
Bluefield	\$618
Pt. Marion, PA	\$624
W. Alexander, PA	\$635
Huntington	<b>\$648</b>
Hagerstown, MD	<b>\$737</b>
Ashland, KY	\$814
6 State Average	\$580
WV Average	\$591
5 State Avg (-WV)	\$572

Similar to the finding in the prior section, the West Virginia premiums are again shown to be in the mid to upper range of the pricing continuum.

Many factors certainly contribute to differences in auto insurance premiums which exist between States. It is not only a factor of the differing amounts and types of coverage which are mandatory in a given State at a minimum level, but there are also key differences between the basic legal mechanisms through which all auto insurance claims within any given State will pass. In the following table you may note how these differences exist between West Virginia and all of our surrounding States.

State	No Fault States	No Fault First Party Benefits	Traditional Tort	Lawsuit Restrictions
Kentucky	X	Mandatory		Monetary
Maryland	X	Mandatory		No
Ohio			X	No
Pennsylvania	X	Mandatory		Injury
Virginia	X	Optional		No
West Virginia			X	No

Most notable from the preceding table is that the legal systems of Ohio and West Virginia, as both are traditional tort States, are most similar with respect to insurance liability claims as opposed to the other surrounding States. In our other surrounding States, an insured's own policy will provide some or all of the indemnity for bodily injury or property damage without regard to fault. While the no-fault States of Maryland and Virginia do not have any statutory threshold above which a suit can be brought, both Kentucky and Pennsylvania have established those types of limits in an attempt to further reduce auto liability lawsuits and ultimately auto insurance costs overall. Being that such key structure differences exist between West Virginia and our surrounding States, even a strict limit to limit comparison of auto insurance premiums by State lacks a certain degree of relevance.

However, if a comparison of only Ohio and West Virginia sampled premiums are made at the same amounts and types of coverage being afforded (*Bodily Injury & Property Damage Liability, and Uninsured Motorists Coverage each at \$100/\$300/\$50)* where the State to State systems governing claim settlement are substantially similar, the following average premiums by city are found using the same sample which was analyzed on the prior page:

OH	onl	y

City	Premium
St. Clairsville, OH	\$414
Marietta, OH	<b>\$446</b>
Ironton, OH	<b>\$466</b>
Martinsburg	<b>\$521</b>
Morgantown	<b>\$548</b>
Parkersburg	<b>\$597</b>
Wheeling	\$612
Bluefield	<b>\$618</b>
Huntington	\$648

2 State Average	\$541
WV Average	\$591
OH Average	\$442

Clearly, a significant difference can be noted to truly exist between the West Virginia and Ohio premiums as the surveyed State Average premiums differ by 34% As the thirty-five companies which were surveyed in order to obtain these premiums are the same exact writing companies in each State, the systems of expense provisions which underlie their premiums could be assumed to be substantially similar by company and by State (excepting the known difference in state insurance premium taxes of 4.55% in West Virginia, and only 1.40% in Ohio.) It is therefore reasonable to assume that some corresponding difference in loss experience should be apparent between West Virginia and Ohio.

Using the ten most recent years of available data with the number of private passenger autos which are available to be insured in the voluntary market by State (2004 through 2013) from the West Virginia Department of Motor Vehicles and the Ohio Bureau of Motor Vehicles, and aggregated by-State incurred loss data as obtained from the National Association of Insurance Commissioners (NAIC) database, we can attempt to gauge whether or not any differences do in fact exist between Ohio and West Virginia on a loss cost basis (i.e. the amount of premiums that must be collected per exposure to pay for the losses of all exposures) as indicated above. It follows then:

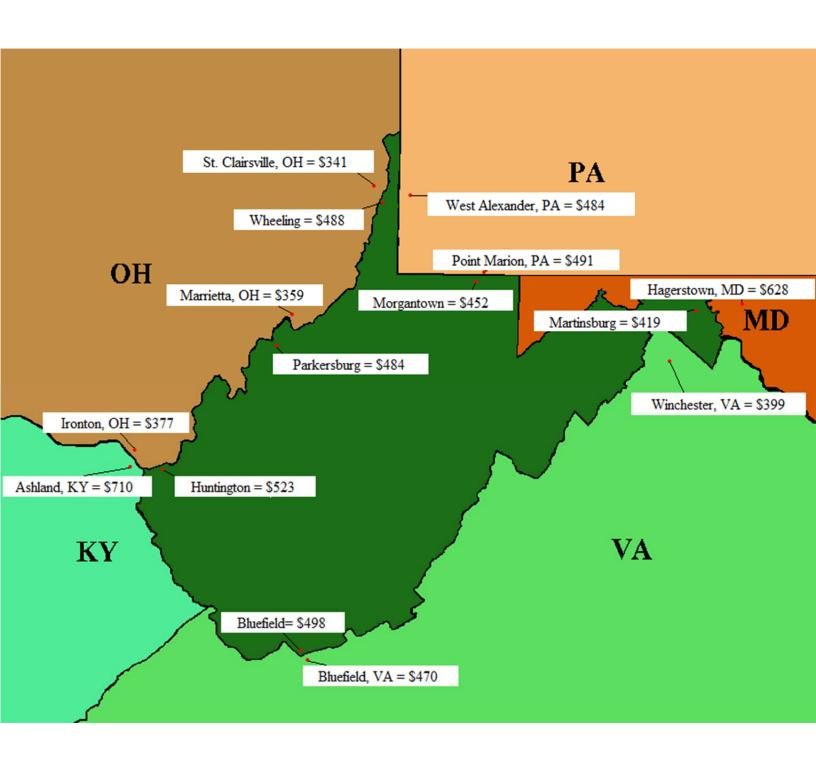
ОН	<b>Total Losses</b>	PP Autos	Loss Cost	$ \mathbf{WV} $	<b>Total Losses</b>	PP Autos	Loss Cost
2004	\$1,812,680,783	7,933,866	\$228.47	2004	\$428,839,373	\$1,300,906	\$329.65
2005	\$1,697,750,297	7,936,071	\$213.93	2005	\$448,993,597	1,270,829	\$353.31
2006	\$1,584,891,405	7,939,167	\$199.63	2006	\$398,324,504	1,337,158	\$297.89
2007	\$1,636,265,892	\$8,009,267	\$204.30	2007	\$355,693,088	\$1,307,093	\$272.13
2008	\$1,630,918,497	\$8,029,756	\$203.11	2008	\$389,014,525	\$1,297,997	\$299.70
2009	\$1,702,883,038	\$8,040,076	\$211.80	2009	\$361,168,337	\$1,303,181	\$277.14
2010	\$1,677,313,798	\$8,078,976	\$207.61	2010	\$380,716,822	\$1,324,650	\$287.41
2011	\$1,684,496,874	\$8,192,269	\$205.62	2011	\$373,784,707	\$1,319,411	\$283.30
2012	\$1,780,780,442	\$8,236,493	\$216.21	2012	\$360,340,494	\$1,324,696	\$272.02
2013	\$1,835,823,096	\$8,370,066	\$219.33	2013	\$295,725,425	\$1,333,880	\$221.70
	10 year Losses	10 year Autos	10 year Loss Cost		10 year Losses	10 year Autos	10 year Loss Cost
ОН	<b>10 year Losses</b> \$17,043,804,122	<b>10 year Autos</b> \$80,766,007	10 year Loss Cost \$211.03	WV	<b>10 year Losses</b> \$3,792,600,872	10 year Autos \$13,119,801	10 year Loss Cost \$289.07
ОН				WV			· ·
ОН	\$17,043,804,122	\$80,766,007	\$211.03	WV	\$3,792,600,872	\$13,119,801	\$289.07
	\$17,043,804,122 <b>7 year Losses</b>	\$80,766,007  7 year Autos	\$211.03 7 year Loss Cost		\$3,792,600,872  7 year Losses	\$13,119,801  7 year Autos	\$289.07  7 year Loss Cost
ОН	\$17,043,804,122	\$80,766,007	\$211.03	wv	\$3,792,600,872	\$13,119,801	\$289.07
	\$17,043,804,122 <b>7 year Losses</b>	\$80,766,007  7 year Autos	\$211.03 7 year Loss Cost		\$3,792,600,872  7 year Losses	\$13,119,801  7 year Autos	\$289.07  7 year Loss Cost
	\$17,043,804,122 <b>7 year Losses</b>	\$80,766,007  7 year Autos	\$211.03 7 year Loss Cost		\$3,792,600,872  7 year Losses	\$13,119,801  7 year Autos	\$289.07  7 year Loss Cost
	\$17,043,804,122 <b>7 year Losses</b> \$11,948,481,637	\$80,766,007  7 year Autos  \$56,956,903	\$211.03  7 year Loss Cost \$209.78		\$3,792,600,872  7 year Losses  \$2,516,443,398	\$13,119,801  7 year Autos  \$9,210,908	\$289.07  7 year Loss Cost \$273.20
ОН	\$17,043,804,122 <b>7 year Losses</b> \$11,948,481,637 <b>5 year Losses</b>	\$80,766,007  7 year Autos  \$56,956,903  5 year Autos	\$211.03  7 year Loss Cost \$209.78  5 year Loss Cost	wv	\$3,792,600,872  7 year Losses \$2,516,443,398  5 year Losses	\$13,119,801  7 year Autos \$9,210,908  5 year Autos	\$289.07  7 year Loss Cost
ОН	\$17,043,804,122  7 year Losses \$11,948,481,637  5 year Losses \$8,681,297,248	\$80,766,007  7 year Autos \$56,956,903  5 year Autos \$40,917,880	\$211.03  7 year Loss Cost \$209.78  5 year Loss Cost \$212.16	wv	\$3,792,600,872  7 year Losses \$2,516,443,398  5 year Losses \$1,771,735,785	\$13,119,801  7 year Autos \$9,210,908  5 year Autos \$6,605,818	\$289.07  7 year Loss Cost \$273.20  5 year Loss Cost \$268.21
ОН	\$17,043,804,122 <b>7 year Losses</b> \$11,948,481,637 <b>5 year Losses</b>	\$80,766,007  7 year Autos  \$56,956,903  5 year Autos	\$211.03  7 year Loss Cost \$209.78  5 year Loss Cost	wv	\$3,792,600,872  7 year Losses \$2,516,443,398  5 year Losses	\$13,119,801  7 year Autos \$9,210,908  5 year Autos	\$289.07  7 year Loss Cost

(Losses are for Liability lines only, i.e. no Physical Damage Coverages)

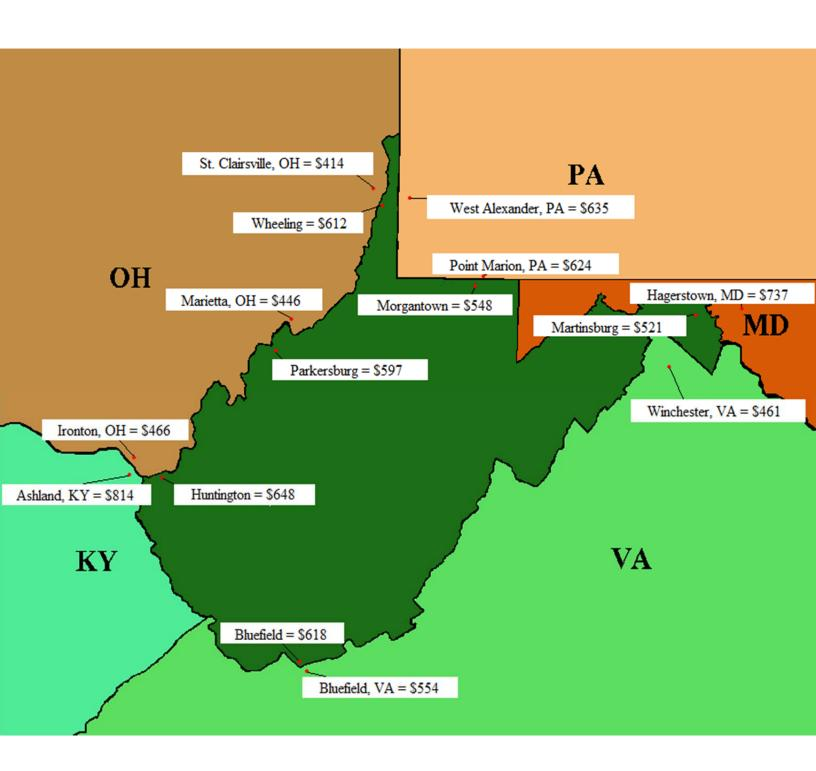
(Losses are for Liability lines only, i.e. no Physical Damage Coverages)

Looking at ten years of aggregate data by-State from the table above, the observed difference in the average surveyed premiums between Ohio and West Virginia (33.69% from the preceding page) is found to reflect that which in fact should exist according to the relative loss experience of each State (i.e. \$289.07 / \$211.03 = 36.98%). While again, a number of other factors will likely underlie any observed differences in actual losses by State as well, a difference in relative loss experience between the two States largely does merit the noted difference in the reported premiums.

Graphical representation of the 36 company average <u>minimum limits</u> (cost to cost) comparison for the surveyed 48 year old married male.



Graphical representation of the 36 company average <u>equivalent limits</u> comparison for the surveyed 48 year old married female.



## **SECTION III**

# West Virginia Personal Auto Insurance Market 2006-2013

**2006, WV, Licensed Companies**, private passenger auto liability and physical damage over \$10K in Premium

Company Name	<b>Premiums Earned</b>	<b>Loss Incurred</b>	Direct Loss Ratio	Market Share
State Farm Mut Auto Ins Co	276,231,401	175,584,495	63.56%	26.26%
Nationwide Mut Ins Co	171,610,931	80,651,973	47.00%	16.37%
Erie Ins Prop & Cas Co	104,855,579	50,072,262	47.75%	9.81%
Allstate Ins Co	53,331,786	24,305,872	45.57%	4.99%
Progressive Classic Ins Co	31,067,759	16,800,046	54.08%	2.96%
Hartford Ins Co Of The Midwest	29,551,719	19,259,287	65.17%	2.70%
Westfield Ins Co	26,326,562	15,378,693	58.42%	2.65%
Nationwide Mut Fire Ins Co	26,293,143	15,836,146	60.23%	2.54%
Nationwide Prop & Cas Ins Co	21,584,815	13,532,285	62.69%	2.08%
Liberty Mut Fire Ins Co	18,769,691	10,629,009	56.63%	1.79%
Safeco Ins Co Of Amer	15,861,558	8,549,339	53.90%	1.49%
Dairyland Ins Co	15,585,942	6,875,092	44.11%	1.46%
Property & Cas Ins Co Of Hartford	14,081,478	8,725,588	61.97%	1.57%
Geico Ind Co	13,541,843	6,424,945	47.45%	1.32%
Geico General Ins Co	13,267,182	6,682,765	50.37%	1.29%
Encompass Ins Co Of America	13,191,665	6,284,519	47.64%	1.15%
USAA	13,161,848	7,195,078	54.67%	1.28%
State Farm Fire And Cas Co	12,886,718	8,975,173	69.65%	1.27%
Encompass Ind Co	12,450,335	7,846,101	63.02%	1.52%
State Auto Prop & Cas Ins Co	12,429,171	6,855,801	55.16%	1.32%
Nationwide Assur Co	9,979,522	4,213,603	42.22%	0.80%
American Home Assur Co	9,841,389	5,247,147	53.32%	0.88%
Peak Prop & Cas Ins Corp	9,071,057	6,337,825	69.87%	1.08%
Government Employees Ins Co	7,845,650	4,450,516	56.73%	0.75%
American Natl Prop & Cas Co	7,113,701	4,021,708	56.53%	0.74%
USAA Cas Ins Co	6,949,087	3,531,808	50.82%	0.67%
Motorists Mut Ins Co	6,246,094	3,864,242	61.87%	0.59%
West Virginia Natl Auto Ins Co	6,004,326	3,070,794	51.14%	0.56%
Progressive Max Ins Co	5,809,925	2,831,304	48.73%	0.64%
Teachers Ins Co	5,808,635	3,118,100	53.68%	0.54%
First Natl Ins Co Of Amer	5,714,116	2,619,664	45.85%	0.53%
Metropolitan Drt Prop & Cas Co	5,345,207	2,795,507	52.30%	0.52%
American Select Ins Co	4,986,910	2,310,503	46.33%	0.46%
National General Assur Co	4,982,775	3,144,045	63.10%	0.44%
Farm Family Cas Ins Co	4,839,867	887,765	18.34%	0.09%
Company Name	<b>Premiums Earned</b>	<b>Loss Incurred</b>	<b>Direct Loss Ratio</b>	Market Share

, WV, Licensed Companies, private passenger auto liability and physical damage over \$10K in Premium

<b>Company Name</b>	Premiums Earned	Loss Incurred	<b>Direct Loss Ratio</b>	Market Share
American Intl South Ins Co	4,336,817	2,455,299	56.62%	0.44%
General Ins Co Of Amer	3,532,278	1,511,495	42.79%	0.32%
State Auto Natl Ins Co	3,126,736	1,049,544	33.57%	0.29%
Horace Mann Prop & Cas Ins Co	2,805,292	689,519	24.58%	0.29%
Allstate Ind Co	2,481,248	902,728	36.38%	0.22%
Security Ins Co Of Hartford	2,401,993	1,631,152	67.91%	0.07%
Birmingham Fire Ins Co Of PA	2,367,664	1,700,192	71.81%	0.24%
Horace Mann Ins Co	2,287,152	968,748	42.36%	0.20%
Metropolitan Property & Cas Co	1,988,956	944,368	47.48%	0.19%
American Bankers Ins Co Of FL	1,964,811	781,610	39.78%	0.18%
Allstate Prop & Cas Ins Co	1,754,148	930,769	53.06%	0.27%
Liberty Ins Corp	1,489,913	982,140	65.92%	0.14%
AIU Ins Co	1,471,788	775,626	52.70%	0.13%
Amica Mut Ins Co	1,455,833	434,024	29.81%	0.14%
American Intl Pacific Ins	1,411,830	730,158	51.72%	0.14%
American Modern Home Ins Co	1,278,855	205,926	16.10%	0.13%
Foremost Ins Co	1,237,680	644,196	52.05%	0.12%
Metropolitan Cas Ins Co	1,068,073	493,282	46.18%	0.10%
Farmers & Mechanics Fire & Cas	1,066,923	496,722	46.56%	0.26%
National Union Fire Ins Of Pitts	992,432	49,922	5.03%	0.11%
Economy Premier Assur Co	907,179	561,066	61.85%	0.08%
USAA General Ind Co	727,297	300,826	41.36%	0.07%
Peninsula Ins Co	715,378	388,596	54.32%	0.06%
American Family Home Ins Co	699,386	331,284	47.37%	0.09%
American Commerce Ins Co	691,321	177,977	25.74%	0.03%
Celina Mut Ins Co	654,236	433,322	66.23%	0.06%
Sentinel Ins Co Ltd	571,862	412,126	72.07%	0.09%
Phoenix Ins Co	508,107	600,558	118.20%	0.05%
American Natl General Ins Co	455,763	477,794	104.83%	0.05%
National General Ins Co	427,225	286,300	67.01%	0.04%
American Reliable Ins Co	386,749	541,916	140.12%	0.04%
American Intl Ins Co	337,640	1,161,630	344.04%	0.01%
Royal Ind Co	321,111	225,417	70.20%	0.00%
Markel American Ins Co	302,101	58,494	19.36%	0.03%
Federal Ins Co	270,128	98,557	36.49%	0.03%
Response Worldwide Ins Co	235,333	119,089	50.60%	0.02%
California Cas Ind Exch	221,478	114,584	51.74%	0.02%
<b>Company Name</b>	<b>Premiums Earned</b>	<b>Loss Incurred</b>	<b>Direct Loss Ratio</b>	<b>Market Share</b>

, WV, Licensed Companies, private passenger auto liability and physical damage over \$10K in Premium

<b>Company Name</b>	<b>Premiums Earned</b>	Loss Incurred	<b>Direct Loss Ratio</b>	Market Share
Progressive Paloverde Ins Co	209,457	-131,021	-62.55%	0.02%
Mico Ins Co	190,291	215,127	113.05%	0.02%
Travelers Ind Co	186,054	599,470	322.20%	0.02%
First Liberty Ins Corp	160,483	75,081	46.78%	0.02%
Merastar Ins Co	149,649	64,865	43.34%	0.01%
Travelers Ind Co Of Amer	136,463	97,145	71.19%	0.01%
Electric Ins Co	132,242	20,885	15.79%	0.01%
Vigilant Ins Co	114,907	-19,530	-17.00%	0.01%
OneBeacon Ins Co	93,758	51,746	55.19%	0.00%
Sentry Ins A Mut Co	88,542	19,528	22.06%	0.01%
Ohio Farmers Ins Co	70,966	98,305	138.52%	0.00%
Autoone Ins Co	68,076	52,198	76.68%	0.01%
Garrison Property and Cas Ins Co	50,739	45,443	89.56%	0.01%
AIG Centennial Ins Co	48,507	-151,033	-311.36%	0.01%
Infinity Ins Co	43,653	-4,374	-10.02%	0.01%
Great American Ins Co of NY	39,837	-1,202	-3.02%	0.00%
Foremost Signature Ins Co	35,932	24,201	67.35%	0.00%
Deerbrook Ins Co	33,909	-11,349	-33.47%	0.00%
NGM Ins Co	31,253	41,357	132.33%	0.00%
Great Northern Ins Co	10,408	2,067	19.86%	0.00%
161 Companies in Report	1,047,515,869	573,916,562	54.79%	100%

2007, WV, Licensed Companies, private passenger auto liability and physical damage over \$10K in Premium

Company Name	<b>Premiums Earned</b>	Loss Incurred	<b>Direct Loss Ratio</b>	Market Share
State Farm Mut Auto Ins Co	281,720,277	151,472,644	53.77%	26.37%
Nationwide Mut Ins Co	172,776,246	104,660,496	60.58%	16.15%
Erie Ins Prop & Cas Co	105,251,739	47,723,878	45.34%	10.02%
Allstate Ins Co	49,740,017	24,546,829	49.35%	4.60%
Progressive Classic Ins Co	30,127,823	17,380,291	57.69%	2.79%
Westfield Ins Co	28,153,270	17,835,837	63.35%	2.70%
Hartford Ins Co Of The Midwest	27,011,471	13,268,400	49.12%	2.41%
Nationwide Mut Fire Ins Co	26,002,379	12,965,030	49.86%	2.31%
Nationwide Prop & Cas Ins Co	22,461,141	15,881,919	70.71%	2.13%
Liberty Mut Fire Ins Co	18,805,096	10,135,602	53.90%	1.75%
Property & Cas Ins Co Of Hartford	18,327,994	12,360,795	67.44%	1.83%
Encompass Ind Co	17,141,425	9,693,809	56.55%	1.69%
State Auto Prop & Cas Ins Co	15,831,695	8,897,101	56.20%	1.64%
Safeco Ins Co Of Amer	15,326,006	8,938,869	58.32%	1.42%
State Farm Fire And Cas Co	14,652,579	9,744,733	66.51%	1.42%
Geico Gen Ins Co	14,255,904	7,210,299	50.58%	1.36%
USAA	13,844,235	9,777,816	70.63%	1.31%
Geico Ind Co	13,729,865	7,202,418	52.46%	1.30%
Dairyland Ins Co	12,790,333	4,629,513	36.20%	1.13%
Peak Prop & Cas Ins Corp	11,691,973	8,909,026	76.20%	1.02%
Encompass Ins Co Of Amer	11,146,330	4,673,696	41.93%	0.96%
American Natl Prop & Cas Co	9,015,334	5,191,334	57.58%	0.89%
Progressive Max Ins Co	8,406,436	4,009,747	47.70%	0.82%
American Home Assur Co	8,203,120	4,152,028	50.62%	0.74%
Government Employees Ins Co	8,128,159	5,469,574	67.29%	0.77%
USAA Cas Ins Co	7,277,799	4,796,582	65.91%	0.68%
Allstate Prop & Cas Ins Co	6,755,556	3,803,781	56.31%	0.75%
American Intl S Ins Co	6,657,758	4,079,552	61.28%	0.69%
West Virginia Natl Auto Ins Co	6,432,247	4,197,453	65.26%	0.61%
Motorists Mut Ins Co	6,326,691	2,910,627	46.01%	0.59%
Metropolitan Drt Prop & Cas Co	5,629,391	2,235,387	39.71%	0.54%
Nationwide Assur Co	5,403,190	580,719	10.75%	0.43%
Teachers Ins Co	5,202,043	2,976,256	57.21%	0.48%
First Natl Ins Co Of Amer	4,954,425	2,824,986	57.02%	0.45%
Sentinel Ins Co Ltd	4,644,886	4,443,708	95.67%	0.56%
American Select Ins Co	4,344,555	2,092,638	48.17%	0.37%
<b>Company Name</b>	<b>Premiums Earned</b>	<b>Loss Incurred</b>	<b>Direct Loss Ratio</b>	<b>Market Share</b>

2007, WV, Licensed Companies, private passenger auto liability and physical damage over \$10K in Premium

<b>Company Name</b>	<b>Premiums Earned</b>	<b>Loss Incurred</b>	<b>Direct Loss Ratio</b>	<b>Market Share</b>
National Gen Assur Co	4,291,027	1,838,709	42.85%	0.41%
AIG Cas Co	4,219,404	2,907,620	68.91%	0.46%
Horace Mann Prop & Cas Ins Co	3,719,754	2,777,460	74.67%	0.37%
General Ins Co Of Amer	3,092,221	1,517,757	49.08%	0.29%
State Auto Natl Ins Co	2,885,694	1,184,929	41.06%	0.28%
Farmers & Mechanics Fire & Cas	2,582,187	1,274,071	49.34%	0.22%
Metropolitan Prop & Cas Ins Co	2,160,277	1,144,275	52.97%	0.22%
Allstate Ind Co	1,960,953	307,650	15.69%	0.17%
Horace Mann Ins Co	1,733,737	1,288,935	74.34%	0.15%
American Intl Pacific Ins	1,661,439	1,306,391	78.63%	0.16%
Liberty Ins Corp	1,486,697	738,383	49.67%	0.14%
Amica Mut Ins Co	1,388,659	458,105	32.99%	0.13%
American Modern Home Ins Co	1,352,842	207,952	15.37%	0.13%
Foremost Ins Co	1,286,216	523,666	40.71%	0.12%
American Bankers Ins Co Of FL	1,237,240	257,053	20.78%	0.06%
AIU Ins Co	1,236,142	494,890	40.04%	0.11%
Metropolitan Cas Ins Co	946,994	552,322	58.32%	0.09%
American Family Home Ins Co	870,399	475,047	54.58%	0.09%
USAA General Ind Co	716,610	577,645	80.61%	0.07%
Economy Premier Assur Co	713,982	508,129	71.17%	0.06%
American Natl Gen Ins Co	566,878	238,407	42.06%	0.05%
Celina Mut Ins Co	488,497	48,092	9.84%	0.04%
Phoenix Ins Co	459,410	273,635	59.56%	0.04%
Peninsula Ins Co	457,689	118,124	25.81%	0.04%
National Gen Ins Co	404,512	23,111	5.71%	0.04%
Titan Ind Co	388,051	237,925	61.31%	0.09%
American Reliable Ins Co	377,958	33,552	8.88%	0.04%
Garrison Prop & Cas Ins Co	344,036	265,481	77.17%	0.04%
California Cas Ind Exch	269,112	116,841	43.42%	0.03%
Markel Amer Ins Co	244,816	132,271	54.03%	0.02%
Response Worldwide Ins Co	218,798	106,250	48.56%	0.02%
Mico Ins Co	208,119	309,437	148.68%	0.02%
Progressive Direct Ins Co	197,307	139,973	70.94%	0.03%
Federal Ins Co	186,951	-14,498	-7.76%	0.01%
First Liberty Ins Corp	170,417	65,363	38.35%	0.02%
Progressive Paloverde Ins Co	166,580	34,931	20.97%	0.01%
Company Name	<b>Premiums Earned</b>	<b>Loss Incurred</b>	<b>Direct Loss Ratio</b>	Market Share

2007, WV, Licensed Companies, private passenger auto liability and physical damage over \$10K in Premium

<b>Company Name</b>	<b>Premiums Earned</b>	<b>Loss Incurred</b>	<b>Direct Loss Ratio</b>	<b>Market Share</b>
Travelers Ind Co	162,765	-70,373	-43.24%	0.01%
Philadelphia Ind Ins Co	151,517	90,970	60.04%	0.02%
Farm Family Cas Ins Co	149,396	-972,107	-650.69%	0.00%
Merastar Ins Co	140,018	18,815	13.44%	0.01%
Electric Ins Co	121,894	25,573	20.98%	0.01%
Vigilant Ins Co	120,170	27,379	22.78%	0.01%
Travelers Ind Co Of Amer	116,040	91,884	79.18%	0.01%
Infinity Ins Co	92,552	72,692	78.54%	0.01%
Sentry Ins A Mut Co	80,139	45,745	57.08%	0.01%
Autoone Ins Co	73,208	57,506	78.55%	0.00%
American Intl Ins Co	64,948	174,672	268.94%	0.01%
AIG Centennial Ins Co	56,493	9,935	17.59%	0.00%
Foremost Signature Ins Co	42,442	8,900	20.97%	0.00%
NGM Ins Co	31,412	51,935	165.33%	0.00%
Deerbrook Ins Co	27,570	5,481	19.88%	0.00%
Trumbull Ins Co	26,955	0	0%	0.03%
Lincoln Gen Ins Co	17,481	20,738	118.63%	0.00%
Great Northern Ins Co	11,137	4,100	36.81%	0.00%
151 Companies in Report	1,063,416,475	584,401,880	54.96%	100%

**2008, WV, Licensed Companies**, private passenger auto liability and physical damage over \$10K in Premium

Company Name	<b>Premiums Earned</b>	Loss Incurred	<b>Direct Loss Ratio</b>	Market Share
State Farm Mut Auto Ins Co	273,114,170	159,844,500	58.53%	25.46%
Nationwide Mut Ins Co	170,391,854	146,627,616	86.05%	16.11%
Erie Ins Prop & Cas Co	107,569,752	53,768,046	49.98%	10.17%
Allstate Ins Co	47,517,641	23,794,142	50.07%	4.42%
Westfield Ins Co	29,530,695	19,429,661	65.79%	2.84%
Progressive Classic Ins Co	27,991,010	15,743,238	56.24%	2.59%
Hartford Ins Co Of The Midwest	24,586,193	13,867,523	56.40%	2.22%
Nationwide Prop & Cas Ins Co	22,163,029	15,849,522	71.51%	2.06%
State Auto Prop & Cas Ins Co	20,110,704	11,536,805	57.37%	2.05%
Liberty Mut Fire Ins Co	18,887,123	10,671,215	56.50%	1.81%
P & C Ins Co Of Hartford	18,773,302	12,688,839	67.59%	1.71%
Encompass Ind Co	17,566,836	8,438,195	48.03%	1.53%
Nationwide Mut Fire Ins Co	16,576,986	7,827,803	47.22%	1.26%
State Farm Fire And Cas Co	16,244,657	13,131,966	80.84%	1.56%
Safeco Ins Co Of Amer	15,849,004	9,089,823	57.35%	1.66%
Geico Ind Co	14,964,299	8,573,672	57.29%	1.47%
Geico Gen Ins Co	14,935,183	9,206,885	61.65%	1.43%
USAA	13,807,085	8,828,943	63.95%	1.30%
Allstate Prop & Cas Ins Co	12,020,659	6,749,297	56.15%	1.26%
Dairyland Ins Co	10,551,579	4,401,751	41.72%	0.95%
Progressive Max Ins Co	9,995,488	5,194,210	51.97%	0.98%
Peak Prop & Cas Ins Corp	9,336,845	6,421,123	68.77%	0.84%
Encompass Ins Co Of Amer	9,243,357	3,927,859	42.49%	0.77%
American Natl Prop & Cas Co	8,745,730	5,253,698	60.07%	0.89%
Government Employees Ins Co	8,341,926	4,843,948	58.07%	0.79%
Sentinel Ins Co Ltd	7,989,194	5,616,731	70.30%	0.79%
West Virginia Natl Auto Ins Co	7,417,747	4,707,306	63.46%	0.71%
USAA Cas Ins Co	7,261,450	4,281,075	58.96%	0.69%
American Intl S Ins Co	6,828,654	4,580,991	67.08%	0.59%
American Home Assur Co	6,826,500	3,253,038	47.65%	0.61%
Motorists Mut Ins Co	6,213,634	3,554,917	57.21%	0.58%
Metropolitan Drt P & C Ins Co	6,055,893	2,464,793	40.70%	0.58%
Titan Ind Co	5,275,570	3,445,620	65.31%	0.82%
Teachers Ins Co	4,880,226	1,678,392	34.39%	0.46%
National Gen Assur Co	4,674,734	2,989,285	63.95%	0.44%
AIG Cas Co	4,173,046	2,493,524	59.75%	0.34%
Horace Mann P & C Ins Co	4,158,273	3,124,244	75.13%	0.39%
First Natl Ins Co Of Amer	3,861,953	1,741,815	45.10%	0.27%
Company Name	<b>Premiums Earned</b>	<b>Loss Incurred</b>	<b>Direct Loss Ratio</b>	<b>Market Share</b>

, WV, Licensed Companies, private passenger auto liability and physical damage over \$10K in Premium

Company Name	<b>Premiums Earned</b>	<b>Loss Incurred</b>	<b>Direct Loss Ratio</b>	Market Share
State Auto Natl Ins Co	3,420,560	2,074,770	60.66%	0.33%
American Select Ins Co	3,143,671	4,424,075	140.73%	0.26%
Metropolitan Prop & Cas Ins Co	3,140,514	1,466,531	46.70%	0.31%
AIG Centennial Ins Co	3,099,947	1,847,350	59.59%	0.38%
Nationwide Assur Co	3,039,551	1,211,041	39.84%	0.25%
General Ins Co Of Amer	2,545,410	1,173,201	46.09%	0.18%
Farmers & Mechs Fire & Cas	2,421,232	1,265,925	52.28%	0.23%
Trumbull Ins Co	2,068,681	1,022,251	49.42%	0.34%
Allstate Ind Co	1,719,757	814,073	47.34%	0.18%
American Intl Pacific Ins	1,659,415	1,161,609	70.00%	0.15%
Liberty Ins Corp	1,368,125	769,258	56.23%	0.11%
Horace Mann Ins Co	1,290,477	391,647	30.35%	0.11%
Foremost Ins Co	1,272,392	633,272	49.77%	0.12%
Amica Mut Ins Co	1,231,818	595,073	48.31%	0.11%
USAA General Ind Co	1,160,502	965,533	83.20%	0.12%
AIU Ins Co	1,044,925	473,778	45.34%	0.09%
Metropolitan Cas Ins Co	863,543	384,177	44.49%	0.08%
American Bankers Ins Co Of FL	797,705	132,556	16.62%	0.08%
American Modern Home Ins Co	697,018	92,091	13.21%	0.00%
Peninsula Ins Co	626,786	425,599	67.90%	0.06%
American Family Home Ins Co	587,598	256,010	43.57%	-0.01%
Garrison Prop & Cas Ins Co	579,928	458,278	79.02%	0.06%
Economy Premier Assur Co	573,273	66,044	11.52%	0.05%
Progressive Direct Ins Co	453,080	423,895	93.56%	0.05%
American Natl Gen Ins Co	425,539	103,814	24.40%	0.04%
Phoenix Ins Co	420,177	247,689	58.95%	0.04%
Auto Club Prop Cas Ins Co	415,214	256,860	61.86%	0.07%
National Gen Ins Co	379,123	303,087	79.94%	0.03%
American Reliable Ins Co	346,741	70,754	20.41%	0.03%
California Cas Ind Exch	294,468	100,349	34.08%	0.03%
Celina Mut Ins Co	290,054	15,084	5.20%	0.02%
Philadelphia Ind Ins Co	271,298	115,109	42.43%	0.03%
Mico Ins Co	230,848	155,203	67.23%	0.02%
Response Worldwide Ins Co	215,877	78,628	36.42%	0.02%
First Liberty Ins Corp	209,462	121,506	58.01%	0.02%
Markel Amer Ins Co	208,117	70,040	33.65%	0.02%
Travelers Ind Co	135,116	165,352	122.38%	0.01%
Progressive Paloverde Ins Co	133,085	40,559	30.48%	0.01%
Company Name	<b>Premiums Earned</b>	<b>Loss Incurred</b>	<b>Direct Loss Ratio</b>	<b>Market Share</b>

, WV, Licensed Companies, private passenger auto liability and physical damage over \$10K in Premium

<b>Company Name</b>	<b>Premiums Earned</b>	<b>Loss Incurred</b>	<b>Direct Loss Ratio</b>	<b>Market Share</b>
Vigilant Ins Co	123,701	6,897	5.58%	0.01%
Merastar Ins Co	121,265	36,844	30.38%	0.01%
Travelers Ind Co Of Amer	104,763	53,495	51.06%	0.01%
Federal Ins Co	103,893	100,319	96.56%	0.01%
Electric Ins Co	103,389	-2,745	-2.66%	0.01%
Infinity Ins Co	102,521	17,797	17.36%	0.01%
Victoria Fire & Cas Co	90,462	35,905	39.69%	0.01%
Sentry Ins A Mut Co	71,449	3,008	4.21%	0.01%
Western United Ins Co	50,330	63,454	126.08%	0.01%
Essentia Ins Co	44,609	31,864	71.43%	0.01%
Foremost Signature Ins Co	43,811	1,681	3.84%	0.00%
American Modern Select Ins Co	31,134	31,030	99.67%	0.00%
Autoone Ins Co	30,607	-5,597	-18.29%	0.00%
NGM Ins Co	29,136	3,893	13.36%	0.00%
Deerbrook Ins Co	14,905	3,148	21.12%	0.00%
Encompass Home & Auto Ins Co	13,640	2,105	15.43%	0.02%
Great Northern Ins Co	13,488	-50	-0.37%	0.00%
Lincoln Gen Ins Co	12,049	16,325	135.49%	0.00%
151 Companies in Report	1,057,846,624	648,726,040	61.33%	100%

2009, WV, Licensed Companies, private passenger auto liability and physical damage

over \$10K in Premium

Company Name	Premiums Earned	Loss Incurred	<b>Direct Loss Ratio</b>	Market Share
State Farm Mut Auto Ins Co	270,784,283	171,177,956	63.22%	25.36%
Nationwide Mut Ins Co	176,920,267	86,206,202	48.73%	16.76%
Erie Ins Prop & Cas Co	108,738,976	61,182,068	56.27%	10.25%
Allstate Ins Co	44,572,222	19,732,000	44.27%	4.09%
Westfield Ins Co	31,388,069	18,075,932	57.59%	3.00%
Progressive Classic Ins Co	25,602,065	12,340,018	48.20%	2.33%
State Auto Prop & Cas Ins Co	23,116,374	13,481,548	58.32%	2.23%
Safeco Ins Co Of Amer	22,616,929	10,160,462	44.92%	2.12%
Hartford Ins Co Of The Midwest	22,405,682	8,613,612	38.44%	1.97%
Nationwide Prop & Cas Ins Co	21,187,008	13,889,037	65.55%	1.94%
Liberty Mut Fire Ins Co	19,824,223	11,334,669	57.18%	1.90%
Allstate Prop & Cas Ins Co	17,509,849	11,292,232	64.49%	1.75%
Property & Cas Ins Co Of Hartford	17,325,400	10,186,019	58.79%	1.54%
Geico Gen Ins Co	17,213,872	11,568,827	67.21%	1.67%
State Farm Fire & Cas Co	17,041,408	12,444,528	73.03%	1.61%
Geico Ind Co	17,035,055	10,034,285	58.90%	1.62%
Encompass Ind Co	13,939,143	7,747,240	55.58%	1.09%
USAA	13,924,054	7,959,367	57.16%	1.29%
Titan Ind Co	13,043,195	8,154,810	62.52%	1.24%
Progressive Max Ins Co	12,417,833	6,147,303	49.50%	1.23%
Sentinel Ins Co Ltd	9,100,903	6,351,359	69.79%	0.88%
Government Employees Ins Co	9,060,317	5,617,339	62.00%	0.86%
Dairyland Ins Co	8,855,178	3,165,777	35.75%	0.78%
American Natl Prop & Cas Co	8,658,394	5,733,897	66.22%	0.88%
Peak Prop & Cas Ins Corp	8,094,646	4,873,708	60.21%	0.74%
Nationwide Mut Fire Ins Co	7,940,021	3,581,290	45.10%	0.60%
USAA Cas Ins Co	7,440,512	5,034,986	67.67%	0.70%
Encompass Ins Co Of Amer	7,358,691	4,950,673	67.28%	0.60%
American Intl Pacific Ins	7,204,177	4,256,207	59.08%	0.92%
West Virginia Natl Auto Ins Co	7,200,120	4,438,658	61.65%	0.67%
Metropolitan Drt Prop & Cas Ins Co	6,287,016	3,381,516	53.79%	0.59%
Motorists Mut Ins Co	6,095,712	3,973,107	65.18%	0.57%
Trumbull Ins Co	5,096,199	3,759,520	73.77%	0.59%
Teachers Ins Co	4,572,717	3,143,490	68.74%	0.40%
National Gen Assur Co	4,568,616	3,206,500	70.19%	0.43%
AIG Centennial Ins Co	4,382,483	3,206,328	73.16%	0.43%
Allstate Ind Co	3,972,940	2,449,146	61.65%	0.42%
Company Name	<b>Premiums Earned</b>	<b>Loss Incurred</b>	<b>Direct Loss Ratio</b>	<b>Market Share</b>

2009, WV, Licensed Companies, private passenger auto liability and physical damage over \$10K in Premium

Company Name	Premiums Earned	Loss Incurred	Direct Loss Ratio	Market Share
Horace Mann Prop & Cas Ins Co	3,854,927	1,233,575	32%	0.35%
Metropolitan Prop & Cas Ins Co	3,618,403	2,022,448	55.89%	0.35%
State Auto Natl Ins Co	3,557,729	2,127,778	59.81%	0.33%
American Home Assur Co	2,996,142	1,283,760	42.85%	0.14%
Farmers & Mechanics Fire & Cas Ins I	2,942,984	1,451,684	49.33%	0.32%
Chartis Cas Co	2,855,506	1,537,006	53.83%	0.13%
American Select Ins Co	2,301,415	1,242,575	53.99%	0.20%
Auto Club Prop Cas Ins Co	2,120,322	1,610,692	75.96%	0.23%
Horace Mann Ins Co	1,931,049	1,783,583	92.36%	0.22%
Nationwide Assur Co	1,914,575	902,131	47.12%	0.16%
USAA Gen Ind Co	1,790,762	1,493,009	83.37%	0.18%
Chartis Prop Cas Co	1,477,143	599,714	40.60%	0.06%
Foremost Ins Co Grand Rapids MI	1,233,514	384,675	31.19%	0.11%
Amica Mut Ins Co	1,118,950	519,970	46.47%	0.11%
Liberty Ins Corp	985,478	514,726	52.23%	0.08%
American Bankers Ins Co Of FL	875,805	107,097	12.23%	0.08%
Garrison Prop & Cas Ins Co	821,592	726,930	88.48%	0.09%
Peninsula Ins Co	800,469	590,217	73.73%	0.09%
Metropolitan Cas Ins Co	773,816	339,163	43.83%	0.07%
Progressive Direct Ins Co	557,583	211,062	37.85%	0.04%
Economy Premier Assur Co	482,909	82,725	17.13%	0.04%
AIU Ins Co	468,644	124,328	26.53%	0.02%
Encompass Home & Auto Ins Co	451,797	428,087	94.75%	0.05%
Phoenix Ins Co	410,671	275,661	67.12%	0.04%
Victoria Fire & Cas Co	366,099	273,472	74.70%	0.04%
National Gen Ins Co	348,885	133,967	38.40%	0.03%
Philadelphia Ind Ins Co	320,227	843,032	263.26%	0.03%
American Reliable Ins Co	306,483	161,692	52.76%	0.03%
California Cas Ind Exch	304,400	112,989	37.12%	0.03%
American Natl Gen Ins Co	274,636	212,415	77.34%	0.03%
Mico Ins Co	267,501	203,500	76.07%	0.02%
First Liberty Ins Corp	267,501	325,728	121.77%	0.03%
General Ins Co Of Amer	245,990	-228,285	-92.80%	0.02%
Celina Mut Ins Co	231,643	15,257	6.59%	0.02%
Response Worldwide Ins Co	189,977	74,510	39.22%	0.02%
Western United Ins Co	180,210	144,420	80.14%	0.02%
Markel Amer Ins Co	172,602	128,513	74.46%	0.01%
Company Name	<b>Premiums Earned</b>	<b>Loss Incurred</b>	<b>Direct Loss Ratio</b>	<b>Market Share</b>

2009, WV, Licensed Companies, private passenger auto liability and physical damage over \$10K in Premium

Company Name	<b>Premiums Earned</b>	<b>Loss Incurred</b>	<b>Direct Loss Ratio</b>	<b>Market Share</b>
American Family Home Ins Co	164,461	157,235	95.61%	0.00%
Vigilant Ins Co	128,406	4,375	3.41%	0.01%
Essentia Ins Co	126,336	13,758	10.89%	0.01%
Travelers Ind Co	125,763	-16,319	-12.98%	0.01%
Merastar Ins Co	123,269	88,306	71.64%	0.01%
Progressive Paloverde Ins Co	117,731	20,620	17.51%	0.01%
First Natl Ins Co Of Amer	110,999	-422,248	-380.41%	0.00%
Travelers Ind Co Of Amer	99,931	54,875	54.91%	0.01%
Electric Ins Co	99,420	48,773	49.06%	0.01%
Infinity Ins Co	84,874	21,315	25.11%	0.01%
Federal Ins Co	84,143	88,797	105.53%	0.01%
American Modern Home Ins Co	74,952	9,103	12.15%	0.01%
Sentry Ins A Mut Co	57,186	41,887	73.25%	0.01%
Foremost Signature Ins Co	42,929	20,227	47.12%	0.00%
American Modern Select Ins Co	42,544	19,611	46.10%	0.00%
Audubon Ins Co	28,239	5,869	20.78%	0.00%
NGM Ins Co	24,262	3,906	16.10%	0.00%
Autoone Ins Co	17,419	-97	-0.56%	0.00%
American Intl Ins Co	15,857	83,206	524.73%	0.00%
Deerbrook Ins Co	10,608	-104	-0.98%	0.00%
Pacific Specialty Ins Co	10,334	12,327	119.29%	0.00%
151 Companies in Report	1,067,603,729	605,361,477	56.70%	100%

**2010, WV, Licensed Companies**, private passenger auto liability and physical damage over \$10K in Premium

Company Name	Premiums Earned	Loss Incurred	<b>Direct Loss Ratio</b>	Market Share
State Farm Mut Auto Ins Co	272,710,162	173,190,553	63.51%	24.86%
Nationwide Mut Ins Co	180,741,684	91,060,793	50.38%	16.35%
Erie Ins Prop & Cas Co	113,181,200	66,480,575	58.74%	10.60%
Allstate Ins Co	41,534,571	20,929,009	50.39%	3.73%
Westfield Ins Co	32,542,785	19,194,639	58.98%	3.01%
Progressive Classic Ins Co	26,312,727	13,601,510	51.69%	2.47%
State Auto Prop & Cas Ins Co	24,074,105	12,098,770	50.26%	2.22%
Allstate Prop & Cas Ins Co	23,203,962	12,031,575	51.85%	2.24%
Safeco Ins Co Of Amer	22,601,138	12,518,206	55.39%	2.42%
Liberty Mut Fire Ins Co	21,151,511	11,357,994	53.70%	1.98%
Geico Gen Ins Co	20,206,980	11,582,393	57.32%	1.94%
Hartford Ins Co Of The Midwest	19,801,566	8,974,370	45.32%	1.70%
Nationwide Prop & Cas Ins Co	19,593,235	13,933,732	71.12%	1.77%
Geico Ind Co	19,067,925	11,390,455	59.74%	1.85%
State Farm Fire & Cas Co	17,256,319	11,912,358	69.03%	1.57%
Progressive Max Ins Co	16,201,162	8,273,880	51.07%	1.59%
Property & Cas Ins Co Of Hartford	15,660,182	9,338,217	59.63%	1.37%
Titan Ind Co	14,690,007	7,610,352	51.81%	1.28%
United Serv Automobile Assn	13,942,450	8,268,057	59.30%	1.28%
21st Century Pacific Ins Co	11,643,503	6,908,677	59.34%	1.01%
Encompass Ind Co	10,108,111	5,971,072	59.07%	0.78%
Government Employees Ins Co	9,862,128	5,012,415	50.82%	0.92%
American Natl Prop & Cas Co	8,983,018	6,171,242	68.70%	0.83%
Peak Prop & Cas Ins Corp	8,396,232	5,003,629	59.59%	0.78%
Sentinel Ins Co Ltd	8,382,636	4,982,550	59.44%	0.71%
USAA Cas Ins Co	7,600,430	5,484,197	72.16%	0.70%
Trumbull Ins Co	7,245,749	4,129,188	56.99%	0.74%
West Virginia Natl Auto Ins Co	7,219,369	3,909,981	54.16%	0.66%
21st Century Centennial Ins Co	7,070,714	4,397,402	62.19%	0.74%
Dairyland Ins Co	6,885,409	2,789,061	40.51%	0.57%
Metropolitan Drt Prop & Cas Ins Co	6,407,365	3,208,531	50.08%	0.60%
Allstate Ind Co	6,258,808	4,138,845	66.13%	0.61%
Motorists Mut Ins Co	6,135,467	3,341,717	54.47%	0.56%
Encompass Ins Co Of Amer	5,931,269	1,915,640	32.30%	0.49%
National Gen Assur Co	4,493,901	2,729,131	60.73%	0.41%
Nationwide Mut Fire Ins Co	4,271,938	2,036,024	47.66%	0.34%
Company Name	<b>Premiums Earned</b>	<b>Loss Incurred</b>	<b>Direct Loss Ratio</b>	Market Share

, WV, Licensed Companies, private passenger auto liability and physical damage over \$10K in Premium

Company Name	Premiums Earned	Loss Incurred	Direct Loss Ratio	Market Share
Metropolitan Prop & Cas Ins Co	4,124,120	2,500,112	60.62%	0.39%
Auto Club Prop Cas Ins Co	3,800,612	2,123,785	55.88%	0.38%
State Auto Natl Ins Co	3,796,475	1,885,444	49.66%	0.35%
Teachers Ins Co	3,661,124	1,198,491	32.74%	0.32%
Horace Mann Prop & Cas Ins Co	3,649,391	1,783,017	48.86%	0.33%
Horace Mann Ins Co	3,572,424	2,584,958	72.36%	0.37%
USAA Gen Ind Co	2,486,595	1,870,366	75.22%	0.24%
Farmers & Mechs Fire & Cas Ins	2,382,433	1,272,137	53.40%	0.26%
American Select Ins Co	1,850,859	1,274,933	68.88%	0.16%
Garrison Prop & Cas Ins Co	1,556,513	1,297,180	83.34%	0.17%
Peninsula Ins Co	1,426,891	1,042,183	73.04%	0.14%
Nationwide Assur Co	1,314,485	689,032	52.42%	0.11%
Amica Mut Ins Co	1,135,903	517,770	45.58%	0.10%
Foremost Ins Co Grand Rapids MI	1,126,669	424,675	37.69%	0.10%
American Bankers Ins Co Of FL	945,499	245,746	25.99%	0.09%
Liberty Ins Corp	769,257	407,550	52.98%	0.06%
Metropolitan Cas Ins Co	671,733	295,645	44.01%	0.06%
Encompass Home & Auto Ins Co	643,158	275,250	42.80%	0.07%
Victoria Fire & Cas Co	414,605	261,389	63.05%	0.03%
Economy Premier Assur Co	411,582	109,883	26.70%	0.04%
American Natl Gen Ins Co	387,524	214,202	55.27%	0.04%
First Liberty Ins Corp	382,360	214,128	56.00%	0.04%
Phoenix Ins Co	363,752	233,724	64.25%	0.03%
Philadelphia Ind Ins Co	361,761	211,849	58.56%	0.03%
Nationwide Ins Co Of Amer	333,554	235,739	70.67%	0.06%
California Cas Ind Exch	311,605	487,042	156.30%	0.03%
National Gen Ins Co	307,266	213,922	69.62%	0.03%
American Reliable Ins Co	284,778	164,502	57.77%	0.02%
Mico Ins Co	284,295	192,546	67.73%	0.03%
Celina Mut Ins Co	227,347	161,270	70.94%	0.02%
General Ins Co Of Amer	222,489	-15,620	-7.02%	0.02%
Response Worldwide Ins Co	164,965	56,561	34.29%	0.01%
Western United Ins Co	150,472	135,749	90.22%	0.02%
Essentia Ins Co	145,956	30,774	21.08%	0.01%
Vigilant Ins Co	132,381	11,271	8.51%	0.01%
Progressive Direct Ins Co	131,619	19,478	14.80%	0.00%
Rider Ins Co	128,078	215,981	168.63%	0.02%
American Modern Home Ins Co	126,221	3,263	2.59%	0.01%
Markel Amer Ins Co	125,840	113,395	90.11%	0.01%
Company Name	<b>Premiums Earned</b>	<b>Loss Incurred</b>	<b>Direct Loss Ratio</b>	Market Share

, WV, Licensed Companies, private passenger auto liability and physical damage over \$10K in Premium

Company Name	<b>Premiums Earned</b>	<b>Loss Incurred</b>	<b>Direct Loss Ratio</b>	<b>Market Share</b>
Travelers Ind Co	109,606	12,218	11.15%	0.01%
Merastar Ins Co	109,140	103,518	94.85%	0.01%
Progressive Paloverde Ins Co	104,339	34,042	32.63%	0.01%
Electric Ins Co	101,917	41,882	41.09%	0.01%
Travelers Ind Co Of Amer	89,284	60,503	67.76%	0.01%
Federal Ins Co	68,396	14,573	21.31%	0.01%
Sentry Ins A Mut Co	53,232	3,435	6.45%	0.00%
American Family Home Ins Co	46,659	41,722	89.42%	0.00%
American Modern Select Ins Co	45,772	3,273	7.15%	0.00%
Infinity Ins Co	43,061	27,373	63.57%	0.00%
Foremost Prop & Cas Ins Co	39,454	19,010	48.18%	0.01%
Foremost Signature Ins Co	39,221	28,946	73.80%	0.00%
National Union Fire Ins Co Of Pitts	35,656	5,658,635	15870.08%	0.00%
Chartis Prop Cas Co	34,873	-259,310	-743.58%	0.01%
NGM Ins Co	21,049	-494	-2.35%	0.00%
21st Century N Amer Ins Co	11,700	-13,166	-112.53%	0.01%
Pacific Specialty Ins Co	10,197	-281	-2.76%	0.00%
154 Companies in Report	1,086,694,101	625,718,690	57.58%	100%

2011, WV, Licensed Companies, private passenger auto liability and physical damage over \$10K in Premium

Company Name	Premiums Earned	Loss Incurred	Direct Loss Ratio	Market Share
State Farm Mut Auto Ins Co	274,114,029	180,477,409	65.84%	24.70%
Nationwide Mut Ins Co	171,482,456	82,087,303	47.87%	15.12%
Erie Ins Prop & Cas Co	119,470,978	74,012,008	61.95%	11.09%
Allstate Ins Co	38,998,890	20,186,565	51.76%	3.45%
Westfield Ins Co	32,676,435	18,111,996	55.43%	2.92%
Allstate Prop & Cas Ins Co	28,128,257	17,127,625	60.89%	2.65%
Geico Ind Co	26,162,640	16,293,573	62.28%	2.51%
Progressive Classic Ins Co	27,584,180	13,910,517	50.43%	2.46%
Geico Gen Ins Co	25,112,275	15,335,987	61.07%	2.37%
Safeco Ins Co Of Amer	22,463,731	11,217,613	49.94%	2.16%
State Auto Prop & Cas Ins Co	23,665,432	13,385,891	56.56%	2.09%
Liberty Mut Fire Ins Co	21,815,093	10,211,290	46.81%	1.97%
Progressive Max Ins Co	19,243,229	9,171,902	47.66%	1.77%
State Farm Fire & Cas Co	17,145,999	10,139,373	59.14%	1.55%
Hartford Ins Co Of The Midwest	17,545,942	6,664,029	37.98%	1.48%
Nationwide Prop & Cas Ins Co	17,492,870	10,953,927	62.62%	1.46%
United Serv Automobile Assn	14,474,785	9,278,012	64.10%	1.31%
Property & Cas Ins Co Of Hartford	14,264,923	8,061,013	56.51%	1.21%
21st Century Centennial Ins Co	11,504,303	7,617,500	66.21%	1.13%
Titan Ind Co	12,429,820	5,924,249	47.66%	1.09%
Government Employees Ins Co	10,573,012	5,781,076	54.68%	0.96%
Trumbull Ins Co	8,816,792	4,716,700	53.50%	0.87%
21st Century Pacific Ins Co	9,862,828	5,750,226	58.30%	0.86%
Peak Prop & Cas Ins Corp	9,057,144	6,578,223	72.63%	0.82%
American Natl Prop & Cas Co	9,234,330	5,177,096	56.06%	0.81%
USAA Cas Ins Co	8,038,729	4,737,853	58.94%	0.73%
Allstate Ind Co	7,085,854	4,317,410	60.93%	0.63%
National Gen Assur Co	6,132,927	4,085,907	66.62%	0.63%
West Virginia Natl Auto Ins Co	7,003,172	3,516,973	50.22%	0.63%
Metropolitan Drt Prop & Cas Ins Co	6,753,005	3,568,483	52.84%	0.61%
Encompass Ind Co	7,400,382	3,547,451	47.94%	0.57%
Farmers & Mechanics Fire & Cas Ins I	5,333,638	2,794,620	52.40%	0.53%
Motorists Mut Ins Co	5,985,670	3,119,282	52.11%	0.53%
Auto Club Prop Cas Ins Co	5,310,724	2,882,614	54.28%	0.52%
Horace Mann Ins Co	5,238,196	4,004,598	76.45%	0.51%
Metropolitan Prop & Cas Ins Co	4,673,051	2,254,615	48.25%	0.43%
Company Name	<b>Premiums Earned</b>	Loss Incurred	<b>Direct Loss Ratio</b>	Market Share

2011, WV, Licensed Companies, private passenger auto liability and physical damage

### over \$10K in Premium

Company Name	<b>Premiums Earned</b>	<b>Loss Incurred</b>	<b>Direct Loss Ratio</b>	<b>Market Share</b>
Sentinel Ins Co Ltd	5,534,651	3,710,383	67.04%	0.42%
Encompass Ins Co Of Amer	4,973,482	2,351,668	47.28%	0.40%
Dairyland Ins Co	4,635,250	496,194	10.70%	0.38%
Nationwide Ins Co Of Amer	2,393,172	1,551,381	64.83%	0.37%
Garrison Prop & Cas Ins Co	3,158,759	2,953,589	93.50%	0.33%
USAA Gen Ind Co	3,295,681	3,037,050	92.15%	0.32%
Horace Mann Prop & Cas Ins Co	3,365,096	1,763,944	52.42%	0.29%
Teachers Ins Co	2,987,956	1,591,860	53.28%	0.25%
Nationwide Mut Fire Ins Co	2,493,365	1,235,806	49.56%	0.20%
National Union Fire Ins Co Of Pitts	2,457,073	-4,596,569	-187.08%	0.18%
Peninsula Ins Co	1,743,702	1,691,685	97.02%	0.15%
Hallmark Natl Ins Co	2,128,842	1,107,200	52.01%	0.13%
Hartford Accident & Ind Co	852,721	485,472	56.93%	0.12%
American Select Ins Co	1,455,564	561,053	38.55%	0.12%
Encompass Home & Auto Ins Co	912,544	286,236	31.37%	0.11%
Amica Mut Ins Co	1,113,181	282,468	25.37%	0.10%
Foremost Ins Co Grand Rapids MI	969,956	483,402	49.84%	0.08%
American Bankers Ins Co Of FL	892,857	244,386	27.37%	0.08%
Nationwide Assur Co	930,524	324,450	34.87%	0.08%
Western United Ins Co	753,715	456,033	60.50%	0.07%
Metropolitan Cas Ins Co	604,905	142,091	23.49%	0.05%
American Natl Gen Ins Co	564,340	304,947	54.04%	0.05%
Twin City Fire Ins Co	180,247	176,319	97.82%	0.05%
Liberty Ins Corp	601,500	76,874	12.78%	0.05%
Rider Ins Co	391,133	450,558	115.19%	0.04%
First Liberty Ins Corp	435,626	178,204	40.91%	0.04%
Philadelphia Ind Ins Co	402,488	107,460	26.70%	0.04%
Victoria Fire & Cas Co	336,511	158,112	46.99%	0.04%
Economy Premier Assur Co	339,201	144,538	42.61%	0.03%
Phoenix Ins Co	308,322	125,232	40.62%	0.03%
California Cas Ind Exch	306,603	176,009	57.41%	0.03%
General Ins Co Of Amer	228,024	139,157	61.03%	0.02%
Mico Ins Co	238,152	190,513	80.00%	0.02%
National Gen Ins Co	215,811	-52,953	-24.54%	0.02%
Essentia Ins Co	166,612	54,363	32.63%	0.02%
Celina Mut Ins Co	209,060	67,167	32.13%	0.02%
Company Name	<b>Premiums Earned</b>	Loss Incurred	<b>Direct Loss Ratio</b>	Market Share

2011, WV, Licensed Companies, private passenger auto liability and physical damage

over	\$10	JK in	Prem	nium
------	------	-------	------	------

<b>Company Name</b>	<b>Premiums Earned</b>	<b>Loss Incurred</b>	<b>Direct Loss Ratio</b>	<b>Market Share</b>
Hartford Cas Ins Co	79,881	103,330	129.35%	0.01%
American Modern Home Ins Co	140,121	663	0.47%	0.01%
Response Worldwide Ins Co	130,079	134,581	103.46%	0.01%
Vigilant Ins Co	123,919	43,609	35.19%	0.01%
Federal Ins Co	83,424	-1,727	-2.07%	0.01%
Travelers Ind Co	102,153	22,688	22.21%	0.01%
Progressive Paloverde Ins Co	99,993	37,775	37.78%	0.01%
Chartis Prop Cas Co	76,455	68,543	89.65%	0.01%
Travelers Ind Co Of Amer	88,355	24,681	27.93%	0.01%
Markel Amer Ins Co	92,040	16,278	17.69%	0.01%
Merastar Ins Co	87,194	-5,991	-6.87%	0.01%
Foremost Prop & Cas Ins Co	62,990	181,325	287.86%	0.01%
American Reliable Ins Co	177,044	75,733	42.78%	0.01%
Electric Ins Co	78,467	11,381	14.50%	0.01%
American Modern Select Ins Co	39,984	9,316	23.30%	0.00%
Infinity Ins Co	35,031	1,945	5.55%	0.00%
Companion Prop & Cas Ins Co	19,336	11,418	59.05%	0.00%
Foremost Signature Ins Co	36,746	8,124	22.11%	0.00%
Autoone Ins Co	15,681	22	0.14%	0.00%
NGM Ins Co	19,047	627	3.29%	0.00%
147 Companies in Report	1,106,468,917	630,658,377	57.00%	100%

**2012, WV, Licensed Companies**, private passenger auto liability and physical damage over \$10K in Premium

	over \$10K in			
Company Name	<b>Premiums Earned</b>		<b>Direct Loss Ratio</b>	Market Share
State Farm Mut Auto Ins Co	278,966,484	171,340,828	61.42%	27.07%
Nationwide Mut Ins Co	158,311,590	64,611,772	40.81%	14.91%
Erie Ins Prop & Cas Co	127,764,330	84,151,725	65.86%	12.76%
Allstate Ins Co	36,654,172	21,713,589	59.24%	3.50%
Allstate Prop & Cas Ins Co	33,916,797	16,444,056	48.48%	3.42%
Westfield Ins Co	31,925,205	15,247,314	47.76%	3.03%
Progressive Classic Ins Co	27,020,692	14,635,243	54.16%	2.62%
Safeco Ins Co Of Amer	23,688,424	10,649,894	44.96%	2.43%
State Auto Prop & Cas Ins Co	22,236,185	12,242,459	55.06%	2.10%
Progressive Max Ins Co	21,413,118	11,112,291	51.89%	2.17%
Liberty Mut Fire Ins Co	20,590,651	9,044,344	43.92%	1.83%
State Farm Fire & Cas Co	17,610,088	9,000,548	51.11%	1.70%
Hartford Ins Co Of The Midwest	15,618,478	7,084,967	45.36%	1.43%
United Serv Automobile Assn	15,146,329	9,400,762	62.07%	1.48%
Nationwide Ins Co Of Amer	13,202,187	8,497,245	64.36%	1.56%
Property & Cas Ins Co Of Hartford	12,736,782	6,447,896	50.62%	1.16%
Titan Ind Co	12,065,723	5,565,595	46.13%	1.11%
Nationwide Prop & Cas Ins Co	10,742,539	5,954,109	55.43%	0.90%
Trumbull Ins Co	10,392,435	6,031,676	58.04%	1.06%
National Gen Assur Co	9,572,481	6,460,489	67.49%	0.99%
American Natl Prop & Cas Co	8,933,700	5,358,772	59.98%	0.86%
USAA Cas Ins Co	8,527,852	5,281,103	61.93%	0.83%
Peak Prop & Cas Ins Corp	8,352,013	5,390,483	64.54%	0.76%
Auto Club Prop Cas Ins Co	6,917,479	3,642,960	52.66%	0.70%
West Virginia Natl Auto Ins Co	6,824,626	3,961,618	58.05%	0.66%
Metropolitan Drt Prop & Cas Ins	6,819,677	3,763,182	55.18%	0.69%
Allstate Ind Co	6,793,122	3,641,069	53.60%	0.65%
Farmers & Mechanics Fire & Cas	6,599,207	4,435,919	67.22%	0.68%
Horace Mann Ins Co	6,589,453	4,768,892	72.37%	0.67%
Motorists Mut Ins Co	5,791,172	2,908,234	50.22%	0.59%
Encompass Ind Co	5,446,682	2,413,647	44.31%	0.44%
USAA Gen Ind Co	4,753,239	3,260,917	68.60%	0.51%
Metropolitan Prop & Cas Ins Co	4,695,901	2,218,292	47.24%	0.46%
Garrison Prop & Cas Ins Co	4,440,098	3,716,918	83.71%	0.43%
Encompass Ins Co Of Amer	3,942,384	1,081,429	27.43%	0.34%
Dairyland Ins Co	3,508,874	2,130,383	60.71%	0.32%
Sentinel Ins Co Ltd	3,060,998	1,994,387	65.15%	0.25%
<b>Company Name</b>		Loss Incurred	<b>Direct Loss Ratio</b>	<b>Market Share</b>

2012, WV, Licensed Companies, private passenger auto liability and physical damage

over \$1	I ()K	1n	Pret	millim

Company Name	Premiums Earned		Direct Loss Ratio	Market Share
Horace Mann Prop & Cas Ins	2,872,174	937,928	32.66%	0.27%
Teachers Ins Co	2,276,817	728,183	31.98%	0.21%
Hartford Accident & Ind Co	2,087,553	1,756,466	84.14%	0.23%
Peninsula Ins Co	1,513,990	1,123,019	74.18%	0.14%
Nationwide Mut Fire Ins Co	1,510,442	319,504	21.15%	0.13%
Encompass Home & Auto Ins Co	1,479,535	515,355	34.83%	0.17%
American Select Ins Co	1,199,577	683,072	56.94%	0.11%
Amica Mut Ins Co	1,143,142	529,618	46.33%	0.11%
LM Gen Ins Co	1,112,972	409,338	36.78%	0.26%
Twin City Fire Ins Co	1,091,733	1,024,087	93.80%	0.15%
Victoria Fire & Cas Co	991,276	695,412	70.15%	0.14%
Hallmark Natl Ins Co	929,346	493,537	53.11%	0.08%
Foremost Ins Co Grand Rapids MI	926,267	537,956	58.08%	0.09%
American Bankers Ins Co of FL	898,683	311,292	34.64%	0.08%
Western United Ins Co	803,974	388,574	48.33%	0.08%
Rider Ins Co	683,076	1,269,763	185.89%	0.08%
Nationwide Assur Co	643,803	228,321	35.46%	0.06%
American Natl Gen Ins Co	630,355	363,139	57.61%	0.06%
Metropolitan Cas Ins Co	542,719	84,747	15.62%	0.05%
Liberty Ins Corp	450,406	158,576	35.21%	0.04%
First Liberty Ins Corp	438,843	294,459	67.10%	0.04%
Philadelphia Ind Ins Co	409,005	201,509	49.27%	0.04%
Hartford Cas Ins Co	343,575	221,534	64.48%	0.04%
California Cas Ind Exch	308,134	355,426	115.35%	0.03%
Economy Premier Assur Co	286,891	141,567	49.35%	0.03%
Phoenix Ins Co	269,944	248,213	91.95%	0.02%
General Ins Co Of Amer	240,567	151,546	63.00%	0.02%
Essentia Ins Co	194,249	23,360	12.03%	0.02%
Celina Mut Ins Co	182,615	163,570	89.57%	0.02%
National Gen Ins Co	174,569	73,815	42.28%	0.02%
American Modern Home Ins	155,333	16,021	10.31%	0.02%
LM Ins Corp	146,648	97,259	66.32%	0.03%
Vigilant Ins Co	116,962	8,698	7.44%	0.01%
Federal Ins Co	114,872	16,265	14.16%	0.01%
Chartis Prop Cas Co	102,864	106,437	103.47%	0.01%
<b>Company Name</b>	<b>Premiums Earned</b>	<b>Loss Incurred</b>	<b>Direct Loss Ratio</b>	Market Share

2012, WV, Licensed Companies, private passenger auto liability and physical damage									
over \$10K in Premium									
Company Name	<b>Premiums Earned</b>	<b>Loss Incurred</b>	<b>Direct Loss Ratio</b>	<b>Market Share</b>					
Travelers Ind Co	86,347	44,052	51.02%	0.01%					
Progressive Paloverde Ins Co	85,399	163,346	191.27%	0.01%					
Mico Ins Co	77,638	124,690	160.60%	0.01%					
Foremost Prop & Cas Ins Co	71,793	-14,108	-19.65%	0.01%					
Markel Amer Ins Co	69,326	11,967	17.26%	0.01%					
Travelers Ind Co Of Amer	65,170	-136	-0.21%	0.01%					
Electric Ins Co	58,237	16,873	28.97%	0.01%					
American Reliable Ins Co	36,315	23,292	64.14%	0.00%					
Infinity Ins Co	35,664	19,218	53.89%	0.00%					
American Modern Select Ins Co	33,997	6,109	17.97%	0.00%					
National Union Fire Ins Co of Pitts	23,754	-24,337	-102.45%	0.00%					
NGM Ins Co	17,255	1,406	8.15%	0.00%					
Ironshore Ind Inc	15,777	54	0.34%	0.00%					
125 Companies in Report	1,029,567,773	571,061,364	55.47%	100%					

# 2013, WV, Licensed Companies, private passenger auto liability and physical damage

### over \$10K in Premium

Company Name	<b>Premiums Earned</b>	<b>Loss Incurred</b>	Loss Ratio	<b>Market Share</b>
State Farm Mut Auto Ins Co	283,715,038	115,989,258	40.88%	24.81%
Erie Ins Prop & Cas Co	137,281,951	81,451,593	59.33%	12.42%
Nationwide Mut Ins Co	142,617,432	57,366,494	40.22%	12.03%
Allstate Prop & Cas Ins Co	38,883,771	20,807,201	53.51%	3.48%
Geico Ind Co	36,681,963	22,055,703	60.13%	3.26%
Geico Gen Ins Co	34,024,960	21,242,172	62.43%	3.04%
Allstate Ins Co	34,079,452	14,353,901	42.12%	2.90%
Westfield Ins Co	30,872,084	14,465,308	46.86%	2.60%
Safeco Ins Co Of Amer	27,103,457	13,660,792	50.40%	2.49%
Progressive Max Ins Co	26,602,556	15,159,384	56.98%	2.41%
Progressive Classic Ins Co	27,345,025	13,522,471	49.45%	2.35%
Nationwide Ins Co Of Amer	23,238,205	14,335,861	61.69%	2.21%
State Auto Prop & Cas Ins Co	20,676,336	10,280,656	49.72%	1.74%
State Farm Fire & Cas Co	17,505,881	9,256,809	52.88%	1.53%
United Serv Automobile Assn	15,809,229	9,153,581	57.90%	1.39%
Liberty Mut Fire Ins Co	17,156,926	9,351,302	54.50%	1.34%
21st Century Centennial Ins Co	15,422,924	7,587,531	49.20%	1.31%
Hartford Ins Co Of The Midwest	14,175,063	6,332,296	44.67%	1.17%
Trumbull Ins Co	11,748,447	7,474,874	63.62%	1.07%
Government Employees Ins Co	11,955,892	6,758,101	56.53%	1.05%
Titan Ind Co	11,231,527	5,657,080	50.37%	0.98%
National Gen Assur Co	10,827,401	6,525,223	60.27%	0.95%
Property & Cas Ins Co Of Hartford	11,433,010	6,339,491	55.45%	0.94%
USAA Cas Ins Co	9,044,786	5,514,338	60.97%	0.80%
American Natl Prop & Cas Co	8,711,730	5,015,090	57.57%	0.77%
Auto Club Prop Cas Ins Co	8,435,645	4,353,393	51.61%	0.76%
USAA Gen Ind Co	7,266,051	5,861,621	80.67%	0.69%
Horace Mann Ins Co	7,514,472	4,856,022	64.62%	0.67%
West Virginia Natl Auto Ins Co	7,032,541	3,588,175	51.02%	0.61%
21st Century Pacific Ins Co	7,425,360	2,863,602	38.57%	0.61%
Metropolitan Drt Prop & Cas Ins Co	6,863,191	3,056,365	44.53%	0.61%
Peak Prop & Cas Ins Corp	6,696,280	3,985,980	59.53%	0.55%
Allstate Ind Co	6,323,254	2,595,864	41.05%	0.54%
Motorists Mut Ins Co	5,902,394	2,666,749	45.18%	0.53%
LM Gen Ins Co	4,304,888	2,291,007	53.22%	0.51%
Nationwide Prop & Cas Ins Co	6,400,042	3,147,804	49.18%	0.49%
Metropolitan Prop & Cas Ins Co	4,557,425	2,072,520	45.48%	0.40%
Garrison Prop & Cas Ins Co	4,236,109	2,492,155	58.83%	0.37%
Company Name	<b>Premiums Earned</b>	<b>Loss Incurred</b>	<b>Loss Ratio</b>	Market Share

2013, WV, Licensed Companies, private passenger auto liability and physical damage

	A 1 OTT		D .	
over	SIOK	1n	Premium	1
OVCI	$\omega$ $\omega$	111	I ICHHUI	L

Company Name	<b>Premiums Earned</b>	Loss Incurred	Loss Ratio	Market Share
Encompass Ind Co	4,051,628	2,106,176	51.98%	0.31%
Farmers & Mechanics Fire & Cas Ins I	3,334,719	1,900,105	56.98%	0.31%
Encompass Ins Co Of Amer	3,143,672	1,122,423	35.70%	0.25%
Dairyland Ins Co	2,782,630	1,669,286	59.99%	0.23%
Hartford Accident & Ind Co	2,431,202	1,433,526	58.96%	0.21%
Horace Mann Prop & Cas Ins Co	2,485,161	867,331	34.90%	0.21%
Twin City Fire Ins Co	1,772,926	1,086,448	61.28%	0.18%
Encompass Home & Auto Ins Co	1,858,919	798,791	42.97%	0.17%
Victoria Fire & Cas Co	1,839,182	1,116,295	60.70%	0.16%
Teachers Ins Co	1,828,452	504,642	27.60%	0.15%
American Select Ins Co	1,179,703	725,649	61.51%	0.15%
Sentinel Ins Co Ltd	1,611,803	-97,089	-6.02%	0.12%
Amica Mut Ins Co	1,150,783	487,038	42.32%	0.10%
Peninsula Ins Co	1,157,597	717,322	61.97%	0.09%
Rider Ins Co	933,281	858,637	92.00%	0.09%
Foremost Ins Co Grand Rapids MI	954,828	385,652	40.39%	0.08%
Western United Ins Co	859,646	693,102	80.63%	0.08%
Nationwide Mut Fire Ins Co	983,964	357,138	36.30%	0.08%
American Bankers Ins Co Of FL	854,153	287,744	33.69%	0.07%
LM Ins Corp	421,974	184,362	43.69%	0.05%
Metropolitan Cas Ins Co	510,493	453,458	88.83%	0.04%
Philadelphia Ind Ins Co	434,100	203,948	46.98%	0.04%
American Natl Gen Ins Co	480,765	260,105	54.10%	0.04%
Nationwide Assur Co	456,334	272,394	59.69%	0.04%
Hartford Cas Ins Co	390,370	274,001	70.19%	0.03%
California Cas Ind Exch	315,121	81,079	25.73%	0.03%
First Liberty Ins Corp	343,502	92,611	26.96%	0.03%
General Ins Co Of Amer	268,602	351,326	130.80%	0.02%
Hallmark Natl Ins Co	442,577	188,044	42.49%	0.02%
Liberty Ins Corp	318,804	154,232	48.38%	0.02%
Economy Premier Assur Co	233,865	132,807	56.79%	0.02%
Essentia Ins Co	107,858	63,539	58.91%	0.02%
Phoenix Ins Co	216,296	285,109	131.81%	0.02%
Celina Mut Ins Co	188,430	68,965	36.60%	0.02%
American Modern Home Ins Co	176,407	56,962	32.29%	0.02%
Permanent Gen Assur Corp	93,146	71,221	76.46%	0.02%
Vigilant Ins Co	146,556	7,935	5.41%	0.01%
National Gen Ins Co	154,611	61,496	39.77%	0.01%
Esurance Prop & Cas Ins Co	20,271	29,979	147.89%	0.01%
AIG Prop Cas Co	130,399	-3,477	-2.67%	0.01%
Federal Ins Co	109,942	53,623	48.77%	0.01%
Company Name	<b>Premiums Earned</b>	Loss Incurred	<b>Loss Ratio</b>	Market Share

2013, WV, Licensed Companies, private passenger auto liability and physical damage

over \$10K in Premium							
<b>Company Name</b>	<b>Premiums Earned</b>	<b>Loss Incurred</b>	Loss Ratio	<b>Market Share</b>			
Merastar Ins Co	96,774	38,661	39.95%	0.01%			
Foremost Prop & Cas Ins Co	74,509	19,990	26.83%	0.01%			
Travelers Ind Co	74,073	27,123	36.62%	0.01%			
Progressive Paloverde Ins Co	65,527	-2,095	-3.20%	0.01%			
Travelers Ind Co Of Amer	56,300	7,207	12.80%	0.00%			
Markel Amer Ins Co	57,511	7,744	13.47%	0.00%			
Electric Ins Co	50,578	5,608	11.09%	0.00%			
Infinity Ins Co	35,591	2,254	6.33%	0.00%			
RLI Ins Co	12,641	4,593	36.33%	0.00%			
American Modern Select Ins Co	27,919	3,832	13.73%	0.00%			
Ironshore Ind Inc	19,668	180	0.92%	0.00%			
Mico Ins Co	30,512	-9,111	-29.86%	0.00%			
Privilege Underwriters Recp Exch	9,938	28	0.28%	0.00%			
American Reliable Ins Co	23,655	220	0.93%	0.00%			
NGM Ins Co	15,817	3,658	23.13%	0.00%			
Great Northern Ins Co	11,210	5,141	45.86%	0.00%			
National Liab & Fire Ins Co	14,943	13,887	92.93%	0.00%			

1,142,446,527

564,911,187

49.45%

100%

136 Companies in Report

#### **Section III—Discussion**

From any of the preceding tables, and as was noted in the **Discussion** portion of **Section I**, you may observe that a very small number of companies write a significant portion of the personal auto insurance market in West Virginia. In examining historical West Virginia data obtained from the *NAIC* you can observe that while this remains true today, it is somewhat less prevalent than it was in the recent past.

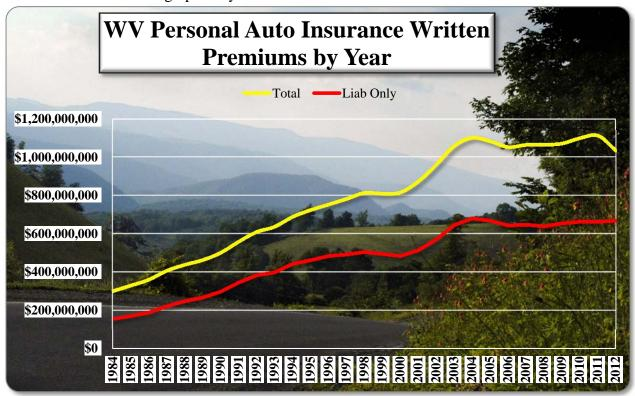
	Number of Firms totaling 80% of WV Market Share
2000	13
2001	13
2002	13
2003	14
2004	15
2005	16
2006	16
2007	16
2008	17
2009	16
2010	16
2011	16
2012	14
2013	16

A more thorough analysis of historical West Virginia personal auto premium volumes reveals shifts within the middle to upper ranges of our market over more recent years:

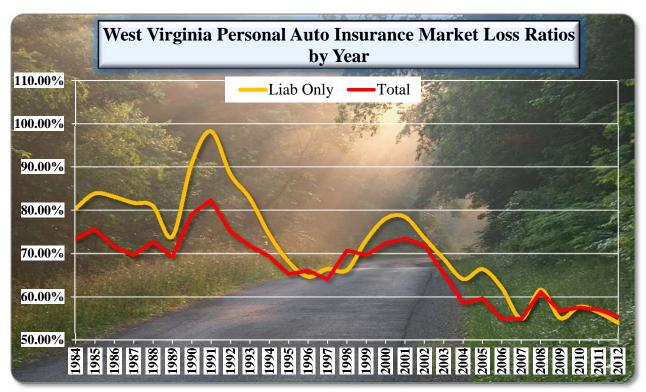
	Number of Companies having written premium volumes of:										
_	25K	\$50K	\$100K	\$250K	\$500K	\$1M	<b>\$2M</b>	\$5M	<b>\$10M</b>	\$50M	\$100M
2000	103	93	83	70	58	49	40	22	13	4	2
2001	95	92	86	72	60	51	38	27	15	4	2
2002	90	85	79	67	59	51	40	28	15	4	2
2003	91	87	80	71	59	55	42	32	17	4	3
2004	91	87	80	71	59	55	42	32	17	4	3
2005	85	81	79	69	62	56	44	34	22	4	3
2006	88	84	81	68	62	53	43	32	21	4	3
2007	87	82	79	67	58	51	43	33	21	3	3
2008	89	86	82	70	62	55	46	33	21	3	3
2009	88	85	81	69	57	50	44	33	20	3	3
2010	88	84	79	65	55	50	44	34	21	3	3
2011	89	86	78	67	60	52	45	35	21	3	3
2012	82	79	72	64	56	48	41	31	19	3	3
2013	89	85	79	65	58	53	46	36	23	3	3

While this table may be somewhat indicative of some smaller firms exiting our marketplace, as well as partially representative of the overall premium volume increases observed as having occurred over this same time period, the significant market shifts occurring in the \$2 million through \$10 million premium ranges over this period appear to be reflective of increased competition in our market.

.The aggregate changes in auto insurance premiums written in West Virginia occurring over the time period referenced above demonstrated graphically:



While the increase in auto insurance premiums from 2000 to 2004 was somewhat dramatic, premium volume has shown to have leveled out since that time. Further, as our premium volume has currently stabilized, loss experience has likewise further improved and should generally impact future auto insurance premiums in West Virginia favorably as future rates are based upon past loss experience.



#### **Summary**

This guidebook provides a comparison of basic auto insurance rates for West Virginians. It has emphasized that a significant variation in auto rates can be observed from company to company even for substantially similar risks. While the inter-State portion of the survey does indicate that the average auto insurance premiums in West Virginia are currently somewhat higher than those of our surrounding States, many equitable factors are contributing to the reasonability of the current auto insurance rates being used in West Virginia, not the least of which is our relative historical loss experience. Other considerations will also function as factors in establishing State specific auto insurance rates such as having a tort system as opposed to a no-fault system, differences in exposures such as the number of rural road miles versus urban road miles driven, the costs for auto repair completed in our State, the number of insurance companies competing within the marketplace, etc.

It is helpful to be reminded how we can keep auto insurance rates from increasing: drive carefully. This includes always wearing seatbelts, avoiding distractions while driving like talking on cell phones and texting, obeying the rules of the road and properly maintaining your vehicles. Although accidents and auto damage can never be completely eliminated, prudent steps will help to mitigate future increases in auto insurance rates.

#### **Glossary of Auto Insurance Terms**

**Accident**: An unplanned event, unexpected and undersigned, which occurs suddenly and at a definite place.

**Action**: A lawsuit involving the right of one party to recover from another person in a court of law.

**Additional Insured:** A person other than the named insured who is protected under the terms of the contract. Usually, additional insureds are added by endorsement or referred to in the wording of the definition of "insured" in the policy itself.

**Adjuster:** A representative of the insurer who seeks to determine the extent of the firm's liability for loss when a claim is submitted.

**Admitted company:** A company licensed or authorized to sell insurance to the general public. In the United States, admitted companies are licensed on a state-by-state basis and differentiated from surplus lines insurers, which are authorized to sell insurance in a state on a non-admitted basis.

**Aftermarket Parts:** Auto crash parts produced by firms other than the manufacturer of the car. Usually, aftermarket parts are cheaper than the identical part from the automobile manufacturer. In an effort to keep costs (and thus, premiums) down, insurers often repair damaged cars with such parts.

**Agency**: An insurance sales office which is directed by a general agent, manager, independent agent, or company manager. When one person acts on behalf of another person, an agency is created with the first person being the agent and the second person being the principal.

**Agent:** individual who sells and services insurance policies in either of two classifications:

**Independent agent:** represents at least two insurance companies and (at least in theory) services clients by searching the market for the most advantageous price for the most coverage.

**Direct or career agent**: represents only one company and sells only its policies.

**Allocated Loss Adjustment Expenses (ALAE):** Loss adjustment expenses that are assignable or allocable to specific claims. Fees paid to outside attorneys, experts, and investigators used to defend claims are examples of ALAE.

**Application:** A form on which the prospective insured states facts requested by the insurer on the basis of which, together with information from other sources, the insurer decides whether to accept the risk, modify the coverage offered, or decline the risk.

**Assigned Risk Plan:** A method of providing insurance required by state insurance codes for those risks that are unacceptable in the normal insurance market.

**Automobile Liability Insurance**: Coverage if an insured is legally liable for bodily injury or property damage caused by an automobile.

**Bodily Injury:** (BI) Any physical injury to a person. The purpose of liability insurance is to cover bodily injury to a third party resulting from the negligent or unintentional acts of an insured.

**Cancellation:** The termination of insurance coverage during the policy period. Flat cancellation is the cancellation of a policy as of its effective date, without any premium charge.

**Carrier:** An insurance or reinsurance company that insures or "carries" the insurance or reinsurance.

Casualty: Liability or loss resulting from an accident.

**Casualty Insurance:** Insurance that is primarily concerned with the losses caused by injuries to persons, and legal liability imposed on the insured for such injury or for damage to property of others.

Causes of Loss: The perils that can bring about or trigger loss or damage. Can be direct (the action immediately precedes the loss) or indirect (part of an uninterrupted chain of events leading to the loss).

**Certificate of Insurance:** A document providing evidence that certain general types of insurance coverages and limits have been purchased by the party required to furnish the certificate.

**Claim**: A demand made by the insured, or the insured's beneficiary, for payment of the benefits as provided by the policy.

**Claimant:** The first or third party. That is any person who asserts right of recovery.

**Classification:** The system of establishing classes for rating purposes.

**Clause:** A section of a policy, contract, or of an endorsement attached to it, dealing with a particular subject in the contract, e.g., the "insuring clause" or the "coinsurance clause."

**Collision Insurance:** A form of automobile insurance that provides for reimbursement for loss to a covered automobile due to its colliding with another vehicle or object or the overturn of the automobile. This covers only damage to the automobile itself as "auto" is defined in the policy.

**Combined Ratio:** The sum of two ratios, one calculated by dividing incurred losses plus loss adjustment expense (LAE) by earned premiums (the calendar year loss ratio), and the other calculated by dividing all other expenses by either written or earned premiums (i.e., trade basis or statutory basis expense ratio). Used in both insurance and reinsurance, a combined ratio below 100 percent is indicative of an underwriting profit.

**Commissioner:** The title of the head of most state insurance departments.

**Common Policy Conditions:** The part of the insurance policy typically relating to cancellation, changes in coverage, audits, inspections, premiums, and assignment of the policy.

**Comparative Negligence:** The rule used in negligence cases in some states that provides for computing both the plaintiff's and the defendant's negligence, with the plaintiff's damages being reduced by a percentage representing the degree of his or her contributing fault. If the plaintiff's negligence is found to be greater than the defendant's, the plaintiff will receive nothing.

**Comprehensive:** Coverage under an automobile physical damage policy insuring against loss or damage resulting from any cause, except those specifically precluded. It covers losses such as fire, theft, windstorm, flood, and vandalism, but not loss by collision or upset.

**Contract:** An agreement between two or more parties exhibiting the following necessary characteristics: mutual assent, competent parties, a valid consideration, and legal subject matter. Insurance policies are a form of contract.

**Contributory Negligence:** Negligence of a plaintiff constituting a partial cause or aggravation of his or her injury. This doctrine bars relief to the plaintiff in a lawsuit if the plaintiff's own negligence contributed to the damage. Contributory negligence has been superseded in many states by other methods of apportioning liability.

**Coverage**: The scope of protection provided under an insurance policy. In property insurance, coverage lists perils insured against, properties covered, locations covered, individuals insured, and the limits of indemnification.

**Coverage Form:** One of the primary standardized insurance forms used to construct an insurance contract, the coverage form generally contains the insuring agreement, coverage conditions, exclusions, and policy definitions.

**Declarations:** The front page (or pages) of a policy that specifies the named insured, address, policy period, location of premises, policy limits, and other key information that varies from insured to insured.

**Declination:** The Company refuses to accept the request for insurance coverage.

**Deductible:** The amount of the loss which the insured is responsible to pay before benefits from the insurance company are payable. You may choose a higher deductible to lower your premium.

**Defendant:** In a civil trial, the party against whom the suit has been brought.

**Depreciation:** A decrease in value due to age, wear and tear, etc.

**Diminution in value:** A measure of the perceptual and/or actual lost market value for automobiles involved in major accidents, even if the automobile or vehicle is repaired properly. This lost value is particularly relevant for newer and higher-value vehicles.

**Direct Premiums Written**: The aggregate amount of recorded originated premiums, other than reinsurance, written during the year, whether collected or not, at the close of the year, plus retrospective audit premium collections, after deducting all return premiums.

**Direct Writer:** An insurer whose distribution mechanism is the direct selling system.

**Dividend**: The return of part of the policy's premium for a policy issued on a participating basis by a mutual insurer.

**Domestic Insurer:** An insurer admitted by and formed under the laws under the state in which insurance is written.

**Earned Premiums:** The portion of the total premium amount corresponding to the coverage provided during a given time period.

**Effective Date:** The date on which an insurance binder or policy goes into effect and from which time protection is provided.

**Endorsement:** Amendment to the policy used to add or delete coverage.

**Exclusion:** Certain causes and conditions, listed in the policy, which are not covered.

**Exemplary Damages:** Damages in excess of that amount needed to compensate for the plaintiff's injury, awarded to punish the defendant for malicious or wanton conduct.

**Financial Responsibility Law:** A statutory provision requiring owners of automobiles to provide evidence of their ability to pay damages arising out of the ownership, maintenance, or use of an automobile.

**First-Party Insurance:** Insurance applying to the insured's own property or person.

**Foreign Insurer:** From the U.S. perspective, an insurer domiciled in the United States but outside the state in which the insurance is to be written. In effect, it is a domestic insurer doing business outside of the state in which it is domiciled.

**Form:** A document prepared in a prescribed arrangement of words and layout. A rider, policy, endorsement, or application—all of these are forms.

**Fraud:** Deception or artifice used to cheat or intentionally mislead. This is closely related to misrepresentation and concealment. Proof of fraudulent acts by an insured in procuring insurance may lead to a denial of coverage and voiding of the policy by the insurer.

**Frequency:** The likelihood that a loss will occur. Expressed as low frequency (meaning the loss event is possible but the event has rarely happened in the past and is not likely to occur in the future), moderate frequency (meaning the loss event has happened once in a while and can be expected to occur sometime in the future), or high frequency (meaning the loss event happens regularly and can be expected to occur regularly in the future).

**Full Coverage:** Any form of insurance that provides for payment in full (e.g., without a deductible or coinsurance limitation) of all losses caused by the perils insured against.

**Graduated Drivers Licenses:** Licenses issued to young drivers that allow them to improve their driving skills over time. Often such licenses place restrictions on the number of people a new driver may have in the car at one time. Another restriction often imposed is that young people with these licenses may not drive between a certain time (typically midnight) and sunrise.

Hazard: circumstance that increases the likelihood or probable severity of a loss.

**Incurred But Not Reported (IBNR) Losses:** An estimate of the amount of an insurer's (or self-insurer's) liability for claim-generating events that have taken place but have not yet been reported to the insurer or self-insurer. The sum of IBNR losses plus incurred losses provides an estimate of the insurer's eventual liabilities for losses during a given period.

**Incurred Claims:** The total number of claims associated with insured events/situations occurring during a given time period.

**Incurred Losses:** The total dollar amount of losses associated with insured events/situations occurring during a given time period. A portion of incurred claims and losses represent insurers' estimates of the final costs of pending claims that are still open during the reporting period, as well as estimates of losses associated with claims that have yet to be reported.

**Indemnity**: Restoration to the victim of a loss by payment, repair or replacement.

**Insurability:** Acceptability to the insurer of an applicant for insurance at a given rate.

**Insurable Interest:** Interest in property such that loss or destruction of the property could cause a financial loss.

**Insurance:** A contractual relationship that exists when one party (the insurer) for a consideration (the premium) agrees to reimburse another party (the insured) for loss to a specified subject (the risk) caused by designated contingencies (hazards or perils).

**Insurance Policy:** In broad terms, the entire printed insurance contract. Generally, an insurance policy is assembled with a combination of various standard forms, including a declarations page, coverage form, and endorsements. Sometimes a cause of loss form is also required. Together these forms delineate the coverage term, the insurance policy limits, the grant of coverage, exclusions and other limitations of coverage, and the duties and responsibilities of the insured in the event of a loss.

**Insurance Risk Score:** A measure developed by insurers based on credit information obtained from the three major U.S. credit bureaus and used as an underwriting tool. Such information includes payment history, number of accounts open, and bankruptcy filings but has nothing to do with a consumer's assets. Insurers base their use of this measure on the theory that people who manage their money well tend to take better care of their homes and to drive more responsibly.

**Insured:** The policyholder - the person(s) protected in case of a loss or claim.

**Insurer:** The insurance company.

**Insuring Agreement:** That portion of the insurance policy in which the insurer promises to make payment to, or on behalf of, the insured. The insuring agreement is usually contained in a coverage form from which a policy is constructed. Often, insuring agreements outline a broad scope of coverage which is then narrowed through the use of exclusions and definitions.

**Investment Income**: The return received by insurers from their investment portfolios including interest, dividends and realized capital gains on stocks. It doesn't include the value of any stocks or bonds that the company currently owns.

**Joint and Several Liability:** A legal doctrine applying in some states that allows an injured person to sue and recover from any one or more of several wrongdoers at his option, regardless of that wrongdoer's degree of negligence. The injured party cannot receive double compensation but can choose to recover 100 percent of a damages award from any defendant who is found liable to any extent.

**Lapse:** Termination of an insurance policy due to the insured's failure to pay the premium.

**Law of Large Numbers:** A statistical axiom which states that the larger the number of exposure units independently exposed to loss, the greater the probability that *actual* loss experience will equal *expected* loss experience. In some instances, insurers can virtually eliminate their risk of loss by securing a large enough number of units in an insured group.

**Liability**: Any legally enforceable obligation. Within the context of insurance, the obligation to pay a monetary award for injury or damage caused by one's negligent or statutorily prohibited action.

**Liability Insurance:** Insurance coverage that offers protection against claims alleging that a property owner's negligence or inappropriate action resulted in bodily injury or property damage to another party.

**Liability Limits:** The stipulated sum or sums beyond which an insurance company is not liable for payments due to a third party. The insured remains legally liable above the limits.

**Licensed**: Indicates the company is incorporated (or chartered) in another state but is a licensed (admitted) insurer for this state to write specific lines of business for which it qualifies.

**Limit:** Maximum amount a policy will pay either overall or under a particular coverage.

**Loss:** The dollar amount associated with a claim.

Loss Adjustment Expense: cost involved in an insurance company's adjustment of losses under a policy.

**Loss Costs:** Also called "pure premium," the actual or expected cost to an insurer of indemnity payments and allocated loss adjustment expenses. Loss costs do not include overhead costs or profit loadings. Historical loss costs reflect only the costs and allocated loss adjustment expenses associated with past claims. Prospective loss costs are estimates of future loss costs, which are derived by trending and developing historical loss costs.

**Loss Payable Clause:** An insurance provision authorizing payment in the event of loss to a person or entity other than the named insured having an insurable interest in the covered property.

**Loss Payee:** A person or entity that is entitled to all or part of the insurance proceeds in connection with the covered property in which it has an interest. A loss payee is common in a personal auto policy (PAP) in which the automobile is financed. The lending institution would be listed as the loss payee on the declarations page.

**Loss Ratio:** relationship of incurred losses plus loss adjustment expense to earned premiums.

**Material Misrepresentation:** A misrepresentation that would affect the insurance company's evaluation of a proposed insured.

Medical Benefits (MB): See No Fault Coverage.

**Medical Payments: (MP)** Optional coverage under an auto policy to pay for medical expenses for an insured who sustains bodily injury caused by an auto accident, without regard to fault. Coverage for persons other than the named insured and his or her family members is typically restricted to circumstances when they are occupants of the insured auto. See also **No Fault Coverage**.

**Modified No-Fault:** An auto no-fault plan that allows insureds to choose whether mandatory auto coverage is covered under the traditional tort liability system or under a no-fault compensation system that restricts the ability to collect noneconomic damages.

**Morale hazard:** A term used to describe a subjective hazard that tends to increase the probable frequency or severity of loss due to an insured peril. Morale hazard, as contrasted with moral hazard, does not imply a propensity to cause a loss, but implies a certain indifference to loss simply because of the existence of insurance. For example, an insured's attitude may be indifferent if a loss occurs because they have insurance.

**Moral Hazard:** A term used to describe a subjective hazard that tends to increase the probable frequency or severity of loss due to an insured peril. Moral hazard is measured by the character of the insured and the circumstances surrounding the subject of the insurance, especially the extent of potential loss or gain to the insured in case of loss.

Motor Vehicle: A term, commonly used in vehicle registration and financial responsibility statutes, that is generally defined to mean a device capable of transporting people or property which is self-propelled by mechanical or electrical power. However, state "motor vehicle" definitions usually contain a list of exceptions of the kinds of vehicles that do not qualify, e.g., vehicles that are not designed for use on public roads, vehicles propelled solely by human power, bicycles, motorized wheelchairs or other electric personal assistive mobility devices, farm tractors, implements of husbandry, motorized bicycles, mopeds, snowmobiles, all-terrain vehicles, motor scooters, and vehicles running only upon rails or tracks. Each state's "motor vehicle" definition must be examined closely to see what types of vehicles qualify and what types do not. Any non-exempt vehicle that qualifies under a state statutory definition of a "motor vehicle" may be subject to that state's licensing, registration and/or financial responsibility laws.

**Mutual Insurance Companies**: Companies with no capital stock, and owned by policyholders. The earnings of the company--over and above the payments of the losses, operating expenses and reserves--are the property of the policyholders.

**MVR:** Acronym for "motor vehicle report". This is a summary of a driver's convictions and accidents on file with his or her home state. If a state so chooses, it may also obtain conviction records for its citizens that are obtained in other jurisdictions. An MVR is one of the primary tools used in underwriting auto insurance.

**Named Insured:** Any person, firm, or organization, or any of its members specifically designated by name as an insured(s) in an insurance policy, as distinguished from others who, although unnamed, fall within the policy definition of an "insured."

**Named Non-owner Policy or Endorsement:** A personal auto policy, or an endorsement to a personal auto policy, that provides auto liability coverage for an individual who does not own a car but may operate borrowed or rented vehicles.

**National Association of Insurance Commissioners (NAIC):** An organization of all state insurance commissioners that meets periodically to discuss insurance industry problems and issues that might require legislation or regulation. It also addresses the need to make the various state laws more uniform for insurance companies and other parties.

**Negligence:** A tort involving failure to use a degree of care considered reasonable under a given set of circumstances. Acts of either omission or commission, or both, may constitute negligence. The four elements of negligence are a duty owed to a plaintiff, a breach of that duty by the defendant, proximate cause, and an injury or damage suffered by the plaintiff. Liability policies are designed to cover claims of negligence.

**No-Fault Coverage** (includes: **Personal Injury Protection (PIP)**, **Medical Benefits (MB)**, or **Medical Payments (MP)):** A type of auto insurance coverage mandated by statute in some jurisdictions. The statutes typically require insurers to provide or offer to provide first-party benefits for medical expenses, loss of income, funeral expenses, and similar expenses without regard to fault. Coverages, limits, and each party's responsibilities vary from state to state, as provided by law.

**Noneconomic Damages:** An award to an injured person that is not based on actual monetary loss but on other forms of injury, e.g., pain and suffering awards.

**Nonstandard Auto** (*High Risk Auto or Substandard Auto*): Insurance for motorists who have poor driving records or have been canceled, refused or who have otherwise failed to maintain compulsory auto insurance. The premium is higher than standard auto due to the additional risks.

**Occurrence**: An event that results in an insured loss.

Other-Than-Collision Coverage: Coverage available under the personal auto policy that provides a form of "all risk" protection for damage to a covered auto from perils other than collision. Losses include but are not limited to fire, theft or larceny, explosion or earthquake, windstorm, hail, water, flood, malicious mischief, vandalism, riot, contact with an animal, and glass breakage. This protection is sometimes referred to as "comprehensive" coverage.

**Paid Losses:** That portion of incurred losses actually paid out by the insurer.

Party: Any person or entity named as a plaintiff, defendant, cross-complainant, or cross-defendant in a lawsuit.

**Peril:** The cause of a possible loss. For example: fire, theft, or hail.

Personal Injury Protection or PIP: See No-Fault Coverage.

**Personal Lines**: Insurance for individuals and families, such as private-passenger auto and homeowners insurance.

**Plaintiff:** In a civil action, the party bringing suit and seeking damages from the defendant.

**Policy**: The written contract effecting insurance, or the certificate thereof, by whatever name called, and including all clause, riders, endorsements, and papers attached thereto and made a part thereof.

**Policy Limit:** The maximum amount a policy will pay, either overall or under a particular coverage.

**Policy Period:** The term of duration of the policy. The policy period encompasses the time between the exact hour and date of policy inception and the hour and date of expiration.

**Premium:** The amount of money an insurance company charges for insurance coverage.

**Premium Earned**: The amount of the premium that has been paid for in advance that becomes "earned" by virtue of the fact that time has passed.

**Premium Unearned:** That part of the premium applicable to the unexpired part of the policy period.

**Private Passenger Automobile (PPA):** Personally owned motor vehicles designed for use on public highways and subject to motor vehicle registration. Contrast with Commercial Automobiles which may be owned by a corporation or (regardless of ownership) otherwise utilized for business purposes such as the delivery of goods, transportation of persons for a fee, and in the provision of services.

**Property Damage:** Damage to another person's property. The purpose of liability insurance is to cover property damage to a third party resulting from the negligent or intentional acts of an insured.

**Pro-Rata Cancellation:** When the policy is terminated midterm by the insurance company, the earned premium is calculated only for the period coverage was provided.

**Punitive Damages:** Damages in excess of those required to compensate the plaintiff for the wrong done, which are imposed in order to punish the defendant because of the particularly wanton or willful nature of his wrongdoing. Also called "exemplary damages".

**Quote:** An estimate of the cost of insurance, based on information supplied to the insurance company by the applicant.

**Rate:** A unit of cost that is multiplied by an exposure base to determine an insurance premium. An insurance rate is the amount of money necessary to cover losses, expenses, and provide a profit to the insurer for a single unit of exposure. Rates, as contrasted with loss costs, include provision for the insurer's profit and expenses.

**Rate Manual:** A book containing classifications and rates for a given line of insurance.

**Renewal Policy:** An insurance policy issued to replace an expiring policy.

**Reservation of Rights:** An insurer's notification to an insured that coverage for a claim may not apply. Such notification allows an insurer to investigate (or even defend) a claim to determine if coverage applies (in whole or in part) without waiving its right to later deny coverage based on information revealed by the investigation. Although a reservation of rights protects an insurer's interests, it also alerts an insured to the fact that some elements of a claim may not be covered, thereby allowing the insured to take necessary steps to protect its potentially uninsured interests.

**Reserve:** An amount of money earmarked for a specific purpose. Insurers establish unearned premium reserves and loss reserves indicated on their balance sheets. Unearned premium reserves show the aggregate amount of premiums that would be returned to policyholders if all policies were canceled on the date the balance sheet was prepared. Loss reserves are estimates of outstanding losses, loss adjustment expenses, and other related items.

Risk: uncertainty of a financial loss; term used to designate an insured or a peril insured against.

**Salvage:** (1) Property after it has been partially damaged by an insured peril such as a fire. (2) As a verb, to save endangered property and to protect damaged property from further loss.

**Several Liability:** Liability that may be assigned or apportioned separately to each of a number of liable parties. Distinguishable from, but often paired with, joint liability.

**Severity:** The amount of damage that is (or that may be) inflicted by a loss or catastrophe.

**Short-Rate Cancellation:** When the policy is terminated prior to the expiration date at the policyholder's request. Earned premium charged would be more than the pro-rata earned premium.

**Standard (Preferred) Auto:** Auto coverage for drivers who have never had an accident and operates vehicles according to law.

**Statutory Insurance:** Insurance that the insured is required to buy, under a country, state, or federal law.

**Statutory Law:** That body of law which is enacted by legislative bodies. It is separate and distinct from common law.

**Stock Insurance Company:** An incorporated insurer with capital contributed by stockholders, to whom earnings are distributed as dividends on their shares.

**Subrogation:** The circumstance where an insurance company takes the place of an insured in bringing a liability suit against a third party who caused injury to the insured.

**Third Party:** Someone other than the insured and the insurer. In liability insurance, the insurer provides defense against claims or suits brought by third parties, hence the term "third-party insurance."

**Third-Party Claims:** Liability claims brought by persons allegedly injured or harmed by the insured. The insured is the first party, the insurer is the second party, and the claimant is the third party.

**Tort:** A private wrong, independent of contract and committed against an individual, which gives rise to a legal liability and is adjudicated in a civil court. A tort can be either intentional or unintentional, and liability insurance is mainly purchased to cover unintentional torts.

**Tortfeasor:** A party accused of committing a tort; customarily, the defendant in a liability lawsuit.

**Tort Threshold:** In auto no-fault insurance, the measure of the minimum injury severity which, once reached, allows the insured to sue for noneconomic damages. The two types of tort thresholds are verbal (expressed in definitions of the seriousness of the injury) and monetary (expressed as dollars of medical costs incurred).

**Total Loss**: A loss of such sufficient size that it can be said that no value is left. The complete destruction of the property. The term also is used to mean a loss requiring the maximum amount a policy will pay.

**Unallocated Loss Adjustment Expenses (ULAE):** All external, internal, and administrative claims handling expenses, including determination of coverage, that are not included in allocated loss adjustment expenses (ALAE).

**Underinsured Motorists (UIM) Coverage:** Coverage for bodily injury and property damage incurred by an insured when an accident is caused by a motorist who is not sufficiently insured.

**Unearned Premium (UEP):** That portion of the policy premium that has not yet been "earned" by the company because the policy still has some time to run before expiration. A property or casualty insurer must carry all unearned premiums as a liability in its financial statement since, if the policy should be canceled, the insurer would have to pay back a certain part of the original premium.

**Uninsured Motorist Bodily Injury (UMBI):** Will pay you and your passengers for bodily injury cause by a negligent uninsured motorist, a hit-and-run driver, or by a driver whose insurer is insolvent.

Uninsured Motorist Coverage (UM): Coverage for bodily injury (BI) and property damage (PD) incurred by an insured when an accident is caused by a motorist who is not insured. This coverage allows an insured to collect from his or her insurer as if it provided liability coverage for the negligent third party.

**Uninsured Motorist Property Damage (UMPD):** Will pay for damages to your automobile, set up to a limit, when caused by a negligent uninsured motorist.

**Underwriting:** The process of identifying and classifying the degree of risk represented by a proposed insured.

**Vicarious Liability:** The liability of a principal for the acts of its agents. Vicarious liability can result from the acts of independent agents, partners, independent contractors, employees, and children.

**Voluntary Market:** A group of insurers who elect to write insurance in a competitive environment retaining the right to accept and reject business submitted. Voluntary market refers to the insurers who provide coverage to desirable risks while rejecting the less attractive risks which must then be afforded coverage through assigned risk markets.

**Written Premiums:** The total premiums generated from all policies written by an insurance company within a given period of time.

#### **Appendix:**

2013 Auto Survey completion instructions (i.e. common assumptions):

## **MEMORANDUM**

To: All Companies Licensed to Sell Automobile Insurance in West Virginia

From: Michael D. Riley

**West Virginia Insurance Commissioner** 

**Date: March 5, 2014** 

The purpose of this survey is to compare rates between auto writers for the basic mandatory coverage limits as set forth in §17D-4-2. As the Code does not mandate comprehensive, collision, medical payments, or underinsured motorist coverage, please do not include these coverages when rating the examples. Once compiled, the survey will be mailed to all public libraries and county sheriffs' offices in our State in addition to being made available on our website.

#### **INSTRUCTIONS**

- 1) Each writing company should complete and return <u>all 3 pages</u> of the survey.
- We realize that not all criteria used in our examples will correspond to your rating plans. You will have to use some judgment to determine the appropriate rate. Our objective is to obtain <u>base</u> <u>premium comparisons for similar coverage from all companies</u> which vary only by the age and marital status of the operator and by garaging location.
- 3) For companies with multiple tiers or programs in their personal automobile portfolios, please use the rates in the tier or program currently <u>having the most business</u> in our state if the example permits.
- 4) Please round the premiums to the nearest whole dollar. Do not include the West Virginia surcharge.
- 5) No surcharges or discounts should be assumed unless such is a prerequisite to providing <u>any rate</u>. If these are necessary, the response should contain information indicating the types and amounts of each.
- 6) If the year make and model of the vehicle is instrumental in determining your liability rates, please utilize a 2003 Toyota Camry 4 door VIN: JT1BE32K&3.

- Other key assumptions: Operator has no incidents, accidents or violations in the experience period. The sample operator is the only operator or the principle operator. The sample vehicle is the only vehicle. The operator's insurance score would result in the operator being classified similarly to the majority of insureds in your program in West Virginia, i.e. an average score relative to your entire book of business.
- 8) Note that each sample city includes specific zip codes for rating. If the zip code shown for a city is not contemplated by your rating plan, please use another zip code for <u>that same city</u>.
- 9) The third page of the survey response form is intended to compare WV rates to those in neighboring states. The same general principles as above apply. If your company is not licensed in one of those sample states, please indicate, "N/A." for that state's rate in your response.
- Note that other than the gender variations, the differences between **Example 6** and **Example 7** on page **3** are the limits of insurance.
- 11) For **Example 6** we are attempting to compare basic costs. Accordingly for **Example 6**, please provide rates for the minimum amounts and types of coverage required by the applicable law of the state of the example city. (*Note that this was completed for earlier examples in the WV cities and those responses are pre-filled.*)
- For **Example 7** we are attempting to compare pricing of the same coverages and limits which <u>vary only by garaging state</u>. Accordingly for **Example 7**, please provide all rates on a \$100/\$300/\$50 basis for Bodily Injury and Property Damage Liability as well as Uninsured Motorists Bodily Injury and Property Damage. If those specific limits are not available in your program, please use the available limits which most closely approximate those limits. If other limits are needed to be used, please indicate what those limits are.
- In **Example 7**, please identify the Personal Injury Protection coverage premium separately from the Liability and UM premiums. Provide the PIP premium only where required by law and in the minimum amounts required.