Legislative Oversight Commission on Health and Human Resources Accountability
OCTOBER 2011
Department of Administration
State Children's Health Insurance Program UPDATE
West Virginia Children's Health Insurance Program

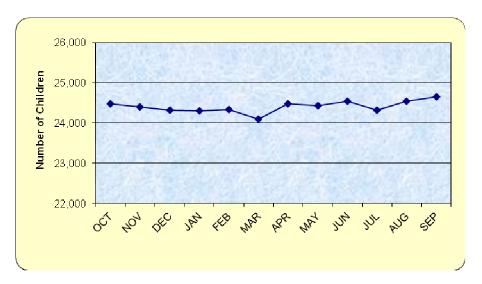
WV CHILDREN'S HEALTH INSURANCE AGENCY

REPORT FOR OCTOBER 2011

I. Enrollment on September 30, 2011: 24,652

See Attachment 1 for enrollment by county.

Current 12-Month Enrollment Period: October 2010 through September 2011



Enrollee Totals: July 2011 to September 2011

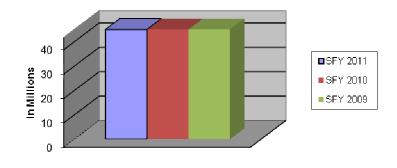
Month	Total	1 Year	Total
July	1,767	Average	1,735
August	1,762	High	1,973
September	1,943	Low	1,497

II. Financial Activity

Please see this month's financial statement at Attachment 2. The average annualized claims cost per child for the month ended August 2011 was \$1,904.

Annual Expenditures for a 3 Year Period: SFY 2008 – SFY 2010

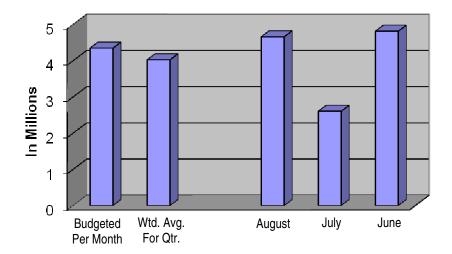
	SFY 2011	FFP%	SFY 2010	FFP%	SFY 2009	FFP%
		2011		2010		2009
Federal	42,531,719	81.27	38,675,336	81.83	37,550,029	81.61
State	9,631,322	18.73	8,618,874	18.17	8,417,193	18.39
Total Costs	52,163,041	100.00	47,294,210	100.00	45,967,222	100.00



WVCHIP Report For October 2011 Page 2

	Budgeted Per	Wtd. Avg.	Actual		
	Month	For Qtr.	August 2011	July 2011	June 2011
Federal	3,518,080	3,290,937	3,802,673	2,130,769	3,939,368
State	830,055	734,914	856,894	473,128	874,720
Total	4,348,135	4,025,851	4,659,567	2,603,897	4,814,088

Monthly Budgeted and Current 3 Month Period: June 2011 – August 2011



III. Other Highlights

- Between July 1 and the end of September, over 300 children have been found eligible for the expanded CHIP Premium with 157 enrolled.
- A State Plan Amendment (SPA) was submitted on September 21, 2011, to make changes in reimbursement methodology for Federally Qualified Health Centers (FQHC's) and Rural Health Centers (RHC's) in accordance with requirements set forth in Section 503 of the Children's Health Insurance Program Reauthorization Act (CHIPRA) of 2009. The 90th day for this SPA is December 20, 2011.

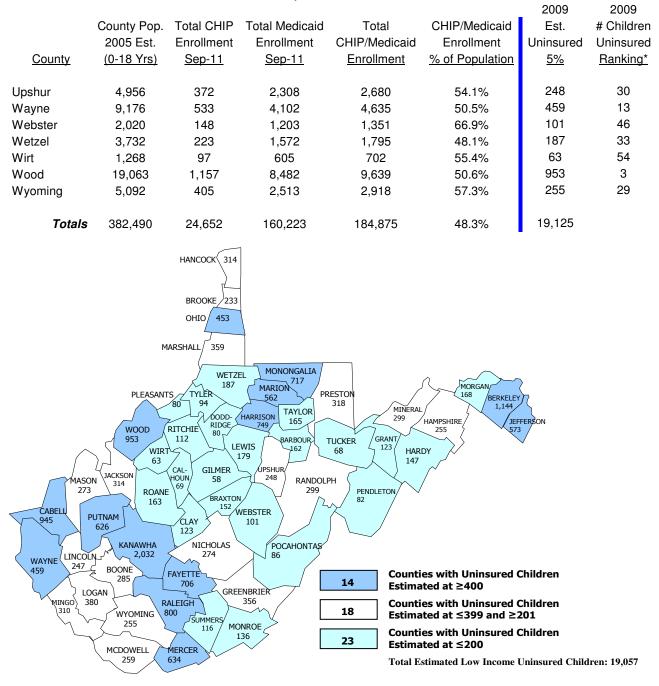
WVCHIP Enrollment Report

September 2011

September 2011							
						2009	2009
	County Pop.	Total CHIP	Total Medicaid	Total	CHIP/Medicaid	Est.	# Children
	2005 Est.	Enrollment	Enrollment	CHIP/Medicaid	Enrollment	Uninsured	Uninsured
<u>County</u>	<u>(0-18 Yrs)</u>	<u>Sep-11</u>	<u>Sep-11</u>	<u>Enrollment</u>	<u>% of Population</u>	<u>5%</u>	Ranking*
Barbour	3,248	249	1,559	1,808	55.7%	162	38
Berkeley	22,882	1,250	7,874	9,124	39.9%	1,144	2
Boone	5,706	309	2,544	2,853	50.0%	285	24
Braxton	3,044	207	1,576	1,783	58.6%	152	39
Brooke	4,658	263	1,531	1,794	38.5%	233	32
Cabell	18,900	983	8,598	9,581	50.7%	945	4
Calhoun	1,389	129	835	964	69.4%	69	52
Clay	2,454	166	1,428	1,594	64.9%	123	43
Doddridge	1,607	137	684	821	51.1%	80	50
Fayette	9,692	797	4,591	5,388	55.6%	485	12
Gilmer	1,154	76	580	656	56.9%	58	55
Grant	2,463	179	982	1,161	47.1%	123	42
Greenbrier	7,110	571	2,895	3,466	48.7%	356	17
Hampshire	5,110	324	2,179	2,503	49.0%	255	28
Hancock	6,270	396	2,512	2,908	46.4%	314	20
Hardy	2,950	166	1,193	1,359	46.1%	147	40
Harrison	2,950 14,973	951	5,721	6,672	44.6%	749	6
			2,808			74 <i>3</i> 314	19
Jackson	6,277	412		3,220	51.3%	573	10
Jefferson	11,465	491	2,990	3,481	30.4%		
Kanawha	40,647	2,354	17,014	19,368	47.6%	2,032	1
Lewis	3,577	276	1,800	2,076	58.0%	179	34
Lincoln	4,945	348	2,655	3,003	60.7%	247	31
Logan	7,610	510	3,837	4,347	57.1%	380	15
Marion	11,245	682	4,344	5,026	44.7%	562	11
Marshall	7,176	337	2,802	3,139	43.7%	359	16
Mason	5,461	282	2,728	3,010	55.1%	273	26
McDowell	5,170	321	3,119	3,440	66.5%	259	27
Mercer	12,687	1,178	6,927	8,105	63.9%	634	8
Mineral	5,973	320	2,010	2,330	39.0%	299	22
Mingo	6,204	354	3,117	3,471	55.9%	310	21
Monongalia	14,346	784	4,243	5,027	35.0%	717	7
Monroe	2,728	239	1,020	1,259	46.1%	136	41
Morgan	3,365	270	1,317	1,587	47.2%	168	35
Nicholas	5,478	372	2,620	2,992	54.6%	274	25
Ohio	9,068	490	3,065	3,555	39.2%	453	14
Pendleton	1,632	125	517	642	39.3%	82	49
Pleasants	1,593	107	551	658	41.3%	80	51
Pocahontas	1,717	164	685	849	49.4%	86	48
Preston	6,354	486	2,375	2,861	45.0%	318	18
Putnam	12,522	785	3,379	4,164	33.3%	626	9
Raleigh	15,992	1,263	7,373	8,636	54.0%	800	5
Randolph	5,971	450	2,570	3,020	50.6%	299	23
Ritchie	2,234	153	877	1,030	46.1%	112	45
Roane	3,266	302	1,611	1,913	40.1% 58.6%	163	37
Summers	2,322	212	1,196	1,408	60.6%	116	44
Taylor	3,307	230	1,190	1,607	48.6%	165	36
Tucker	3,307 1,354	136	503	639	48.6% 47.2%	68	53
Tyler	1,354	136	503 726	857	47.2% 45.4%	08 94	53 47
i yıcı	1,007	101	120	007	40.4 /0	<u></u>	17

WVCHIP Enrollment Report

September 2011



<u>Note 1:</u> The most recent estimate for all uninsured children statewide from the US Census Current Population Survey is 4.6%. It should be noted that even this five percent extrapolation to the county level could vary significantly from county to county depending on the availability of employee sponsored insurance. However, it remains our best gross estimate of the remaining uninsured children.

<u>Note 2:</u> It has been estimated that 7 of 10 uninsured children qualify or may have qualified for CHIP or Medicaid in the past, WVCHIP uses the 5% uninsured estimate as a target number for outreach.

West Virginia Children's Health Insurance Program Comparative Statement of Revenues, Expenditures and Changes in Fund Balances For the Two Months Ending August 31, 2011 and August 31, 2010 (Modified Accrual Basis)

	August 31, 2011	August 31, 2010	Variar	ice
Revenues				
Federal Grants	5,498,391	5,777,337	(278,945)	-5%
State Appropriations	2,085,126	2,085,126	0	0%
Premium Revenues	100,110	37,003	63,107	171%
Investment Income:	,		,	
Investment Earnings	49,312	35,147	14,165	40%
Unrealized Gain On Investments*	(27,998)	58,877	(86,875)	100%
Total Investment Income	<u>21,314</u>	<u>94,023</u>	<u>(72,709)</u>	<u>-77%</u>
Total Revenues	<u>7,704,941</u>	<u>7,993,489</u>	<u>(288,547)</u>	<u>-4%</u>
Expenditures:				
Claims:				
Outpatient Services	2,100,557	1,624,459	476,098	29%
Physicians & Surgical	1,634,872	1,422,159	212,713	15%
Prescribed Drugs	1,428,880	1,337,699	91,181	7%
Dental	1,070,521	880,732	189,789	22%
Inpatient Hospital Services	436,010	412,046	23,964	6%
Durable & Disposable Med. Equip.	189,469	153,162	36,307	24%
Outpatient Mental Health	160,792	170,669	(9,877)	-6%
Vision	117,842	111,623	6,219	6%
Inpatient Mental Health	103,501	105,779	(2,278)	-2%
Therapy	75,082	103,496	(28,414)	-27%
Other Services	36,363	8,742	27,621	316%
Medical Transportation	34,996	88,786	(53,790)	-61%
Less: Collections**	<u>(25,656)</u>	<u>(10,728)</u>	<u>(14,928)</u>	<u>139%</u>
Total Claims	<u>7,363,229</u>	<u>6,408,624</u>	<u>954,605</u>	<u>15%</u>
General and Admin Expenses:				
Salaries and Benefits	90,017	90,837	(820)	-1%
Program Administration	290,401	505,656	(215,255)	-43%
Eligibility	44,000	71,187	(27,187)	-38%
Outreach & Health Promotion	221,229	28,588	192,641	674%
Current	<u>65,859</u>	<u>26,498</u>	<u>39,361</u>	<u>149%</u>
Total Administrative	<u>711,506</u>	<u>722,766</u>	<u>(11,260)</u>	<u>-2%</u>
Total Expenditures	<u>8,074,735</u>	<u>7,131,390</u>	<u>943,345</u>	<u>13%</u>
Excess of Revenues Over (Under) Expenditures	(369,794)	862,099	(1,231,893)	-143%
Fund Equity, Beginning	<u>13,699,031</u>	<u>10,109,506</u>	<u>3,589,525</u>	<u>36%</u>
Fund Equity, Ending	<u>13,329,237</u>	<u>10,971,605</u>	<u>2,357,632</u>	<u>21%</u>

* Short Term Bond Fund Investment began in November 2009 ** Collections are primarily drug rebates and subrogation

PRELIMINARY FINANCIAL STATEMENTS

Unaudited - For Management Purposes Only - Unaudited

West Virginia Children's Health Insurance Program Comparative Balance Sheet August 2011 and 2010 (Accrual Basis)

	August 31, 2011	August 31, 2010	Varianc	e
Assets:				
Cash & Cash Equivalents Due From Federal Government	\$15,112,180 \$3,317,225	\$13,979,054 \$3,033,055	\$1,133,126 \$284,170	8% 9%
Due From Other Funds	\$764,509	\$627,568	\$136,941	22%
Accrued Interest Receivable	\$8,369	\$17,577	(\$9,208)	-52%
Fixed Assets, at Historical Cost	<u>\$91,367</u>	<u>\$69,738</u>	<u>\$21,630</u>	<u>31%</u>
Total Assets	<u>\$19.293.650</u>	<u>\$17.726.992</u>	<u>\$1,566.658</u>	<u>9%</u>
Liabilities:				
Due to Other Funds Deferred Revenue	\$231,734 \$1,882,679	\$103,869 \$3,301,518	\$127,865 (\$1,418,839)	123% -43%
Unpaid Insurance Claims Liability	<u>\$3,850,000</u>	\$3,350,000	\$500,000	<u>15%</u>
Total Liabilities	<u>\$5,964,413</u>	<u>\$6,755,387</u>	<u>(\$790,974)</u>	<u>-12%</u>
Fund Equity	<u>\$13,329,237</u>	<u>\$10,971,605</u>	<u>\$2,357,632</u>	<u>21%</u>
Total Liabilities and Fund Equity	<u>\$19,293,650</u>	<u>\$17,726,992</u>	<u>\$1,566,658</u>	<u>9%</u>

PRELIMINARY FINANCIAL STATEMENTS

Unaudited - For Management Purposes Only - Unaudited

West Virginia Children's Health Insurance Program WVFIMS Fund 2154 For the Month Ended August 31, 2011 (Accrual Basis)

Investment Account	
Funds Invested	\$14,036,902
Interest Earned	<u>8,387</u>
Total	\$14,045,289

Unaudited - For Management Purposes Only - Unaudited