Legislative Oversight Commission on Health and Human Resources Accountability

JANUARY 2009

Department of Administration

State Children's Health Insurance Program UPDATE



WV CHILDREN'S HEALTH INSURANCE AGENCY

REPORT FOR JANUARY 2009

I. Enrollment on December 31, 2008: 24,374

See Attachment 1 for enrollment by county.

Current 12-Month Enrollment Period: January 2008 through December 2008



Enrollee Totals: October 2008 to December 2008

Month	Total	1 Year	Total
October	1,600	Average	1,678
November	1,390	High	2,097
December	1,258	Low	1,258

New Enrollee (Never Before on CHIP) Totals: October 2008 to December 2008

Month	Total	1 Year	Total
October	672	Average	680
November	526	High	836
December	524	Low	524

II. Re-enrollment for 3 Month Period: September 2008 to November 2008

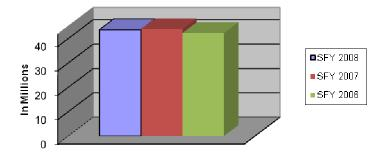
	Enrolled within		Reopened Cases				
Total Forms Mailed		Notice Period		After Closure		Final Closures	
Month	Total	#	%	#	%	#	%
September	1,860	1,072	58%	180	10%	585	31%
October	1,867	1,066	57%	176	9%	590	32%
November	1,472	824	56%	124	8%	488	33%

III. Financial Activity

Please see this month's financial statement at Attachment 2. The average annualized claims cost per child for the month ended November 2008 was \$1,860.

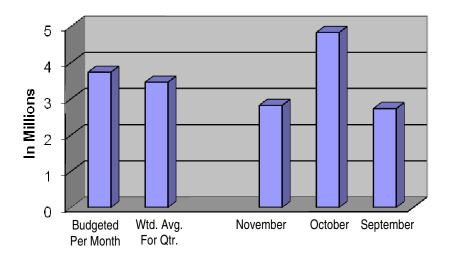
Annual Expenditures for a 3 Year Period: SFY 2006 - SFY 2008

	SFY 2008	FFP%	SFY 2007	FFP%	SFY 2006	FFP%
		2008		2007		2006
Federal	35,626,232	81.98	35,472,537	80.97	34,247,276	81.09
State	7,947,861	18.02	8,336,944	19.03	7,986,385	18.91
Total Costs	43,574,093	100.00	43,809,481	100.00	42,233,661	100.00



Monthly Budgeted and Current 3 Month Period: September 2008 – November 2008

	Budgeted Per	Wtd. Avg.		Actual	
	Month	For Qtr.	November 2008	October 2008	September 2008
Federal	3,028,695	2,826,555	2,299,121	3,942,776	2,237,769
State	706,285	632,811	518,084	888,465	491,883
Total	3,734,980	3,459366	2,817,205	4,831,241	2,729,652



IV. Other Highlights

- WVCHIP is now enrolling applicants under the new income limits shown below. A total of 8 children (in 5 families) have enrolled through premium payment since January 1, 2009.
- An eligible family of four with income under \$53,000 willing to pay a premium of \$71 per month for two or more eligible children will now be able to participate in WVCHIP (see chart below). Families covering a single eligible child will only pay a \$35 per month premium. After receipt of their initial premium payment, their coverage can begin in the following month.

ANNUAL FAMILY INCOME LIMITS FOR WVCHIP ELIGIBILITY

Family Size	200% FPL	220% FPL (Current Eligibility)	250% FPL (Effective 01/01/09)
2	\$28,000.00	\$30,800.00	\$35,000.00
3	\$35,200.00	\$38,720.00	\$44,000.00
4	\$42,400.00	\$46,640.00	\$53,000.00
5	\$49,600.00	\$54,560.00	\$62,000.00

^{*}Income guidelines are indexed annually; these guidelines will be adjusted to the new index by March 2009.

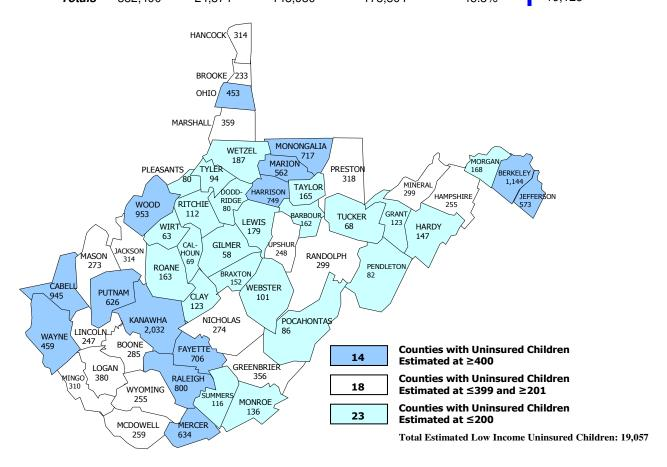
WV CHIP Enrollment Report December 2008

						2007	2007
	County Pop.	Total CHIP	Total Medicaid	Total	CHIP/Medicaid	Est.	# Children
County	2005 Est.	Enrollment	Enrollment	CHIP/Medicaid	Enrollment	Uninsured	Uninsured
Ranking	(0-18 Yrs)	<u>Dec-08</u>	<u>Dec-08</u>	Enrollment	% of Population	<u>5%</u>	Ranking*
Kanawha	40,647	2,133	16,235	18,368	45.2%	2,032	1
Berkeley	22,882	1,210	6,101	7,311	32.0%	1,144	2
Wood	19,063	1,148	7,516	8,664	45.4%	953	3
Cabell	18,900	970	7,865	8,835	46.7%	945	4
Raleigh	15,992	1,209	6,815	8,024	50.2%	800	5
Harrison	14,973	922	5,684	6,606	44.1%	749	6
Monongalia	14,346	734	4,024	4,758	33.2%	717	7
Mercer	12,687	1,076	6,443	7,519	59.3%	634	8
Putnam	12,522	648	2,972	3,620	28.9%	626	9
Jefferson	11,465	388	2,275	2,663	23.2%	573	10
Marion	11,245	739	4,123	4,862	43.2%	562	11
Fayette	9,692	905	4,466	5,371	55.4%	485	12
Wayne	9,176	558	4,020	4,578	49.9%	459	13
Ohio	9,068	540	2,840	3,380	37.3%	453	14
Logan	7,610	538	3,791	4,329	56.9%	380	15
Marshall	7,176	384	2,625	3,009	41.9%	359	16
Greenbrier	7,110	591	2,676	3,267	45.9%	356	17
Preston	6,354	499	2,254	2,753	43.3%	318	18
Jackson	6,277	357	2,440	2,797	44.6%	314	19
Hancock	6,270	373	2,152	2,525	40.3%	314	20
Mingo	6,204	386	3,095	3,481	56.1%	310	21
Mineral	5,973	297	1,912	2,209	37.0%	299	22
Randolph	5,971	471	2,412	2,883	48.3%	299	23
Boone	5,706	294	2,517	2,811	49.3%	285	24
Nicholas	5,478	421	2,479	2,900	52.9%	274	25
Mason	5,461	314	2,506	2,820	51.6%	273	26
McDowell	5,170	389	3,166	3,555	68.8%	259	27
Hampshire	5,110	266	1,853	2,119	41.5%	255	28
Wyoming	5,092	422	2,525	2,947	57.9%	255	29
Upshur	4,956	416	2,177	2,593	52.3%	248	30
Lincoln	4,945	428	2,492	2,920	59.1%	247	31
Brooke	4,658	279	1,438	1,717	36.9%	233	32
Wetzel	3,732	222	1,576	1,798	48.2%	187	33
Lewis	3,577	298	1,695	1,993	55.7%	179	34
Morgan	3,365	238	1,117	1,355	40.3%	168	35
Taylor	3,307	224	1,305	1,529	46.2%	165	36
Roane	3,266	275	1,564	1,839	56.3%	163	37
Barbour	3,248	297	1,509	1,806	55.6%	162	38
Braxton	3,044	207	1,517	1,724	56.6%	152	39
Hardy	2,950	175	1,071	1,246	42.2%	147	40
Monroe	2,728	195	971	1,166	42.7%	136	41
Grant	2,463	144	937	1,081	43.9%	123	42
Clay	2,454	163	1,378	1,541	62.8%	123	43
Summers	2,322	215	1,118	1,333	57.4%	116	44
Ritchie	2,234	153	874	1,027	46.0%	112	45
Webster	2,020	192	1,079	1,271	62.9%	101	46
Tyler	1,887	119	770	889	47.1%	94	47
Pocahontas	1,717	148	654	802	46.7%	86	48

WV CHIP Enrollment Report

December 2008

							2007	2007
		County Pop.	Total CHIP	Total Medicaid	Total	CHIP/Medicaid	Est.	# Children
Cour	nty	2005 Est.	Enrollment	Enrollment	CHIP/Medicaid	Enrollment	Uninsured	Uninsured
Rank	<u>ing</u>	(0-18 Yrs)	<u>Dec-08</u>	<u>Dec-08</u>	Enrollment	% of Population	<u>5%</u>	Ranking*
Pendleto	n	1,632	113	430	543	33.3%	82	49
Doddridg	ge	1,607	124	673	797	49.6%	80	50
Pleasant	ts	1,593	95	497	592	37.2%	80	51
Calhoun		1,389	122	766	888	63.9%	69	52
Tucker		1,354	159	480	639	47.2%	68	53
Wirt		1,268	103	537	640	50.5%	63	54
Gilmer		1,154	88	523	611	53.0%	58	55
7	otals	382,490	24,374	148,930	173,304	45.3%	19,125	



Note 1: The most recent estimate for uninsured children statewide from the US Census Current Population Survey is 8%. CHIP uses a 5% estimate to reflect the percentage of uninsured children for outreach purposes who could qualify for CHIP or Medicaid. It should be noted that even this five percent extrapolation to the county level could vary significantly from county to county depending on the availability of employee sponsored insurance. However, it remains our best gross estimate of the remaining uninsured children.

<u>Note 2:</u> Since it has been estimated that 7 of 10 uninsured children qualify or may have qualified for CHIP or Medicaid in the past, WVCHIP asserts that a 5% uninsured estimate is a more realistic target number for outreach.

West Virginia Children's Health Insurance Program Comparative Statement of Revenues, Expenditures and Changes in Fund Balances For the Five Months Ending November 30, 2008 and November 30, 2007 (Modified Accrual Basis)

	November 30, 2008	November 30, 2007	Variano	e
Revenues:				
Federal Grants	14,928,676	15,429,020	(500,344)	-3%
State Appropriations	4,608,109	4,606,978	1,131	0%
Premium Revenues	44,657	29,706	14,951	50%
Investment Earnings	78,305	108,393	(30,088)	-28%
mvootment Lammige	<u>70,000</u>	<u>100,000</u>	(00,000)	2070
Total Operating Revenues	19,659,748	20,174,097	<u>(514,349)</u>	<u>-3%</u>
Operating Expenditures:				
Claims:				
Outpatient Services	4,518,452	4,523,900	(5,448)	0%
Physicians & Surgical	3,947,919	3,664,869	283,050	8%
Prescribed Drugs	3,297,747	3,368,279	(70,532)	-2%
Dental	2,101,305	2,181,372	(80,067)	-4%
Inpatient Hospital Services	1,529,176	1,796,417	(267,241)	-15%
Durable & Disposable Med. Equip.	529,672	445,611	84,061	19%
Outpatient Mental Health	499,146	478,407	20,739	4%
Vision	286,674	288,048	(1,374)	0%
Inpatient Mental Health	262,026	222,458	39,568	18%
Therapy	161,556	177,263	(15,707)	-9%
Medical Transportation	133,216	121,847	11,369	9%
Other Services	35,702	34,751	951	3%
Less: Collections*	<u>(351,138)</u>	<u>(361,543)</u>	<u>10,405</u>	<u>-3%</u>
Total Claims	<u>16,951,453</u>	<u>16,941,679</u>	<u>9,774</u>	<u>0%</u>
General and Admin Expenses:				
Salaries and Benefits	206,747	210,602	(3,855)	-2%
Program Administration	897,826	880,835	16,991	2%
Eligibility	140,712	130,232	10,480	8%
Outreach & Health Promotion	48,637	29,206	19,431	67%
Current	60,052	<u>51,279</u>	<u>8,773</u>	<u>17%</u>
Total Administrative	1,353,974	1,302,154	51,820	4%
Total Expenditures	18,305,427	18,243,833	<u>61,594</u>	<u>0%</u>
Excess of Revenues				
Over (Under) Expenditures	1,354,321	1,930,264	(575,943)	-30%
Fund Equity, Beginning	4,977,366	3,485,118	1,492,248	43%
rana Equity, Degrining	<u>4,377,300</u>	<u>5,405,110</u>	1,702,240	4 0 /0
Fund Equity, Ending	<u>6,331,687</u>	<u>5,415,382</u>	<u>916,305</u>	<u>17%</u>

^{*} Collections are primarily drug rebates and subrogation

PRELIMINARY FINANCIAL STATEMENTS

Unaudited - For Management Purposes Only - Unaudited

West Virginia Children's Health Insurance Program Comparative Balance Sheet November 2008 and 2007 (Accrual Basis)

Assets:	November 30, 2008	November 30, 2007	Variand	e
Cash & Cash Equivalents Due From Federal Government Due From Other Funds Accrued Interest Receivable Fixed Assets, at Historical Cost	\$9,778,848 \$2,856,609 \$643,708 \$10,567 <u>\$70,829</u>	\$6,389,109 \$3,377,989 \$742,515 \$23,091 \$61,147	\$3,389,739 (\$521,380) (\$98,807) (\$12,524) <u>\$9,682</u>	53% -15% -13% -54% <u>16%</u>
Total Assets	<u>\$13.360.561</u>	<u>\$10.593.851</u>	\$2,766,710	<u>26%</u>
Liabilities:				
Due to Other Funds Deferred Revenue Unpaid Insurance Claims Liability	\$310,317 \$3,528,557 <u>\$3,190,000</u>	\$300,504 \$1,057,965 \$3,820,000	(\$630,000)	3% 234% <u>-16%</u>
Total Liabilities	<u>\$7,028,874</u>	<u>\$5,178,469</u>	<u>\$1,850,405</u>	<u>36%</u>
Fund Equity	<u>\$6,331,687</u>	<u>\$5,415,382</u>	<u>\$916,305</u>	<u>17%</u>
Total Liabilities and Fund Equity	<u>\$13,360,561</u>	<u>\$10,593,851</u>	<u>\$2,766,710</u>	<u>26%</u>

PRELIMINARY FINANCIAL STATEMENTS

Unaudited - For Management Purposes Only - Unaudited

West Virginia Children's Health Insurance Program WVFIMS Fund 2154

For the Month Ended November 30, 2008 (Accrual Basis)

Investment Account

Funds Invested \$9,597,495

Interest Earned 78,305

Total \$9,675,800

Unaudited - For Management Purposes Only - Unaudited